## ETSI TS 102 225 V9.2.0 (2012-03)



Smart Cards;
Secured packet structure for UICC based applications
(Release 9)

# Reference RTS/SCP-T0284v920 Keywords security, smart card

#### **ETSI**

650 Route des Lucioles F-06921 Sophia Antipolis Cedex - FRANCE

Tel.: +33 4 92 94 42 00 Fax: +33 4 93 65 47 16

Siret N° 348 623 562 00017 - NAF 742 C Association à but non lucratif enregistrée à la Sous-Préfecture de Grasse (06) N° 7803/88

#### Important notice

Individual copies of the present document can be downloaded from: <a href="http://www.etsi.org">http://www.etsi.org</a>

The present document may be made available in more than one electronic version or in print. In any case of existing or perceived difference in contents between such versions, the reference version is the Portable Document Format (PDF). In case of dispute, the reference shall be the printing on ETSI printers of the PDF version kept on a specific network drive within ETSI Secretariat.

Users of the present document should be aware that the document may be subject to revision or change of status.

Information on the current status of this and other ETSI documents is available at

<a href="http://portal.etsi.org/tb/status/status.asp">http://portal.etsi.org/tb/status/status.asp</a></a>

If you find errors in the present document, please send your comment to one of the following services: <u>http://portal.etsi.org/chaircor/ETSI\_support.asp</u>

#### Copyright Notification

No part may be reproduced except as authorized by written permission. The copyright and the foregoing restriction extend to reproduction in all media.

© European Telecommunications Standards Institute 2012. All rights reserved.

**DECT**<sup>TM</sup>, **PLUGTESTS**<sup>TM</sup>, **UMTS**<sup>TM</sup> and the ETSI logo are Trade Marks of ETSI registered for the benefit of its Members. **3GPP**<sup>TM</sup> and **LTE**<sup>TM</sup> are Trade Marks of ETSI registered for the benefit of its Members and of the 3GPP Organizational Partners.

GSM® and the GSM logo are Trade Marks registered and owned by the GSM Association.

## Contents

Intell	ectual Property Rights		4
Forev	word		4
1	Scope		5
2 2.1 2.2	Normative reference	eses	5
3 3.1 3.2	Definitions	viations	<i>6</i>
4 4.1 4.2	Protocol for general	system	9
5 5.1.1 5.1.2 5.1.3 5.1.3. 5.1.3. 5.1.4 5.2	Command packet st Coding of the SI Coding of the K Coding of the K 1 Coding of the 2 Coding of the Coding of the Coding of the	packet structure ructure PI	
6	•	AT_TP	
7	Implementation for T	CP/IP	17
8	Secured message stru	cture for HTTPS	18
Anno	ex A (normative):	Relation between security layer and GlobalPlatform security architecture	19
A.1	Key version - counter	association within a Security Domain	19
A.2	Security keys KIc, K	ID	19
Anne	ex B (informative):	Example for CRC computation	20
Anne	ex C (informative):	Change history	21
Histo	orv		22

## Intellectual Property Rights

IPRs essential or potentially essential to the present document may have been declared to ETSI. The information pertaining to these essential IPRs, if any, is publicly available for **ETSI members and non-members**, and can be found in ETSI SR 000 314: "Intellectual Property Rights (IPRs); Essential, or potentially Essential, IPRs notified to ETSI in respect of ETSI standards", which is available from the ETSI Secretariat. Latest updates are available on the ETSI Web server (http://ipr.etsi.org).

Pursuant to the ETSI IPR Policy, no investigation, including IPR searches, has been carried out by ETSI. No guarantee can be given as to the existence of other IPRs not referenced in ETSI SR 000 314 (or the updates on the ETSI Web server) which are, or may be, or may become, essential to the present document.

#### **Foreword**

This Technical Specification (TS) has been produced by ETSI Technical Committee Smart Card Platform (SCP).

It is based on work originally done in the 3GPP in TSG-terminals WG3 and ETSI SMG.

The contents of the present document are subject to continuing work within TC SCP and may change following formal TC SCP approval. If TC SCP modifies the contents of the present document, it will then be republished by ETSI with an identifying change of release date and an increase in version number as follows:

Version x.y.z

where:

- x the first digit:
  - 0 early working draft;
  - 1 presented to TC SCP for information;
  - 2 presented to TC SCP for approval;
  - 3 or greater indicates TC SCP approved document under change control.
- y the second digit is incremented for all changes of substance, i.e. technical enhancements, corrections, updates, etc.
- z the third digit is incremented when editorial only changes have been incorporated in the document.

## 1 Scope

The present document specifies the structure of Secured Packets for different transport and security mechanisms.

It is applicable to the exchange of secured packets between an entity in a network and an entity in the UICC.

Secured Packets contain application messages to which certain mechanisms according to TS 102 224 [1] have been applied. Application messages are commands or data exchanged between an application resident in or behind the network and on the UICC. The Sending/Receiving Entity in the network and the UICC are responsible for applying the security mechanisms to the application messages and thus turning them into Secured Packets.

#### 2 References

References are either specific (identified by date of publication and/or edition number or version number) or References are either specific (identified by date of publication and/or edition number or version number) or non-specific. For specific references, only the cited version applies. For non-specific references, the latest version of the reference document (including any amendments) applies.

• In the case of a reference to a TC SCP document, a non specific reference implicitly refers to the latest version of that document in the same Release as the present document.

Referenced documents which are not found to be publicly available in the expected location might be found at <a href="http://docbox.etsi.org/Reference">http://docbox.etsi.org/Reference</a>.

NOTE: While any hyperlinks included in this clause were valid at the time of publication ETSI cannot guarantee their long term validity.

#### 2.1 Normative references

The following referenced documents are necessary for the application of the present document.

[1]	ETSI TS 102 224: "Smart Cards; Security mechanisms for UICC based Applications - Functional requirements".
[2]	Void.
[3]	ISO 16609 (2004): "Banking - Requirements for message authentication using symmetric techniques".
[4]	Void.
[5]	ETSI TS 131 115: "Universal Mobile Telecommunications System (UMTS); Secured packet structure for (Universal) Subscriber Identity Module (U)SIM Toolkit applications (3GPP TS 31.115)".
[6]	"GlobalPlatform Card Specification", version 2.2 including "Errata and precision list" Version 0.2.
NOTE: Se	ee http://www.globalplatform.org/.
[7]	"Applied Cryptography: Protocols, Algorithms, and Source Code in C", 2nd Edition, Bruce Schneier, John Wiley & Sons.
[8]	ETSI TS 101 220: "Smart cards; ETSI numbering system for telecommunication application providers".
[9]	ETSI TS 102 226: "Smart cards; Remote APDU structure for UICC based applications".
[10]	ETSI TS 102 127: "Smart cards; Transport protocol for CAT applications; Stage 2".

[11]	ISO/IEC 13239 (2002): "Information technology - Telecommunications and information exchange between systems - High-level data link control (HDLC) procedures".
[12]	FIPS-197 (2001): "Advanced Encryption Standard (AES)".
NOTE:	See <a href="http://csrc.nist.gov/publications/fips/index.html">http://csrc.nist.gov/publications/fips/index.html</a> .
[13]	NIST Special Publication 800-38A (2001): "Recommendation for Block Cipher Modes of Operation - Methods and Techniques".
NOTE:	See <a href="http://csrc.nist.gov/publications/nistpubs/">http://csrc.nist.gov/publications/nistpubs/</a> .
[14]	NIST Special Publication 800-38B (2005): "Recommendation for Block Cipher Modes of Operation: The CMAC Mode for Authentication".
NOTE:	See <a href="http://csrc.nist.gov/publications/nistpubs/">http://csrc.nist.gov/publications/nistpubs/</a> .
[15]	"GlobalPlatform Card UICC Configuration", Version 1.0.
[16]	ETSI TS 102 484: "Smart Cards; Secure channel between a UICC and an end-point terminal".
[17]	ETSI TS 102 483: "Smart Cards; UICC-Terminal interface; Internet Protocol connectivity between the UICC and terminal".
[18]	ETSI TS 102 223: "Smart Cards; Card Application Toolkit (CAT)".
[19]	"GlobalPlatform Card Specification Version 2.2, Amendment B" Version 1.1.

#### 2.2 Informative references

See http://www.globalplatform.org/.

The following referenced documents are not necessary for the application of the present document but they assist the user with regard to a particular subject area.

Not applicable.

NOTE:

## 3 Definitions and abbreviations

#### 3.1 Definitions

For the purposes of the present document, the following terms and definitions apply:

Advanced Encryption Standard (AES): standard cryptographic algorithm specified in FIPS-197 [12]

**application layer:** layer above the Transport Layer on which the Application Messages are exchanged between the sending and receiving applications

**application message:** package of commands or data sent from the Sending Application to the Receiving Application, or vice versa, independently of the transport mechanism

NOTE: An Application Message is transformed with respect to a chosen Transport Layer and chosen level of security into one or more secured packets.

**card manager:** generic term for the 3 card management entities of a GlobalPlatform card i.e. the OPEN, Issuer Security Domain and the Cardholder Verification Method Services provider as defined in the GlobalPlatform Card Specification [6]

command header: security header of a command packet

NOTE: It includes all fields except the Secured Data.

**command packet:** secured packet transmitted by the Sending Entity to the Receiving Entity, containing a secured Application Message

counter: mechanism or data field used for keeping track of a message sequence

NOTE: This could be realized as a sequence oriented or time stamp derived value, maintaining a level of synchronization between the Sending Entity and the Receiving Entity.

**cryptographic checksum:** string of bits derived from some secret information, (e.g. a secret key), part or all of the Application Message, and possible further information (e.g. part of the Security Header)

NOTE: The secret key is known to the Sending Entity and to the Receiving Entity. The Cryptographic Checksum is often referred to as Message Authentication Code.

Data Encryption Standard (DES): standard cryptographic algorithm specified as DEA in ISO 16609 [3]

Data Encryption Key (DEK): key identifier for ciphering keys as defined in TS 102 226 [9]

**digital signature:** string of bits derived from some secret information, (e.g. a secret key), the complete Application Message, and possible further information (e.g. part of the Security Header)

NOTE: The secret information is known only to the Sending Entity. Although the authenticity of the Digital Signature can be proved by the Receiving Entity, the Receiving Entity is not able to reproduce the Digital Signature without knowledge of the secret information owned by the Sending Entity.

**issuer security domain:** on-card entity providing support for the control, security, and communication requirements of the Card Issuer as defined in the GlobalPlatform Card Specification [6]

receiving application: entity to which the Application Message is destined

**receiving entity:** entity where the Secured Packet is received (e.g. SMS-SC, UICC, USSD entry point, or dedicated Toolkit Server) and where the security mechanisms are utilized

NOTE: The Receiving Entity processes the Secured Packets.

**redundancy check:** string of bits derived from the Application Message and possible further information for the purpose of detecting accidental changes to the message, without the use of any secret information

response header: security header of a response packet

**response packet:** secured packet transmitted by the Receiving Entity to the Sending Entity, containing a secured response and possibly application data

secured data: this field contains the secured application message and possibly padding octets

secured packet: information flow on top of which the level of required security has been applied

NOTE: An Application Message is transformed with respect to a chosen Transport Layer and chosen level of security into one or more Secured Packets.

**security domain:** on-card entity providing support for the control, security, and communication requirements of the Application Provider as defined in the GlobalPlatform Card Specification [6]

**security header:** that part of the secured packet which consists of all security information (e.g. counter, key identification, indication of security level, checksum or Digital Signature)

**sender identification:** simple verification of the identity of the Sending Entity by the Receiving Entity comparing the sender identity with an a priori stored identity of the sender at the Receiving Entity

sending application: entity generating an Application Message to be sent

**sending entity:** entity from which the Secured Packet originates (e.g. SMS-SC, UICC, USSD entry point, or dedicated Toolkit Server) and where the security mechanisms are invoked

NOTE: The Sending Entity generates the Secured Packets to be sent.

status code: indication that a message has been received (correctly or incorrectly, indicating reason for failure)

transport layer: layer responsible for transporting Secured Packets through the network

NOTE: The transport layer implements one or more transport mechanisms, (e.g. SMS or USSD).

**unsecured acknowledgement:** status code included in a response message

#### 3.2 Abbreviations

For the purpose of the present document, the following abbreviations apply:

AES Advanced Encryption Standard
API Application Programming Interface

ARD Additional Response Data
CBC Cipher Block Chaining
CC Cryptographic Checksum
CHI Command Header Identifier
CHL Command Header Length

CMAC Cipher-based Message Authentication Code

CNTR CouNTeR

CPI Command Packet Identifier
CPL Command Packet Length
CRC Cyclic Redundancy Check
DEK Data Encryption Key
DES Data Encryption Standard

DS Digital Signature

HTTP HyperText Transfer Protocol
HTTPS HyperText Transfer Protocol Secure

ISO International Organization for Standardization
KIc Key and algorithm Identifier for ciphering
KID Key and algorithm IDentifier for RC/CC/DS

PCNTR Padding CouNTeR
PoR Proof of Receipt
RC Redundancy Check
RE Receiving Entity

RHI Response Header Identifier
RHL Response Header Length
RPI Response Packet Identifier
RPL Response Packet Length
RSC Response Status Code
SE Sending Entity

SMG Special Mobile Group
SMS Short Message Service

SMS-CB Short Message Service - Cell Broadcast SMS-SC Short Message Service - Service Centre

SPI Security Parameters Indication
TAR Toolkit Application Reference
TCP Transmission Control Protocol
TLS Transport Layer Security

TLV Tag/Length/Value (data structure)

USSD Unstructured Supplementary Services Data

## 4 Overview of security system

An overview of the secure communication related to the Card Application Toolkit together with the required security mechanisms is given in TS 102 224 [1] (see figure 1).

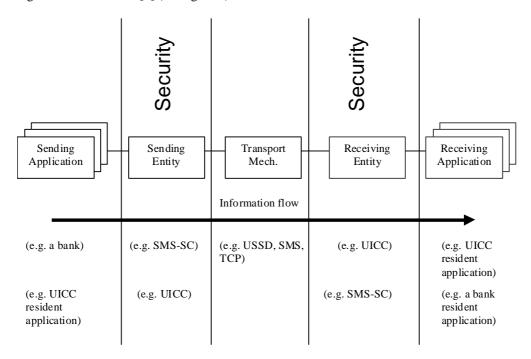


Figure 1: System overview

### 4.1 Protocol for generalised secured packets

This clause applies if messages are protected using an implementation of the generalised secured packet format.

The Sending Application prepares an Application Message and forwards it to the Sending Entity, with an indication of the security to be applied to the message.

The Sending Entity prepends a Security Header (the Command Header) to the Application Message. It then applies the requested security to part of the Command Header and all of the Application Message, including any padding octets. The resulting structure is here referred to as the (Secured) Command Packet.

Under normal circumstances the Receiving Entity receives the Command Packet and unpacks it according to the security parameters indicated in the Command Header. Additional security conditions may apply (e.g. a Minimum Security Level as defined in TS 102 226 [9]) before unpacking it. The Receiving Entity subsequently forwards the Application Message to the Receiving Application indicating to the Receiving Application the security that was applied. The interface between the Sending Application and Sending Entity and the interface between the Receiving Entity and Receiving Application are proprietary and therefore outside the scope of the present document.

If so indicated in the Command Header, the Receiving Entity shall create a (Secured) Response Packet. The Response Packet consists of a Security Header (the Response Header) and optionally, application specific data supplied by the Receiving Application. Both the Response Header and the application specific data are secured using the security mechanisms indicated in the received Command Packet. The Response Packet will be returned to the Sending Entity, subject to constraints in the transport layer (e.g. timing).

Although in some cases there might be no direct acknowledgement mechanism (i.e. for SMS-CB) the Sending Application may have requested a response. In this case a (Secured) Response Packet could be sent using a different bearer by the Receiving Application.

In some circumstances a security related error may be detected at the Receiving Entity. In such circumstances the Receiving Entity shall react according to the following rules:

- nothing shall be forwarded to the Receiving Application. i.e. no part of the Application Message, and no indication of the error;
- 2) if the Sending Entity does not request a response (in the Command Header) the Receiving Entity discards the Command Packet and no further action is taken;
- 3) if the Sending Entity does request a response and the Receiving Entity can unambiguously determine what has caused the error, the Receiving Entity shall create a Response Packet indicating the error cause. This Response Packet shall be secured according to the security indicated in the received Command Packet;
- 4) if the Sending Entity does request a response and the Receiving Entity cannot determine what has caused the error, the Receiving Entity shall send a Response Packet indicating that an unidentified error has been detected. This Response Packet is sent without any security being applied;
- 5) if the Receiving Entity receives an unrecognizable Command Header (e.g. an inconsistency in the Command Header), the Command Packet shall be discarded and no further action taken.

## 4.2 Protocol for secured messages based on HTTPS

The security for data exchange over TCP is provided by TLS. The HTTP protocol is used on top of TLS to provide encapsulation of the data and information about the receiving entity.

The processing rules for messages that are protected using HTTPS are specified in Amendment B of the Global Platform Card Specification v 2.2 [19].

TCP/IP transport is provided by the Bearer Independent Protocol of TS 102 223 [18] or a direct IP connection as specified in TS 102 483 [17].

If a TLS connection with the receiving entity is not already established, the sending entity shall send a triggering message as specified in Amendment B of the Global Platform Card Specification v 2.2 [19] to the security domain handling the TLS connection for itself or for an associated application.

## 5 Generalized secured packet structure

Command and response packets have the same overall structure consisting of a variable length security header within a variable length shell. To model this, use is made of a double TLV -tag, length, value- structure.

## 5.1 Command packet structure

The Command Header precedes the Secured Data in the Command Packet, and is of variable length.

The Command Packet shall be structured according to table 1.

Table 1: Structure of the command packet

Element	Length	Comment
Command Packet Identifier (CPI)	1 octet	Identifies that this data block is the secured Command Packet.
Command Packet Length (CPL)	variable	This shall indicate the number of octets from and including the
		Command Header Identifier to the end of the Secured Data,
		including any padding octets required for ciphering.
Command Header Identifier (CHI)	1 octet	Identifies the Command Header.
Command Header Length (CHL)	variable	This shall indicate the number of octets from and including the SPI to the end of the RC/CC/DS.
Security Parameter Indicator (SPI)	2 octets	see detailed coding in clause 5.1.1.
Ciphering Key Identifier (KIc)	1 octet	Key and algorithm Identifier for ciphering.
Key Identifier (KID)	1 octet	Key and algorithm Identifier for RC/CC/DS.
Toolkit Application Reference (TAR)	3 octets	Coding is application dependent as defined in TS 101 220 [8].
Counter (CNTR)	5 octets	Replay detection and Sequence Integrity counter.
Padding Counter (PCNTR)	1 octet	This indicates the number of padding octets used for ciphering at the end of the secured data.
Redundancy Check (RC),	variable	Length depends on the algorithm. A typical value is 8 octets if
Cryptographic Checksum (CC) or		used, and for a DS could be 48 or more octets; the minimum
Digital Signature (DS)		should be 4 octets.
Secured data	variable	Contains the Secured Application Message and possibly padding octets used for ciphering.

Unless indicated otherwise, the CPL and the CHL shall be coded according to BER-TV's coding of length in TS 101 220 [8].

Table 2: Linear representation of command packet

СРІ	CPL	СНІ	CHL	SPI	Klc	KID	TAR	CNTR	PCNTR	RC/CC/DS	Secured data with padding
								note 1	note 1	note 1	note 1
note 3	note 3	note 3	note 3	note 2		note 2					

- NOTE 1: These fields are included in the data to be ciphered if ciphering is indicated in the Security Header.
- NOTE 2: These fields are included in the calculation of the RC/CC/DS.
- NOTE 3: Part or all of these fields may also be included in the calculation of the RC/CC/DS, depending on implementation (e.g. SMS).

If ciphering is indicated, first the RC/CC/DS shall be calculated as indicated in note 2 of table 2, and then ciphering shall be applied, as indicated in note 1 of table 2.

If the SPI indicates that a specific field is unused, the Sending Entity shall set the contents of this field to zero, and the Receiving Entity shall ignore the contents.

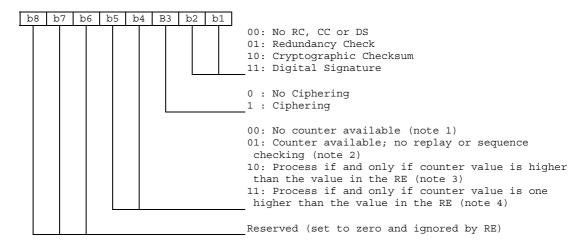
If the SPI indicates that no RC, CC or DS is present in the Command Header, the RC/CC/DS field shall be of zero length.

Padding octets may consist of any plaintext value. If the Padding Counter content is zero, this shall indicate no padding octets, or no padding is necessary.

#### 5.1.1 Coding of the SPI

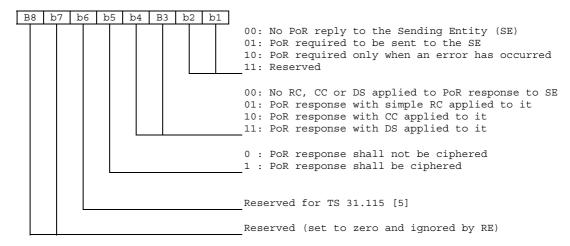
The SPI is coded as below.

#### **First Octet:**



- NOTE 1: In this case the counter field is present in the message.
- NOTE 2: In this case the counter value is used for information purposes only, (e.g. date or time stamp). If the Command Packet was successfully unpacked, the counter value can be forwarded from the Receiving Entity to the Receiving Application. This depends on proprietary implementations and happens in an application dependent way.
- NOTE 3: The counter value is compared with the counter value of the last received Command Packet. This is tolerant to failures on the transport level (i.e. losses of Command Packets). A possible scenario is a global update.
- NOTE 4: This provides strict control in addition to security indicated in note 3.

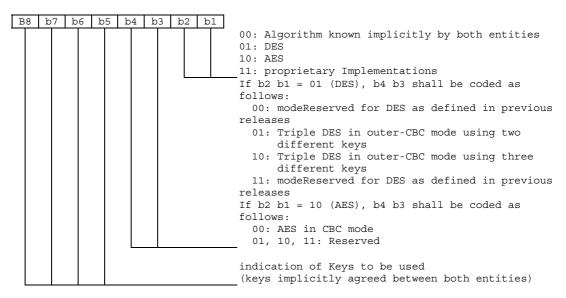
#### **Second Octet:**



If RC, CC or DS is applied to the Command Packet i.e. SPI1.b2b1 is different from '00' and if RC, CC or DS is applied to the Response Packet i.e. SPI2.b4b3 is different from '00', then SPI2.b4b3 shall be set to the same value as SPI1.b2b1.

#### 5.1.2 Coding of the Klc

The KIc is coded as below.



DES is the algorithm specified as DEA in ISO 16609 [3]. Triple DES in outer-CBC mode is described in clause 15.2 of [7].

The use of (single) DES is deprecated. However the coding is reserved for backwards compatibility with pre Release 8 versions of this specification.

AES is the block cipher algorithm specified in FIPS-197 [12]. AES in CBC mode is defined in NIST SP 800-38A [13]. The key length shall be known implicitly by both entities and shall be 128, 192 or 256 bits.

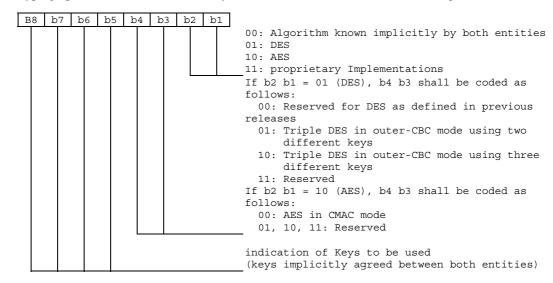
The initial chaining value for CBC modes shall be zero. AES shall be used together with counter settings (b5 and b4 of the first octet of SPI) 10 or 11.

For GlobalPlatform security architecture compliant cards see annex A.

#### 5.1.3 Coding of the KID

#### 5.1.3.1 Coding of the KID for Cryptographic Checksum

If b2b1= '10' (Cryptographic Checksum) in the first byte of SPI, KID shall be coded as following:



DES is the algorithm specified as DEA in ISO 16609 [3]. Triple DES in outer-CBC mode is described in clause 15.2 of [7].

In case of DES, the initial chaining value for CBC modes shall be zero. If padding is required, the padding octets shall be coded hexadecimal '00'. These octets shall not be included in the secured data.

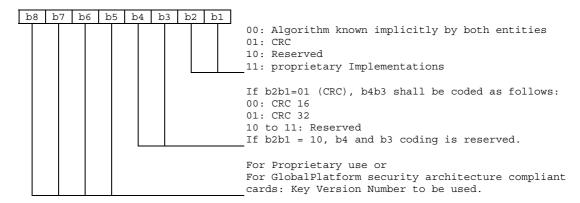
The use of (single) DES is deprecated. However the coding is reserved for backwards compatibility with pre Release 8 versions of this specification.

AES is the block cipher algorithm specified in FIPS-197 [12]. AES in CMAC mode is defined in NIST SP 800-38B [14]. The key length shall be known implicitly by both entities and shall be 128, 192 or 256 bits. AES shall be used together with counter settings (b5 and b4 of the first octet of SPI) 10 or 11. Each CMAC key shall be configured to accept and generate only cryptographic checksums with one length as defined in TS 102 226 [9] for PUT KEY for AES; the length of the cryptographic checksum shall be 32 or 64 bits.

For GlobalPlatform security architecture compliant cards see annex A.

#### 5.1.3.2 Coding of the KID for Redundancy Check

If b2b1= '01' (Redundancy Check) in the first byte of SPI, KID shall be coded as follows:



CRC algorithm is specified in ISO 13239 [11].

The generator polynomial used for CRC 16 shall be  $X^16 + X^12 + X^5 + 1$ .

The generator polynomial used for CRC 32 shall be  $X^32 + X^26 + X^23 + X^22 + X^16 + X^12 + X^11 + X^10 + X^8 + X^7 + X^5 + X^4 + X^2 + X + 1$ .

The least significant bit of the first byte to be included in the checksum shall represent the most significant term of the input polynomial.

The least significant term of the output polynomial shall represent the most significant bit of the first byte of the RC/CC/DS field.

The initial value of the register shall be 'FFFF' for CRC 16 and 'FFFFFFFF' for CRC 32.

The CRC result is obtained after an XOR operation of the final register value with 'FFFFFFFF' for CRC 32 or 'FFFF' for CRC 16.

For GlobalPlatform security architecture compliant cards see annex A.

#### 5.1.4 Counter Management

If in the first SPI byte b4b5 = 00 (No counter available) the counter field shall be ignored by the RE and the RE shall not update the counter.

If b5 of the first SPI byte is equal to 1 then the following rules shall apply to counter management, with the goal of preventing replay and synchronization attacks:

- The SE sets the counter value. It shall only be incremented.
- The RE shall update the counter to its next value upon receipt of a Command Packet after the corresponding security checks (i.e. RC/CC/DS and CNTR verification) have been passed successfully.
- The next counter value is the one received in the incoming message.
- When the counter value reaches its maximum value the counter is blocked.

If there is more than one SE, care has to be taken to ensure that the counter values remain synchronized between the SEs to what the RE is expecting, irrespective of the transport mechanism employed.

The level of security is indicated via the proprietary interface between the Sending/Receiving Application and Sending/Receiving Entity. Application designers should be aware that if the Sending Application requests "No RC/CC/DS" or "Redundancy Check" and "No Counter Available" from the SE, no security is applied to the Application Message and therefore there is an increased threat of malicious attack.

For GlobalPlatform security architecture compliant cards see annex A.

## 5.2 Response Packet structure

Table 3: Structure of the response packet

Element	Length	Comment
Response Packet Identifier (RPI)	1 octet	Identifies a Response Packet.
Response Packet Length (RPL)	variable	Indicates the number of octets from and including RHI to the end of Additional Response data, including any padding octets.
Response Header Identifier (RHI)	1 octet	Identifies the Response Header.
Response Header Length (RHL)	variable	Indicates the number of octets from and including TAR to the end of the RC/CC/DS.
Toolkit Application Reference (TAR)	3 octets	This shall be a copy of the contents of the TAR in the Command Packet.
Counter (CNTR)	5 octets	This shall be a copy of the contents of the CNTR in the Command Packet.
Padding counter (PCNTR)	1 octet	This indicates the number of padding octets at the end of the Additional Response Data.
Response Status Code Octet	1 octet	Codings defined in table 5.
Redundancy Check (RC), Cryptographic Checksum (CC) or Digital Signature (DS)	variable	Length depending on the algorithm indicated in the Command Header in the incoming message. A typical value is 4 octets to 8 octets, or zero if no RC/CC/DS is requested.
Additional Response Data	variable	Application Specific Response Data, including possible padding octets. The presence, length and coding of this field is defined by the application. This shall be empty for standardized response status codes different from "00".

Unless indicated otherwise, the RPL and RHL shall be coded according to BER-TV's coding of length in TS 101 220 [8].

Table 4: Linear representation of response packet

RPI	RPL	RHI	RHL	TAR	CNTR	PCNTR	Status Code	RC/CC/DS	Additional response data with padding
					note 1	note 1	note 1	note 1	note 1
note 3	note 3	note 3	note 3	note 2	note 2	note 2	note 2		note 2

NOTE 1: If ciphering is indicated in the Command Packet SPI then these fields shall be ciphered.

NOTE 2: These fields shall be included in the calculation of the RC/CC/DS.

NOTE 3: Part or all of these fields may also be included in the calculation of the RC/CC/DS, depending on implementation (e.g. SMS).

If ciphering is indicated, first the RC/CC/DS shall be calculated as indicated in note 2 of table 4, and then ciphering shall be applied, as indicated in note 1 of table 4.

If the SPI indicates that a specific field is unused, than its contents shall be set to zero, and ignored by the recipient of the Response Packet.

If the SPI in the Command Packet indicates that no RC, CC or DS is present in the Command Header, this field shall be of zero length.

Padding octets may consist of any plaintext value. If the Padding Counter content is zero, this shall indicate no padding octets are present, or no padding is necessary.

Table 5: Response status codes

Status Code (hexadecimal)	Meaning
'00'	PoR OK.
'01'	RC/CC/DS failed.
'02'	CNTR low.
'03'	CNTR high.
'04'	CNTR Blocked.
'05'	Ciphering error.
'06'	Unidentified security error. This code is for the case where the Receiving Entity cannot correctly interpret the Command Header and the Response Packet is sent unciphered with no RC/CC/DS.
'07'	Insufficient memory to process incoming message.
'08'	This status code "more time" should be used if the Receiving Entity/Application needs more time to process the Command Packet due to timing constraints. In this case a later Response Packet should be returned to the Sending Entity once processing has been completed.
'09'	TAR Unknown.
'0A'	Insufficient security level.
'0B'	Reserved for 3GPP (see TS 131 115 [5]).
'0C'	Reserved for 3GPP (see TS 131 115 [5]).
'0D' to 'BF'	Reserved for future use.
'C0' to 'FE'	Reserved for proprietary use.
'FF'	Reserved for future use.

## 6 Implementation for CAT\_TP

The generic secured Command Packet and secured Response Packet are contained in the CAT\_TP Packet Data as defined in TS 102 127 [10].

In the Command Packet, the Command Packet Identifier (CPI) value is '01' and the Command Header Identifier (CHI) is a Null field. CPI, CPL and CHL shall be included in the calculation of the RC/CC/DS.

In the Response Packet, the Response Packet Identifier (RPI) value is '02' and the Response Header Identifier (RHI) is a Null field. RPI, RPL and RHL shall be included in the calculation of the RC/CC/DS.

Packet Identifier values '00' to 'BF' and 'FF' are reserved for use in the present document. Values 'C0' to 'FE' are reserved for proprietary implementations.

The CAT\_TP ports shall be used to address the applications running on top of CAT\_TP, except when the CAT\_TP link was opened by a PUSH command according to TS 102 226 [9] that was sent to Multiplexing application identified by its TAR defined in TS 101 220 [8]. In that case, incoming packets on that CAT\_TP link shall be forwarded by TAR addressing.

The counter may be used also by an application to correlate Command Packets with Response Packets.

## 7 Implementation for TCP/IP

Before sending secured packets, the sending entity shall open a TCP/IP connection using the push mechanism defined in TS 102 226 [9]. The mechanisms to achieve this are provided by the Bearer Independent Protocol of TS 102 223 [18] or a direct IP connection as specified in TS 102 483 [17]. Optionally, this communication may be additionally secured using IPsec or TLS as detailed in TS 102 484 [16].

One or more generic secured command packets shall be transported from the sending entity as TCP application data. One or more generic secured response packets shall be transported from the receiving entity as TCP application data.

In the Command Packet, the Command Packet Identifier (CPI) value is '01' and the Command Header Identifier (CHI) is a Null field. CPI, CPL and CHL shall be included in the calculation of the RC/CC/DS.

In the Response Packet, the Response Packet Identifier (RPI) value is '02' and the Response Header Identifier (RHI) is a Null field. RPI, RPL and RHL shall be included in the calculation of the RC/CC/DS.

Packet Identifier values '00' to 'BF' and 'FF' are reserved for use in the present document. Values 'C0' to 'FE' are reserved for proprietary implementations.

Incoming secured packets shall be forwarded to the applications based on the TAR.

The counter may be used also by an application to correlate Command Packets with Response Packets.

In addition, an identification packet is defined that is used as defined in TS 102 226 [9]:

#### Format of the identification packet:

Element	Length	Comment
Identification Packet Identifier	1 octet	Identifies that this data block is an Identification Packet. Value: '03'
Identification Packet Length	variable	This shall indicate the number of octets of the following fields. Coded as defined for BER TLVs in TS 101 220 [8].
Identification data tag	1 octet	Identification data as defined in TS 102 226 [9], coded as TLV
Length of identification data string	1 octet	object like Channel data specified in TS 102 223 [18].
Identification data string	N octets	

## 8 Secured message structure for HTTPS

Secure messages shall be sent in the body part of HTTP requests and responses as specified in Amendment B of the Global Platform Card Specification v 2.2 [19] with the modifications given below.

Unless defined otherwise for an application, the following header fields shall take the values below:

- The Content-Type header field of the HTTP POST request shall be set to application/vnd.etsi.scp.response-data;version=1.0
- The Content-Type header field of the HTTP POST response shall be set to application/vnd.etsi.scp.command-data;version=1.0
- The X-Admin-Targeted-Application header field of the HTTP POST response shall contain the AID of the targeted application formatted as defined in Amendment B of the Global Platform Card Specification v 2.2 [19] for the Security Domain AID.

For each command message, a corresponding response message shall be exchanged.

Switching to a different targeted application or to/from other receiving entities on the card shall be supported as specified in Amendment B of the Global Platform Card Specification v 2.2 [19].

## Annex A (normative):

## Relation between security layer and GlobalPlatform security architecture

This annex only applies to cards implementing the security architecture defined in the GlobalPlatform Card Specification [6].

At least one Security Domain shall be present on the card: the Issuer Security Domain.

The security of Application Messages (i.e. RC/CC/DS, ciphering/deciphering, counter management) shall be managed by a Security Domain as specified in the UICC Configuration [15].

## A.1 Key version - counter association within a Security Domain

For each Security Domain, a dedicated counter shall be associated to each key version as described in table A.1.

Table A.1

	Key Version Number '00'	Key Version Number '01'	 Key Version Number n (maximum '0F')
	Reserved	Counter 1	Counter n
Key Identifier 1	Reserved	Klc 1	Klc n
Key Identifier 2	Reserved	KID 1	KID n
Key Identifier 3	Reserved	DEK 1	DEK n

NOTE 1: The Key Version Number is defined in GlobalPlatform Card Specification [6]. The range from '01' to '0F' is used in the present document.

NOTE 2: The Key Identifier is defined in GlobalPlatform Card Specification [6]. The range from '01' to '03' is used in the present document.

## A.2 Security keys Klc, KID

The indication of the key to be used in the KIc and KID fields shall refer to a GlobalPlatform key version number.

The algorithm to be used with the key shall be the algorithm associated with the key (as described in the GlobalPlatform Card Specification [6] as detailed in the UICC Configuration [15]).

The key version number indicated in the KIc and KID fields shall be identical when different from 0. If the key version numbers are different (and both different from 0) then the message shall be rejected with the "Unidentified security error" Response Status Code.

## Annex B (informative): Example for CRC computation

Example C code for calculating the CRC32:

```
#include <stdio.h>
typedef unsigned char byte;
/st note that bit 0 from the CRC and the polynomial is the MSB of the implementation st/
void CRC32(byte in[], int length, byte out[4]){
  unsigned long crc;
  int bit, byte, carry;
  crc = 0xFFFFFFFF; /* initialization */
  for (byte=0; byte<length; byte++) {</pre>
        for (bit=0; bit<8; bit++) {
                 carry = crc & 1 ;
                 crc >>=1;
                 if (carry ^((in[byte] >> bit) & 1))
    crc ^= 0xedb88320 ; /*polynomial, bit X^32 is handled by the carry */
  crc = ~crc; /* invert CRC */
  out[0]=crc>>24;
  out[1]=crc>>16;
  out [2] = crc >> 8;
  out[3]=crc;
int main(int argc, char* argv[])
    byte in[] = \{1, 2, 3, 4, 5\};
    byte c[4];
    CRC32(in, sizeof(in), c);
    printf("crc = 0x%2.2X%2.2X%2.2X\n",c[0],c[1],c[2],c[3]);
    return 0:
```

- EXAMPLE 1: If an input message is '01 02 03 04 05' where '01' is the first byte and '05' the last byte used for the computation, then the result of CRC 32 computation applied to the input message is '47 0B 99 F4', where '47' would represent the first byte and 'F4' the last byte of the RC/CC/DS field.
- EXAMPLE 2: If an input message is '01 02 03 04 05' where '01' is the first byte and '05' the last byte used for the computation, then the result of CRC 16 computation applied to the input message is '22 EC', where '22' would represent the first byte and 'EC' the last byte of the RC/CC/DS field.

## Annex C (informative): Change history

This annex lists all Changes Requests (CR) applied to the present document.

Date         Meeting         Tdoc         CR         Rv         Cat         Changes           2001-10         T3 API         T3a010195         Initial version is based on 3GPP TS 23.048 V5.1.0.           2001-11         T3#21/SCP#8         T3-010669/SCP-010345         Submitted to 3GPP T3#21 - TC SCP#8. Editorial changes.           2001-11         SCP#8         SCP-010376         Editorial and formatting enhancements. Version number rais 1.0.0 in line with decision at TC SCP #8.           2002-01         SCP2#2         SCP2-020018         Updated to include the results of TSG-T#14 and editorial changes and the results of TSG-T#15. Submitted to SCP#9 for approval.           2002-03         SCP#9         SCP-020048         Updated to include the results of TSG-T#15. Submitted to SCP#9 for approval.           2002-03         SCP#9         SCP-020056         Editorial changes after discussion at SCP#9. This version has sent to the ETSI secretariat for publication in March 2002 as TS 102 225 V6.0.0. No technical changes compared to v2.0           2003-01         SCP#12         SCP-030021         001         A Clarification on the RC/CC/DS coding in SPI2.           2003-05         SCP#13         SCP-030166         002         F Clarification of the description/usage of b3 b4 of KIc and KIE SCP-030262           2003-12         SCP#15         SCP2-030254         005         2         B Update of TS 102 225 to GlobalPlatform Card Specificati	History Table									
#9	Old	New								
SCP#8   SCP-010345   Editorial and formatting enhancements. Version number rais	-	0.0.0								
1.0.0 in line with decision at TC SCP #8.	0.0.0	0.0.1								
2002-01         SCP2#2         SCP2-020018         Updated to include the results of TSG-T#14 and editorial charges           2002-03         SCP#9         SCP-020048         Updated to include the results of TSG-T#15.           2002-03         SCP#9         SCP-020056         Editorial changes after discussion at SCP#9. This version has sent to the ETSI secretariat for publication in March 2002 as TS 102 225 V6.0.0. No technical changes compared to v2.0           2003-01         SCP#12         SCP-030021         001         A Clarification on the RC/CC/DS coding in SPI2.           2003-05         SCP#13         SCP-030166         002         F Clarification of the description/usage of b3 b4 of KIc and KID SCP-030123           2003-12         SCP#15         SCP2-030254         005         2         B Update of TS 102 225 to GlobalPlatform Card Specification           2003-12         SCP2-030262         006         B Implementation of Secure Packet on CAT_TP.           SCP2-030264         007         C Allow CPI, CHI, RPI and RHI to be included in Checksum Calculations.           2004-02         SCP#16         SCP2-040014         008         B Reservation of a new RSC for 3GPP.           2004-02         SCP#16         SCP-040093         009         1         B Redundancy Check algorithms.	sed to 0.0.1	1.0.0								
Submitted to SCP#9 for approval.	anges. 1.0.0	1.1.0								
Sent to the ETSI secretariat for publication in March 2002 as TS 102 225 V6.0.0. No technical changes compared to v2.0 2003-01 SCP#12 SCP-030021 001 A Clarification on the RC/CC/DS coding in SPI2. 2003-05 SCP#13 SCP-030166 002 F Clarification of the description/usage of b3 b4 of KIc and KIE SCP-030123 003 F TAR coding clarification. 2003-12 SCP#15 SCP2-030254 005 2 B Update of TS 102 225 to GlobalPlatform Card Specification	1.1.0	2.0.0								
2003-01         SCP#12         SCP-030021         001         A         Clarification on the RC/CC/DS coding in SPI2.           2003-05         SCP#13         SCP-030166         002         F         Clarification of the description/usage of b3 b4 of KIc and KID Clarification.           2003-12         SCP#15         SCP2-030123         003         F         TAR coding clarification.           2003-12         SCP#15         SCP2-030254         005         2         B         Update of TS 102 225 to GlobalPlatform Card Specification           SCP2-030262         006         B         Implementation of Secure Packet on CAT_TP.           SCP2-030264         007         C         Allow CPI, CHI, RPI and RHI to be included in Checksum Calculations.           2004-02         SCP#16         SCP2-040014         008         B         Reservation of a new RSC for 3GPP.           2004-02         SCP#16         SCP-040093         009         1         B         Redundancy Check algorithms.	;	6.0.0								
SCP-030123   003   F   TAR coding clarification.		6.1.0								
2003-12   SCP#15   SCP2-030254   005   2   B   Update of TS 102 225 to GlobalPlatform Card Specification   SCP2-030262   006   B   Implementation of Secure Packet on CAT_TP.   SCP2-030264   007   C   Allow CPI, CHI, RPI and RHI to be included in Checksum Calculations.   2004-02   SCP#16   SCP2-040014   008   B   Reservation of a new RSC for 3GPP.   2004-02   SCP#16   SCP-040093   009   1   B   Redundancy Check algorithms.	6.1.0	6.2.0								
SCP2-030262   006   B   Implementation of Secure Packet on CAT_TP.										
SCP2-030264   007   C   Allow CPI, CHI, RPI and RHI to be included in Checksum Calculations.   2004-02   SCP#16   SCP2-040014   008   B   Reservation of a new RSC for 3GPP.   2004-02   SCP#16   SCP-040093   009   1   B   Redundancy Check algorithms.		6.3.0								
Calculations.   Calculations.		6.3.0								
2004-02 SCP#16 SCP-040093 009 1 B Redundancy Check algorithms.	6.2.0	6.3.0								
2004-02 SCP#16 SCP-040093 009 1 B Redundancy Check algorithms.	6.3.0	6.4.0								
		6.4.0								
2004-09 SCP#18 SCP-040323 010 F Correction to the range of Key Version Number and Key Ide according to GlobalPlatform Card specification.		6.5.0								
011 F Correction of the coding of KID in case of Redundancy Chec GlobalPlatform compliant cards.	k for									
012 B Introduction of a proprietary range of packet identifiers for C	AT_TP.	ĺ								
2004-11 SCP#19 SCP-040417 013 F Clarification for non-specific references.	6.5.0	6.6.0								
2005-01 SCP#20 SCP-050059 014 1 B Reserve a proprietary range of response status codes.	6.6.0	7.0.0								
2005-10 SCP#22 SCP-050230 015 D Addition of examples of result of CRC 16 computation.		7.1.0								
2005-12 SCP#23 SCP-050439 016 B Reservation of Response Status Code value "0C" for 3GPP.	7.1.0	7.2.0								
2006-03 SCP#25 SCP-060131 018 A Correction to ISO standard references.	7.2.0	7.3.0								
022 A Coding of RPL,RHL,CHL,CPL.										
SCP-060156 020 1 A Clarification of presence of ARD.										
2007-10 SCP#33 SCP-070439 023 1 B Addition of the capability to multiplex RAM and RFM session single CAT_TP link in a BIP session.		8.0.0								
2008-10 SCP#39 SCP-080427 024 B Addition of AES for encryption/decryption and cryptographic checksum	8.0.0	8.1.0								
2008-10 SCP#39 SCP-080427 025 C Deprecate the use of single DES	8.0.0	8.1.0								
2009-01 SCP#40 SCP-090023 026 B Addition of data download over IP		8.2.0								
2009-01 SCP#40 SCP-090053 027 C Update to GlobalPlatform Card Specification v2.2 (CR renur to 027)	nbered 8.1.0	8.2.0								
2009-10 SCP#43 SCP-090325 028 C Precision of packet handling for TCP	8.2.0	9.0.0								
2009-10 SCP#43 SCP-090352 029 B Addition of HTTPS		9.0.0								
2010-04 SCP#44 SCP(10)0039 032 - A Correction of duplicate status code allocation due to CR implementation error		9.0.0								
2010-04 SCP#44 SCP(10)0039 033 - F Clarification of network mechanisms for TCP	8.2.0	9.0.0								
2011-05   SCP#49   SCP(11)0181   034   A		9.1.0								
2011-12 SCP#53 SCP(11)0371 036 A Clarification key configuration mechanism for AES keys	19.0.0									

## History

	Document history						
V9.0.0	April 2010	Publication					
V9.1.0	September 2011	Publication					
V9.2.0	March 2012	Publication					