
ETSITS 102 640-2 V2.1.1 (2010-01)

Technical Specification

Electronic Signatures and Infrastructures (ESI);
Registered Electronic Mail (REM);
Part 2: Data requirements, Formats and Signatures for REM



Reference

RTS/ESI-000064-2

Keywords

e-commerce, electronic signature, email, security, trust services

ETSI

650 Route des Lucioles F-06921 Sophia Antipolis Cedex - FRANCE

Tel.: +33 4 92 94 42 00 Fax: +33 4 93 65 47 16

Siret N° 348 623 562 00017 - NAF 742 C Association à but non lucratif enregistrée à la Sous-Préfecture de Grasse (06) N° 7803/88

Important notice

Individual copies of the present document can be downloaded from: <u>http://www.etsi.org</u>

The present document may be made available in more than one electronic version or in print. In any case of existing or perceived difference in contents between such versions, the reference version is the Portable Document Format (PDF). In case of dispute, the reference shall be the printing on ETSI printers of the PDF version kept on a specific network drive within ETSI Secretariat.

Users of the present document should be aware that the document may be subject to revision or change of status.

Information on the current status of this and other ETSI documents is available at

http://portal.etsi.org/tb/status/status.asp

If you find errors in the present document, please send your comment to one of the following services: http://portal.etsi.org/chaircor/ETSI_support.asp

Copyright Notification

No part may be reproduced except as authorized by written permission. The copyright and the foregoing restriction extend to reproduction in all media.

© European Telecommunications Standards Institute 2010.
All rights reserved.

DECTTM, **PLUGTESTS**TM, **UMTS**TM, **TIPHON**TM, the TIPHON logo and the ETSI logo are Trade Marks of ETSI registered for the benefit of its Members.

3GPP[™] is a Trade Mark of ETSI registered for the benefit of its Members and of the 3GPP Organizational Partners. **LTE**[™] is a Trade Mark of ETSI currently being registered

for the benefit of its Members and of the 3GPP Organizational Partners.

GSM® and the GSM logo are Trade Marks registered and owned by the GSM Association.

Contents

Intell	lectual Property Rights	6
Forev	word	6
Introd	duction	6
1	Scope	7
2	References	7
2.1	Normative references	
2.1	Informative references	
3	Definitions and abbreviations	9
3.1	Definitions	
3.2	Abbreviations	
4	REM-MD Envelope Structure Implementation	10
4.1	REM-MD Message/REM Dispatch Headers constraints	
4.2	REM-MD Message/REM Dispatch Data Headers Constraints	
4.3	REM-MD Signature Headers Constraints	
4.4	REM-MD Introduction Headers Constraints	
4.4.1	Multipart/alternative: Free text subsection Header constraints	
4.4.2	Multipart/alternative: Html subsection Header constraints	
4.5	Original Message MIME Section Headers Constraints	
4.6	REM-MD Extensions MIME Section Headers Constraints	
4.7	REM-MD Evidence MIME Section Headers Constraints	
4.7.1	ASN.1 Format	14
4.7.2	XML Format	14
4.7.3	PDF Format	14
5	REM-MD Evidence Content and Semantics	14
5.1	REM-MD Evidence	
5.1.1	SubmissionAcceptanceRejection	
5.1.2		
5.1.3	· · · · · · · · · · · · · · · · · · ·	
5.1.4	·	
5.1.5		
5.1.6	· · ·	
5.1.7	AcceptanceRejectionByRecipient	22
5.1.8	RelayToNonREMSystem	23
5.1.9	ReceivedFromNonREMSystem	24
5.2	REM-MD Evidence Components	24
5.2.1	REM-MD Evidence Components Template	24
5.2.2	- · I · · · · · · · · · I · · · · · · ·	
5.2.2.	1	
5.2.2.		
5.2.2.	71	
5.2.2.		
5.2.2.		
5.2.2.		
5.2.2.		
5.2.2.	e	
5.2.2.2		
5.2.2.2		
5.2.2.2		
5.2.2.2		
5.2.2.3	* *	
5.2.2.3		
5.2.2.3	1	
5.2.2.3	.3.3 I02 - Recipient's delegate details	28

5.2.2.3.4	I03 -Recipient referred to by the Evidence	
5.2.2.3.5	I04 - Sender Authentication details	29
5.2.2.3.6	I05 - Recipient Authentication details	30
5.2.2.4	Messaging Components	30
5.2.2.4.1	M00 - REM-MD Message/REM Dispatch details	30
5.2.2.4.2	M01 - Reply-to	30
5.2.2.4.3	M02 - Notification Message Tag	31
5.2.2.4.4	M03 - Message Submission Time	31
5.2.2.4.5	M04 - Forwarded to external system	31
5.2.3	REM-MD Evidence Components formats and values	31
5.2.3.1	Free text	31
5.2.3.2	Events	31
5.2.3.3	Reasons	
5.2.3.3.1	Reasons related to Sender's Submission	32
5.2.3.3.2	Reasons related to the Relay to the recipient's REM-MD	32
5.2.3.3.3	Delivery/download related reasons	
5.2.3.3.4	Retrieval reasons	33
5.2.3.3.5	Reasons related to forwarding REM Message to a non REM external system	33
6 D	EM Cionatorea	22
	EM Signatures	
6.1	Electronic signatures within REM-MD Messages/REM Dispatches	
6.2	Common Requirements on Signatures	
6.3	Requirements on Signatures Applied to REM-MD Evidence	
6.3.1	XML Signatures	
6.3.2	ASN.1 Signatures	
6.3.3	PDF Signatures	
6.4	Electronic signatures on REM-Message	35
7 R	eliable REM-MD Envelopes exchange across REM-PD	35
7.1	Closed REM-PD.	
7.2	Interoperable REM-PDs TSL - No Root TSL	
7.2.1	Interoperable REM-PDs TSL - No Root TSL: an example	
7.3	Interoperable REM-PDs TSL - Root TSL	38
7.3.1	Interoperable REM-PDs TSL - Root TSL: an example	
Annex A	A (normative): REM-MD Evidence Implementation in ASN.1	39
A.1 R	EM-MD Evidence Structure	39
A.1.1	Field eventCode	
A.1.2	Field eventReasons	
A.1.2 A.1.3	Field evidenceIssuerPolicyID.	
A.1.4	Field evidenceIdentifier.	
A.1.5	Field evidenceIssuerDetails	
A.1.6	Field sender Authentication Details	
A.1.7	Field recipient Authentication Details.	
A.1.8	Field eventTime	
A.1.9	Field submissionTime	
A.1.10		
	Field replyTo	
A.1.11	Field senderDetails	
A.1.12	Field recipients Delagates Details	
A.1.13	Field evidence Pefers To Peginient	
A.1.14	Field evidenceRefersToRecipient	
A.1.15	Fields senderMessageDetails and notificationMessageDetails	
A.1.15.1	Field senderMessageDetails	
A.1.15.2	Field notificationMessageDetails	
A.1.16	Field forwardedToExternalSystem	
A.1.17	Field transactionLogInformation	
A.1.18	Field extensions	45
A.2 R	EM-MD Evidence	45
A.2.1	Evidence submissionAcceptanceRejection	
A.2.2	Evidence RelayREMMDAcceptanceRejection	
Δ 2 3	Evidence RelayREMMDEailure	

A.2.4							
A.2.5		dNonDownloadByRecipient					
A.2.6		NonRetrievalByRecipient					
A.2.7		ceRejectionByRecipient					
A.2.8		JonREMSystem					
A.2.9	Evidence ReceivedI	FromNonREMSystem	55				
Annex I	3 (normative):	REM-MD Evidence Implementation in xml	57				
B.1 R		Structure					
B.1.1	Element < rem: Eve	entCode>	58				
B.1.2	Element < rem: Even						
B.1.3		IssuerPolicyID>					
B.1.4		Identifier>					
B.1.5		enceIssuerDetails>					
B.1.6		erAuthenticationDetails>					
B.1.7		pientAuthenticationDetails>					
B.1.8		tTime>					
B.1.9	Element < rem: Subn	nissionTime>	62				
B.1.10	Element < rem: Rej	olyTo>	62				
B.1.11		erDetails>					
B.1.12	Element < rem: Recij	pientsDetails>	62				
B.1.13	Element < rem: Recij	pientsDelegatesDetails>	62				
B.1.14	Element < Evidence	RefersToRecipient>	63				
B.1.15	Elements < rem: send	lerMessageDetails> and <rem:notificationmessagedetails></rem:notificationmessagedetails>	63				
B.1.15.1	Element < rem: se	enderMessageDetails>	63				
B.1.15.2	Element < rem:n	otificationMessageDetails>	64				
B.1.16	Element < rem: Forw	vardedToExternalSystem>	64				
B.1.17		sactionLogInformation>					
B.1.18	Element < rem: Ext	tensions>	64				
B.1.19	Element <ds:sign< td=""><td>nature></td><td>65</td></ds:sign<>	nature>	65				
B.2 R	EM-MD Evidence		65				
B.2.1	Evidence <submiss< td=""><td>ionAcceptanceRejection></td><td>66</td></submiss<>	ionAcceptanceRejection>	66				
B.2.2	Evidence < RelayRE	EMMDAcceptanceRejection>	67				
B.2.3		EMMDFailure>					
B.2.4	Evidence < Delivery	NonDeliveryToRecipient>	69				
B.2.5	Evidence < DownLo	padNonDownloadByRecipient>	70				
B.2.6	Evidence < Retrieva	lNonRetrievalByRecipient>	72				
B.2.7	Evidence < Acceptai	nceRejectionByRecipient>	73				
B.2.8	Evidence < RelayTo	NonREMSystem>	74				
B.2.9	Evidence < Received	dFromNonREMSystem>	75				
Annex (C (normative):	REM-MD Evidence Implementation in PDF	76				
Annex I) (normative):	Event reason identifiers and codes	77				
Annex I	E (normative):	ASN.1 module for Evidence encoded in ASN.1	78				
Annex I	(normative):	XML Schema for Evidence encoded in XML	81				
	G (informative):	Bibliography					
	· · · · · · · · · · · · · · · · · · ·	Dibliography					
instory.	• • • • • • • • • • • • • • • • • • • •		83				

Intellectual Property Rights

IPRs essential or potentially essential to the present document may have been declared to ETSI. The information pertaining to these essential IPRs, if any, is publicly available for **ETSI members and non-members**, and can be found in ETSI SR 000 314: "Intellectual Property Rights (IPRs); Essential, or potentially Essential, IPRs notified to ETSI in respect of ETSI standards", which is available from the ETSI Secretariat. Latest updates are available on the ETSI Web server (http://webapp.etsi.org/IPR/home.asp).

Pursuant to the ETSI IPR Policy, no investigation, including IPR searches, has been carried out by ETSI. No guarantee can be given as to the existence of other IPRs not referenced in ETSI SR 000 314 (or the updates on the ETSI Web server) which are, or **may** be, or **may** become, essential to the present document.

Foreword

This Technical Specification (TS) has been produced by ETSI Technical Committee Electronic Signatures and Infrastructures (ESI).

The present document is part 2 of a multi-part deliverable. Full details of the entire series can be found in part 1 [i.2].

Introduction

Business and administrative relationships among companies, public administrations and private citizens, are the more and more implemented electronically. Trust is becoming essential for their success and continued development of electronic services. It is therefore important that any entity using electronic services have suitable security controls and mechanisms in place to protect their transactions and to ensure trust and confidence with their partners.

Electronic mail is a major tool for electronic business and administration. Additional security services are necessary for e-mail to be trusted. At the time of writing the present document, in some European Union Member States (Italy, Belgium, etc.) regulation(s) and application(s) are being developed, **if not already in place**, on mails transmitted by electronic means providing origin authentication and proof of delivery. A range of Registered E-Mail ("REM") services is already established and their number is set to grow significantly over the next few years. Without the definition of common standards there will be no consistency in the services provided, making it difficult for users to compare them. Under these circumstances, users might be prevented from easily changing to alternative providers, damaging free competition. Lack of standardization might also affect interoperability between REM based systems implemented based on different models. The present Technical Specification is to ensure a consistent form of service across Europe, especially with regard to the form of evidence provided, in order to maximize interoperability even between e-mail domains governed by different policy rules.

In order to move towards the general recognition and readability of evidence provided by registered e-mail services, it is necessary to specify technical formats, as well as procedures and practices for handling REM, and the ways the electronic signatures are applied to it. In this respect, the electronic signature is an important security component to protect the information and to provide trust in electronic business. It is to be noted that a simple "electronic signature" would be insufficient to provide the required trust to an information exchange. Therefore the present Technical Specification assumes the usage of at least an Advanced Electronic Signature, with the meaning of article 2(2) of EU Directive 1999/93/EC [1] issued with a Secure Signature Creation Device, with the meaning of article 2(6) of the same Directive.

1 Scope

The basic purpose of a Registered E-Mail service is to provide users, in addition to the usual services supplied by the ordinary e-mail service providers, with a set of evidence suitable to uphold assertions of acceptance (i.e. of "shipment"), of delivery/non delivery, of receipt, etc. of e-mails sent/delivered through such service.

The present document provides:

- a) Rules for building a REM-MD Envelope and, consequently, a REM Dispatch or a REM-MD Message.
- b) Syntax and semantics of REM-MD Evidence to be produced by a REM Management Domain.
- c) Rules on the signature to be used within REM-MD Envelopes.

REM-MD Evidence formats are deemed to comply with legal, regulatory or contractual requirements to provide legal validity and enforceability under domestic or international law.

The structure of the present document is as follows:

- Clause 2 contains the list of normative and informative references.
- Clause 3 includes definitions of the relevant concepts to the present document and abbreviations.
- Clause 4 contains the generic REM-MD Envelope structure.
- Clause 5 contains the definition of REM-MD Evidence produced by REM-MDs, in terms of content and semantics. Specific syntaxes are addressed by annexes.
- Clause 6 deals with digital signatures to be applied by REM-MD for building REM-MD Envelopes.
- Clause 7 deals with the implementation of aTSL based mechanism for allowing mutual trust of REM-MDs.
- Annex A provides ASN.1 syntax for REM-MD Evidence.
- Annex B provides xml syntax for REM-MD Evidence.
- Annex C provides PDF syntax for REM-MD Evidence.
- Annex D specifies identifiers and codes for reporting events reasons in REM-MD Evidence.
- Annex E provides the ASN.1 definition for REM-MD Evidence encoded in ASN.1.
- Annex F provides the XML schema for REM-MD Evidence encoded in XML.

2 References

References are either specific (identified by date of publication and/or edition number or version number) or non-specific.

- For a specific reference, subsequent revisions do not apply.
- Non-specific reference may be made only to a complete document or a part thereof and only in the following cases:
 - if it is accepted that it will be possible to use all future changes of the referenced document for the purposes of the referring document;
 - for informative references.

Referenced documents which are not found to be publicly available in the expected location might be found at http://docbox.etsi.org/Reference.

NOTE: While any hyperlinks included in this clause were valid at the time of publication ETSI cannot guarantee their long term validity.

2.1 Normative references

The following referenced documents are indispensable for the application of the present document. For dated references, only the edition cited applies. For non-specific references, the latest edition of the referenced document (including any amendments) applies.

[1]	Directive 1999/93/EC of the European Parliament and of the Council of 13 December 1999 on a Community framework for electronic signatures.
[2]	IETF RFC 3852: "Cryptographic Message Syntax (CMS)".
[3]	ETSI TS 101 733: "Electronic Signatures and Infrastructures (ESI); CMS Advanced Electronic Signatures (CAdES)".
[4]	ETSI TS 101 903: "XML Advanced Electronic Signatures (XAdES)".
[5]	ETSI TS 102 176-1: "Electronic Signatures and Infrastructures (ESI); Algorithms and Parameters for Secure Electronic Signatures; Part 1: Hash functions and asymmetric algorithms".
[6]	ETSI TS 102 231: "Electronic Signatures and Infrastructures (ESI); Provision of harmonized Trust-service status information".
[7]	W3C Recommendation: "XML Signature Syntax and Processing".
[8]	IETF RFC 3851: "Secure/Multipurpose Internet Mail Extensions (S/MIME) Version 3.1 Message Specification".
[9]	IETF RFC 2822: "Internet Message Format".
[10]	ITU-T Recommendations X.680-683: "Information technology - Abstract Syntax Notation One (ASN.1)".
[11]	ITU-T Recommendation X.690: "Information technology - ASN.1 encoding rules: Specification of Basic Encoding Rules (BER), Canonical Encoding Rules (CER) and Distinguished Encoding Rules (DER)".
[12]	OASIS Digital Signature Services (DSS) TC: "Digital Signature Service Core Protocols, Elements, and Bindings Version 1.0".
[13]	IETF RFC 3061 (2001): "A URN Namespace of Object Identifiers".
[14]	IETF RFC 5280: "Internet X.509 Public Key Infrastructure Certificate and Certificate Revocation List (CRL) Profile".
[15]	AFNOR AC Z74-600-3 (2005): "Electronic attestations of anteriority, deposit, withdrawal and receipt - Part 3 : format of attestations".
[16]	ETSI TS 102 904: "Electronic Signatures and Infrastructures; Profiles of XML Advanced Electronic Signatures based on TS 101 903 (XAdES)".
[17]	ETSI TS 102 778: "Electronic Signatures and Infrastructures (ESI); PDF Advanced Electronic Signature Profiles".
[18]	ETSI TS 102 778-2: "Electronic Signatures and Infrastructures (ESI); PDF Advanced Electronic Signature Profiles; Part 2: PAdES Basic - Profile based on ISO 32000-1".
[19]	ETSI TS 102 778-3: "Electronic Signatures and Infrastructures (ESI); PDF Advanced Electronic Signature Profiles; Part 3: PAdES Enhanced - PAdES-BES and PAdES-EPES Profiles".

2.1 Informative references

The following referenced documents are not essential to the use of the present document but they assist the user with regard to a particular subject area. For non-specific references, the latest version of the referenced document (including any amendments) applies.

[i.1]	ETSI TR 102 605: "Electronic Signatures and Infrastructures (ESI); Registered E-Mail".
[i.2]	ETSI TS 102 640-1: "Electronic Signatures and Infrastructures (ESI); Registered Electronic Mail (REM); Part 1: Architecture".
[i.3]	ETSI TS 102 640-3: "Electronic Signatures and Infrastructures (ESI); Registered Electronic Mail (REM); Part 3: Information Security Policy Requirements for REM Management Domains".
[i.4]	Void.
[i.5]	Void.
[i.6]	IETF RFC 2045: "Multipurpose Internet Mail Extensions (MIME) Part One: Format of Internet Message Bodies".
[i.7]	IETF RFC 2046: "Multipurpose Internet Mail Extensions (MIME) Part Two: Media Types".
[i.8]	Void.
[i.9]	Void.

3 Definitions and abbreviations

3.1 Definitions

For the purposes of the present document, the terms and definitions given in TS 102 640-1 [i.2] apply.

Throughout the present document a number of verbal forms are used, whose meaning is defined below:

- **shall, shall not:** indicate requirements strictly to be followed in order to conform to the present document and from which no deviation is permitted.
- **should, should not:** indicate that among several possibilities one is recommended as particularly suitable, without mentioning or excluding others, or that a certain course of action is preferred but not necessarily required, or that (in the negative form) a certain possibility or course of action is deprecated but not prohibited.
- may, need not: indicate a course of action permissible within the limits of the present document.

3.2 Abbreviations

For the purposes of the present document, the abbreviations given in TS 102 640-1 [i.2] and the following apply:

OID Object Identifier

QES Qualified Electronic Signature

R-REM-MD Recipient's REM-MD S-REM-MD Sender's REM-MD TrST Trust Service Token

NOTE: As per TS 102 231 [6].

URI Uniform Resource Identifier

4 REM-MD Envelope Structure Implementation

This clause provides a specification for the structure of a REM-MD Envelope. A REM-MD Envelope does not exist as a self-standing object, since it always appear in the context of a REM-MD Message or a REM Dispatch.

A REM-MD Message or a REM Dispatch **may** flow between REM-MDs, and optionally from REM-MDs to REM User Agents, as defined in TS 102 640-1 [i.2]. No specifications are provided in the present document on how the generic REM-MD Message or REM Dispatch **should** be tailored according to the specific mode of operation and interface it flows through.

A REM-MD Envelope is a structure for encapsulating REM-MD Evidence and/or Original Message. Moreover it contains:

- 1) An (optional) introductory message-part displayed by the mail client application and in which the REM-MD explains the purpose of the current message and gives some details on the other parts attached to it. The actual message **may** also contain references to objects stored in a REM-MD Repository.
- 2) A signature applied by the REM-MD (the signature covers both the Original Message, when present, and the REM-MD Evidence).

A REM-MD Envelope is structured with a Message Header containing the Header Fields followed by Message Body containing one or more Body Parts as defined in MIME (RFC 2045 [i.6]). The Message Body will take the form of a multipart/mixed MIME structure in which every MIME-body-part contains one of the aforementioned elements (except the signature element). This multi-part/mixed MIME message will constitute the signed MIME-body-part of a multipart/signed S/MIME message. The S/MIME signature contained in the last MIME part of the REM-MD Envelope will therefore be the signature of the REM-MD over the rest of the MIME parts that appear in the REM-MD Envelope

This generic structure with all its elements can be further depicted in figure 1.

	Headers	MIME message headers profiled for a multipart/signed MIME message (see clause 4.1)												
		Body (signed data) Body Headers	Headers	MIME pa	art head	lers pro	filed fo	or a multipart/mixed message (see clause 4.2)						
	Body (signed data)			ion	Headers			neaders profiled for a multipart/alternative MIME clause 4.4)						
nvelope			IME secti		ext tion	Headers	MIME part headers profiled for text/plain (see clause 4.4)							
REM-MD Envelope			Body REM-MD Introduction MIME section 01	Body REM-MD Introduction M 01	dy	Body Plain text introduction	Body	A message created by the REM-MD, which is intended to be displayed automatically upon display of the REM-MD Message/REM Dispatch. Text may contain URIs						
					I-MD In	F-MD In	F-MD In	f-MD In	f-MD In	f-MD In	Bc	luction	Headers	MIME part headers profiled for text/html (see clause 4.4.2)
						Html introduction	Body	A message created by the REM-MD, which is intended to be displayed automatically upon display of the REM-MD Message/REM Dispatch. Html may contain URIs						
					Origin al Messag	Header			neaders profiled for an enveloped message/rfc822 e clause 4.5)					

					Body	Optional full, self-contained RFC 822 message as submitted by the sender. (the Original Message). Only present in REM Dispatch	
				REM-MD Extensions E section 0N	Headers	MIME part headers profiled for application/xml (see clause 4.7)	
				REM-MD Extension MIME section	Body	Optional xml attachment to be used by possible extensions	
				Evidence section .N	Headers	MIME part headers profiled for an application/octet-stream, application/xml or application/pdf (see clause 4.7)	
				REM-MD Evidence MIME section 0N	Body	Optional REM-MD Evidence as required by the specific content-type	
	REM-MD Signature Body Headers		में the v		MIME part headers profiled to S/MIME application/pkcs7-signature signature on the whole REM-MD Message/REM Dispatch (see clause 4.3)		
			S/MIME Signature generated by the Sender's REM-MD covering the whole structu				

Figure 1: REM-MD Envelope generic template

Figure 1 presents the full structure including parts in grey which **should** be present in a REM Dispatch or a REM-MD Message.

The following clauses will aim at further profiling/constraining each headers of this generic message structure. The present document does not impose any constraint on those headers fields not listed in the tables below.

4.1 REM-MD Message/REM Dispatch Headers constraints

Content-Type	The value for this header shall be "multipart/signed".
	The 'protocol' parameter value shall be "application/pkcs7-signature".
	The 'micalg' parameter value should be conformant to TS 102 176-1 [5]
MIME-Version	The value for this header shall be "1.0".
Message-ID	This value should be an UID as defined in RFC 2822 [9].
Date	This value shall be compliant with clause 3.3 of RFC 2822 [9].
From	This value should be either a REM-MD service address
	(e.g. " <service_rem_md_x@rem_md_x.com>" or a transformation of the original</service_rem_md_x@rem_md_x.com>
	From field to show the role of the REM-MD (e.g. "on behalf of
	<pre>user@rem_md_x.com <service_rem_md_x@rem_md_x.com>").</service_rem_md_x@rem_md_x.com></pre>
То	This value shall be compliant with clause 3.6.3 of RFC 2822 [9]. The value for
	this header shall match the value of the 'To' header field in the Original
	Message.
Subject	This value should be transformed starting from the Subject header field
	contained in the original sender's message, in order to indicate the role that the
	REM-MD Message/REM Dispatch has within the flow. (E.g.: "REM Dispatch:
	subject_of_original_message" if the message is an envelope for the original
	sender's message, "REM Delivery Receipt: subject_of_original_message" if the
	REM-MD Message is a delivery receipt).
Reply-To	The value for this header shall match the value of the 'From' header field in the
	Original Message.

The header of each REM-MD Envelope **may** contain optional Extension Header Fields. The purpose of these headers is to give immediate access to important identification information, which is already present in either the REM-MD Evidence or REM-MD message, instead of forcing REM-MDs to go through the REM-MD Evidence

The syntax of these optional parameters is one of the following:

X-REM-Msg-Type: <value>

where <value> shall be:

- "Dispatch" for a REM Dispatch (i.e. the Original Message by the sender is included)
- "Message" for any other REM-MD Message (i.e. a return receipt or a message generated by REM-MD containing URI references to REM Object or REM-MD Evidence)

X-REM-<component>: <value>

where:

- <component> is a label (possibly related to the name of a REM-MD Evidence Component or subcomponent see clause 5.2).
- <value> is a correspondent value for the component.

As an example, the following headers field may be introduced:

• X-REM-hashAlgorithm: <algorithm used in hash computation>

• X-REM-hashValue: <sender's Message Hash>

• X-REM-UAMessageIdentifier: < identifier of the original message submitted by the UA>

4.2 REM-MD Message/REM Dispatch Data Headers Constraints

Content-Type	The value for this field shall be: "multipart/mixed"
--------------	-------------------------------------------------------------

4.3 REM-MD Signature Headers Constraints

The fields defined in the following table and their respective values shall adhere to the sections 3.2.1 and 3.4.3 of RFC 3851 [8].

Content-Type	The value for this header shall be: "application/pkcs7-signature;
	name=smime.p7s".
	The parameter 'name' should be present and its value should be "smime.p7s".
Content-Transfer-Encoding	This header should be present .The value for this header shall be: "base64".
Content-Disposition	The value for this header shall be: "attachment".
	The value of the 'filename' parameter should be "smime.p7s".
Content-Description	The value for this header may be: "S/MIME Cryptographic Signature".

Even if REM-MDs shall include the field Content-Disposition and fill in the name/filename parameters, REM-MDs shall be able to correctly interpret incoming messages without Content-Disposition and/or name/filename parameters.

4.4 REM-MD Introduction Headers Constraints

Content-Type	The value for this field shall be: "multipart/alternative"
X-REM-Section-Type	The value of this optional field should be "rem_message/introduction"

The order chosen for the following alternative parts finishes with the most preferred choice from the email clients, as reported RFC 2046 [i.7] (the best choice is the LAST part of a type supported by the recipient system's local environment).

4.4.1 Multipart/alternative: Free text subsection Header constraints

Content-Type	The value for this field shall be: "text/plain".
	The value of the 'charset' parameter should be "UTF-8".
Content-Disposition	The value of this header shall be "inline" as it is intended to be displayed
	automatically upon display of the message in mail client.
Content-Transfer-Encoding	The value for this field shall be: 7bit.

4.4.2 Multipart/alternative: Html subsection Header constraints

Content-Type	The value for this field shall be: "text/html;".
	The value of the 'charset' parameter should be "UTF-8".
Content-Transfer-Encoding	The value for this field should be: 7bit or quoted-printable.

This "alternative" part **shall** contain the same information of the Free Text part and the HTML **shall** not contain active code.

If the present part contains some URL it **shall** be indicated explicitly in the visible text. The printed part (that is the Hypertext visible to the user) **shall** be the same as the hidden part (that is the real location where the web browser is redirected clicking on it).

4.5 Original Message MIME Section Headers Constraints

Content-Type	The value for this field shall be: "message/rfc822";
	name=AttachedMimeMessage
Content-Transfer-Encoding:	7bit
Content-Disposition	The value for this field shall be: "attachment";
	filename=AttachedMimeMessage
X-REM-Section-Type	The value of this optional field should be "rem_message/original".

This clause contains the Original Message and makes only sense when the message has to be conveyed to the Recipient by value (in the Store & Forward Style of operations).

4.6 REM-MD Extensions MIME Section Headers Constraints

Content-Type	The value for this header will be "application/xml".
	The value of the 'name' parameter will be "REMExtensions.xml".
	The value of the 'charset' parameter shall be "UTF-8".
Content-Transfer-Encoding	The value of this header shall be "quoted-printable".
Content-Disposition	The value of this header will be "attachment".
	The value of the 'filename' parameter will match the value of the 'name'
	parameter of the Content-Type header.
X-REM-Section-Type	The value of this optional field should be "rem_message/extension".
X-REM-Extension-Code	The value of this optional field is not defined here. It should be in accordance
	with the type of the attachment, in order to allow for automatic processing.

The structure of this optional attachment is not defined here, since it is left for any possible extensions to be agreed on a peer-to-peer basis (e.g. Automatic processing of download URI in S&N style of operation, insertion of Electronic PostMark, etc.).

4.7 REM-MD Evidence MIME Section Headers Constraints

4.7.1 ASN.1 Format

Content-Type	The value for this header will be "application/octet-stream"
	The value of the 'name' parameter will be " <rem< td=""></rem<>
	EVIDENCE_NAME>.aso"
	The value of the 'charset' parameter shall be "UTF-8"
Content-Transfer-Encoding	The value of this header shall be "quoted-printable"
Content-Disposition	The value of this header will be "attachment"
-	The value of the 'filename' parameter will match the value of the
	'name' parameter of the Content-Type header

4.7.2 XML Format

Content-Type	The value for this header will be "application/xml"
	The value of the 'name' parameter will be " <rem< td=""></rem<>
	EVIDENCE_NAME>.xml"
	The value of the 'charset' parameter shall be "UTF-8"
Content-Transfer-Encoding	The value of this header shall be "quoted-printable"
Content-Disposition	The value of this header will be "attachment"
	The value of the 'filename' parameter will match the value of the
	'name' parameter of the Content-Type header

4.7.3 PDF Format

Content-Type	The value for this header will be "application/pdf"		
	The value of the 'name' parameter will be " <rem< td=""></rem<>		
	EVIDENCE_NAME>.pdf"		
Content-Transfer-Encoding	The value of this header will be "base64"		
Content-Disposition	The value of this header will be "attachment"		
·	The value of the 'filename' parameter will match the value of the		
	'name' parameter of the Content-Type header		

5 REM-MD Evidence Content and Semantics

This clause provides the content and semantics for REM-MD Evidence, which are trusted statements produced by REM-MDs, according to the flows described in TS 102 640-1 [i.2]. One REM-MD Evidence can address more Events among those described individually in TS 102 640-1 [i.2], clause 6.

In clause 5.1 the list of REM-MD Evidence is presented in detail.

REM-MD Evidence are described with reference to a set of building blocks called "REM-MD Evidence components". In clause 5.2 REM-MD Evidence Components are listed and described in terms of content and semantics. This clause is divided in the following three clauses:

- i) Clause 5.2.1 presents a synoptic Template of REM-MD Evidence Components.
- ii) Clause 5.2.2 provides a detailed description and explanation of all REM-MD Evidence Components that are described in terms of content and semantics.
- iii) Clause 5.2.3 describes formats and values of the REM-MD Evidence Components, providing elements such as Time and Data format, Exception Codes, etc.

Specific syntaxes allowed for REM-MD Evidence are provided in annexes A, B and C.

5.1 REM-MD Evidence

In this clause the REM-MD Evidence provided by REM-MD are described. They correspond to events mentioned in TS 102 640-1 [i.2], clause 6 as described in the following table.

Event (TS 102 640-1 [i.2], clause 6.2)	REM-MD Evidence
6.2.1 Event A.1 - S-REM-MD Acceptance	E 1.1 Submission Assentance Rejection
6.2.1 Event A.2 - S- REM-MD Rejection	5.1.1 SubmissionAcceptanceRejection
6.2.2 Event B.1 - R-REM-MD Acceptance	E 4.2 PolovToPEMMDA coentance Poinction
6.2.2 Event B.2 - R-REM-MD Rejection	5.1.2 RelayToREMMDAcceptanceRejection
6.2.2 Event B.3 - Expiration of time to deliver to R-REM-MD	5.1.3 RelayToREMMDFailure
6.2.3 Event C.1 - Message Delivery	
6.2.3 Event C.2 - Expiration of time to deliver message	5.1.4 DeliveryNonDeliveryToRecipient
6.2.3 Event D.1 - Notification Delivery	3.1.4 DeliveryNonDeliveryToRecipient
6.2.3 Event D.2 - Expiration of time to deliver notification	
6.2.3 Event E.1 (REM-MD Repository) - Download	
6.2.3 Event E.2 (REM-MD Repository) - Expiration of time for	
download	5.1.5 DownloadNonDownloadByRecipient
6.2.3 Event E.4 (REM-MD Repository) - Download by a	
recipient's delegate	
6.2.3 Event F.1 (mailbox) - Retrieval	
6.2.3 Event F.2 (mailbox) - Expiration of time for Retrieval	5.1.6 RetrievalNonRetrievalByRecipient
6.2.3 Event F.3 (mailbox) - Retrieval by a recipient's delegate	
6.2.3 Event E.3 - Rejection of download by recipient	5.1.7 AcceptanceRejectionByRecipient
6.2.4 Event H.1 - Successful forwarding for Ordinary e-mail	
6.2.4 Event H.2 - Unsuccessful forwarding for Ordinary e-mail	5.1.8 RelayToNonREMSystem
6.2.4 Event G.1 - Successful forwarding for Printing	J. 1.6 Kelay Forvorik Ewisysterii
6.2.4 Event G.2 - Unsuccessful forwarding for Printing	
6.2.4 Event I.1 - E-Mail message received from a regular	5.1.9 ReceivedByNonREMSystem
e-mail system	0.1.3 Neceived by Norman Stein

In order to facilitate interoperability within the REM community, and based on the outcomes published in TR 102 605 [i.1] of a survey performed among a large number of interviewees, each REM-MD Evidence type is indicated as "M" (mandatory), "R" (recommended) or "O" (optional).

A few of these REM-MD Evidence types can be issued by, or with the support of, external providers, therefore, where applicable, locutions like "issued under the responsibility of" are used instead of "issued by".

In the following clauses for each REM-MD Evidence the basic content is specified by means of MANDATORY "REM-MD Evidence Components" the content of which is specified in clause 5.2. Additional "REM-MD Evidence Components" **may** be used where applicable, either chosen from those listed in clause 5.2.1, or additional ones applicable within a predefined set of REM-MDs, like a REM-PD.

Parties other than the "Primary REM-MD Evidence Recipient" may also rely on any REM-MD Evidence.

It **should** be noted that different forms of REM-MD Evidence **may** be directly provided by the sender itself, for instance by electronically signing the message before sending. This sender's signature provides an additional reliable information on the message origin and authenticity, provided that the certificate supporting the signature is issued by a Certification Authority that is acknowledged as trusted (see note) and, preferably, that the signature is issued by means of a Secure Signature Creation Device with the meaning of article 2(6) of the Directive 1999/93/EC [1]. However, this is outside the scope of the present document.

NOTE: As an example, in the European Union, Certification Authorities issuing Qualified Certificates, as defined in the European Directive 1999/93/EC [1] article 2(10), are trusted since article 3(3) of the same Directive mandates that they are supervised in the EUMS they reside in.

5.1.1 SubmissionAcceptanceRejection

Description	REM-MD Evidence of submitted message acceptance/Rejection			
Optionality	M			
Purpose	To prove that a certain Original Message was/was not successfully submitted, at the time indicated in the REM-MD Evidence, to the sender's REM-MD by the sender authenticated by the same sender's REM-MD.			
Related event		Successful/unsuccessful acceptance by sender's REM-MD of an Original Message submitted to the same REM-MD by the authenticated message sender.		
Responsible for Issuance	Sender's REM-M	Sender's REM-MD.		
Primary Intended Recipient	Message sender	and message recipient.		
REM-MD Evidence				
Components	ld	Component	# Iter	
	G00	REM-MD Evidence Identifier	1	
	G01	REM-MD Evidence Type = "SubmissionAcceptanceRejection"	1	
	G02	REM Event	1	
	G03	Reason code	0N	
	G04	REM-MD Evidence Version	1	
	G05	Event Time	1	
	G06	Transaction log information	0N	
	R01	REM-MD Evidence issuer Policy Identifier	1N	
	R02	REM-MD Evidence issuer Details	1	
	R03	Signature by issuing REM-MD	01	
	100	Sender's details	1	
	l01	Recipient's details	1N	
	104	Sender Authentication details	01	
	M00	REM-MD Message/REM Dispatch details	1	
	M01	Reply-to	1	
	M03	Message Submission Time	1	

5.1.2 RelayToREMMDAcceptanceRejection

Description	REM-MD Evidence that a successfully received REM-MD Message/REM Dispatch was accepted/rejected by the recipient's REM-MD.				
Optionality		It should be sent to the sender's REM-MD.			
optionality		ent back to the sender.			
Purpose		at one REM-MD Message/REM Dispatch sent by the send	er's REM-MD was		
. u.poco		y received by the recipient's REM-MD that accepted/rejected			
		another REM-MD. The case when it comes from an ordinar			
		n clause 5.1.9.	,		
Related event	The REM-N	MD Message/REM Dispatch was sent by the sender's REM	-MD and received by the		
		REM-MD that accepted/rejected it.			
Responsible for	Recipient's	, ,			
Issuance	•				
Primary Intended	Sender's RI	EM-MD.			
Recipient					
REM-MD Evidence					
Components					
	ld	Component	# Iter		
	G00	REM-MD Evidence Identifier	1		
	G01	REM-MD Evidence Type =	1		
		"RelayToREMMDAcceptanceRejection"			
	G02	REM Event	1		
	G03	Reason code	0N		
	G04	REM-MD Evidence Version	1		
	G05	Event Time	1		
	G06	Transaction log information	0N		
	R01	REM-MD Evidence issuer Policy Identifier	1N		
	R02	REM-MD Evidence issuer Details	1		
	R03	Signature by issuing REM-MD	01		
	100	Sender's details	1		
	101	Recipient's details	1N		
	103	Recipient referred to by the REM-MD Evidence	1		
	M00	REM-MD Message/REM Dispatch details	1		
	M02	Notification Message Tag	01		
	M03	Message Submission Time	1		

5.1.3 RelayToREMMDFailure

Description	REM-MD Evidence of non delivery of a REM-MD Message/REM Dispatch to the recipient's REM-MD within a given time period.			
Optionality	R			
Purpose		it it was impossible to deliver a REM-MD Message/REM Dispa recipient's REM-MD due to technical errors and/or other prob		
Related event	This REM-MD Evidence can be issued to specify that a problem was encountered when trying to forward a REM-MD Message/REM Dispatch to the recipient's REM-MD; the following cases can occur: 1) the sender's REM-MD was not able to identify the recipient's REM-MD; 2) the recipient's REM-MD is unreachable; 3) the recipient's REM-MD had malfunctions that prevented the REM-MD Message/REM Dispatch delivery. The referred to given time period may be set law, by statutory requirements, by internal rules, in			
	any case it is	s reflected in the REM-MD's or in the REM-PD's policies.		
Responsible for	Sender's RE			
Issuance		D Evidence is generated by the sender's REM-MD that, where	e applicable, may take in	
Primary Intended	Sender.	account also the replies from the recipient's REM-MD.		
Recipient	Condon.			
REM-MD Evidence	ld	Component	# Iter	
Components	G00	REM-MD Evidence Identifier	1	
	G01	REM-MD Evidence Type = "RelayToREMMDFailure"	1	
	G02	REM Event	1	
	G03	Reason code	0N	
	G04	REM-MD Evidence Version	1	
	G05	Event Time	1	
	G06	Transaction log information	0N	
	R01	REM-MD Evidence issuer Policy Identifier	1N	
	R02	REM-MD Evidence issuer Details	1	
	R03	Signature by issuing REM-MD	01	
	100	Sender's details	1	
	l01	Recipient's details	1N	
	103	Recipient referred to by the REM-MD Evidence	1	
	MOO	REM-MD Message/REM Dispatch details	1	
	M02	Notification Message Tag	01	
	M03	Message Submission Time	1	

5.1.4 DeliveryNonDeliveryToRecipient

Description	REM-MD Evidence of delivery/non delivery within a given time period of a REM-MD Message/REM Dispatch to the recipient's or, OPTIONALLY, to a recipient's delegate mailbox			
Optionality	M			
Purpose	To prove that the REM-MD Message/REM Dispatch was delivered to the recipient's mailbox or, OPTIONALLY, to a delegate's mailbox at a specific time or that it was not possible to deliver it within a given time period. This time period can be set in accordance with law, statutory requirements or local policy. The rules governing this time period shall be indicated in the REM-MD Practice Statement or REM Policy (see part 3). The time period can be any, even zero, in which case the recipient's REM-MD will not retry to deliver the REM-MD Message/REM Dispatch if the first attempt fails. The REM-MD, or REM-PD, policies shall specify if the delivery can be performed into a delegate's mailbox and the details of the delegation mechanism and how and for how long the related documentation would be kept.			
Related event	 The recipient's REM-MD successfully deposited/was not able to deposit within a given time period a REM-MD Message/REM Dispatch into the recipient's or, OPTIONALLY, a delegate's REM mailbox. In this case the REM-MD that creates this evidence is the recipient's REM-MD. The sender's REM-MD did not receive within a given time period from the recipient's REM-MD a REM-MD Evidence of successful/unsuccessful delivery. In this case it is the sender's REM MD that creates this REM-MD Evidence with the suitable reason code. 			
Responsible for		REM-MD or sender's REM-MD.		
Issuance				
Primary Intended Recipient	Sender.			
REM-MD Evidence	ld	Component	# Iter	
Components	G00	REM-MD Evidence Identifier	1	
•	G01	REM-MD Evidence Type = "DeliveryNonDeliveryToRecipient"	1	
ı				
	G02	REM Event	1	
	G02	REM Event	1 0N	
	· -		1 0N	
	G02 G03	REM Event Reason code	1 0N 1	
	G02 G03 G04 G05	REM Event Reason code REM-MD Evidence Version Event Time	1	
	G02 G03 G04 G05 G06	REM Event Reason code REM-MD Evidence Version Event Time Transaction log information	1 1 0N	
	G02 G03 G04 G05 G06 R01	REM Event Reason code REM-MD Evidence Version Event Time Transaction log information Evidence issuer Policy Identifier	1	
	G02 G03 G04 G05 G06 R01 R02	REM Event Reason code REM-MD Evidence Version Event Time Transaction log information Evidence issuer Policy Identifier Evidence issuer Details	1 1 0N 1N	
	G02 G03 G04 G05 G06 R01 R02 R03	REM Event Reason code REM-MD Evidence Version Event Time Transaction log information Evidence issuer Policy Identifier Evidence issuer Details Signature by issuing REM-MD	1 1 0N 1N	
	G02 G03 G04 G05 G06 R01 R02	REM Event Reason code REM-MD Evidence Version Event Time Transaction log information Evidence issuer Policy Identifier Evidence issuer Details Signature by issuing REM-MD Sender's details	1 1 0N 1N 1 01	
	G02 G03 G04 G05 G06 R01 R02 R03 I00	REM Event Reason code REM-MD Evidence Version Event Time Transaction log information Evidence issuer Policy Identifier Evidence issuer Details Signature by issuing REM-MD Sender's details Recipient's details	1 0N 1N 1 01 1 1N	
	G02 G03 G04 G05 G06 R01 R02 R03 I00	REM Event Reason code REM-MD Evidence Version Event Time Transaction log information Evidence issuer Policy Identifier Evidence issuer Details Signature by issuing REM-MD Sender's details Recipient's details Recipient's delegate details	1 1 0N 1N 1 01	
	G02 G03 G04 G05 G06 R01 R02 R03 I00 I01	REM Event Reason code REM-MD Evidence Version Event Time Transaction log information Evidence issuer Policy Identifier Evidence issuer Details Signature by issuing REM-MD Sender's details Recipient's details Recipient's delegate details Recipient referred to by the Evidence	1 0N 1N 1 01 1 1N 01	
	G02 G03 G04 G05 G06 R01 R02 R03 I00	REM Event Reason code REM-MD Evidence Version Event Time Transaction log information Evidence issuer Policy Identifier Evidence issuer Details Signature by issuing REM-MD Sender's details Recipient's details Recipient's delegate details	1 0N 1N 1 01 1 1N 0N	

5.1.5 DownloadNonDownloadByRecipient

Description	Evidence of download/non download within a given time period - of a REM-MD Message/REM Dispatch by the recipient's or, OPTIONALLY, a recipient's delegate.		
Optionality	M		
Purpose	To prove that the REM-MD Message/REM Dispatch at a specific time was downloaded by the recipient or, OPTIONALLY, by an Entity Delegated by the Recipient, or non downloaded within a given retention period that expired at the specified time.		
Related event	The recipient or, OPTIONALLY, a delegate successfully downloaded/did not download within a given time period a REM-MD Message/REM Dispatch from a REM-MD Repository under the responsibility of the sender's or recipient's REM-MD, depending on the download mechanism.		
Responsible for		or sender's REM-MD.	
Issuance	R	he REM-MD issuing the signature, that is also the REM-MD respon- SRI, can be the recipient's REM-MD or of the sender's REM-MD, do ownload mechanism.	
Primary Intended Recipient	Sender.		
REM-MD Evidence	ld	Component	# Iter
Components	G00	REM-MD Evidence Identifier	1
	G01	REM-MD Evidence Type = "DownloadNonDownloadByRecipient"	1
	G02	REM Event	1
	G03	Reason code	0N
	G04	REM-MD Evidence Version	1
	G05	Event Time	1
	G06	Transaction log information	0N
	R01	Evidence issuer Policy Identifier	1N
	R02	Evidence issuer Details	1
	R03	Signature by issuing REM-MD	01
	100	Sender's details	1
	l01	Recipient's details	1N
	102	Recipient's delegate details	0N
	103	Recipient referred to by the Evidence	1
	105	Recipient Authentication details	01
	M00	REM-MD Message/REM Dispatch details	1
	M03	Message Submission Time	1

5.1.6 RetrievalNonRetrievalByRecipient

Description			f retrieval/non retrieval within a given period - by the recipient Y, by a recipient's delegate	or,
Optionality	0			
Purpose	retried delegate Retried can be can b	To prove that the REM-MD Message/REM Dispatch present in the recipient's mailbox was retrieved/non retrieved within a given period - by the recipient or, OPTIONALLY, by a recipient's delegate. Retrieval of the REM-MD Message/REM Dispatch from the mailbox, upon user authentication, can be implemented in two ways: a) the recipient's (or his/her delegate's) User Agent (a desktop client such as Microsoft Outlook or Mozilla Thunderbird), downloads messages from the mailbox at the REM-MD's; b) an ad hoc webmail application accesses the related mailbox and messages data, for example: sender, subject, send date, size, etc, are fetched and displayed on the webmail page; the recipient or his/her delegate is now aware of the REM-MD Message/REM Dispatch existence.		
Related event		The REM-MD Message/REM Dispatch held in the recipient's mailbox is retrieved/not retrieved within a given period - by the recipient or, OPTIONALLY, by a recipient's delegate.		
Responsible for	Reci	ipient's F	REM-MD.	
Issuance		-		
Primary Intended	Send	der.		
Recipient				
REM-MD Evidence		ld	Component	# Iter
Components		G00	REM-MD Evidence Identifier	1
		G01	REM-MD Evidence Type = "RetrievalNonRetrievalByRecipient"	1
		G02	REM Event	1
		G03	Reason code	0N
		G04	REM-MD Evidence Version	1
		G05	Event Time	1
		G06	Transaction log information	0N
		R01	Evidence issuer Policy Identifier	1N
		R02	Evidence issuer Details	1
		R03	Signature by issuing REM-MD	01
		100	Sender's details	1
		I01	Recipient's details	1N
		102	Recipient's delegate details	0N
		103	Recipient referred to by the Evidence	1
		105	Recipient Authentication details	01
		M00	REM-MD Message/REM Dispatch details	1
		M01	Reply-to	1
		M02	Notification Message Tag	01
		M03	Message Submission Time	1

5.1.7 AcceptanceRejectionByRecipient

Description	Evidence of acceptance/rejection by the recipient, or, OPTIONALLY, a delegate, of a REM-MD Message/REM Dispatch.		
Optionality	0		
Purpose	To prove that the REM-MD Message/REM Dispatch was accepted/rejected by the recipient or, OPTIONALLY, by a delegate. This REM-MD Evidence, differently from DownloadNonDownloadByRecipient and RetrievalNonRetrievalByRecipient, implies an explicit act of the recipient who declares to accept/reject the message.		
Related event	The recipient or, OPTIONALLY, a delegate communicated to the sender's REM-MD or the recipient's REM-MD his/her will to accept/reject a REM-MD Message/REM Dispatch. This REM-MD Evidence may apply both to S&N and S&F operation modes.		
Responsible for	Recipient's	REM-MD.	
Issuance	-		
Primary Intended Recipient	Sender.		
REM-MD Evidence	ld	Component	# Iter
Components	G00	REM-MD Evidence Identifier	1
	G01	REM-MD Evidence Type = "AcceptanceRejectionByRecipient"	1
	G02	REM Event	1
	G03	Reason code	0N
	G04	REM-MD Evidence Version	1
	G05	Event Time	1
	G06	Transaction log information	0N
	R01	Evidence issuer Policy Identifier	1N
	R02	Evidence issuer Details	1
	R03	Signature by issuing REM-MD	01
	100	Sender's details	1
	101	Recipient's details	1N
	102	Recipient's delegate details	0N
	103	Recipient referred to by the Evidence	1
	105	Recipient Authentication details	01
	M00	REM-MD Message/REM Dispatch details	1
	M02	Notification Message Tag	01
	M03	Message Submission Time	1

5.1.8 RelayToNonREMSystem

Description		hat a REM-MD Message/REM Dispatch was successfully/unsur to a non-REM external system.	ccessfully	
Optionality	0	·		
Purpose	forwarded be Depending REM-MD M the recipien similarly if it mailbox. The various ever applicable F	To prove that a certain REM-MD Message/REM Dispatch was successfully/unsuccessfully forwarded by the sender's or recipient's REM-MD to a non REM external system Depending on the statutory or contractual agreements, the sender's REM-MD may forward a REM-MD Message/REM Dispatch to a non REM external system if it is not able to forward it to the recipient's REM-MD via REM. Under similar agreement the recipient's REM-MD may behave similarly if it cannot deposit the REM-MD Message/REM Dispatch into the recipient's REM mailbox. The involved REM-MD may/may NOT issue REM-MD Evidence types related to the various events (e.g. "non delivery" and "forwarding to ordinary e-mail") depending on the applicable Policy.		
Related event	REM-MD to	ge was successfully/unsuccessfully forwarded by the sender's or re a non REM external system.	ecipient's	
Responsible for	Sender's or	recipient's REM-MD?		
Issuance				
Primary Intended	Sender.			
Recipient		_	T	
REM-MD Evidence	ld	Component	# Iter	
Components	G00	REM-MD Evidence Identifier	1	
	G01	REM-MD Evidence Type = "SubmissionAcceptanceRejection"	1	
	G02	REM Event	1	
	G03	Reason code	0N	
	G04	REM-MD Evidence Version	1	
	G05	Event Time	1	
	G06	Transaction log information	0N	
	R01	Evidence issuer Policy Identifier	1N	
	R02	Evidence issuer Details	1	
	R03	Signature by issuing REM-MD	01	
	100	Sender's details	1	
	101	Recipient's details	1N	
	102	Recipient's delegate details	0N	
	103	Recipient referred to by the Evidence	1	
	105	Recipient Authentication details	01	
	M00	REM-MD Message/REM Dispatch details	1	
	M01	Reply-to	1	
	M02	Notification Message Tag	01	
	M03	Message Submission Time	1	
	M04	Forwarded to external system	1	

5.1.9 ReceivedFromNonREMSystem

Description	Evidence that a message was successfully received from a regular (i.e. non REM) e-mail system.			
Optionality	0			
Purpose	To prove that a certain message was not received from a REM-MD but from an ordinary e-mail server, therefore all information on message origin is not per se trustable. This REM-MD Evidence will most likely be merged in the REM-MD Message/REM Dispatch that the recipient's REM-MD SHALL generate. NOTE: This REM-MD Evidence is generated when the message comes from an ordinary e-mail server and the recipient's REM-MD policy provides accepting ordinary e-mails sent to its own users.			
Related event	The REM-N	1D received the message from a regular e-mail gateway.		
Responsible for	Recipient's			
Issuance				
Primary Intended Recipient	Recipient			
REM-MD Evidence	All informati	on related to sender and other recipients, in addition to the one this	Evidence is	
	It is recommended that the REM-MD Message or REM Dispatch including such evidence contains in the REM-MD Introduction a disclaimer like the following: "On YYYY-MM-DD at hh:mm:ss (+ECT) the message having as subject " <original_subject> was received, seemingly sent from address "xxxx@yyy.zz". The REM-MD issuing this REM Dispatch takes commitment only on the time this message verceived and that the information displayed in the attached Evidence have been transposed the original message without any change. No other commitment is taken by the REM-MD."</original_subject>			
	ld	Component	# Iter	
	G00	REM-MD Evidence Identifier	1	
	G01	REM-MD Evidence Type = "SubmissionAcceptanceRejection"	1	
	G02	REM Event	1	
	G03	Reason code	0N	
	G04	REM-MD Evidence Version	1	
	G05	Event Time	1	
	G06	Transaction log information	0N	
	R01	Evidence issuer Policy Identifier	1N	
	R02	Evidence issuer Details	1	
	R03	Signature by issuing REM-MD	01	
	100	Sender's details	1	
	101	Recipient's details	1N	
	103	Recipient referred to by the Evidence	1	
	M00	REM-MD Message/REM Dispatch details	1	
	M01	Reply-to	1	

5.2 REM-MD Evidence Components

5.2.1 REM-MD Evidence Components Template

This clause provides a generic template for REM-MD Evidence Components.

Applications that implement REM-MD functions **shall** process for each REM-MD Evidence the components indicated in clause 5.1 and **may** process other components.

	Component Class	ld	Component
		G00	REM-MD Evidence Identifier
	ι	G01	REM-MD Evidence Type
	ent	G02	REM Event
	• Components	G03	Reason code (see note) NOTE: Preferably there would be only one (when applicable) G03 listing all remarked exceptions reason codes, but it cannot be excluded that one single message collects more than one G03.
	Core	G04	REM-MD Evidence Version
	O	G05	Event Time
9		G06	Transaction log information
Evidence	-L od	R01	Evidence issuer Policy Identifier
ν	REM- MD Compo nents	R02	Evidence issuer Details
	<u> </u>	R03	Signature by issuing REM-MD
REM-MD	be 8	100	Sender's details
Ė	entity Related Components	101	Recipient's details
2	Re Suc	102	Recipient's delegate details
	p rt	103	Recipient referred to by the Evidence
	Comp	104	Sender Authentication details
	<u> </u>	105	Recipient Authentication details
	g	M00	REM-MD Message/REM Dispatch details
	gin Den	M01	Reply-to
	Messaging	M02	Notification Message Tag
	les m	M03	Message Submission Time
	ΣS	M04	Forwarded to external system
	Extended	Enn	Space for private or public extensions to be added in the future by a set of users or by standardization bodies

Figure 2: REM-MD Evidence generic template

Private or public Components, as well as additional Groups, **may** be added as extensions by a set of users or by standard bodies. These Components **SHALL** not be CRITICAL outside the relevant domain.

5.2.2 Components description

5.2.2.1 Core Components

5.2.2.1.1 G00 - REM-MD Evidence Identifier

Description	This field specifies a unique identifier for REM-MD Evidence within the issuing REM-MD.
Format	Text.
Meaning	Used to keep track of issued REM-MD Evidence, for possible later retrieval.
Usage Requirements	

5.2.2.1.2 G01 - REM-MD Evidence Type

Description	This field specifies the type of the REM-MD Evidence. The evidence type shall be
	unambiguously identified.
	The identification of the type of evidence strongly depends on the syntax selected for encoding such evidence. Annexes A, B and C specify formats for evidence in different syntaxes and provide details on how this identification is performed.
Meaning	The REM-MD Evidence belongs to the given type.
Usage Requirements	

5.2.2.1.3 G02 - REM Event

Description	This field specifies the REM event (as in TS 102 640-1 [i.2], clause 6.2) in front of which the REM-MD Evidence has been issued.
	The identification of the event reported by the evidence strongly depends on the syntax selected for encoding such evidence. Annexes A, B and C specify formats for evidence in different syntaxes and provide details on how this identification is performed. Values from table in clause 5.2.3.2.
Meaning	The event belongs to the given type.
Usage Requirements	

5.2.2.1.4 G03 - Reason code

Description	This field indicates a Reason code for further specifying the event which caused the issuance of the REM-MD Evidence.
Format	The identification of the reason reported by the evidence strongly depends on the syntax selected for encoding such evidence. Annex D shows a table with the encodings of the identified reasons for the different syntaxes. Values from table in clause 5.2.3.3.
Meaning	Reason code(s) are typically associated to a negative event (failure to deliver, rejection,) Reason Codes specified in clause 5.2.3.3. Reason clauses are to be used. Absence of Reason code means by default a positive event.
Usage Requirements	A single REM-MD Evidence may allow for more reason code components.

5.2.2.1.5 G04 - REM-MD Evidence Version

Description	This field specifies the version of the standard to which the REM-MD Evidence adheres.
Format	Text.
Meaning	Used to keep track of REM-MD Evidence version.
Usage Requirements	A reference to the relevant ETSI standard version should be used.

5.2.2.1.6 G05 - Event Time

Description	This field specifies the time on which the REM-MD Evidence has been produced by the REM-MD.
Format	DATE TIME.
Meaning	Date and time when the REM-MD Evidence has been produced.
Usage Requirements	

5.2.2.1.7 G06 - Transaction log information

Description	This field contains the log of the transaction, specific to the transport protocol, regarding the event to which the containing REM-MD Evidence refers to.
Format	Free text, depending on the applicable Policy.
Meaning	This field contains a list of log records related to the implementation of the event addressed by the containing REM-MD Evidence. These records are the ones required by, and are formatted as per, the applicable Policy.
Usage Requirements	If more Policies are to be complied with, each requiring a specific log content and format,
	multiple instances of G06 are possible.

5.2.2.2 REM-MD Components

5.2.2.2.1 R01 - Evidence issuer Policy Identifier

Description	This field specifies the Identifier of one Policy that applies to the related REM-MD Evidence
•	issuance.
Format	One of the widespread formats used for identification: OID or URI.
Meaning	This field indicates the Identifier of the Policy under which the REM-MD operates. It may be a
	Policy common to an entire REM Policy Domain, or a Policy specific to the related REM-MD, or
	any other applicable Policy.
Usage Requirements	Multiple instances of G04 are possible where more Policies are applicable to the REM-MD
	Evidence at issue, for example:
	1) a REM-PD Policy;
	2) a REM-MD specific Policy;
	3) a Policy applicable to the exchange of REM-MD Messages/REM Dispatches between the
	issuing REM-MD and the REM-MD to the environment of which the REM-MD Evidence will
	be forwarded.

5.2.2.2.2 R02 - Evidence Issuer Details

Description	This field specifies several details of the REM-MD Evidence issuer.
Format	Structured.
Meaning	REM-MD Evidence Issuer Commercial information, like commercial name, address, etc.
Usage Requirements	This name shall be the one under which the Sender's REM-MD is registered at the relevant
	Authority, be it the Chamber of Commerce or the Authority governing the REM-PD.

5.2.2.2.3 R03 - Signature by issuing REM-MD

Description	If present, this field contains the Signature issued on the REM-MD Evidence under the
Description	
	responsibility of the REM-MD.
Format	Details provided in clause 6 REM Signatures.
Meaning	Signature issued by the REM-MD or its provider on the REM-MD Evidence.
Usage Requirements	 This signature on the REM-MD Evidence, where present, would be additional to the S/MIME signature over the entire REM-MD Message/REM Dispatch that SHALL always be present. It is required if the REM-MD Evidence is to be exhibited separately from the REM-MD Message/REM Dispatch it belongs to. If this signature is generated by an external provider on behalf of the REM-MD, in the signing certificate either the subject SHALL specify the related REM-MD, or an extension SHALL assert that the signature was issued by the Provider on behalf of that REM-MD. In other words a reliable information on what is the REM-MD responsible for the issuance of the evidence SHALL be specified. The signature format can be any of the above, thus the REM-MD application that receives a REM-MD Evidence SHALL be able to handle all of them.

5.2.2.3 Identity Components

5.2.2.3.1 I00 - Sender's details

Description	This field specifies the Sender's details.
Format	Structured.
Meaning	Sender's mailbox identifier and any other information related to sender's identity as defined in the applicable Policy Identifier. Includes: • Electronic address (mandatory). • Postal address (optional). • Digital certificate info (optional). • Signature detail (optional).
Usage Requirements	

5.2.2.3.2 I01 - Recipient's details

Description	This field specifies the recipient's details.
Format	Structured.
Meaning	recipient's mailbox identifier and any other information related to recipient identity as defined in the applicable Policy Identifier. Includes:
	 Electronic address (mandatory). Postal address (optional). Digital certificate info (optional). Signature detail (optional).
Usage Requirements	The recipient's identity will be provided as defined in the Policy the related REM-MDs, or REM-PD, abide by. For example it can be name and surname, or social security ID, or fiscal code. At least one I01 component is present in each evidence, even if delegate recipient is present. The mailbox identifier should be the one under which the recipient has been authenticated by the REM-MD at issue.

5.2.2.3.3 I02 - Recipient's delegate details

Description	This field specifies the recipient's delegate details.
Format	Structured.
Meaning	In case the recipient's REM-MD allows for delegation, this component will be used to provide recipient's delegate mailbox identifier and any other information related to recipient's delegate identity as defined in the applicable Policy Identifier. Includes: • Electronic address (mandatory). • Postal address (optional). • Digital certificate info (optional). • Signature detail (optional).
Usage Requirements	The recipient's delegate identity will be provided as defined in the Policy the related REM-MDs, or REM-PD, abide by. For example it can be name and surname, or social security ID, or fiscal code. The mailbox identifier should be the one under which the recipient has been authenticated by the REM-MD at issue.

5.2.2.3.4 I03 -Recipient referred to by the Evidence

Description	This component indicates the REM-MD Message/REM Dispatch recipient, among the various ones indicated via I03, the REM-MD Evidence refers to.
Format	Integer.
	When several recipients are defined in the REM-MD Evidence (several I03 components will be present), this component is used to indicate which of them is the one the REM-MD Evidence refers to.
Usage Requirements	

5.2.2.3.5 I04 - Sender Authentication details

Description	Information on Sender's authentication.
Format	Structured.
Meaning	This component provides information on sender's authentication, including authentication
	mechanism.
Usage Requirements	Represent the following classes of authentication:
	a) Basic: Using basic authentication mechanisms such as passwords. The user may authenticate using passwords if protected and only used with an authenticated server. (e.g. using TLS/SSL); or
	 b) Enhanced: Using enhanced authentication such two factor authentication mechanisms linked to a one time password; or c) AdES: Using advanced electronic signatures; or
	d) AdES-Plus: Using advanced electronic signatures issued by means of Secure Signature Creation Devices (as defined in Directive 1999/93/EC [1]) or equivalent secure cryptographic device to recognised standards such as given in part 3 clause 6.4.3; e) QES: Using advanced electronic signatures issued by means of Secure Signature Creation Devices and supported by Qualified Certificates (as defined in Directive 1999/93/EC [1]).
	NOTE: See also TS 102 640-3 [i.3], clause 6.3 on "Sender/Recipient Authentication".
	The default class of authentication is a) Basic. In case authentication mechanism has value of c), d) e) the sender's PKCS#7 detached (*.p7s) shall be present. In case authentication mechanism has value a) the sender's UID may be added. Extensibility fields may be used to enable the REM-MD to include any. other relevant details of the authentication used.

5.2.2.3.6 I05 - Recipient Authentication details

Description	Information on recipient's authentication.
Format	Structured.
Meaning	This component provides information on recipient's authentication, including authentication mechanism. Recipient authentication details refer either to recipient or to its delegate, according to which of the two is acting.
	 Represent the following classes of authentication: a) Basic: Using basic authentication mechanisms such as passwords; or b) Enhanced: Using enhanced authentication such two factor authentication mechanisms linked to a one time password; or c) AdES: Using advanced electronic signatures; or d) AdES-Plus: Using advanced electronic signatures issued by means of Secure Signature Creation Devices (as defined in Directive 1999/93/EC [1]) or equivalent secure cryptographic device; e) QES: Using advanced electronic signatures issued by means of Secure Signature Creation Devices and supported by Qualified Certificates (as defined in Directive 1999/93/EC [1]). NOTE: See also TS 102 640-3 [i.3], clause 6.3 on "Sender/Recipient Authentication"). The default class of authentication is Basic. In case authentication mechanism has value of c), d) e) the sender's PKCS#7 detached (*.p7s) shall be present. In case authentication mechanism has value a) the sender's UID may be added. Extensibility fields may be used to enable the REM-MD to include any other relevant details of the authentication used.

5.2.2.4 Messaging Components

5.2.2.4.1 M00 - REM-MD Message/REM Dispatch details

Description	REM-MD Message/REM Dispatch details, including Message identifier.
Format	Structured.
Meaning	Message info, containing in particular:
	Message subject
	Message Identifier by UA
	Message Identifier by REM-MD
	Hash Algorithm
	Hash Value
Usage Requirements	The hashing algorithm shall also be specified (e.g. "SHA-1", "SHA256") in the REM Practice
	statement or REM Policy (see part 3, clause 6.1).
	Guidance on hashing algorithms is given in TS 102 176-1 [5].
	Hash value shall be computed according to the following rules:
	1) When the message is a REM Dispatch or a REM-MD message conveying a receipt: the
	hash is computed over the entire Original Message submitted by the sender, attachments
	included, to ensure a tight coupling between the Original Message itself and all other
	information related to all related REM-MD Messages/REM Dispatches.
	2) When the message is a REM-MD Message conveying a notification (S&N mode of
	operation): the hash is computed over the text of the notification message.

5.2.2.4.2 M01 - Reply-to

Description	Message Reply-to header.
Format	e-mail address in text.
Meaning	Message reply-to header, as in the original message.
Usage Requirements	

5.2.2.4.3 M02 - Notification Message Tag

Description	Notification Tag.
Format	Boolean, 'true' for notification 'false' for not notification.
Meaning	This tag specifies whether the associated message includes the Original Message, or it is a notification message with a reference to the Original Message. The default value for this component is "false".
Usage Requirements	

5.2.2.4.4 M03 - Message Submission Time

Description	This field specifies the message submission time.
Format	DATE TIME.
Meaning	Date and time when the sender submitted the original message.
Usage Requirements	This field may differ from Event Time in SubmissionAcceptanceRetrieval REM-MD Evidence,
	since message submission does not necessarily coincide with message acceptance/refusal.

5.2.2.4.5 M04 - Forwarded to external system

Description	This component is used when the message is forwarded to a system outside the REM borders.
Format	Text.
Meaning	Provides a description of the external system to which the message has been forwarded
	(non REM e-mail system, ordinary paper mail system, etc.).
Usage Requirements	

5.2.3 REM-MD Evidence Components formats and values

REM-MD Evidence Data Elements are elementary pieces of information used to make up the REM-MD Evidence Components.

5.2.3.1 Free text

Information in free text shall be written in UK English. Text in other languages may be added.

5.2.3.2 Events

In accordance with TS 102 640-1 [i.2], clause 6.2.

Table 1

Events		
S-REM-MD Acceptance		
S- REM-MD Rejection		
R-REM-MD Acceptance		
R-REM-MD Rejection		
Expiration of time to deliver to R-REM-MD		
REM-MD Message/REM Dispatch Delivery		
Expiration of time to deliver REM-MD Message/REM Dispatch		
Download		
Expiration of time for download		
Download by a recipient's delegate		
Retrieval		
Expiration of time for Retrieval		
Retrieval by a recipient's delegate		
Rejection of download by recipient		
Successful forwarding for Ordinary e-mail		
Unsuccessful forwarding for Ordinary e-mail		
Successful forwarding for Printing		
Unsuccessful forwarding for Printing		
Message received from a regular e-mail system		

5.2.3.3 Reasons

Appropriate codes for reasons will be provided in annexes A, B and C.

5.2.3.3.1 Reasons related to Sender's Submission

Table 2

Reason
Message accepted
Invalid message format
Malware found in REM-MD Message/REM Dispatch
Invalid sender's signature format
Sender's signing certificate expired or revoked
Sender's REM-PD or REM-MD policy violation, e.g.: max message size exceeded, invalid attachment formats, etc.
Other

5.2.3.3.2 Reasons related to the Relay to the recipient's REM-MD

Table 3

Reason
REM-MD Message/REM Dispatch successfully delivered to, and accepted by, the Recipient's REM-MD
REM-MD Message/REM Dispatch successfully delivered to, but rejected by, the Recipient's REM-MD for: Invalid
message format
REM-MD Message/REM Dispatch successfully delivered to, but rejected by, the Recipient's REM-MD for: Malware found
in REM-MD Message/REM Dispatch
REM-MD Message/REM Dispatch successfully delivered to, but rejected by, the Recipient's REM-MD for: Invalid
message signature format
REM-MD Message/REM Dispatch successfully delivered to, but rejected by, the Recipient's REM-MD for: Signing
certificate expired or revoked
REM-MD Message/REM Dispatch successfully delivered to, but rejected by, the Recipient's REM-MD for: Recipient's
REM-PD or REM-MD policy violation, e.g.: max message size exceeded, invalid attachment formats, sender's REM-MD
(or regular e-mail server) non accepted
REM-MD Message/REM Dispatch non delivered to the Recipient's REM-MD for: Recipient's REM-MD malfunction
REM-MD Message/REM Dispatch non delivered to the Recipient's REM-MD for: Recipient's REM-MD not identified in
the Internet
REM-MD Message/REM Dispatch non delivered to the Recipient's REM-MD for: Recipient's REM-MD unreachable
REM-MD Message/REM Dispatch non delivered to the Recipient's REM-MD for: Unknown Recipient
Other

5.2.3.3.3 Delivery/download related reasons

Table 4

Reason
REM-MD Message/REM Dispatch successfully delivered to /downloaded by the recipient
REM-MD Message/REM Dispatch successfully delivered to /downloaded by a recipient's delegate
The sender's REM-MD received within a given period no information on delivery from the recipient's REM-MD
Invalid REM-MD Message/REM Dispatch format
Malware found in REM-MD Message/REM Dispatch
Mailbox full
Technical malfunction
Attachment formats non accepted
REM-MD Message/REM Dispatch rejection by the Recipient
Retention period expired without downloading/successful delivery
Other

5.2.3.3.4 Retrieval reasons

Table 5

Reason
REM-MD Message/REM Dispatch successfully retrieved by the recipient
REM-MD Message/REM Dispatch successfully retrieved by a recipient's delegate
Invalid REM-MD Message/REM Dispatch format
Malware found in REM-MD Message/REM Dispatch
Technical malfunction
Attachment formats non accepted
Retention period expired without retrieval
Other

5.2.3.3.5 Reasons related to forwarding REM Message to a non REM external system

Table 6

Reason	
Successful	
Regular e-mailing system unreachable	
Regular e-mailing system non operational	
Regular e-mailing system rejected submission (see note)	
Printing system unreachable	
Printing system non operational	
Printing buffer full	
Other	
NOTE: Reason codes provided by the e-mailing system can be specified.	

6 REM Signatures

Clauses above have discussed the structure of the REM-MD Messages/REM Dispatches and the range of REM-MD Evidence suitable to uphold certain assertions, which are provided to the users in addition to the services provided by ordinary e-mail systems.

This clause focuses on the usage of electronic signatures within REM-MD Messages/REM Dispatches.

Clause 6.1 identifies the different types of electronic signatures that **may** appear within the REM-MD Messages/REM Dispatches, and general rules that govern their presence within one REM-MD Message/REM Dispatch.

Clause 6.2 specifies common requirements on all the types of signatures within a REM-MD Message/REM Dispatch.

Clause 6.3 specifies requirements on signatures applied to individual REM-MD Evidence objects within a REM-MD Message/REM Dispatch.

Clause 6.4 specifies requirements on signatures placed in the REM-MD Message/REM Dispatch to protect all the parts of a REM-MD Message/REM Dispatch including the Original Message and REM-MD Evidence objects added.

6.1 Electronic signatures within REM-MD Messages/REM Dispatches

Within a REM-MD Message/REM Dispatch the following electronic signatures may appear:

- Signatures generated by a REM-MD or by the delegated entity on each REM-MD Evidence individually.
- S/MIME signature protecting all the MIME parts (including not only REM-MD Evidence) that constitute a REM-MD Message/REM Dispatch. This signature is generated by a REM-MD.

Senders **may** sign the original message submitted to the recipient, supporting the signature with their certificates - qualified or not qualified. These signatures are outside of the scope of the present document.

If a REM-MD Message/REM Dispatch contains REM-MD Evidence, these have to be signed by the REM-MD in charge of generating them. This **may** be done by individually signing each REM-MD Evidence and make these signatures part of the REM-MD Evidence themselves or by generating a S/MIME signature on all the parts of the REM-MD Message/REM Dispatch. The present document does not preclude the co-existence of both types of signatures, as the first one secures the REM-MD Evidence and the second one also secures other parts of the REM-MD Message/REM Dispatch.

If a REM-MD Message/REM Dispatch contains references to a REM-MD Repository within a REM-MD, then the REM-MD generating the REM-MD Message/REM Dispatch will generate an S/MIME signature on all the parts of the REM-MD Message/REM Dispatch. REM-MD Evidence **may** also be individually signed.

6.2 Common Requirements on Signatures

The following requirements apply to all type of signatures applied by the REM-MD:

- 1) Electronic signatures **should** be Advanced Electronic Signatures (AdES) as per specifications TS 101 903 (XAdES) [4] or TS 101 733 (CAdES) [3] or TS 102 778 [17] (PAdES).
- 2) These electronic signatures **may** include a signed property containing the explicit identifier of the Electronic Signature Policy governing the signing and verifying processes.
 - It is recommended, however, that signature policy requirements, or the signature policy identifier, be included in REM Practice Statement (see TS 102 640-3 [i.3], clause 6.1).
- 3) These electronic signatures **should** include a signed property containing the signing time claimed by the REM-MD.

NOTE: All the REM-MD Evidence carry one or more date and time elements. If the REM-MD signature is known to be valid the REM-MD Evidence signer's time indications **may** also be trusted. This time **should** not, however, be used to check signature validity.

- 4) These electronic signatures **should** include a signed property protecting the signing certificate.
- 5) Once generated a signature time-stamp **may** be computed and added to these electronic signatures.

6.3 Requirements on Signatures Applied to REM-MD Evidence

The following clauses specify requirements for signature applied to REM-MD Evidence objects for the three data formats supported: XML, ASN.1 and PDF applying the common requirements in the context of specific data formats.

6.3.1 XML Signatures

The following requirements apply to XML Signatures applied to REM-MD Evidence encoded in XML:

- 1) The signature **should** be an XML Advanced Electronic Signature as specified in TS 101 903 (XAdES) [4].
- 2) The signature **should** be an enveloped signature as specified in clause 10 of W3C Recommendation for XML Signature syntax and Processing [7].
- 3) Signature Policy employed may be identified in the property SignaturePolicyIdentifier.
- 4) The signing certificate **should** be protected. It is RECOMMENDED that this be achieved using the XAdES attribute xades:SigningCertificate. However, this **may** be achieved by ds:KeyInfo/X509Data/X509Certificate present AND ds:KeyInfo included in the signature.
- 5) The signature **should** include xades: SigningTime.
- 6) The signature **may** include a time-stamp of the signature in xades:SignatureTimeStamp.

6.3.2 ASN.1 Signatures

The following requirements apply to Signatures applied to REM-MD Evidence encoded in ASN.1:

- 1) The signature **should** be an Advanced Electronic Signature as specified in TS 101 733 (CAdES) [3].
- 2) The signature **should** be an "Enveloping with data" signature as specified in clause 5.2 of RFC 3852 Cryptographic Message Syntax [2].
- 3) The signature policy employed may be identified in the signature-policy-identifier signed attribute.
- 4) The signing certificate **should** be protected using signed attribute ESS-signing-certificate-v2 as defined in TS 101 733 [3].
- 5) The signature **should** include signed attribute signing-time.
- 6) The signature **may** include a time-stamp of the signature in the Unsigned attribute signature-time-stamp.

6.3.3 PDF Signatures

It is recommended that PDF documents are protected by PAdES signatures. The signature profile specified in TS 102 778-2 [18] may be used. It is recommended that systems migrate to use TS 102 778-3 [19] by 2012.

6.4 Electronic signatures on REM-Message

Signatures applied to REM-MD Messages/REM Dispatches to protect all parts of the message **shall** meet the following requirements:

1) The signature **shall** be placed in the message using S/MIME multipart/signed as defined in RFC 3851 [8].

7 Reliable REM-MD Envelopes exchange across REM-PD

REM-MDs belonging to different REM-PDs may need to reliably implement a seamless mutual exchange of REM-MD Envelopes (be they actually REM Dispatches or REM-MD Messages). In this case, in addition to the interoperability related technicalities, it is indispensible, in order to achieve the desired reliability, that all the interested entities (i.e. Relying Parties) have access to the information on the abidance of the involved REM-MDs by the respective REM-PD rules. This access is required to be possible independently from what REM-PD the enquiring Relying Parties belong to. However, in a more restrictive implementation only a limited number of REM-PDs can agree to share this information type, thus not making it publicly open to anyone.

Apart from the latest case, where the restricted number of entities (i.e. REM-PDs) can agree on a bespoke solution, it is advisable that the information exchange mechanism **is** as open as possible, so that, in subsequent times, Relying Parties belonging to additional REM-PDs can access the information at issue.

The recommended common mechanism is the Trust-service Status List (TSL) specified in the TS 102 231 [6].

NOTE: It is worth mentioning that TSL is being adopted in the European Union to share information on which Certification Service Providers - CSP - are reported as abiding by the regulation of the respective EU Member States - EUMS - on issuing ad managing Qualified Certificates.

In the following clauses different implementation types are described, where each REM-PD Authority that governs one REM-PD assesses the compliance of the REM-MDs, belonging to the REM-PD it governs, with the rules established for that REM-PD.

All the following implementation types do not intend to specify legal liabilities that are left to the applicable provisions.

7.1 Closed REM-PD

In one closed REM-PD, i.e. that envisages no interaction with other REM-PDs, any mechanism **may** be implemented to provide REM-PD wide accessibility to the REM-MD status information.

Where the TSL is used to this purpose it would list the related REM-MD, specifying, as indicated in TS 102 231 [6], both their current status and, optionally, their status history. Any entity belonging to the same REM-PD would access the TSL and verify its authenticity as provided for by the REM-PD rules. In this TSL, the signing public key of each REM-MD, or preferably its corresponding certificates, would be published so that any relying party would be able to use it to verify their signature on each REM-MD Envelope they issue. Where applicable, the history of the REM-MDs' status (when it was initially approved, when, possibly, such approval was revoked and when was subsequently reinstated) could be also found in the TSL, allowing users to ascertain the reliability in the past of a specific REM-MD Envelope. The following provisions apply.

- a) The signature **should** be of the C/XAdES-T type as specified in TS 101 733 [3] and TS 101 903 [4]. No other extended signature forms are deemed necessary from the TSL verification standpoint.
- b) The TSL **should** be reissued at regular intervals to avoid the risk that two valid TSLs exist at the same time. A risk would in fact arise if users download one TSL soon after its issue time, then cache it and refer only to the cached copy up to the time specified in the "Next update" field (TS 102 231 [6] clause 5.3.15), without checking at every verification if a new TSL has been issued in the meantime. Should instead a new TSL be issued much ahead of the time specified in the "Next update" field, there would be two, or even more, non expired TSLs available, with negative consequences. Such overlap might instead be acceptable if it is just of few minutes.
- c) The TSL issue interval should not be longer than few months, depending on the volatility of the governed REM-MDs, to match the following requirements:
 - 1) timely updating the related REM-MDs status information;
 - 2) ensuring that the TSL signing certificate does not expire between two subsequent TSLs. The Authority's key pair and, where applicable, the related certificate **should** in fact be updated in advance of at least two TSL issuing intervals before the certificate expiration date.
- d) The TSL signing public key **should** be made available to the interested entities through secure and reliable means, the choice of which is left up to the REM-PD governing Authority. One reliable means could for example be to publish its digest on an Official Journal.
- e) One REM-PD that has no interest to being interoperable with other REM-PDs may adopt other technical mechanisms form the TSL, but it should however enforce the above specified organisational provisions

7.2 Interoperable REM-PDs TSL - No Root TSL

Version 2 and subsequent ones of TS 102 231 [6] make it possible to point from the TSL issued by one REM-PD Authority to the TSLs published by other REM-PD Authorities. Optionally one REM-PD Authority **may** implement a mechanism different from the TSL to point to other REM-PDs TSLs, but the at least the TrST based mechanism to go back to the relevant TSL-based information or to any equivalent information **shall** be implemented to ensure interoperability.

If a REM-PD authority makes use of TSL to point to other TSLs issued by different Authorities, each TSL issuer **shall** implement what is specified in clause 7.1 where, to ensure interoperability, in provisions a), b), d), the "**should**" keyword is to be changed in "**shall**".

Additionally what is hereinafter specified also applies.

In the case addressed by this clause, each REM-PD Authority, depending on the REM-PD rules, has the right to recognise a number of other REM-PDs and to specify their recognition status in the TSL it issues and maintains.

Each TSL issuer **shall** collect in a reliable way the information, to be placed in its TSL, about the "external TSLs" whereabouts (i.e. URL) and digital identity (e.g. the signer's certificate) through which the related TSLs can be accessed and its integrity and authenticity can be verified.

One TSL issuer may act in onde of the following two ways:

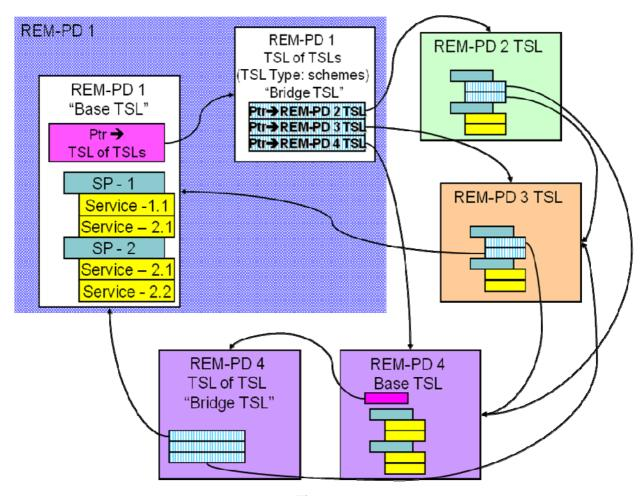
- 1) it **may** list the recognised external REM-PDs along with the "List of Trust Service Providers" detailed in clause 5.3.17 of the TS 102 231 [6];
- 2) it **may** implement a tuple of what can be called a "Base TSL", of type "Generic", and a "Bridge TSL", of Type "Schemes", (as defined in clause "5.3.3 TSL type" of TS 102 231 [6]);
- 3) the "Base TSL" would only lists REM-MDs belonging to the REM-PD at issue and would point, by means of the field "Pointers to other TSLs" (TS 102 231 [6] clause 5.3.13), to the "Bridge TSL" that would list only external REM-PDs in its "List of Trust Service Providers" section.

It is to be remarked that the pointed-to REM-PDs may or may not reciprocate the recognition.

7.2.1 Interoperable REM-PDs TSL - No Root TSL: an example

Figure 3 presents a possible usage of TSL for interoperable REM-PDs with no Root TSL. Different types of TSLs are represented, with their relationships, in detail:

- 1) REM-PD 1 implements one "Base TSL Bridge TSL" mechanism; its Base TSL points to the Bridge TSL that in turn points to the TSLs of the other domains recognised by the governing Authority;
- 2) REM-PD 2 implements a TSL of Type "Generic" where REM-MDs internal to the REM-PD are listed along with the external REM-PDs recognised by the REM-PD 2 Authority; it can be noticed that in this example REM-PD 2 does not recognise REM-PD 1, while it recognises REM-PDs 3 and 4;
- 3) REM-PD 3 implements a "Generic" TSL; it recognises REM-PDs 1 and 4, but not REM-PD 2;
- 4) REM-PD 4 implements one "Base TSL Bridge TSL" mechanism; its Bridge TSL points to the TSLs of REM-PDs 1 and 3, but not to that of REM-PD 2.



7.3 Interoperable REM-PDs TSL - Root TSL

What is specified in the previous clause 7.1 apply. To ensure interoperability in provisions a), b), d), the "**should**" keyword is to be changed in "**shall**".

Additionally what is hereinafter specified also applies.

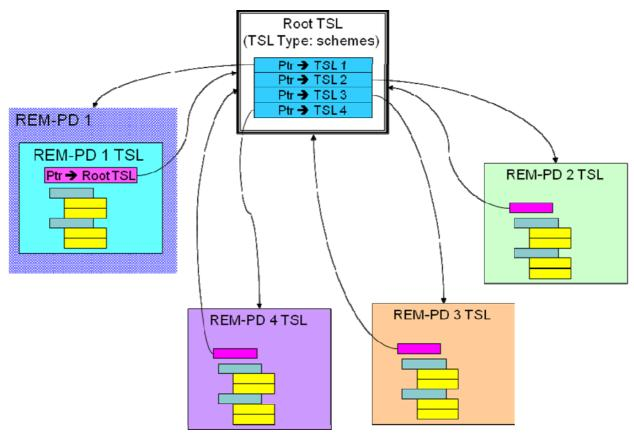
In this TSL implementation a Higher Authority assesses the abidance by the common rules only of the directly governed REM-PDs that will in turn be responsible to assess the abidance by the respective REM-PD rules of each REM-MD they govern.

This higher Authority is responsible to issues and maintain a Root TSL, of Type "Schemes", where the "lower level" REM-PDs, that in turn issue their own TSLs, are listed as TSPs. In the Root TSL each TSL entry related to one of these "lower level" REM-PD points to the TSL issued by the relevant governing Authority as well as the digital identity (e.g. the signer's certificate) with which the related TSLs integrity and authenticity can be verified. Likewise, all subject TSLs point to the Root TSL.

In this case this Higher Authority **shall** be responsible to collect in a reliable way the above mentioned information on the ""lower level TSLs" URL and digital identity.

7.3.1 Interoperable REM-PDs TSL - Root TSL: an example

Figure 4 presents a possible usage of TSL for interoperable REM-PDs with Root TSL.



Annex A (normative): REM-MD Evidence Implementation in ASN.1

This annex defines the syntax for REM-MD Evidence when ASN.1 is used.

This clause specifies the ASN.1 structures to be used when implementing an ASN.1-version of the evidence.

The ASN.1 syntax used in this annex is the 1988 version, as defined by ITU-T Recommendations X.680-683 [10] with the addition of "UTF8String" type imported from the hybrid ASN.1 module of RFC 5280 [14]. These additions are imported so as to enhance interoperability by avoiding ambiguity concerning signature algorithms and digest calculation. The following schema requires the use of a "relaxed compiler" to accommodate these two special types.

The ASN.1 in this annex **may** be converted into the 1997 syntax by using the Information Object Classes introduced by that version to replace the type "ANY DEFINED BY" (this type not being supported by the 1997 version) and removing the importation of "UTF8String" type, plus amending the module header appropriately.

The ASN.1 implementation of the evidence **shall** be encoded by using the Distinguished Encoding Rules defined by ITU-T Recommendation X.690 [11].

The header of the ASN.1 module is specified as follows.

```
ETSI-REM-v1-88syntax { itu-t(0) identified-organization(4) etsi(0)
  tsl-specification (1234) id-mod(0) v1-88syntax (1)
DEFINITIONS EXPLICIT TAGS ::=
BEGIN
-- EXPORTS All
IMPORTS
  -- Internet X.509 Public Key Infrastructure - Certificate and CRL Profile: RFC 5280
  Extensions
    FROM PKIX1Explicit88 { iso(1) identified-organization(3) dod(6) internet(1)
     security(5) mechanisms(5) pkix(7) id-mod(0) id-pkix1-explicit(18) }
  -- Cryptographic Message Syntax (CMS): RFC 3852
  ContentInfo
    FROM CryptographicMessageSyntax2004 { iso(1) member-body(2) us(840) rsadsi(113549)
     pkcs(1) pkcs-9(9) smime(16) modules(0) cms-2004(24)
   - Provision of harmonized Trust-service status information (TSL) - ETSI TS 102 231 V2.1.1
  {\tt NonEmptyURI, MultiLangString, MultiLangAddress, ElectronicAddresses, LanguageTag, CountryCode}
    FROM ETSI-TSL-v2-88syntax { itu-t(0) identified-organization(4) etsi(0)
      tsl-specification (2231) id-mod(0) v2-88syntax (1) }
    AFNOR - AuthorizedCertificate
  AuthorizedCertificate
    FROM EEvidenceCommon { iso(1) member-body(2) fr(250) type-org(1)
      aFNORStandardisation(127) letter(26) standard(74600) asn1-modules(3) common(0) }
```

Clause A.1 defines the general structure for REM-MD Evidence and provides details for their elements.

Clause A.2 specifies the different types of REM-MD Evidence as defined in clause 5.1.

A.1 REM-MD Evidence Structure

Clause 5.2.1 shows a template for REM-MD Evidence. The present clause defines the ASN.1 syntax for REM-MD Evidence.

Below follows the root for all the OIDs defined in the present document.

```
id-rem OBJECT IDENTIFIER ::= { ETSI-REM-v1-88syntax }
```

Below follows the asn1 definition for REM-MD Evidence.

```
REMEvidence ::= SEQUENCE {
                                        INTEGER OPTIONAL,
   eventCode
                                        EventReasons OPTIONAL,
   eventReasons
   evidenceIdentifier
                                        UTF8String (SIZE (1..MAX))
                                        [1] PolicyIdentifiers OPTIONAL,
   evidenceIssuerPolicyID
   evidenceIssuerDetails
                                        EntityDetails,
   senderAuthenticationDetails
                                        [2] AuthenticationDetails OPTIONAL,
   recipientAuthenticationDetails
                                        [3] AuthenticationDetails OPTIONAL,
   eventTime
                                        GeneralizedTime,
                                        GeneralizedTime OPTIONAL,
   submissionTime
                                        UTF8String OPTIONAL,
   replyTo
   senderDetails
                                        EntityDetails,
   recipientsDetails
                                        EntityDetailsList,
   recipientsDelegatesDetails
                                        [4] RecipientsDelegatesDetails OPTIONAL,
   evidenceRefersToRecipient
                                        [5] INTEGER OPTIONAL,
                                        [6] MessageDetails OPTIONAL,
   senderMessageDetails
   notificationDetails
                                        [7] MessageDetails OPTIONAL,
   forwardedToExternalSystem
                                        [8] UTF8String OPTIONAL,
   transactionLogInformation
                                         [9] TransactionLogInformation OPTIONAL,
                                        [10] Extensions OPTIONAL
   extensions
```

Field version for the present document is as follows:

```
Version ::= INTEGER { v1(1) }
```

Clauses below further develop the elements of a REM-MD Evidence.

A.1.1 Field event.Code

This field has the semantics of G02 data element as specified in clause 5.2.2.1.3. Its content is an integer.

The present document has identified a number of events, whose identifiers are defined below.

- 1) Acceptance of some REM-MD Message/REM Dispatch by some entity.
- 2) Rejection of some REM-MD Message/REM Dispatch by some entity.
- 3) Delivery of some REM-MD Message/REM Dispatch to some entity.
- 4) Non delivery of some REM-MD Message/REM Dispatch to some entity within a certain period of time.
- 5) Download of some REM-MD Message/REM Dispatch by recipient or recipient's delegate from a REM's REM-MD Repository.
- 6) No download of some REM-MD Message/REM Dispatch by recipient or recipient's delegate from a REM's REM-MD Repository within a certain period of time.
- 7) Retrieval of some REM-MD Message/REM Dispatch by recipient from recipient's mailbox.
- 8) Non retrieval of some REM-MD Message/REM Dispatch by recipient from recipient's mailbox within a certain period of time.
- 9) Rejection of download of a message by recipient.
- 10) Forward of REM-MD Message/REM Dispatch to a regular e-mail system.
- 11) Forward of REM-MD Message/REM Dispatch to a printing system to be subsequently sent via physical registered mail.
- 12) Reception of a message from a regular e-mail system.

A.1.2 Field eventReasons

This field has the semantics of G03 data element as specified in clause 5.2.2.1.4.

It is an instance EventReasons type, which is defined below.

```
EventReasons ::= SEQUENCE SIZE (1..MAX) OF EventReason

EventReason ::= SEQUENCE {
   code    INTEGER,
   details UTF8String OPTIONAL
}
```

Field eventReasons contains a list of eventReason elements.

eventReason's field code contains the reason code as an integer. Annex D of the present document shows the codes for event reasons already identified by the present document.

eventReason's optional field details contain a string with additional details.

A.1.3 Field evidencelssuerPolicyID

This field has the semantics of R01 data element as specified in clause 5.2.2.2.1. It is an instance PolicyIdentifiers type, which is defined below.

```
PolicyIdentifiers ::= SEQUENCE SIZE (1..MAX) OF PolicyIdentifier

PolicyIdentifier ::= CHOICE {
   oid   OBJECT IDENTIFIER,
   uri   NonEmptyURI
}
```

The content of this field will be a sequence of policies identifiers. Each policy identifier is a choice between an OID and an URI, as both mechanisms **may** be used for identifying a policy.

Field oid, if present, shall contain an OID and field uri, if present shall contain an URI.

A.1.4 Field evidenceldentifier

This field has the semantics of G00 data element as specified in clause 5.2.2.1.1. It contains a unique identifier of the REM-MD Evidence for the REM-MD Evidence Issuer.

All the REM-MD Evidence generated by a certain REM-MD Evidence Issuer **shall** have different identifiers. The present document does not specify any further restriction on the values of this element.

A.1.5 Field evidencelssuerDetails

This field has the semantics of R02 data element as specified in clause 5.2.2.2.2. It is an instance of EntityDetails type, which is defined below.

```
EntityName ::= SEQUENCE {
                 [1] LanguageTag OPTIONAL,
    languageTag
                    [2] UTF8String (SIZE (1..MAX))
    nameInstance
PostalAddress ::= SEQUENCE {
               LanguageTag,
  languageTag
  streetAddress
                        MultiLineStreetAddress,
  locality
                       UTF8String (SIZE (1..MAX)),
 stateOrProvince
postalCode
countryName
                       [1] UTF8String (SIZE (1..MAX)) OPTIONAL,
                        UTF8String (SIZE (1..MAX)),
  countryName
                        CountryCode
MultiLineStreetAddress ::= SEQUENCE SIZE (1..MAX) OF UTF8String(SIZE (1..MAX))
```

When present, optional namesPostalAddresses field contains a list of namePostalAddress fields. Each namePostalAddress may contain the entity's name (entityName field) and/or the postal address (postalAddress field) in a specific language, which is indicated by the corresponding languageTag fields within the types. Field entityName allows for more than one string for the name. Field postalAddress allows for more than one string for indicating details of the street.

When present, optional ElectronicAddress field contains the entity's electronic address (for instance an e-mail address, although not necessarily).

Field certificateDetails is an instance of AuthorizedCertificate type that contains details of the user's certificate. See [15] for details.

A.1.6 Field senderAuthenticationDetails

This field has the semantics of IO4 data element as specified in clause 5.2.2.3.5. It is an instance AuthenticationDetails type, which is defined below.

Field authenticationTime indicates the time when the sender was authenticated.

Field authenticationMethod contains info on the method used for authenticating the sender. The following methods and codes have already been identified:

- "1". Basic: Using basic mechanisms such as passwords.
- "2". Enhanced: Using enhanced authentication such two factor mechanisms linked to a one time password.
- "3". Strong: Using Strong authentication using client certificate via mutual SSL.
- "4". AdES: Using advanced electronic signatures.
- "5". AdES-Plus: Using advanced electronic signatures with Secure Signature Creation Devices (as defined in Directive 1999/93/EC [1]) or equivalent secure cryptographic device.
- "6". QES: Using advanced electronic signatures with Secure Signature Creation Devices and Qualified Certificates (as defined in Directive 1999/93/EC [1]).

Optional field additionalDetails contains additional details on the authentication process. It **may** contain, for instance, the token presented by the sender to the sender's REM-MD. If signature has been used for authentication, one of the elements of the sequence **may** be the sender's signature itself.

A.1.7 Field recipientAuthenticationDetails

This field has the semantics of IO5 data element as specified in clause 5.2.2.3.6. It is an instance of type AuthenticationDetails.

A.1.8 Field eventTime

This field has the semantics of G05 data element as specified in clause 5.2.2.1.6. It is an instance of GeneralizedTime.

A.1.9 Field submissionTime

This field has the semantics of M03 data element as specified in clause 5.2.2.4.4. It is an instance of GeneralizedTime.

A.1.10 Field replyTo

This field has the semantics of M01 data element as specified in clause 5.2.2.4.2.

A.1.11 Field senderDetails

This field has the semantics of I00 data element as specified in clause 5.2.2.3.1. It is an instance of EntityDetails type, which has been defined in clause A.1.5.

A.1.12 Field recipientsDetails

This field has the semantics of IO1 data element as specified in clause 5.2.2.3.2. It is an instance of EntityDetailsList type, which is defined below.

```
EntityDetailsList ::= SEQUENCE SIZE (1..MAX) OF EntityDetails
```

Each entityDetails field contains the details of one of the recipients of the message.

A.1.13 Field recipientsDelegatesDetails

This element has the semantics of IO2 data element as specified in clause 5.2.2.3.3. It is an instance of UserDetails type, which is defined below.

Field delegateDetails contains the details of the delegate in question.

Field delegatingRecipients contains a list of integers that identify the recipients that have delegated in this entity. First Recipient in recipientsDetails is assigned number 1. If this element is absent, then the delegate will act as delegated of all the recipients.

A.1.14 Field evidenceRefersToRecipient

This field has the semantics of IO3 data element as specified in clause 5.2.2.3.4. Its value references one of the recipients in recipientsDetails field. First recipient in the list of recipients is assigned number 1.

A.1.15 Fields senderMessageDetails and notificationMessageDetails

Fields senderMessageDetails and notificationMessageDetails are instances of MessageDetails type, which is defined below.

Field isNotification indicates whether the message whose details are provided is a notification (a message containing a pointer to the sender's message) or not. Absence of this field means that the message is not a notification.

If present, optional messageSubject field contains the value of the Subject field of the message.

If present, optional uaMessageIdentifier field contains an identifier as computed by the user's UA.

Mandatory messageIdentifierByREMMD field contains an identifier computed by a REM-MD. This identifier shall be unique for this REM-MD.

Finally, optional fields hashAlgorithm and hash, if present contain the message's digest algorithm identifier and the digest value computed on the sender's message respectively.

A.1.15.1 Field senderMessageDetails

Field senderMessageDetails has the semantics of M00 data element as specified in clause 5.2.2.4.1 when it contains details of the sender's message. As it has been said before this field is an instance of MessageDetails type.

Evidence not reporting events on notifications shall contain the senderMessageDetails field.

When this field is present in an evidence, the following requirements apply to their children fields:

- Field isNotification **may** be present (in which case its value **shall** be "false") or not (as absence of this attribute means that the details do not correspond to a notification).
- Field messageSubject shall be present.
- Field uaMessageIdentifier may be present.
- Field messageIdentifierByREMMD shall be present.
- Fields hashAlgorithm and hash shall be present.

A.1.15.2 Field notificationMessageDetails

Field notificationMessageDetails has the semantics of M00 data element as specified in clause 5.2.2.4.1 when it contains the details of a notification (a message containing a pointer to the sender's message). This field is an instance of MessageDetails type.

Evidence reporting events on notifications **shall** contain the notificationDetails field. In addition, if evidence issuers have access to the sender's message details, then these evidence **should** also contain the senderMessageDetails field.

When this field is present in an evidence, the following requirements apply to their children fields:

- Field isNotification shall be present and its value shall be "true".
- Field messageSubject shall be absent.
- Field uaMessageIdentifier shall be absent.
- Field messageIdentifierByREMMD shall be present.
- Fields hashAlgorithm and hash shall be present.

A.1.16 Field forwardedToExternalSystem

This field the semantics of M04 data element as specified in clause 5.2.2.4.5.

A.1.17 Field transactionLogInformation

This field has the semantics of G06 data element as specified in clause 5.2.2.2.3. It provides a placeholder that issuers of evidence **may** use for including pieces of the log file content within them.

It is an instance of TransactionLogInformation type, which is defined below.

TransactionLogInformation ::= SEQUENCE SIZE (1..MAX) OF UTF8String

Field transactionLogInformation contains a sequence of transactionLog elements, each one containing an instance of log information.

A.1.18 Field extensions

This element has the semantics of Enn data element. This element is a placeholder for further standardized or private extensions.

Each extension in an evidence is designated as either critical or non-critical by the critical boolean field. If this attribute is present, then the extension is designated as critical. An extension using system **shall** reject the evidence if it encounters a critical extension it does not recognize. A non-critical extension **may** be ignored if it is not recognized.

A.2 REM-MD Evidence

All the evidence specified in clause 5.1 of the present document will be instances of EncapsulatedContentInfo type as defined in RFC 3852 [2].

The eContentType field identifies the type of evidence as shown below.

```
id-rem-evidenceTypes OBJECT IDENTIFIER ::= { id-rem 1 }
id-rem-evidenceTypes-sumbmissionAcceptanceRejection OBJECT IDENTIFIER ::= { id-rem-evidenceTypes 1 }
-- OID for SubmissionAcceptanceRejection evidence as specified in 5.1.1
id-rem-evidenceTypes-relayREMMDAcceptanceRejection OBJECT IDENTIFIER ::= { id-rem-evidenceTypes 2 }
-- OID for RelayREMMDAcceptanceRejection evidence as specified in 5.1.2
id-rem-evidenceTypes-relayREMMDFailure OBJECT IDENTIFIER ::= { id-rem-evidenceTypes 3 } -- OID for
RelayREMMDFailure evidence as specified in 5.1.3
id-rem-evidenceTypes-deliveryNonDeliveryToRecipient OBJECT IDENTIFIER ::= { id-rem-evidenceTypes 4 }
-- OID for DeliveryNonDeliveryToRecipient evidence as specified in 5.1.4
id-rem-evidenceTypes-downloadNonDownloadByRecipient OBJECT IDENTIFIER ::= { id-rem-evidenceTypes 5 }
-- OID for DownloadNonDownloadByRecipient evidence as specified in 5.1.5
id-rem-evidenceTypes-retrievalNonRetrievalByRecipient OBJECT IDENTIFIER ::= { id-rem-evidenceTypes 6
} -- OID for RetrievalNonRetrievalByRecipient evidence as specified in 5.1.6
id-rem-evidenceTypes-acceptanceRejectionByRecipient OBJECT IDENTIFIER ::= { id-rem-evidenceTypes 7 }
-- OID for AcceptanceRejectionByRecipient evidence as specified in 5.1.7
id-rem-evidenceTypes-relayToNonREMSystem OBJECT IDENTIFIER ::= { id-rem-evidenceTypes 8 } -- OID for
RelayToNonREMSystem evidence as specified in 5.1.8
id-rem-evidenceTypes-receivedFromNonREMSystem OBJECT IDENTIFIER ::= { id-rem-evidenceTypes 9 } --
OID for ReceivedFromNonREMSystem evidence as specified in 5.1.9
```

The eContent field will be an encapsulated instance of REMEvidence type defined in clause B.1. Clauses below specify the contents of each type of evidence by defining further constraints for the different fields of REMEvidence.

Constraints are expressed in tables organized as follows:

- Column **Field** identifies the profiled field. Should an evidence could carry more than one instance of the same element, then the usual array syntax of an integer index within square brackets is used for enumerating the different instances. Array index numbering starts at 1.
- Column Mandatory/Optional specifies requirements on the field. The following codes may appear:
 - M: This means that the field is mandatory.
 - O: This means that presence or absence of the field is optional.
 - C: This means that the presence of the field depends on certain conditions that are further developed in column **Additional Profile Properties**.
- Column Nbr. Occurrences identifies the number of occurrences of the element.
- Column **Additional Profile Properties** specifies additional requirements on the field: values, conditions, etc. Terms **shall**, **may** and **should** used in these cells have the meaning as specified in TS 102 904 [16].

A.2.1 Evidence submissionAcceptanceRejection

The table below shows the contents of this element.

Field	Mand. Opt.	Number occurrences	Additional requirements
Version	М	1	Value: "1" for this version
eventCode	М	1	Value if acceptance: "Acceptance" Value if rejection: "Rejection"
eventReasons	С	01	If value of eventCode is "Acceptance" then this element shall not appear. If value of eventCode is "Rejection" then one single instance of this element shall appear. The values of their eventReason children shall contain the codes identifying the reason(s) why the REM-MD rejected the message submitted by the sender.
evidenceIssuerPolicyID	0	01	
evidenceIdentifier	M	1	Value as computed by the Evidence issuer.
evidenceIssuerDetails	М	1	
senderAuthenticationDetails	С	01	If the sender has been authenticated by the REM-MD, then this element shall be present. Its contents will indicate the authentication process details. If the sender has not been authenticated by the REM-MD, then this element shall not be present.
eventTime	М	1	
submissionTime	М	1	
replyTo	0	01	
senderDetails	М	1	
recipientsDetails	М	1	
recipientsDelegatesDetails	С	01	If the evidence is generated for delegated entities only, then this element shall appear. If the evidence is generated for recipients only, then this element shall appear.
senderMessageDetails	М	1	This field shall be present. The requirements for its children fields are specified in clause A.1.15.1.
transactionLogInformation	0	01	
Extensions	0	01	

A.2.2 Evidence RelayREMMDAcceptanceRejection

Element/Attribute	Mand. Opt.	Number occurrences	Additional requirements
Version	M	1	Value: "1" for this version
eventCode	М	1	Value if acceptance by recipient's REM-MD: "Acceptance" Value if rejection by recipient's REM-MD: "Rejection"
eventReasons	С	01	If value of eventCode is "Acceptance" then this element shall not appear. If value of eventCode is "Rejection" then one single instance of this element shall appear. The values of their eventReason children shall contain the codes identifying the reason(s) why the REM-MD rejected the message submitted by the sender.

Element/Attribute	Mand. Opt.	Number occurrences	Additional requirements
evidenceIdentifier	M	1	Value as computed by the Evidence issuer.
evidenceIssuerPolicyID	0	01	
evidenceIssuerDetails	М	1	
eventTime	М	1	If recipient's REM-MD has accepted the message this element shall indicate when the acceptance occurred. If recipient's REM-MD has rejected the message this element shall indicate when the rejection occurred.
replyTo	0	01	
senderDetails	M	1	
recipientsDetails	M	1	
recipientsDelegatesDetails	С	01	If the evidence is generated for delegated entities only, then this element shall appear. If the evidence is generated for recipients only, then this element shall appear.
evidenceRefersToRecipient	С	01	If the evidence only refers to some recipient/delegate then this element shall appear. If the evidence refers to all the recipients/delegates then this element shall not appear.
senderMessageDetails	С	01	If the evidence is not an evidence on a notification, this field shall be present. If the evidence is an evidence on a notification and the issuer of the evidence has access to the details of the sender's message this field should be present. If the issuer does not have access to the details of sender's message this field shall be absent. If present, the requirements for its children fields are specified in clause A.1.15.1.
notificationMessageDetails	С	01	If the evidence is an evidence on a notification, this field shall be present. If the evidence is not an evidence on a notification this field shall be absent. If present, the requirements for its children fields are specified in clause A.1.15.2.
transactionLogInformation	0	01	
Extensions	0	01	

A.2.3 Evidence RelayREMMDFailure

Element/Attribute	Mand. Opt.	Number occurrences	Additional requirements
Attribute version	M	1	Value: "1" for this version
eventCode	М	1	For this evidence the value of this code is always: "DeliveryExpiration"
eventReasons	M	1	The values of their eventReason children shall contain the codes identifying the reason(s) why the sender's REM-MD could not deliver the message to recipient's REM-MD.
evidenceIdentifier	М	1	Value as computed by the Evidence issuer.
evidenceIssuerPolicyID	0	01	
evidenceIssuerDetails	M	1	
eventTime	М	1	This element will contain the message delivery expiration time.
replyTo	0	01	
senderDetails	M	1	
recipientsDetails	M	1	
recipientsDelegatesDetails	С	01	If the evidence is generated for delegated entities only, then this element shall appear. If the evidence is generated for recipients only, then this element shall appear.
evidenceRefersToRecipient	С	01	If the evidence only refers to some recipient/delegate then this element shall appear. If the evidence refers to all the recipients/delegates then this element shall be absent.
senderMessageDetails	С	01	If the evidence is not an evidence on a notification, this field shall be present. If the evidence is an evidence on a notification and the issuer of the evidence has access to the details of the sender's message this field should be present. If present, the requirements for its children fields are specified in clause A.1.15.1.
notificationMessageDetails	С	01	If the evidence is an evidence on a notification, this field shall be present. If the evidence is not an evidence on a notification this field shall be absent. If present, the requirements for its children fields are specified in clause A.1.15.2.
transactionLogInformation	0	01	
Extensions	0	01	

A.2.4 Evidence DeliveryNonDeliveryToRecipient

Element/Attribute	Mand. Opt.	Number occurrences	Additional requirements
Attribute version	M	1	Value: "1" for this version
eventCode	М		Value if message (which may be a notification) has been delivered to recipient or recipient's delegates: "Delivery" Value if message (which may be a notification) has not been delivered to recipient or recipient's delegates: "DeliveryExpiration".

Element/Attribute	Mand. Opt.	Number occurrences	Additional requirements
eventReasons	С	01	If value of eventCode is "Delivery" then this element shall not appear. If value of eventCode is "DeliveryExpiration" then one single instance of this element shall appear. The values of their eventReason children shall contain the codes identifying the reason(s) why the message could not be delivered to the recipient or the recipient's delegates.
evidenceIdentifier	М	1	Value as computed by the Evidence issuer.
evidenceIssuerPolicyID	0	01	Value as computed by the Evidence issuer.
evidenceIssuerDetails	M		
recipientAuthenticationDetails	С	01	If the recipient has been authenticated by the REM-MD, then this element shall be present. Its contents will indicate the authentication process details. If the recipient has not been authenticated by the REM-MD, then this element shall be absent.
eventTime	М	1	If message (which may be a notification) has been delivered to recipient or recipient's delegates then this element will contain the delivery time. If message (which may be a notification) has not been delivered to recipient or recipient's delegates before the arrival of the delivery expiration time, then this element will contain the delivery expiration time.
replyTo	0	01	
senderDetails	M	1	
recipientsDetails	M	1	
recipientsDelegatesDetails	C		If the evidence is generated for delegated entities only, then this element shall appear.
	O	01	If the evidence is generated for recipients
evidenceRefersToRecipient	С	01	If the evidence is generated for recipients only, then this element shall appear. If the evidence only refers to some recipient/delegate then this element shall appear. If the evidence refers to all the recipients/delegates then this element shall not appear.
evidenceRefersToRecipient senderMessageDetails			If the evidence is generated for recipients only, then this element shall appear. If the evidence only refers to some recipient/delegate then this element shall appear. If the evidence refers to all the recipients/delegates then this element shall not appear. If the evidence is not an evidence on a notification, this field shall be present. If the evidence is an evidence on a notification and the issuer of the evidence has access to the details of the sender's
senderMessageDetails notificationMessageDetails	С	01	If the evidence is generated for recipients only, then this element shall appear. If the evidence only refers to some recipient/delegate then this element shall appear. If the evidence refers to all the recipients/delegates then this element shall not appear. If the evidence is not an evidence on a notification, this field shall be present. If the evidence is an evidence on a notification and the issuer of the evidence has access to the details of the sender's message this field should be present. If the issuer does not have access to the details of sender's message this field shall be absent. If present, the requirements for its children
senderMessageDetails	C	01	If the evidence is generated for recipients only, then this element shall appear. If the evidence only refers to some recipient/delegate then this element shall appear. If the evidence refers to all the recipients/delegates then this element shall not appear. If the evidence is not an evidence on a notification, this field shall be present. If the evidence is an evidence on a notification and the issuer of the evidence has access to the details of the sender's message this field should be present. If the issuer does not have access to the details of sender's message this field shall be absent. If present, the requirements for its children fields are specified in clause A.1.15.1. If the evidence is an evidence on a notification, this field shall be absent. If the evidence is not an evidence on a notification this field shall be absent. If present, the requirements for its children fields are specified in clause A.1.15.1.

A.2.5 Evidence DownLoadNonDownloadByRecipient

Element/Attribute	Mand. Opt.	Number occurrences	Additional requirements
Attribute version	M	1	Value: "1" for this version
eventCode	M	1	Value if message has been downloaded by the recipient (or recipient's delegates) from a REM-MD's REM-MD Repository: "Download". Value if message has not been downloaded by the recipient or recipient's delegates before a certain giving time: "DownloadExpiration".
eventReasons	С	01	If value of eventCode is "Download" then this element shall not appear. If value of eventCode is "DownloadExpiration" then one single instance of this element shall appear. The values of their eventReason children shall contain the codes identifying the reason(s) why the message could not be downloaded by the recipient or the recipient's delegates.
evidenceIdentifier	M	1	Value as computed by the Evidence issuer.
evidenceIssuerPolicyID	0	01	
evidenceIssuerDetails	M	1	
recipientAuthentionDetails	С	01	If the recipient (or recipient's delegates) has been authenticated by the REM-MD, then this element shall be present. Its contents will indicate the authentication process details. If the recipient has not been authenticated by the REM-MD, then this element shall not be present.
eventTime	М	1	If message (which may be a notification) has been downloaded by the recipient or recipient's delegates then this element will contain the download time. If message (which may be a notification) has not been downloaded by the recipient or recipient's delegates before the arrival of the download expiration time, then this element will contain the download expiration time.
replyTo	0	01	
senderDetails	M	1	
recipientsDetails recipientsDelegatesDetails	С	01	If the evidence is generated for delegated entities only, then this element shall appear. If the evidence is generated for recipients only, then this element shall appear.
evidenceRefersToRecipient	С	01	If the evidence only refers to some recipient/delegate then this element shall appear. If the evidence refers to all the recipients/delegates then this element shall not appear.
senderMessageDetails	М	1	This field shall be present. The requirements for its children fields are specified in clause A.1.15.1.
transactionLogInformation	0	01	
Extensions	0	01	

A.2.6 Evidence RetrievalNonRetrievalByRecipient

Element/Attribute	Mand. Opt.	Number occurrences	Additional requirements
Attribute version	M	1	Value: "1" for this version
eventCode	M	1	Value if message has been retrieved from mailbox: "Retrieval" Value if message has not been retrieved from mailbox before a giving time: "RetrievalExpiration".
eventReasons	С	01	If value of eventCode is "Retrieval" then this element shall not appear. If value of eventCode is "RetrievalExpiration" then one single instance of this element shall appear. The values of their eventReason children shall contain the codes identifying the reason(s) why the message could not be retrieved from the mailbox.
evidenceIdentifier	M	1	Value as computed by the Evidence issuer.
evidenceIssuerPolicyID evidenceIssuerDetails	O M	01 1	
recipientAuthenticationDetails	С	01	If the recipient (or recipient's delegates) has been authenticated by the REM-MD, then this element shall be present. Its contents will indicate the authentication process details. If the recipient has not been authenticated by the REM-MD, then this element shall not be present.
eventTime	М	1	If message (which may be a notification) has been retrieved by the recipient or recipient's delegates from mailbox then this element shall contain the retrieval time. If message (which may be a notification) has not been retrieved by the recipient or recipient's delegates from mailbox then this element shall contain the retrieval expiration time.
replyTo	0	01	
senderDetails	М	1	
recipientsDetails	М	1	
recipientsDelegatesDetails	С	01	If the evidence is generated for delegated entities only, then this element shall appear. If the evidence is generated for recipients only, then this element shall appear.
evidenceRefersToRecipient	С	01	If the evidence only refers to some recipient/delegate then this element shall appear. If the evidence refers to all the recipients/delegates then this element shall not appear.
senderMessageDetails	С	01	If the evidence is not an evidence on a notification, this field shall be present. If the evidence is an evidence on a notification and the issuer of the evidence has access to the details of the sender's message this field should be present. If the issuer does not have access to the details of sender's message this field shall be absent. If present, the requirements for its children fields are specified in clause clause A.1.15.1.

Element/Attribute	Mand. Opt.	Number occurrences	Additional requirements
notificationMessageDetails	С	01	If the evidence is an evidence on a notification, this field shall be present. If the evidence is not an evidence on a notification this field shall be absent. If present, the requirements for its children fields are specified in clause A.1.15.2.
transactionLogInformation	0	01	
extensions	0	01	

A.2.7 Evidence AcceptanceRejectionByRecipient

Element/Attribute	Mand. Opt.	Number occurrences	Additional requirements
Attribute version	M	1	Value: "1" for this version
eventCode	М	1	Value if recipient (or recipient's delegate) has accepted the message: "Acceptance" Value if recipient (or recipient's delegates) has rejected the message: "Rejection".
eventReasons	С	01	If value of eventCode is "Acceptance" then this element shall not appear. If value of eventCode is "Rejection" then one single instance of this element shall appear. The values of their eventReason children shall contain the codes identifying the reason(s) why the message could not be retrieved from the mailbox.
evidenceIdentifier	М	1	Value as computed by the Evidence issuer.
evidenceIssuerPolicyID	0	01	
evidenceIssuerDetails	М	1	
recipientAuthenticationDetails	С	01	If the recipient (or recipient's delegates) has been authenticated by the REM-MD, then this element shall be present. Its contents will indicate the authentication process details. If the recipient has not been authenticated by the REM-MD, then this element shall not be present.
eventTime	М	1	If recipient (or recipient's delegates) has accepted the message this element shall contain the acceptance time. If recipient (or recipient's delegates) has rejected the message this element shall contain the rejection time.
replyTo	0	01	
senderDetails	M	1	
recipientsDetails	М	1	
recipientsDelegatesDetails	С	01	If the evidence is generated for delegated entities only, then this element shall appear. If the evidence is generated for recipients only, then this element shall appear.
evidenceRefersToRecipient	С	01	If the evidence only refers to some recipient/delegate then this element shall appear. If the evidence refers to all the recipients/delegates then this element shall not appear.

Element/Attribute	Mand. Opt.	Number occurrences	Additional requirements
senderMessageDetails	С	01	If the evidence is not an evidence on a notification, this field shall be present. If the evidence is an evidence on a notification and the issuer of the evidence has access to the details of the sender's message this field should be present. If the issuer does not have access to the details of sender's message this field shall be absent. If present, the requirements for its children fields are specified in clause A.1.15.1.
notificationMessageDetails	С	01	If the evidence is an evidence on a notification, this field shall be present. If the evidence is not an evidence on a notification this field shall be absent. If present, the requirements for its children fields are specified in clause A.1.15.2.
transactionLogInformation	0	01	
extensions	0	01	

A.2.8 Evidence RelayToNonREMSystem

Element/Attribute	Mand. Opt.	Number occurrences	Additional requirements
Attribute version	M	1	Value: "1" for this version.
eventCode	0	01	Already identified values for this element: Value if message has been forwarded to regular e-mail: "ForwardedToRegularEMail" Value if message has been received from regular e-mail: "ForwardedToPrintingSystem".
evidenceIdentifier	M	1	Value as computed by the Evidence issuer.
evidenceIssuerPolicyID	0	01	
evidenceIssuerDetails	М	1	
eventTime	М	1	This element shall contain the message forwarding time.
replyTo	0	01	
senderDetails	M	1	
recipientsDetails	M	1	
evidenceRefersToRecipient	С	01	If the evidence only refers to some recipient/delegate then this element shall appear. If the evidence refers to all the recipients/delegates then this element shall not appear.
senderMessageDetails	С	01	If the evidence is not an evidence on a notification, this field shall be present. If the evidence is an evidence on a notification and the issuer of the evidence has access to the details of the sender's message this field should be present. If the issuer does not have access to the details of sender's message this field shall be absent. If present, the requirements for its children fields are specified in clause A.1.15.1.
notificationMessageDetails	С	01	If the evidence is an evidence on a notification, this field shall be present. If the evidence is not an evidence on a notification this field shall be absent. If present, the requirements for its children fields are specified in clause A.1.15.2.
forwardedToExternalSystem	М	1	
transactionLogInformation	0	01	
Extensions	0	01	

A.2.9 Evidence ReceivedFromNonREMSystem

Element/Attribute	Mand. Opt.	Number occurrences	Additional requirements
Attribute version	М	1	Value: "1" for this version.
evidenceIdentifier	М	1	Value as computed by the Evidence issuer.
evidenceIssuerPolicyID	0	01	
evidenceIssuerDetails	М	1	
eventTime	М	1	This element shall contain the message reception time.
replyTo	0	01	
senderDetails	М	1	
recipientsDetails	М	1	

Element/Attribute	Mand. Opt.	Number occurrences	Additional requirements
			If the evidence only refers to some recipient/delegate then this element shall
evidenceRefersToRecipient	С	01	appear. If the evidence refers to all the recipients/delegates then this element shall not appear.
messageDetails	М	1	This field shall be present. The requirements for its children fields are specified in clause A.1.15.1.
transactionLogInformation	0	01	
extensions	0	01	

Annex B (normative): REM-MD Evidence Implementation in xml

This annex defines the syntax for REM-MD Evidence when xml is used.

Clause B.1 defines the general structure for REM-MD Evidence and provides details for their elements.

Clause B.2 specifies the different types of REM-MD Evidence as defined in clause 5.1.

B.1 REM-MD Evidence Structure

The table below shows the namespaces' URIs and prefixes used throughout the present annex.

Namespace's URI	Namespace's prefix
http://uri.etsi.org/02640/v1#	rem
http://www.w3.org/2001/XMLSchema	xs
http://www.w3.org/2000/09/xmldsig#	ds
http://uri.etsi.org/02231/v2#	tsl
http://uri.etsi.org/01903/v1.3.2#	xades
urn:oasis:names:tc:dss:1.0:core:schema	dss

Clause 5.2.1 shows a template for REM-MD Evidence. The present clause defines a xml schema for REM-MD Evidence.

```
<xs:complexType name="REMEvidenceType">
    <xs:sequence>
        <xs:element ref="rem:EventCode" minOccurs="0" />
        <xs:element ref="rem:EventReasons" minOccurs="0"/>
        <xs:element name="EvidenceIdentifier" type="xs:string" />
        <xs:element name="EvidenceIssuerPolicyID" type="xs:anyURI" minOccurs="0"/>
        <xs:element ref="rem:EvidenceIssuerDetails"/>
        <xs:element ref="rem:SenderAuthenticationDetails" minOccurs="0"/>
        <xs:element ref="rem:RecipientAuthenticationDetails" minOccurs="0"/>
        <xs:element name="EventTime" type="xs:dateTime" />
        <xs:element name="SubmissionTime" type="xs:dateTime" minOccurs="0" />
        <xs:element name="ReplyTo" type="xs:string" minOccurs="0" />
        <xs:element ref="rem:SenderDetails" />
        <xs:element ref="rem:RecipientsDetails" />
        <xs:element ref="rem:RecipientsDelegatesDetails" minOccurs="0" />
        <xs:element name="EvidenceRefersToRecipient" type="xs:integer"</pre>
         minOccurs="0" />
        <xs:element ref="rem:SenderMessageDetails" minOccurs="0" />
        <xs:element ref="rem:NotificationMessageDetails" minOccurs="0" />
        <xs:element name="ForwardedToExternalSystem" type="xs:string" minOccurs="0" />
        <xs:element ref="rem:TransactionLogInformation" minOccurs="0"/>
        <xs:element ref="rem:Extensions" minOccurs="0"/>
        <xs:element ref="ds:Signature" minOccurs="0"/>
    <xs:attribute name="version" type="xs:string" use="required"/>
    <xs:attribute name="Id" type="ID" use="optional"/>
</xs:complexType>
```

Attribute version identifies the version of the evidence syntax. Value for the present specification in "1.2.1". has the semantics of data element G04 specified in clause 5.2.2.1.5.

Attribute Id allows the evidence be referenced from XML documents by an URI.

Clauses below further develop the elements of a REM-MD Evidence.

B.1.1 Element < rem: EventCode >

This element has the semantics of G02 data element as specified in clause 5.2.2.1.3. Its content is an URI.

The present document has identified a number of events, whose identifiers are defined below.

- "http:uri.etsi.org/02640/Event#Acceptance": Acceptance of some REM Message by some entity.
- "http:uri.etsi.org/02640/Event#Rejection": Rejection of some REM Message by some entity.
- "http:uri.etsi.org/REM/Event#Delivery": Delivery of some REM Message to some entity.
- "http:uri.etsi.org/REM/Event#DeliveryExpiration": Non delivery of some REM Message to some entity within a certain period of time.
- "http:uri.etsi.org/REM/Event#Download": Download of some REM Message by recipient or recipient's delegate from a REM's REM-MD Repository.
- "http:uri.etsi.org/REM/Event #DownloadExpiration": No download of some REM
 Message by recipient or recipient's delegate from a REM's REM-MD Repository within a certain period of
 time
- "http:uri.etsi.org/REM/Event#Retrieval": Retrieval of some REM Message by recipient from recipient's mailbox.
- "http:uri.etsi.org/REM/Event#NonRetrievalExpiration": Non retrieval of some REM Message by recipient from recipient's mailbox within a certain period of time.
- "http:uri.etsi.org/REM/Event#Rejection": Rejection of download of a message by recipient.
- "http:uri.etsi.org/REM/Event#ForwardedToRegularEMail": Forward of REM Message to a regular e-mail system.
- "http:uri.etsi.org/REM/Event#ForwardedToPrintingSystem": Forward of REM Message to a printing system to be subsequently sent via physical registered mail.
- "http:uri.etsi.org/REM/Event#ReceivedFromRegularEMail": Reception of a message from a regular e-mail system.

B.1.2 Element < rem: EventReasons >

This element has the semantics of G03 data element as specified in clause 5.2.2.1.4. Below follows the xml schema for this element.

Element < rem: EventReasons > contains a list of < rem: EventReason > elements.

<rem:EventReason>'s <rem:Code> child contains the reason code as an URI. Annex D of the present document
shows the codes for the reasons identified by the present document.

<rem:EventReason>'s <rem:Details> optional child contains a string with additional details.

B.1.3 Element < Evidence Issuer Policy ID>

This element has the semantics of R01 data element as specified in clause 5.2.2.2.1.

Below follows the xml schema for this element.

The content of this element is a sequence of URIs each one identifying one of the applicable policies. Should one of these policies be identified by an OID, the content of this element **shall** be an URN generated as specified in RFC 3061 [13].

B.1.4 Element < Evidence Identifier >

This element has the semantics of G00 data element as specified in clause 5.2.2.1.1. It contains a unique identifier of the REM-MD Evidence for the REM-MD Evidence Issuer.

All the REM-MD Evidence generated by a certain REM-MD Evidence Issuer **shall** have different identifiers. The present document does not specify any further restriction on the values of this element.

B.1.5 Element < rem: Evidence Issuer Details >

This element has the semantics of R02 data element as specified in clause 5.2.2.2.2.

Below follows the xml schema for this element.

```
<xs:element name="EvidenceIssuerDetails" type="rem:EntityDetailsType"/>
<xs:complexType name="EntityDetailsType">
   <xs:sequence>
        <xs:element ref="rem:NamesPostalAddresses" minOccurs="0" />
        <xs:element ref="tsl:ElectronicAddress" minOccurs="0"</pre>
        <xs:element ref="rem:CertificateDetails" minOccurs="0"/>
   </xs:sequence>
</xs:complexType>
<xs:element name="NamesPostalAddresses" type="rem:NamesPostalAddressListType"/>
<xs:complexType name="NamesPostalAddressListType">
   <xs:sequence>
        <xs:element ref="rem:NamePostalAddress" maxOccurs="unbounded"/>
   </xs:sequence>
</xs:complexType>
<xs:element name="NamePostalAddress" type="rem:NamePostalAddressType"/>
<xs:complexType name="NamePostalAddressType">
   <xs:sequence>
        <xs:element ref="rem:EntityName" minOccurs="0"/>
        <xs:element ref="rem:PostalAddress" minOccurs="0"/>
   </xs:sequence>
</xs:complexType
<xs:element name="EntityName" type="rem:EntityNameType"/>
<xs:complexType name="EntityNameType">
       <xs:element name="Name" type="xs:string" maxOccurs="unbounded"/>
   </xs:sequence>
   <xs:attribute ref="xml:lang" use="optional"/>
</xs:complexType>
<xs:element name="PostalAddress" type="rem:PostalAddressType"/>
<xs:complexType name="PostalAddressType">
```

```
<xs:sequence>
        <xs:element name="StreetAddress" type="tsl:NonEmptyString" maxOccurs="unbounded"/>
        <xs:element name="Locality" type="tsl:NonEmptyString"/>
        <xs:element name="StateOrProvince" type="tsl:NonEmptyString" minOccurs="0"/>
        <xs:element name="PostalCode" type="tsl:NonEmptyString"/>
<xs:element name="CountryName" type="tsl:NonEmptyString"/>
    </xs:sequence>
    <xs:attribute ref="xml:lang" use="optional"/>
</xs:complexType>
<xs:element name="CertificateDetails" type="rem:CertificateDetailsType"/>
<xs:complexType name="CertificateDetailsType">
    <xs:choice>
        <xs:element name="X509Certificate" type="xs:base64Binary"/>
        <xs:element name="CertID" type="xades:CertIDType"/>
        <xs:element ref="rem:CertIDAndSignature"/>
    </xs:choice>
</xs:complexType>
<xs:element name="CertIDAndSignature" type="rem:CertIDAndSignatureType" />
<xs:complexType name="CertIDAndSignatureType">
   <xs:sequence>
        <xs:element name="IssuerSerial" type="ds:X509IssuerSerialType"/>
        <xs:element name="tbsCertificateDigestDetails" type="xades:DigestAlgAndValueType"/>
        <xs:element ref="rem:CertSignatureDetails"/>
    </xs:sequence>
</xs:complexType>
<xs:element name="CertSignatureDetails" type=="rem:CertSignatureDetailsType" />
<xs:complexType name="CertSignatureDetailsType">
   <xs:sequence>
        <xs:element ref="ds:SignatureMethod"/>
        <xs:element ref="ds:SignatureValue"/>
    </xs:sequence>
</xs:complexType>
```

When present, optional <NamesPostalAddresses> element contains a list of <NamePostalAddresse> elements. Each <NamePostalAddresse> may contain the entity's name (<EntityName> element) and/or the postal address (<PostalAddress> element) in a specific language, which is indicated by their optional lang attributes. <EntityName> allows for more than one string for the name. <PostalAddress> allows for more than one string for indicating details of the street.

When present, optional <tsl:ElectronicAddress> element contains the entity's electronic address (for instance an e-mail address, although not necessarily).

When present, optional <CertificateDetails> element contains the entity's certificate details. These **may** be one of the following:

- Entity's X509 certificate itself within element <rem: X509Certificate>.
- Entity's X509 certificate identifier within element <rem: CertID>. This is an instance of xades: CertIDType. See TS 101 903 [4] for more details.
- Entity's X509 certificate identifier with signature value incorporated within <rem:CertIDAndSignature>. Its contents are as indicated below:
 - <rem: IssuerSerial > is an instance of <ds: X509IssuerSerial > containing the certificate's issuer's name and the serial number. See XML Sig for more details.
 - <rem:tbsCertificateDigestDetails> contains the digest algorithm and digest value of the to-be-signed field of the user's certificate.
 - <rem: CertSignatureDetails > contains the signature algorithm and the signature value of the user's certificate.

B.1.6 Element < rem: Sender Authentication Details >

This element has the semantics of I04 data element as specified in clause 5.2.2.3.5. This element, if present indicates the method used by sender's REM-MD for authenticating the sender.

Below follows the xml schema for this element.

Element < rem: AuthenticationTime > indicates the time when the sender was authenticated.

Element <rem: AuthenticationMethod> indicates the method used for authenticating the sender. The following methods and identifiers have already been identified:

- "http:uri.etsi.org/REM/AuthMethod#Basic": Basic: Using basic mechanisms such as passwords for use of signature.
- "http:uri.etsi.org/REM/AuthMethod#Enhanced". Enhanced: Using enhanced authentication such two factor mechanisms linked to a one time password.
- "http:uri.etsi.org/REM/AuthMethod#Strong". Strong authentication using client certificate via mutual SSL.
- "http:uri.etsi.org/REM/AuthMethod#AdES". AdES: Using advanced electronic signatures.
- "http:uri.etsi.org/REM/AuthMethod#AdES-Plus". AdES-Plus: Using advanced electronic signatures with Secure Signature Creation Devices (as defined in Directive 1999/93/EC [1]) or equivalent secure cryptographic device.
- "http:uri.etsi.org/REM/AuthMethod#QES". QES: Using advanced electronic signatures with Secure Signature Creation Devices and Qualified Certificates (as defined in Directive 1999/93/EC [1]).

- When the sender's signature is a CMS or PKCS#7 signature, the child of this element will be a <dss:Base64Signature> encapsulating its BER-encoded value.
- Should the sender's signature be a XML signature, the child of this element would be a <ds:Signature> element.
- This element **shall** not have any child different to the ones mentioned in this bulleted list.

B.1.7 Element <rem:RecipientAuthenticationDetails>

This element has the semantics of I05 data element as specified in clause 5.2.2.3.6. This element, if present indicates the method used by recipient's REM-MD for authenticating the recipient.

Below follows the xml schema for this element.

```
<xs:element name="RecipientAuthenticationDetails" type="rem:AuthenticationDetailsType />
```

B.1.8 Element < rem: Event Time >

This field has the semantics of G05 data element as specified in clause 5.2.2.1.6.

B.1.9 Element < rem: Submission Time >

This field has the semantics of M03 data element as specified in clause 5.2.2.4.4.

B.1.10 Element < rem: ReplyTo>

This element has the semantics of M01 data element as specified in clause 5.2.2.4.2.

B.1.11 Element < rem: Sender Details >

This element has the semantics of I00 data element as specified in clause 5.2.2.3.1.

Below follows the xml schema for this element:

```
<xs:element name="SenderDetails" type="rem:EntityDetailsType" />
```

B.1.12 Element < rem: Recipients Details >

This element has the semantics of I01 data element as specified in clause 5.2.2.3.2.

Below follows the xml schema for this element:

Each <EntityDetails > element contains the details of one of the recipients of the message.

B.1.13 Element <rem:RecipientsDelegatesDetails>

This element has the semantics of IO2 data element as specified in clause 5.2.2.3.3.

Below follows the xml schema for this element:

```
<xs:element name="RecipientsDelegatesDetails" type="rem:RecipientsDelegatesType" />
<xs:complexType name="RecipientsDelegatesType">
   <xs:sequence maxOccurs="unbounded">
       <xs:element ref="rem:Delegate"/>
   </xs:sequence>
</xs:complexType>
<xs:element name="Delegate" type="rem:RecipientsDelegateType" />
<xs:complexType name="RecipientsDelegateType">
   <xs:sequence>
       <xs:element name="DelegateDetails" type="rem:UserDetailsType"/>
        <xs:element name="DelegatingRecipients" type="rem:ListOfIntegers" minOccurs="0"/>
   </xs:sequence>
</xs:complexType>
<xs:simpleType name="ListOfIntegers">
   <xs:list itemType="xs:integer"/>
</xs:simpleType>
```

<rem:Delegate>'s <rem:DelegateDetails> element contains the details of the delegate in question.

<rem:Delegate>'s <rem:DelegatingRecipients> element contains a list of integers that identify the
recipients that have delegated in this entity. First Recipient in <rem:SendersDetails> is assigned number 1. If
this element is absent, then the delegate will act as delegated of all the recipients.

B.1.14 Element < Evidence Refers To Recipient >

This element has the semantics of IO3 data element as specified in clause 5.2.2.3.4. Its value references one of the recipients in recipients element. First recipient in the list of recipients is assigned number 1.

B.1.15 Elements <rem:senderMessageDetails> and <rem:notificationMessageDetails>

Elements <rem: senderMessageDetails > and <rem: notificationMessageDetails > are instances of MessageDetails type, whose xml schema is shown below:

Optional attribute isNotification indicates whether the details corresponds to notification (a message containing a pointer to the sender's message) or not. Absence of this attribute means that the message is not a notification.

If present, optional <rem: MessageSubject > element contains the value of the Subject field of the message.

If present, optional <rem: UAMessageIdentifier> element contains an identifier as computed by the user's UA.

Element <rem: MessageIdentifierByREMMD> contains an identifier computed by a REM-MD. This identifier shall be unique for this REM-MD.

Finally, <ds:DigestMethod> and <ds:DigestValue> optional elements contain, when they are present, the message's digest algorithm identifier and the digest value computed on the sender's message respectively.

B.1.15.1 Element < rem: sender Message Details >

Element <rem: senderMessageDetails> has the semantics of M00 data element as specified in clause 5.2.2.4.1 when it contains details of the sender's message. As it has been said before this field is an instance of MessageDetails type. Below follows its XML schema definition:

```
<xs:element name="SenderMessageDetails" type="rem:MessageDetailsType"/>
```

Evidence not reporting events on notifications shall contain the <rem:senderMessageDetails> element.

When this element is present in an evidence, the following requirements apply to their children and attributes:

- Attribute IsNotification **may** be present (in which case its value **shall** be "false") or not (as absence of this attribute means that the details do not correspond to a notification).
- Element <rem: MessageSubject > shall be present.
- Element <rem: UAMessageIdentifier> may be present.
- Element <rem: MessageIdentifierByREMMD> shall be present.

• Elements <ds:DigestMethod> and <ds:DigestValue> shall be present.

B.1.15.2 Element <rem:notificationMessageDetails>

Element <rem:notificationMessageDetails> has the semantics of M00 data element as specified in clause 5.2.2.4.1 when it contains the details of a notification (a message containing a pointer to the sender's message). This field is an instance of MessageDetails type. Below follows its XML schema definition:

```
<xs:element name="NotificationMessageDetails" type="rem:MessageDetailsType"/>
```

Evidence reporting events on notifications **shall** contain the <rem:notificationMessageDetails> element. In addition, if evidence issuers have access to the sender's message details, then these evidence **should** also contain the <rem:senderMessageDetails> element.

When this element is present in an evidence, the following requirements apply to their children and attributes:

- Attribute IsNotification **shall** be present and its value **shall** be "true".
- Element <rem: MessageSubject > shall be absent.
- Element <rem: UAMessageIdentifier> shall be absent.
- Element <rem:MessageIdentifierByREMMD> shall be present.
- Elements <ds:DigestMethod> and <ds:DigestValue> shall be present.

B.1.16 Element < rem: Forwarded To External System >

This element the semantics of M04 data element as specified in clause 5.2.2.4.5.

B.1.17 Element <rem:TransactionLogInformation>

This element has the semantics of G06 data element as specified in clause 5.2.2.2.3. This element is a placeholder that issuers of evidence may use for including pieces of the log file content within them.

Below follows the xml schema for this element.

Element < rem: TransactionLogInformation > contains a sequence of < rem: TransactionLog > elements, each one containing an instance of log information.

The present document does not mandate any particular format for the content of <rem: TransactionLog> elements.

B.1.18 Element < rem: Extensions >

This element has the semantics of Enn data element. This element is a placeholder for further standardized or private extensions.

Below follows the xml schema for this element.

This element contains a list of extensions.

Each extension in an evidence is designated as either critical or non-critical by the isCritical boolean attribute. If this attribute is absent, then the extension is designated as non critical.

An extension using system **shall** reject the evidence if it encounters a critical extension it does not recognize. A non-critical extension **may** be ignored if it is not recognized.

B.1.19 Element <ds:Signature>

This element has the semantics of R03 data element as specified in clause 5.2.2.2.3. Should this element be present, it will contain the enveloped signature of the Evidence, profiled as indicated in clause 6.

B.2 REM-MD Evidence

This clause defines formats for different types of Evidence, which are listed in the xml schema below.

```
<xs:element name="SubmissionAcceptanceRejection" type="rem:REMEvidenceType" />
<xs:element name="RelayREMMDAcceptanceRejection" type="rem:REMEvidenceType" />
<xs:element name="RelayREMMDFailure" type="rem:REMEvidenceType" />
<xs:element name="DeliveryNonDeliveryToRecipient" type="rem:REMEvidenceType"/>
<xs:element name="DownloadNonDownloadByRecipient" type="rem:REMEvidenceType"/>
<xs:element name="RetrievalNonRetrievalByRecipient" type="rem:REMEvidenceType"/>
<xs:element name="AcceptanceRejectionByRecipient" type="rem:REMEvidenceType"/>
<xs:element name="RelayToNonREMSystem" type="rem:REMEvidenceType"/>
<xs:element name="ReceivedFromNonREMSystem" type="rem:REMEvidenceType"/>
```

Each clause below specifies one Evidence type by profiling the contents of the REMEvidenceType shown above.

Constraints are expressed in tables organized as follows:

- Column **Element/Attribute** identifies the profiled element or attribute. Should an evidence could carry more than one instance of the same element, then the usual array syntax of an integer index within square brackets is used for enumerating the different instances. Array index numbering starts at 1.
- Column **Mandatory/Optional** specifies requirements on the element/attribute. The following codes **may** appear:
 - M: This means that the element/attribute is mandatory.
 - O: This means that presence or absence of the element/attribute is optional.
 - C: This means that the presence of the element/attribute depends on certain conditions that are further developed in column **Additional Profile Properties**.
- Column **Nbr. Occurrences** identifies the number of occurrences of the element.

• Column **Additional Profile Properties** specifies additional requirements on the element/attribute: values, conditions, etc. Terms **shall**, **may** and **should** used in these cells have the meaning as specified in TS 102 904 [16].

B.2.1 Evidence <SubmissionAcceptanceRejection>

Element/Attribute	Mand. Opt.	Number occurrences	Additional requirements
Attribute version	M	1	Value: "2" for this version
rem:EventCode	М	1	Value if acceptance: "Acceptance" Value if rejection: "Rejection".
rem:EventReasons	С	01	If value of rem: EventCode is "Acceptance" then this element shall not appear. If value of rem: EventCode is "Rejection" then one single instance of this element shall appear. The values of their rem: EventReason children shall contain the codes identifying the reason(s) why the REM-MD rejected the message submitted by the sender.
rem:EvidenceIssuerPolicyID	0	01	
rem:EvidenceIdentifier	М	1	Value as computed by the Evidence issuer.
rem:EvidenceIssuerDetails	М	1	
rem:SenderAuthenticationDetails	С	01	If the sender has been authenticated by the REM-MD, then this element shall be present. Its contents will indicate the authentication process details. If the sender has not been authenticated by the REM-MD, then this element shall not be present.
rem:EventTime	М	1	
rem:SubmissionTime	М	1	
replyTo	0	01	
rem:SenderDetails	М	1	
rem:RecipientsDetails	M	1	
rem:RecipientsDelegatesDetails	С	01	If the evidence is generated for delegated entities only, then this element shall appear. If the evidence is generated for recipients only, then this element shall not appear.
rem:SenderMessageDetails	М	1	This element shall be present. The requirements for its attributes and children elements are specified in clause B.1.15.1.
rem:TransactionLogInformation	0	01	
rem:Extensions	0	01	
ds:Signature	С	01	

B.2.2 Evidence <RelayREMMDAcceptanceRejection>

Element/Attribute	Mand. Opt.	Number occurrences	Additional requirements
Attribute version	Орг. М		Value: "2" for this version.
Attribute version	IVI	1	
			Value if acceptance by receiving
rem: EventCode	M	1	REM-MD: "Acceptance"
			Value if rejection by receiving REM-MD: "Rejection"
			If value of rem: EventCode is
			"Acceptance" then this element shall
			not appear.
			If value of rem: EventCode is
			"Rejection" then one single instance of
rem: EventReasons	С	01	this element shall appear. The values of
			their rem: EventReason children shall
			contain the codes identifying the reason(s)
			why the REM-MD rejected the message to
			be relayed.
rem:EvidenceIdentifier	М	1	Value as computed by the Evidence issuer.
rem:EvidenceIssuerPolicyID	0	01	value de compared by the Evidence recueiv
rem:EvidenceIssuerDetails	M	1	
			If recipient's REM-MD has accepted the
			message this element shall indicate when
rem:EventTime	М	1	the acceptance occurred.
	141		If recipient's REM-MD has rejected the
			message this element shall indicate when
		0.4	the rejection occurred.
replyTo rem:SenderDetails	O M	01	
rem:RecipientsDetails	M	1	
I cm. Recipients Betails	IVI		If the evidence is generated for delegated
			entities only, then this element shall
rem:RecipientsDelegatesDetails	С	01	appear.
			If the evidence is generated for recipients
			only, then this element shall not appear.
			If the evidence only refers to some
			recipient/delegate then this element shall
rem:EvidenceRefersToRecipient	С	01	appear.
			If the evidence refers to all the recipients/delegates then this element
			shall not appear.
			If the evidence is not an evidence on a
			notification, this element shall be present.
			If the evidence is an evidence on a
			notification and the issuer of the evidence
			has access to the details of the sender's
rem:SenderMessageDetails	С	01	message this element should be present.
lem. bendernessagebetaris	O	01	If the issuer does not have access to the
			details of sender's message this element
			shall be absent.
			If present, the requirements for its children
			elements and attributes are specified in clause B.1.15.1.
			If the evidence is an evidence on a
			notification, this element shall be present.
			If the evidence is not an evidence on a
rem:NotificationMessageDetails	С	01	notification this element shall be absent.
			If present, the requirements for its
			attributes and children elements are
rem:TransactionLogInformation	0	01	specified in clause B.1.15.2.
rem: Extensions	0	01	
ds:Signature	C	01	
			i.

B.2.3 Evidence < Relay REMMDF ailure >

Element/Attribute	Mand. Opt.	Number occurrences	Additional requirements
Attribute version	M	1	Value: "2" for this version.
rem:EventCode	М	1	For this evidence the value of this code is always: "DeliveryExpiration"
rem:EventReasons	М	1	The values of their rem: EventReason children shall contain the codes identifying the reason(s) why the sending REM-MD could not delivery the message to the receiving REM-MD.
rem:EvidenceIdentifier	М	1	Value as computed by the Evidence issuer.
rem:EvidenceIssuerPolicyID	0	01	
rem:EvidenceIssuerDetails	M	1	
rem:EventTime	М	1	This element will contain the message delivery expiration time.
replyTo	0	01	
rem:SenderDetails	М	1	
rem:RecipientsDetails	M	1	
rem:RecipientsDelegatesDetails	С	01	If the evidence is generated for delegated entities only, then this element shall appear. If the evidence is generated for recipients only, then this element shall appear.
rem:EvidenceRefersToRecipient	С	01	If the evidence only refers to some recipient/delegate then this element shall appear. If the evidence refers to all the recipients/delegates then this element shall not appear.
rem:SenderMessageDetails	С	01	If the evidence is not an evidence on a notification, this element shall be present. If the evidence is an evidence on a notification and the issuer of the evidence has access to the details of the sender's message this element should be present. If the issuer does not have access to the details of sender's message this element shall be absent. If present, the requirements for its children elements and attributes are specified in clause B.1.15.1.
rem:NotificationMessageDetails	С	01	If the evidence is an evidence on a notification, this element shall be present. If the evidence is not an evidence on a notification this element shall be absent. If present, the requirements for its attributes and children elements are specified in clause B.1.15.2.
rem:TransactionLogInformation	0	01	
rem:Extensions	0	01	
ds:Signature	С	01	

B.2.4 Evidence < Delivery Non Delivery To Recipient >

Element/Attribute	Mand. Opt.	Number occurrences	Additional requirements
Attribute version	M	1	Value: "1" for this version.
rem:EventCode	М	1	Value if message (which may be a notification) has been delivered to recipient or recipient's delegates: "Delivery" Value if message (which may be a notification) has not been delivered to recipient or recipient's delegates: "DeliveryExpiration"
rem:EventReasons	С	01	If value of rem: EventCode is "Delivery" then this element shall not appear. If value of rem: EventCode is "DeliveryExpiration" then one single instance of this element shall appear. The values of their rem: EventReason children shall contain the codes identifying the reason(s) why the message could not be delivered to the recipient or the recipient's delegates.
rem:EvidenceIdentifier	M	1	Value as computed by the Evidence issuer.
rem:EvidenceIssuerPolicyID	0	01	
rem:EvidenceIssuerDetails	M	1	
rem:RecipientAuthenticationDetails	С	01	If the recipient has been authenticated by the REM-MD, then this element shall be present. Its contents will indicate the authentication process details. If the recipient has not been authenticated by the REM-MD, then this element shall not be present.
rem:EventTime	М	1	If message (which may be a notification) has been delivered to recipient or recipient's delegates then this element will contain the delivery time. If message (which may be a notification) has not been delivered to recipient or recipient's delegates before the arrival of the delivery expiration time, then this element will contain the delivery expiration time.
replyTo	0	01	
rem:SenderDetails	M	1	
rem:RecipientsDetails	M	1	
rem:RecipientsDelegatesDetails	С	01	If the evidence is generated for delegated entities only, then this element shall appear. If the evidence is generated for recipients only, then this element shall appear.
rem:EvidenceRefersToRecipient	С	01	If the evidence only refers to some recipient/delegate then this element shall appear. If the evidence refers to all the recipients/delegates then this element shall not appear.

Element/Attribute	Mand. Opt.	Number occurrences	Additional requirements
rem:SenderMessageDetails	С	01	If the evidence is not an evidence on a notification, this element shall be present. If the evidence is an evidence on a notification and the issuer of the evidence has access to the details of the sender's message this element should be present. If the issuer does not have access to the details of sender's message this element shall be absent. If present, the requirements for its children elements and attributes are specified in clause B.1.15.1.
rem:NotificationMessageDetails	С	01	If the evidence is an evidence on a notification, this element shall be present. If the evidence is not an evidence on a notification this element shall be absent. If present, the requirements for its attributes and children elements are specified in clause B.1.15.2.
rem:TransactionLogInformation	0	01	
rem:Extensions	0	01	
ds:Signature	С	01	

B.2.5 Evidence < DownLoadNonDownloadByRecipient>

Element/Attribute	Mand. Opt.	Number occurrences	Additional requirements
Attribute version	М	1	Value: "1" for this version.
rem:EventCode	М	1	Value if message has been downloaded by the recipient (or recipient's delegates) from a REM-MD's REM-MD Repository: "Download" Value if message has not been downloaded by the recipient or recipient's delegates before a certain giving time: "DownloadExpiration".
rem:EventReasons	С	01	If value of rem: EventCode is "Download" then this element shall not appear. If value of rem: EventCode is "DownloadExpiration" then one single instance of this element shall appear. The values of their rem: EventReason children shall contain the codes identifying the reason(s) why the message could not be downloaded by the recipient or the recipient's delegates.
rem:EvidenceIdentifier	М	1	Value as computed by the Evidence issuer.
rem:EvidenceIssuerPolicyID	0	01	
rem:EvidenceIssuerDetails	М	1	
rem:RecipientAuthentionDetails	С	01	If the recipient (or recipient's delegates) has been authenticated by the REM-MD, then this element shall be present. Its contents will indicate the authentication process details. If the recipient has not been authenticated by the REM-MD, then this element shall not be present.

Element/Attribute	Mand. Opt.	Number occurrences	Additional requirements
rem:EventTime	М	1	If message (which may be a notification) has been downloaded by the recipient or recipient's delegates then this element will contain the download time. If message (which may be a notification) has not been downloaded by the recipient or recipient's delegates before the arrival of the download expiration time, then this element will contain the download expiration time.
replyTo	0	01	
rem:SenderDetails	М	1	
rem:RecipientsDetails	M	1	
rem:RecipientsDelegatesDetails	С	01	If the evidence is generated for delegated entities only, then this element shall appear. If the evidence is generated for recipients only, then this element shall appear.
rem:EvidenceRefersToRecipient	С	01	If the evidence only refers to some recipient/delegate then this element shall appear. If the evidence refers to all the recipients/delegates then this element shall not appear.
rem:SenderMessageDetails	M	1	This element shall be present. The requirements for its attributes and children elements are specified in clause B.1.15.1.
rem:TransactionLogInformation	0	01	
rem:Extensions	0	01	
Ds:Signature	C	01	

B.2.6 Evidence <RetrievalNonRetrievalByRecipient>

Element/Attribute	Mand. Opt.	Number occurrence s	Additional requirements
Attribute version	М	1	Value: "1" for this version.
rem:EventCode	М	1	Value if message has been retrieved from mailbox: "Retrieval" Value if message has not been retrieved from mailbox before a giving time: "RetrievalExpiration".
rem:EventReasons	С	01	If value of rem: EventCode is "Retrieval" then this element shall not appear. If value of rem: EventCode is "RetrievalExpiration" then one single instance of this element shall appear. The values of their rem: EventReason children shall contain the codes identifying the reason(s) why the message could not be retrieved from the mailbox.
rem:EvidenceIdentifier	М	1	Value as computed by the Evidence issuer.
rem:EvidenceIssuerPolicyID	0	01	
rem:EvidenceIssuerDetails	M	1	
rem:RecipientAuthenticationDetails	С	01	If the recipient (or recipient's delegates) has been authenticated by the REM-MD, then this element shall be present. Its contents will indicate the authentication process details. If the recipient has not been authenticated by the REM-MD, then this element shall not be present.
rem:EventTime	М	1	If message (which may be a notification) has been retrieved by the recipient or recipient's delegates from mailbox then this element shall contain the retrieval time. If message (which may be a notification) has not been retrieved by the recipient or recipient's delegates from mailbox then this element shall contain the retrieval expiration time.
replyTo	0	01	
rem:SenderDetails	M	1	
rem:RecipientsDetails	M	1	
rem:RecipientsDelegatesDetails	С	01	If the evidence is generated for delegated entities only, then this element shall appear. If the evidence is generated for recipients only, then this element shall appear.
rem:EvidenceRefersToRecipient	С	01	If the evidence only refers to some recipient/delegate then this element shall appear. If the evidence refers to all the recipients/delegates then this element shall not appear.

Element/Attribute	Mand. Opt.	Number occurrence s	Additional requirements
rem:SenderMessageDetails	С	01	If the evidence is not an evidence on a notification, this element shall be present. If the evidence is an evidence on a notification and the issuer of the evidence has access to the details of the sender's message this element should be present. If the issuer does not have access to the details of sender's message this element shall be absent. If present, the requirements for its children elements and attributes are specified in clause B.1.15.1.
rem:NotificationMessageDetails	С	01	If the evidence is an evidence on a notification, this element shall be present. If the evidence is not an evidence on a notification this element shall be absent. If present, the requirements for its attributes and children elements are specified in clause B.1.15.2.
rem:TransactionLogInformation	0	01	
rem:Extensions	0	01	
ds:Signature	С	01	

B.2.7 Evidence <AcceptanceRejectionByRecipient>

The table below shows the contents of this element.

Element/Attribute		Number occurrenc es	Additional requirements	
Attribute version	M	1	Value: "1" for this version.	
rem:EventCode	M	1	Value if recipient (or recipient's delegate) has accepted the message: "Acceptance" Value if recipient (or recipient's delegates) has rejected the message: "Rejection".	
rem:EventReasons	С	01	If value of rem: EventCode is "Acceptance" then this element shall not appear. If value of rem: EventCode is "Rejection" then one single instance of this element shall appear. The values of their rem: EventReason children shall contain the codes identifying the reason(s) why the message could not be retrieved from the mailbox.	
rem:EvidenceIdentifier		1	Value as computed by the Evidence issuer.	
rem:EvidenceIssuerPolicyID	0	01		
rem:EvidenceIssuerDetails	M	1		
rem:RecipientAuthenticationDetails	С	01	If the recipient (or recipient's delegates) has been authenticated by the REM-MD, then this element shall be present. Its contents will indicate the authentication process details. If the recipient has not been authenticated by the REM-MD, then this element shall not be present.	

Element/Attribute	Mand. Opt.	Number occurrenc es	Additional requirements
rem:EventTime	М	1	If recipient (or recipient's delegates) has accepted the message this element shall contain the acceptance time. If recipient (or recipient's delegates) has rejected the message this element shall contain the rejection time.
replyTo	0	01	
rem:SenderDetails	М	1	
rem:RecipientsDetails	М	1	
rem:RecipientsDelegatesDetails	С	01	If the evidence is generated for delegated entities only, then this element shall appear. If the evidence is generated for recipients only, then this element shall appear.
rem:EvidenceRefersToRecipient	С	01	If the evidence only refers to some recipient/delegate then this element shall appear. If the evidence refers to all the recipients/delegates then this element shall not appear.
rem:senderMessageDetails	С	01	If the evidence is not an evidence on a notification, this element shall be present. If the evidence is an evidence on a notification and the issuer of the evidence has access to the details of the sender's message this element should be present. If the issuer does not have access to the details of sender's message this element shall be absent. If present, the requirements for its children elements and attributes are specified in clause B.1.15.1.
rem:notificationMessageDetails	С	01	If the evidence is an evidence on a notification, this element shall be present. If the evidence is not an evidence on a notification this element shall be absent. If present, the requirements for its attributes and children elements are specified in clause B.1.15.2.
rem:TransactionLogInformation	0	01	
rem:Extensions	0	01	
ds:Signature	С	01	

B.2.8 Evidence <RelayToNonREMSystem>

The table below shows the contents of this element.

Element/Attribute	Mand. Opt.	Number occurrences	Additional requirements
Attribute version	M	1	Value: "1" for this version.
rem:EventCode	0	01	Already identified values for this element: Value if message has been forwarded to regular e-mail: "ForwardedToRegularEMail" Value if message has been received from regular e-mail: "ForwardedToPrintingSystem".
rem:EvidenceIdentifier	M	1	Value as computed by the Evidence issuer.
rem:EvidenceIssuerPolicyID	0	01	
rem:EvidenceIssuerDetails	M	1	
rem:EventTime	М	1	This element shall contain the message forwarding time.

Element/Attribute	Mand. Opt.	Number occurrences	Additional requirements
replyTo	0	01	
rem:SenderDetails	М	1	
rem:RecipientsDetails	М	1	
rem:EvidenceRefersToRecipient	С	01	If the evidence only refers to some recipient/delegate then this element shall appear. If the evidence refers to all the recipients/delegates then this element shall not appear.
rem:SenderMessageDetails	С	01	If the evidence is not an evidence on a notification, this element shall be present. If the evidence is an evidence on a notification and the issuer of the evidence has access to the details of the sender's message this element should be present. If the issuer does not have access to the details of sender's message this element shall be absent. If present, the requirements for its children elements and attributes are specified in clause B.1.15.1.
rem:NotificationMessageDetails	С	01	If the evidence is an evidence on a notification, this element shall be present. If the evidence is not an evidence on a notification this element shall be absent. If present, the requirements for its attributes and children elements are specified in clause B.1.15.2.
rem:ForwardedToExternalSystem	М	1	
rem:TransactionLogInformation	0	01	
rem:Extensions	0	01	
ds:Signature	С	01	

B.2.9 Evidence <ReceivedFromNonREMSystem>

The table below shows the contents of this element.

Element/Attribute	Mand. Opt.	Number occurrences	Additional requirements
Attribute version	М	1	Value: "1" for this version.
rem:EvidenceIdentifier	М	1	Value as computed by the Evidence issuer.
rem:EvidenceIssuerPolicyID	0	01	
rem:EvidenceIssuerDetails	М	1	
rem:EventTime	М	1	This element shall contain the message reception time.
replyTo	0	01	
rem:SenderDetails	М	1	
rem:RecipientsDetails	М	1	
rem:EvidenceRefersToRecipient	С	01	If the evidence only refers to some recipient/delegate then this element shall appear. If the evidence refers to all the recipients/delegates then this element shall not appear.
rem:SenderMessageDetails	М	1	This element shall be present. The requirements for its attributes and children elements are specified in clause B.1.15.1.
rem:TransactionLogInformation	0	01	
rem:Extensions	0	01	
ds:Signature	С	01	

Annex C (normative): REM-MD Evidence Implementation in PDF

This annex specifies mechanisms for generating human readable REM-MD Evidence based in PDF documents.

For generating REM-MD Evidence in PDF the following process is recommended:

- 1) Generate the REM-MD Evidence using the XML syntax as indicated in annex B.
- 2) Generate an XFA file where the XML data object is the XML-encoded REM-MD Evidence generated in step 1.
- 3) Generate a PDF/A-1 file from the XFA generated in step 2. This format is suitable for long term preservation of the information.
- 4) Should the REM-MD Evidence be signed, sign the PDF/A-1 file generated in step 3 using PDF signatures as specified in clause 6.3.3

NOTE: The XFA forms architecture may be used to create PDF documents mapping the XML data to PDF form fields. It is recommended that the XFA template maps the XML data element names directly to form fields with equivalent names and that PDF includes text associated with the form fields describing the meaning of each field in an appropriate language.

Annex D (normative): Event reason identifiers and codes

Element <rem: EventReason> in XML evidence and field eventReason in ASN.1 identify the event reason. In XML evidence the content of the element is an URI. In ASN.1 evidence the field is an integer.

The table below lists all the event reasons identified in the present document, and shows the correspondence between the URI and the integer values.

Identifier as URI	Ident. as integer
http:uri.etsi.org/REM/EventReason#InvalidMessageFormat	1
http:uri.etsi.org/REM/EventReason#MalwareFound	2
http:uri.etsi.org/REM/EventReason#InvalidUserSignature	3
http:uri.etsi.org/REM/EventReason#UserCertExpiredOrRevoked	4
http:uri.etsi.org/REM/EventReason#PolicyViolation	5
http:uri.etsi.org/REM/EventReason#R_REMMD_Malfunction	6
http:uri.etsi.org/REM/EventReason#R_REMMD_NotIdenified	7
http:uri.etsi.org/REM/EventReason#R_REMMD_Unreachable	8
http:uri.etsi.org/REM/EventReason#S_REMMD_ReceivedNoDeliveryInfoFromR_REMMD	9
http:uri.etsi.org/REM/EventReason#UnknownRecipient	10
http:uri.etsi.org/REM/EventReason#MailboxFull	11
http:uri.etsi.org/REM/EventReason#TechnicalMalfunction	12
http:uri.etsi.org/REM/EventReason#AttachementFormatNotAccepted	13
http:uri.etsi.org/REM/EventReason#RecipientRejection	14
http:uri.etsi.org/REM/EventReason#RetentionPeriodExpired	15
http:uri.etsi.org/REM/EventReason#RegularEmailUnreachable	16
http:uri.etsi.org/REM/EventReason#RegularEmailNonOperational	17
http:uri.etsi.org/REM/EventReason#RegularEmailRejection	18
http:uri.etsi.org/REM/EventReason#PrintingSystemUnreachable	19
http:uri.etsi.org/REM/EventReason#PrintingSystemNonOperational	20
http:uri.etsi.org/REM/EventReason#PrintingBufferFull	21
http:uri.etsi.org/REM/EventReason#Other	22

Annex E (normative): ASN.1 module for Evidence encoded in ASN.1

```
ETSI-REM-v1-88syntax { itu-t(0) identified-organization(4) etsi(0)
  tsl-specification (1234) id-mod(0) v1-88syntax (1) }
DEFINITIONS EXPLICIT TAGS ::=
-- EXPORTS All
IMPORTS
   - Internet X.509 Public Key Infrastructure - Certificate and CRL Profile: RFC 5280
  Extensions
    FROM PKIX1Explicit88 { iso(1) identified-organization(3) dod(6) internet(1)
      security(5) mechanisms(5) pkix(7) id-mod(0) id-pkix1-explicit(18) }
    Cryptographic Message Syntax (CMS): RFC 3852
  ContentInfo
    FROM CryptographicMessageSyntax2004 { iso(1) member-body(2) us(840) rsadsi(113549)
      pkcs(1) pkcs-9(9) smime(16) modules(0) cms-2004(24)
  -- Provision of harmonized Trust-service status information (TSL) - ETSI TS 102 231 V2.1.1
 NonEmptyURI, MultiLangString, MultiLangAddress, ElectronicAddresses, LanguageTag, CountryCode FROM ETSI-TSL-v2-88syntax { itu-t(0) identified-organization(4) etsi(0)
      tsl-specification (2231) id-mod(0) v2-88syntax (1) }
    AFNOR - AuthorizedCertificate
 AuthorizedCertificate
    FROM EEvidenceCommon { iso(1) member-body(2) fr(250) type-org(1)
      aFNORStandardisation(127) letter(26) standard(74600) asn1-modules(3) common(0) }
id-rem OBJECT IDENTIFIER ::= { ETSI-REM-v1-88syntax }
id-rem-evidenceTypes OBJECT IDENTIFIER ::= { id-rem 1 }
id-rem-evidenceTypes-sumbmissionAcceptanceRejection OBJECT IDENTIFIER ::= { id-rem-evidenceTypes 1 }
-- OID for SubmissionAcceptanceRejection evidence as specified in 5.1.1
id-rem-evidenceTypes-relayREMMDAcceptanceRejection OBJECT IDENTIFIER ::= { id-rem-evidenceTypes 2 }
-- OID for RelayREMMDAcceptanceRejection evidence as specified in 5.1.2
id-rem-evidenceTypes-relayREMMDFailure OBJECT IDENTIFIER ::= { id-rem-evidenceTypes 3 } -- OID for
RelayREMMDFailure evidence as specified in 5.1.3
id-rem-evidenceTypes-deliveryNonDeliveryToRecipient OBJECT IDENTIFIER ::= { id-rem-evidenceTypes 4 }
-- OID for DeliveryNonDeliveryToRecipient evidence as specified in 5.1.4
id-rem-evidenceTypes-downloadNonDownloadByRecipient OBJECT IDENTIFIER ::= { id-rem-evidenceTypes 5 }
-- OID for DownloadNonDownloadByRecipient evidence as specified in 5.1.5
id-rem-evidenceTypes-retrievalNonRetrievalByRecipient OBJECT IDENTIFIER ::= { id-rem-evidenceTypes 6
} -- OID for RetrievalNonRetrievalByRecipient evidence as specified in 5.1.6
id-rem-evidenceTypes-acceptanceRejectionByRecipient OBJECT IDENTIFIER ::= { id-rem-evidenceTypes 7 }
-- OID for AcceptanceRejectionByRecipient evidence as specified in 5.1.7
id-rem-evidenceTypes-relayToNonREMSystem OBJECT IDENTIFIER ::= { id-rem-evidenceTypes 8 } -- OID for
RelayToNonREMSystem evidence as specified in 5.1.8
id-rem-evidenceTypes-receivedFromNonREMSystem OBJECT IDENTIFIER ::= { id-rem-evidenceTypes 9 } --
OID for ReceivedFromNonREMSystem evidence as specified in 5.1.9
REMEvidence ::= SEQUENCE {
    version
                                     Version,
                                     INTEGER OPTIONAL,
    eventCode
    eventReasons
                                     EventReasons OPTIONAL,
                                     UTF8String (SIZE (1..MAX))
    evidenceIdentifier
                                     [1] PolicyIdentifiers OPTIONAL,
    evidenceIssuerPolicyID
    evidenceIssuerDetails
                                     EntityDetails,
    senderAuthenticationDetails
                                     [2] AuthenticationDetails OPTIONAL,
    recipientAuthenticationDetails
                                    [3] AuthenticationDetails OPTIONAL,
    eventTime
                                     GeneralizedTime,
    submissionTime
                                     GeneralizedTime OPTIONAL,
    replyTo
                                     UTF8String OPTIONAL,
    senderDetails
                                     EntityDetails,
```

```
recipientsDetails
                                    EntityDetailsList,
    recipientsDelegatesDetails
                                    [4] RecipientsDelegatesDetails OPTIONAL,
    evidenceRefersToRecipient
                                    [5] INTEGER OPTIONAL,
                                    [6] MessageDetails OPTIONAL,
    senderMessageDetails
                                    [7] MessageDetails OPTIONAL,
    notificationDetails
    forwardedToExternalSystem
                                    [8] UTF8String OPTIONAL,
    transactionLogInformation
                                    [9] TransactionLogInformation OPTIONAL,
    extensions
                                    [10] Extensions OPTIONAL
Version ::= INTEGER { v1(1) }
EventReasons ::= SEQUENCE SIZE (1..MAX) OF EventReason
EventReason ::= SEQUENCE {
    code
             INTEGER,
    details UTF8String OPTIONAL
PolicyIdentifiers ::= SEQUENCE SIZE (1..MAX) OF PolicyIdentifier
PolicyIdentifier ::= CHOICE {
            OBJECT IDENTIFIER,
   oid
    uri
            NonEmptyURI
EntityDetails ::= SEQUENCE {
   namesPostalAddresses
                             [1] NamesPostalAddresses OPTIONAL,
    electronicAddress
                             [2] ElectronicAddresses OPTIONAL,
    certificateDetails
                            [3] AuthorizedCertificate OPTIONAL
NamesPostalAddresses ::= SEQUENCE SIZE (1..MAX) OF NamePostalAddress
NamePostalAddress ::= SEQUENCE {
   entityName [1] EntityName OPTIONAL,
postalAddress [2] PostalAddress OPTIONAL
EntityName ::= SEQUENCE {
                  [1] LanguageTag OPTIONAL,
    lanquageTag
    nameInstance
                      [2] UTF8String (SIZE (1..MAX))
PostalAddress ::= SEQUENCE {
  languageTag
                   LanguageTag,
  streetAddress
                      MultiLineStreetAddress,
                     UTF8String (SIZE (1..MAX)),
 locality
  stateOrProvince
                      [1] UTF8String (SIZE (1..MAX)) OPTIONAL,
  postalCode
                     UTF8String (SIZE (1..MAX)),
                     CountryCode
  countryName
MultiLineStreetAddress ::= SEQUENCE SIZE (1..MAX) OF UTF8String (SIZE (1..MAX))
AuthenticationDetails ::= SEQUENCE {
    authenticationTime
                           GeneralizedTime,
    authenticationMethod
                           INTEGER.
                          AdditionalDetails OPTIONAL
    additionalDetails
AdditionalDetails ::= SEQUENCE SIZE (1..MAX) OF ContentInfo
EntityDetailsList ::= SEQUENCE SIZE (1..MAX) OF EntityDetails
RecipientsDelegatesDetails ::= SEQUENCE SIZE (1..MAX) OF RecipientsDelegateDetails
RecipientsDelegateDetails ::= SEQUENCE {
    delegateDetails
                         EntityDetails,
    delegatingRecipients ListOfIntegers
ListOfIntegers ::= SEQUENCE SIZE (1..MAX) OF INTEGER
MessageDetails ::= SEQUENCE {
                                 BOOLEAN OPTIONAL,
    isNotification
                                 UTF8String,
    messageSubject
   uaMessageIdentifier
                                 [1] UTF8String OPTIONAL,
```

```
messageIdentifierByREMMD [2] UTF8String,
hashAlgorithm OBJECT IDENTIFIER OPTIONAL,
hash BIT STRING OPTIONAL
}
TransactionLogInformation ::= SEQUENCE SIZE (1..MAX) OF UTF8String
END
END
```

Annex F (normative): XML Schema for Evidence encoded in XML

```
<?xml version="1.0" encoding="UTF-8"?>
<xs:schema targetNamespace="http://uri.etsi.org/02640/v1#"
xmlns:xades="http://uri.etsi.org/01903/v1.3.2#" xmlns:ds="http://www.w3.org/2000/09/xmldsig#"</pre>
xmlns:tsl="http://uri.etsi.org/02231/v2#" xmlns:xs="http://www.w3.org/2001/XMLSchema"
xmlns:rem="http://uri.etsi.org/02640/v1#" elementFormDefault="qualified"
attributeFormDefault="unqualified";
    <xs:import namespace="http://uri.etsi.org/01903/v1.3.2#"</pre>
schemaLocation="http://uri.etsi.org/01903/v1.3.2/XAdES.xsd"/>
    <xs:import namespace="http://uri.etsi.org/02231/v2#"</pre>
schemaLocation="./draft_ts102231v020101xsd.xsd"/>
    <!--At the time of writing the present document no definitive URI is known for the xml schema of
TS 102 231 v2.1.1 -->
    <xs:import namespace="http://www.w3.org/2000/09/xmldsig#"</pre>
schemaLocation="http://www.w3.org/TR/2002/REC-xmldsig-core-20020212/xmldsig-core-schema.xsd"/>
<!-- List of evidence -->
    <xs:element name="SubmissionAcceptanceRejection" type="rem:REMEvidenceType"/>
    <xs:element name="RelayREMMDAcceptanceRejection" type="rem:REMEvidenceType"/>
    <xs:element name="RelayREMMDFailure" type="rem:REMEvidenceType"/>
    <xs:element name="DeliveryNonDeliveryToRecipient" type="rem:REMEvidenceType"/>
    <xs:element name="DownloadNonDownloadByRecipient" type="rem:REMEvidenceType"/>
    <xs:element name="RetrievalNonRetrievalByRecipient" type="rem:REMEvidenceType"/>
    <xs:element name="AcceptanceRejectionByRecipient" type="rem:REMEvidenceType"/>
    <xs:element name="RelayToNonREMSystem" type="rem:REMEvidenceType"/>
    <xs:element name="ReceivedFromNonREMSystem" type="rem:REMEvidenceType"/>
<!-- EvidenceType definition -->
    <xs:complexType name="REMEvidenceType">
        <xs:sequence>
            <xs:element ref="rem:EventCode" minOccurs="0"/>
            <xs:element ref="rem:EventReasons" minOccurs="0"/>
            <xs:element name="EvidenceIdentifier" type="xs:string"/>
            <xs:element ref="rem:EvidenceIssuerPolicyID" minOccurs="0"/>
            <xs:element ref="rem:EvidenceIssuerDetails"/>
            <xs:element ref="rem:SenderAuthenticationDetails" minOccurs="0"/>
            <xs:element ref="rem:RecipientAuthenticationDetails" minOccurs="0"/>
            <xs:element name="EventTime" type="xs:dateTime"/>
            <xs:element name="SubmissionTime" type="xs:dateTime" minOccurs="0"/>
            <xs:element name="ReplyTo" type="xs:string" minOccurs="0"/>
            <xs:element ref="rem:SenderDetails"/>
            <xs:element ref="rem:RecipientsDetails" />
            <xs:element ref="rem:RecipientsDelegatesDetails" minOccurs="0"/>
            <xs:element name="EvidenceRefersToRecipient" type="xs:integer" minOccurs="0"/>
            <xs:element ref="rem:SenderMessageDetails" minOccurs="0" />
            <xs:element ref="rem:NotificationMessageDetails" minOccurs="0" />
            <xs:element name="ForwardedToExternalSystem" type="xs:string" minOccurs="0"/>
            <xs:element ref="rem:TransactionLogInformation" minOccurs="0"/>
            <xs:element ref="rem:Extensions" minOccurs="0"/>
            <xs:element ref="ds:Signature" minOccurs="0"/>
        </xs:sequence>
        <xs:attribute name="version" type="xs:string" use="required"/>
        <xs:attribute name="Id" type="xs:ID" use="optional"/>
    </xs:complexType>
<!-- EventCode -->
    <xs:element name="EventCode" type="xs:anyURI"/>
<!-- EventReasons -->
    <xs:element name="EventReasons" type="rem:EventReasonsType"/>
    <xs:complexType name="EventReasonsType">
        <xs:sequence>
            <xs:element ref="rem:EventReason" maxOccurs="unbounded"/>
        </xs:sequence>
    </xs:complexType>
    <xs:element name="EventReason" type="rem:EventReasonType"/>
    <xs:complexType name="EventReasonType">
        <xs:sequence>
            <xs:element name="Code" type="xs:anyURI"/>
            <xs:element name="Details" type="xs:string" minOccurs="0"/>
        </xs:sequence>
    </xs:complexType>
```

```
<!-- EvidenceIssuerPolicyID-->
   <xs:element name="EvidenceIssuerPolicyIDType"/>
    <xs:complexType name="EvidenceIssuerPolicyIDType">
        <xs:sequence>
            <xs:element name="PolicyID" type="xs:anyURI" maxOccurs="unbounded"/>
        </xs:sequence>
   </xs:complexType>
<!-- EntityDetailsType -->
   <xs:element name="EvidenceIssuerDetails" type="rem:EntityDetailsType"/>
    <xs:complexType name="EntityDetailsType">
        <xs:sequence>
            <xs:element ref="rem:NamesPostalAddresses" minOccurs="0"/>
            <xs:element ref="tsl:ElectronicAddress" minOccurs="0"/>
            <xs:element ref="rem:CertificateDetails" minOccurs="0"/>
        </xs:sequence>
   </xs:complexType>
   <xs:element name="NamesPostalAddresses" type="rem:NamesPostalAddressListType"/>
   <xs:complexType name="NamesPostalAddressListType">
        <xs:sequence>
           <xs:element ref="rem:NamePostalAddress" maxOccurs="unbounded"/>
        </xs:sequence>
   </xs:complexType>
    <xs:element name="NamePostalAddress" type="rem:NamePostalAddressType"/>
   <xs:complexType name="NamePostalAddressType">
        <xs:sequence>
           <xs:element ref="rem:EntityName" minOccurs="0"/>
            <xs:element ref="rem:PostalAddress" minOccurs="0"/>
        </xs:sequence>
   </xs:complexType>
   <xs:element name="EntityName" type="rem:EntityNameType"/>
    <xs:complexType name="EntityNameType">
        <xs:sequence>
            <xs:element name="Name" type="tsl:NonEmptyString" maxOccurs="unbounded"/>
        </xs:sequence>
        <xs:attribute ref="xml:lang" use="optional"/>
    </xs:complexType>
   <xs:element name="PostalAddress" type="rem:PostalAddressType"/>
   <xs:complexType name="PostalAddressType">
        <xs:sequence>
            <xs:element name="StreetAddress" type="tsl:NonEmptyString" maxOccurs="unbounded"/>
            <xs:element name="Locality" type="tsl:NonEmptyString"/>
            <xs:element name="StateOrProvince" type="tsl:NonEmptyString" minOccurs="0"/>
           <xs:element name="PostalCode" type="tsl:NonEmptyString"/>
<xs:element name="CountryName" type="tsl:NonEmptyString"/>
        </xs:sequence>
        <xs:attribute ref="xml:lang" use="optional"/>
   </xs:complexType>
   <xs:element name="CertificateDetails" type="rem:CertificateDetailsType"/>
    <xs:complexType name="CertificateDetailsType">
        <xs:choice>
            <xs:element name="X509Certificate" type="xs:base64Binary"/>
            <xs:element name="CertID" type="xades:CertIDType"/>
            <xs:element ref="rem:CertIDAndSignature"/>
        </xs:choice>
   </xs:complexType>
   <xs:element name="CertIDAndSignature" type="rem:CertIDAndSignatureType"/>
    <xs:complexType name="CertIDAndSignatureType">
        <xs:sequence>
            <xs:element name="IssuerSerial" type="xades:DigestAlgAndValueType"/>
            <xs:element name="tbsCertificateDigestDetails" type="xades:DigestAlgAndValueType"/>
            <xs:element ref="rem:CertSignatureDetails"/>
        </xs:sequence>
   </xs:complexType>
   <xs:element name="CertSignatureDetails" type="rem:CertSignatureDetailsType"/>
   <xs:complexType name="CertSignatureDetailsType">
        <xs:sequence>
            <xs:element ref="ds:SignatureMethod"/>
            <xs:element ref="ds:SignatureValue"/>
        </xs:sequence>
   </xs:complexType>
   <!-- AuthenticationDetailsType -->
   <xs:element name="SenderAuthenticationDetails" type="rem:AuthenticationDetailsType"/>
   <xs:element name="RecipientAuthenticationDetails" type="rem:AuthenticationDetailsType"/>
    <xs:complexType name="AuthenticationDetailsType">
        <xs:sequence>
           <xs:element name="AuthenticationTime" type="xs:dateTime"/>
```

```
<xs:element name="AuthenticationMethod" type="xs:anyURI"/>
            <xs:element name="AdditionalDetails" type="xades:AnyType" minOccurs="0"/>
        </xs:sequence>
    </xs:complexType>
    <!-- EntityDetailsListType -->
    <xs:element name="SenderDetails" type="rem:EntityDetailsType"/>
    <xs:element name="RecipientsDetails" type="rem:EntityDetailsListType"/>
    <xs:complexType name="EntityDetailsListType">
        <xs:sequence>
            <xs:element name="EntityDetails" type="rem:EntityDetailsType" maxOccurs="unbounded"/>
        </xs:sequence>
    </xs:complexType>
<!-- RecipientsDelegatesDetailsType -->
    <xs:element name="RecipientsDelegatesDetails" type="rem:RecipientsDelegatesType"/>
    <xs:complexType name="RecipientsDelegatesType">
        <xs:sequence maxOccurs="unbounded">
            <xs:element name="DelegateDetails" type="rem:EntityDetailsType"/>
            <xs:element name="DelegatingRecipients" type="rem:ListOfIntegers"/>
        </xs:sequence>
    </xs:complexType>
    <xs:simpleType name="ListOfIntegers">
        <xs:list itemType="xs:integer"/>
    </xs:simpleType>
    <xs:element name="SenderMessageDetails" type="rem:MessageDetailsType"/>
    <xs:element name="NotificationMessageDetails" type="rem:MessageDetailsType"/>
    <xs:complexType name="MessageDetailsType">
        <xs:sequence>
            <xs:element name="MessageSubject" type="xs:string"/>
<xs:element name="UAMessageIdentifier" type="xs:string" minOccurs="0"/>
            <xs:element name="MessageIdentifierByREMMD" type="xs:string"/>
            <xs:element ref="ds:DigestMethod" minOccurs="0"/>
            <xs:element ref="ds:DigestValue" minOccurs="0"/>
        </xs:sequence>
        <xs:attribute name="isNotification" type="xs:boolean" use="required"/>
    </xs:complexType>
    <xs:element name="TransactionLogInformation" type="rem:TransactionLogInformationType"/>
    <xs:complexType name="TransactionLogInformationType">
        <xs:sequence>
            <xs:element ref="rem:TransactionLog" maxOccurs="unbounded"/>
        </xs:sequence>
    </xs:complexType>
    <xs:element name="TransactionLog" type="xades:AnyType"/>
    <xs:element name="Extensions" type="rem:ExtensionsListType"/>
    <xs:complexType name="ExtensionsListType">
        <xs:sequence maxOccurs="unbounded"</pre>
            <xs:element ref="rem:Extension"/>
        </xs:sequence>
    </xs:complexType>
    <xs:element name="Extension" type="rem:ExtensionType"/>
    <xs:complexType name="ExtensionType">
        <xs:complexContent>
            <xs:extension base="xades:AnyType">
                <xs:attribute name="isCritical" type="xs:boolean" use="optional"/>
            </xs:extension>
        </xs:complexContent>
    </xs:complexType>
</xs:schema>
```

Annex G (informative): Bibliography

- ETSI TS 102 640-4: "Electronic Signatures and Infrastructures (ESI); Registered Electronic Mail (REM); Part 4: REM-MD Assessment Profiles".
- ETSI TS 102 640-5: "Electronic Signatures and Infrastructures (ESI); Registered Electronic Mail (REM); Part 5: REM-MD Interoperability Profiles".
- IETF RFC 3986: "Uniform Resource Identifier (URI): Generic Syntax".
- ISO 32000-1 (2008): "Document management Portable document format Part 1: PDF 1.7".

History

Document history				
V1.1.1	October 2008	Publication		
V2.1.1	January 2010	Publication		