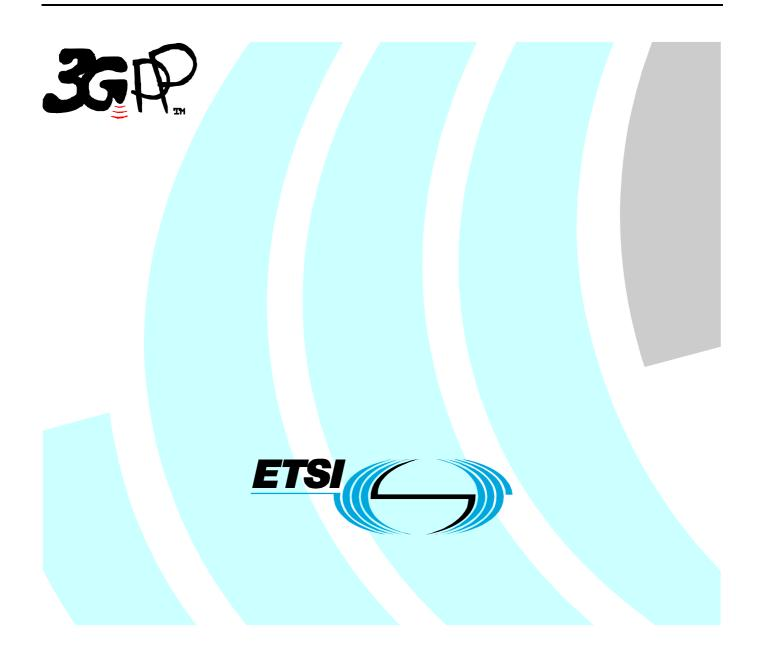
ETSI TS 125 468 V8.1.0 (2009-04)

Technical Specification

Universal Mobile Telecommunications System (UMTS); UTRAN luh Interface RANAP User Adaption (RUA) signalling (3GPP TS 25.468 version 8.1.0 Release 8)



Reference RTS/TSGR-0325468v810

> Keywords UMTS

ETSI

650 Route des Lucioles F-06921 Sophia Antipolis Cedex - FRANCE

Tel.: +33 4 92 94 42 00 Fax: +33 4 93 65 47 16

Siret N° 348 623 562 00017 - NAF 742 C Association à but non lucratif enregistrée à la Sous-Préfecture de Grasse (06) N° 7803/88

Important notice

Individual copies of the present document can be downloaded from: http://www.etsi.org

The present document may be made available in more than one electronic version or in print. In any case of existing or perceived difference in contents between such versions, the reference version is the Portable Document Format (PDF). In case of dispute, the reference shall be the printing on ETSI printers of the PDF version kept on a specific network drive within ETSI Secretariat.

Users of the present document should be aware that the document may be subject to revision or change of status. Information on the current status of this and other ETSI documents is available at http://portal.etsi.org/tb/status/status.asp

If you find errors in the present document, please send your comment to one of the following services: <u>http://portal.etsi.org/chaircor/ETSI_support.asp</u>

Copyright Notification

No part may be reproduced except as authorized by written permission. The copyright and the foregoing restriction extend to reproduction in all media.

> © European Telecommunications Standards Institute 2009. All rights reserved.

DECTTM, **PLUGTESTSTM**, **UMTSTM**, **TIPHON**TM, the TIPHON logo and the ETSI logo are Trade Marks of ETSI registered for the benefit of its Members.

3GPP[™] is a Trade Mark of ETSI registered for the benefit of its Members and of the 3GPP Organizational Partners.

LTE[™] is a Trade Mark of ETSI currently being registered

for the benefit of its Members and of the 3GPP Organizational Partners.

GSM® and the GSM logo are Trade Marks registered and owned by the GSM Association.

Intellectual Property Rights

IPRs essential or potentially essential to the present document may have been declared to ETSI. The information pertaining to these essential IPRs, if any, is publicly available for **ETSI members and non-members**, and can be found in ETSI SR 000 314: "Intellectual Property Rights (IPRs); Essential, or potentially Essential, IPRs notified to ETSI in respect of ETSI standards", which is available from the ETSI Secretariat. Latest updates are available on the ETSI Web server (http://webapp.etsi.org/IPR/home.asp).

Pursuant to the ETSI IPR Policy, no investigation, including IPR searches, has been carried out by ETSI. No guarantee can be given as to the existence of other IPRs not referenced in ETSI SR 000 314 (or the updates on the ETSI Web server) which are, or may be, or may become, essential to the present document.

Foreword

This Technical Specification (TS) has been produced by ETSI 3rd Generation Partnership Project (3GPP).

The present document may refer to technical specifications or reports using their 3GPP identities, UMTS identities or GSM identities. These should be interpreted as being references to the corresponding ETSI deliverables.

The cross reference between GSM, UMTS, 3GPP and ETSI identities can be found under <u>http://webapp.etsi.org/key/queryform.asp</u>.

Contents

Intelle	ectual Property Rights	2
Forew	vord	2
Forew	/ord	5
1	Scope	6
2	References	6
3	Definitions and abbreviations	6
3.1	Definitions	
3.2	Abbreviations	
4 4.1	General Procedure specification principles	
4.1	Forwards and backwards compatibility	
4.3	Specification notations	
5	RUA services	8
6	Services expected from the transport layer	8
7	Functions of RUA	
8	RUA procedures	8
8.1	Elementary Procedures	
8.2	Connect	
8.2.1	General	8
8.2.2	Successful Operation	
8.3	Direct Transfer	
8.3.1	General	
8.3.2	Successful Operation (HNB-GW Originated)	
8.3.3	Successful Operation (HNB Originated)	
8.3.4	Abnormal Conditions	
8.4	Disconnect	
8.4.1	General.	
8.4.2	Successful Operation (HNB Originated)	
8.4.3 8.4.4	Successful Operation (HNB-GW Originated)	
8.4.4 8.5	Connectionless Transfer	
8.5.1	General	
8.5.2	Successful Operation (HNB-GW Originated)	
8.5.3	Successful Operation (HNB Originated)	
8.5.4	Abnormal Conditions	
8.6	Error Indication	
8.6.1	General	
8.6.2	Successful Operation	
9	Elements for RUA communication	12
9.1	Message functional definition and content	12
9.1.1	General	
9.1.2	Message contents	
9.1.2.1		
9.1.2.2		
9.1.2.3	0	
9.1.2.4		
9.1.3	CONNECT	
9.1.4	DIRECT TRANSFER	
9.1.5	DISCONNECT	
9.1.6	CONNECTIONLESS TRANSFER	14

9.1.7	ERROR INDICATION	14
9.2	Information Element Definitions	14
9.2.0	General	14
9.2.1	Message Type	15
9.2.2	Context ID	15
9.2.3	Establishment Cause	15
9.2.4	Intra Domain NAS Node Selector	15
9.2.5	RANAP Message	17
9.2.6	CN Domain Indicator	17
9.2.7	Cause	17
9.2.8	Criticality Diagnostics	
9.3	Message and Information Element Abstract Syntax (with ASN.1)	20
9.3.0	General	20
9.3.1	Usage of private message mechanism for non-standard use	20
9.3.2	Elementary Procedure Definitions	
9.3.3	PDU definitions	24
9.3.4	Information Element definitions	27
9.3.5	Common definitions	31
9.3.6	Constant definitions	32
9.3.7	Container definitions	
9.4	Message transfer syntax	37
10 H	landling of unknown, unforeseen, and erroneous protocol data	
10.1	General	
10.2	Transfer Syntax Error	
10.3	Abstract Syntax Error	
10.3.1	General	
10.3.2	Criticality Information	
10.3.3	Presence Information	
10.3.4	Not comprehended IE/IE group	
10.3.4.1	Procedure Code	
10.3.4.1		
10.3.4.2	IEs other than the Procedure Code and Type of Message	
10.3.5	Missing IE or IE group	
10.3.6	IEs or IE groups received in wrong order or with too many occurrences or erroneously present	
10.4	Logical Error	
10.5	Exceptions	
Annex	A (informative): Change History	44
History		45

Foreword

This Technical Specification (TS) has been produced by the 3rd Generation Partnership Project (3GPP).

The contents of the present document are subject to continuing work within the TSG and may change following formal TSG approval. Should the TSG modify the contents of the present document, it will be re-released by the TSG with an identifying change of release date and an increase in version number as follows:

Version x.y.z

where:

- x the first digit:
 - 1 presented to TSG for information;
 - 2 presented to TSG for approval;
 - 3 or greater indicates TSG approved document under change control.
- y the second digit is incremented for all changes of substance, i.e. technical enhancements, corrections, updates, etc.
- z the third digit is incremented when editorial only changes have been incorporated in the document.

1 Scope

The present document specifies the *RANAP User Adaption* (RUA) between the Home Node B (HNB) and the Home Node B Gateway (HNB-GW). It fulfils the HNB- HNB-GW communication requirements specified in [3] and is defined over the Iuh – reference point. It provides transparent transport for RANAP messages.

2 References

The following documents contain provisions which, through reference in this text, constitute provisions of the present document.

- References are either specific (identified by date of publication, edition number, version number, etc.) or non-specific.
- For a specific reference, subsequent revisions do not apply.
- For a non-specific reference, the latest version applies. In the case of a reference to a 3GPP document (including a GSM document), a non-specific reference implicitly refers to the latest version of that document *in the same Release as the present document*.
- [1] 3GPP TS 25.401: "UTRAN overall description".
- [2] 3GPP TS 25.413: "UTRAN Iu interface Radio Access Network Application Part (RANAP) signalling".
- [3] 3GPP TS 25.467: "UTRAN architecture for 3G Home NodeB; Stage 2".
- [4] 3GPP TR 25.921: "Guidelines and principles for protocol description and error handling".
- [5] 3GPP TR 21.905: "Vocabulary for 3GPP Specifications".
- [6] ITU-T Recommendation X.691 (07/2002): "Information technology ASN.1 encoding rules: Specification of Packed Encoding Rules (PER)".
- [7] ITU-T Recommendation X.680 (07/2002): "Information technology Abstract Syntax Notation One (ASN.1): Specification of basic notation".
- [8] ITU-T Recommendation X.681 (07/2002): "Information technology Abstract Syntax Notation One (ASN.1): Information object specification".
- [9] IETF RFC 4960 (09/2007): "Stream Control Transmission Protocol".

3 Definitions and abbreviations

3.1 Definitions

For the purposes of the present document, the terms and definitions given in TR 21.905 [5]. A term defined in the present document takes precedence over the definition of the same term, if any, in TR 21.905 [5].

UE-associated Signalling Connection: UE-associated Signalling Connection is identified by the identities *Context ID* and *CN Domain ID*.

3.2 Abbreviations

For the purposes of the present document, the following abbreviations apply:

CN Core Network

EP	Elementary Procedure
HNB	Home Node B
HNB-GW	Home Node B Gateway
PDU	Protocol Data Unit
RUA	RANAP User Adaption
SCTP	Stream Control Transmission Protocol

4 General

The protocol described in the present document is the protocol between HNB-GW and HNB.

4.1 Procedure specification principles

The principle for specifying the procedure logic is to specify the functional behaviour of the HNB & HNB-GW exactly and completely..

The following specification principles have been applied for the procedure text in clause 8:

- The procedure text discriminates between:
 - 1) Functionality which "shall" be executed:
 - The procedure text indicates that the receiving node "shall" perform a certain function Y under a certain condition. If the receiving node supports procedure X but cannot perform functionality Y requested in the REQUEST message of a Class 1 EP, the receiving node shall respond with the message used to report unsuccessful outcome for this procedure, containing an appropriate cause value.
 - 2) Functionality which "shall, if supported" be executed:
 - The procedure text indicates that the receiving node "shall, if supported," perform a certain function Y under a certain condition. If the receiving node supports procedure X, but does not support functionality Y, the receiving node shall proceed with the execution of the EP, possibly informing the requesting node about the not supported functionality.
- Any required inclusion of an optional IE in a response message is explicitly indicated in the procedure text. If the procedure text does not explicitly indicate that an optional IE shall be included in a response message, the optional IE shall not be included.

4.2 Forwards and backwards compatibility

The forwards and backwards compatibility of the protocol is assured by mechanism where all current and future messages, and IEs or groups of related IEs, include Id and criticality fields that are coded in a standard format that will not be changed in the future. These parts can always be decoded regardless of the standard version.

4.3 Specification notations

For the purposes of the present document, the following notations apply:

ProcedureWhen referring to an elementary procedure in the specification the Procedure Name is written with
the first letters in each word in upper case characters followed by the word "procedure", e.g. HNB
Registration procedure.MessageWhen referring to a message in the specification the MESSAGE NAME is written with all letters
in upper case characters followed by the word "message", e.g. CONNECT message.IEWhen referring to an information element (IE) in the specification the *Information Element Name*
is written with the first letters in each word in upper case characters and all letters in Italic font
followed by the abbreviation "IE", e.g. *HNB Identity* IE.

Value of an IE When referring to the value of an information element (IE) in the specification the "Value" is written as it is specified in subclause 9.2 enclosed by quotation marks, e.g. "Abstract Syntax Error (Reject)" or "Background ".

5 RUA services

RUA provides the signalling service between the HNB and the HNB-GW that is required to fulfil the RUA functions described in Clause 7.

6 Services expected from the transport layer

Following service is expected from the transport layer:

- reliable and in sequence delivery of Signalling data using SCTP [9]

7 Functions of RUA

The RUA has the following functions:

- Transparent transfer of RANAP messages
- Error Handling. This function allows the reporting of general error situations, for which function specific error messages have not been defined.

These functions are implemented by one or several RUA elementary procedures described in the following clauses.

8 RUA procedures

8.1 Elementary Procedures

Table 1 summarizes the EPs.

Table 1; Elementary procedures

Elementary Procedure	Message
Connect	CONNECT
Direct Transfer	DIRECT TRANSFER
Disconnect	DISCONNECT
Connectionless Transfer	CONNECTIONLESS TRANSFER
Error Indication	ERROR INDICATION

8.2 Connect

8.2.1 General

The HNB can initiate this procedure to establish an UE-associated Signalling Connection and carry a RANAP message.

8.2.2 Successful Operation



Figure 1: Connect to HNB-GW procedure

This procedure is used to carry the RANAP INITIAL UE MESSAGE defined in [2] from the HNB to the HNB-GW.

Additional information is provided to enable the HNB-GW to handle the RANAP message without it being necessary to inspect the contents and trigger the establishment of a new UE-associated Signalling Connection between HNB and HNB-GW, which is directly mapped to the Iu Signalling Connection the RANAP message refers to.

NOTE: The Context ID is used as the Iu Signalling Connection identifier in the corresponding RANAP messages.

8.3 Direct Transfer

8.3.1 General

This procedure is initiated by either the HNB or HNB-GW to transport a RANAP message between the two nodes.

8.3.2 Successful Operation (HNB-GW Originated)

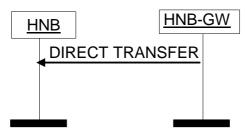


Figure 2: Direct Transfer to HNB

This procedure is used to carry any DL connection-oriented RANAP message defined in [2] from the HNB-GW to the HNB.

8.3.3 Successful Operation (HNB Originated)

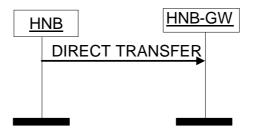


Figure 3: Direct Transfer to HNB-GW

This procedure is used to carry any UL connection-oriented RANAP message defined in [2], except the those carried in CONNECT or DISCONNECT messages, from the HNB to the HNB-GW.

8.3.4 Abnormal Conditions

8.4 Disconnect

8.4.1 General

This procedure is initiated by either the HNB or the HNB-GW to terminate an UE-associated Signalling Connection between these nodes.

8.4.2 Successful Operation (HNB Originated)

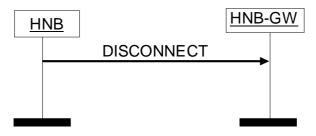


Figure 4: Disconnect to HNB-GW

This procedure is used to carry the last RANAP ([2]) UL connection-oriented message of a given Iu Signalling Connection to the HNB-GW over the Iuh interface. This procedure may also be used to indicate error conditions at the HNB.

8.4.3 Successful Operation (HNB-GW Originated)




Figure 5: Disconnect to HNB

This procedure is used to close the connection of a given Iu Signalling Connection over the Iuh interface. This is initiated by the HNB-GW to handle release in connections caused by error conditions.

8.4.4 Abnormal Conditions

-

8.5 Connectionless Transfer

8.5.1 General

This procedure is initiated by either the HNB or the HNB-GW to transfer connectionless RANAP messages between the HNB and HNB-GW.

8.5.2 Successful Operation (HNB-GW Originated)



Figure 6: Connectionless Transfer to HNB

This procedure is used to carry any DL connectionless RANAP message defined in [2] from the HNB-GW to the HNB.

8.5.3 Successful Operation (HNB Originated)



Figure 7: Connectionless Transfer to HNB-GW

This procedure is used to carry any UL connectionless RANAP message defined in [2] from the HNB to the HNB-GW.

8.5.4 Abnormal Conditions

8.6 Error Indication

8.6.1 General

The Error Indication procedure is initiated by either HNB or HNB-GW to report detected errors in one incoming message.

8.6.2 Successful Operation

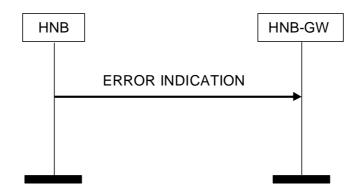


Figure 8 Error Indication HNB Originated, Successful Operation

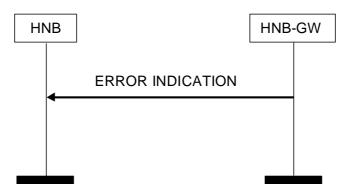


Figure 9 Error Indication HNB-GW Originated, Successful Operation

9 Elements for RUA communication

9.1 Message functional definition and content

9.1.1 General

Section 9.1 presents the contents of RUA messages in tabular format. The corresponding ASN.1 definition is presented in section 9.3. In case there is contradiction between the tabular format in section 9.1 and the ASN.1 definition, the ASN.1 shall take precedence, except for the definition of conditions for the presence of conditional IEs, where the tabular format shall take precedence.

NOTE: The messages have been defined in accordance to the guidelines specified in [4].

For each message there is, a table listing the signalling elements in their order of appearance in the transmitted message.

9.1.2 Message contents

9.1.2.1 Presence

All information elements in the message descriptions below are marked mandatory, optional or conditional according to table 3

Abbreviation	Meaning
М	IE's marked as Mandatory (M) will always be included in the message.
0	IE's marked as Optional (O) may or may not be included in the message.
С	IE's marked as Conditional (C) will be included in a message only if the condition is satisfied. Otherwise the IE is not included.

Table 2: Meaning of abbreviations used in RUA messages

9.1.2.2 Criticality

Each Information Element or Group of Information Elements may have a criticality information applied to it. Following cases are possible.

Abbreviation	Meaning
-	No criticality information is applied explicitly.
YES	Criticality information is applied. This is usable only for non- repeatable IEs
GLOBAL	The IE and all its repetitions together have one common criticality information. This is usable only for repeatable IEs.
EACH	Each repetition of the IE has its own criticality information. It is not allowed to assign different criticality values to the repetitions. This is usable only for repeatable IEs.

Table 3: Meaning of content within "Criticality" column

9.1.2.3 Range

The Range column indicates the allowed number of copies of repetitive IEs/IE groups.

9.1.2.4 Assigned Criticality

This column provides the actual criticality information as defined in subclause 10.3.2, if applicable.

9.1.3 CONNECT

This message is sent by the HNB to the HNB-GW to establish a signalling connection and carry a RANAP message.

Direction: HNB \rightarrow HNB-GW

PARAMETER	PRESENCE	RANGE	IE Type and Reference	Semantics Description	Criticality	Assigned Criticality
Message Type	М		9.2.1		YES	reject
CN Domain ID	М		9.2.6		YES	reject
Context ID	М		9.2.2		YES	reject
Intra Domain NAS Node Selector	0		9.2.4		YES	ignore
Establishment Cause	М		9.2.3		YES	reject
RANAP Message	М		9.2.5		YES	reject

9.1.4 DIRECT TRANSFER

This message is sent by either the HNB to the HNB-GW or the HNB-GW to the HNB to transport a connectionoriented RANAP message between the two nodes.

Direction: HNB \rightarrow HNB-GW and HNB-GW \rightarrow HNB

PARAMETER	PRESENCE	RANGE	IE Type and Reference	Semantics Description	Criticality	Assigned Criticality
Message Type	М		9.2.1		YES	reject
CN Domain ID	М		9.2.6		YES	reject
Context ID	М		9.2.2		YES	reject
RANAP Message	М		9.2.5		YES	reject

9.1.5 DISCONNECT

This message is sent by either the HNB to the HNB-GW or the HNB-GW to the HNB to close the signaling connection between the two nodes.

Direction: $HNB \rightarrow HNB-GW$ and $HNB-GW \rightarrow HNB$

PARAMETER	PRESENCE	RANGE	IE Type and Reference	Semantics Description	Criticality	Assigned Criticality
Message Type	Μ		9.2.1		YES	reject
CN Domain ID	М		9.2.6		YES	reject
Context ID	М		9.2.2		YES	reject
Cause	М		9.2.7		YES	reject
RANAP Message	C - IfNormal		9.2.5		YES	reject

Condition	Explanation
IfNormal	This IE shall be present if the Cause IE is set to "Normal".

9.1.6 CONNECTIONLESS TRANSFER

This message is sent by either the HNB to the HNB-GW or the HNB-GW to the HNB to transport a connectionless RANAP message between the two nodes.

Direction: $HNB \rightarrow HNB$ -GW and HNB-GW $\rightarrow HNB$

PARAMETER	PRESENCE	RANGE	IE Type and Reference	Semantics Description	Criticality	Assigned Criticality
Message Type	М		9.2.1		YES	reject
RANAP Message	М		9.2.5		YES	reject

9.1.7 ERROR INDICATION

This message is sent by either the HNB to HNB-GW or the HNB-GW to the HNB and is used to indicate that some errors have been detected.

Direction:	$HNB \rightarrow$	HNB-GW,	HNB-GW \rightarrow HNI	3
------------	-------------------	---------	--------------------------	---

PARAMETER	PRESENCE	RANGE	IE Type and Reference	Semantics Description	Criticality	Assigned Criticality
Message Type	М		9.2.1		YES	ignore
Cause	М		9.2.7		YES	ignore
Criticality Diagnostics	0		9.2.8		YES	ignore

9.2 Information Element Definitions

9.2.0 General

Section 9.2 presents the RUA IE definitions in tabular format. The corresponding ASN.1 definition is presented in section 9.3. In case there is contradiction between the tabular format in section 9.2 and the ASN.1 definition, the ASN.1 shall take precedence, except for the definition of conditions for the presence of conditional elements, where the tabular format shall take precedence.

When specifying information elements which are to be represented by bitstrings, if not otherwise specifically stated in the semantics description of the concerned IE or elsewhere, the following principle applies with regards to the ordering of bits:

- The first bit (leftmost bit) contains the most significant bit (MSB);
- The last bit (rightmost bit) contains the least significant bit (LSB);
- When importing bitstrings from other specifications, the first bit of the bitstring contains the first bit of the concerned information;

9.2.1 Message Type

Message Type IE uniquely identifies the message being sent. It is mandatory for all messages.

IE/GROUP NAME	PRESENCE	RANGE	IE Type and Reference	Semantics Description
Message Type				-
>Procedure Code	Μ		ENUMERATED (
			Connect	
			Direct Transfer,	
			Disconnect,	
			Connectionless Transfer,	
			Error Indication	
			,)	
>Type of Message	М		ENUMERATED	
			(Initiating Message,	
			Successful Outcome,	
			Unsuccessful Outcome,	
			Outcome)	

9.2.2 Context ID

Context ID IE uniquely identifies a particular UE in the HNB and HNB-GW. This unique Context ID is used for both CS and PS domain.

IE/GROUP NAME	PRESENCE	RANGE	IE Type and	Semantics Description
Context ID			BIT STRING(24)	

9.2.3 Establishment Cause

Establishment Cause ID IE identifies a the priority of call establishment

IE/GROUP NAME	PRESENCE	RANGE	IE Type and	Semantics Description
Establishment Cause			ENUMERATED (emergency call, Normal,)	

9.2.4 Intra Domain NAS Node Selector

This IE carries information to be used to route the establishment of a signalling connection to a CN node within a CN domain.

IE/GROUP NAME	Presence	RANGE	IE Type and reference	Semantics description
CHOICE version	М			
>R99				This choice shall also be used by mobiles that are compliant to this version of the protocol
>>CHOICE CN type	М			
>>>GSM-MAP				
>>>>CHOICE Routing basis	М			
>>>>local (P)TMSI				TMSI allocated in the current LA or PTMSI allocated in the current RA

IE/GROUP NAME	Presence	RANGE	IE Type and reference	Semantics description
>>>>Routing parameter	Μ		Bit string (10)	The TMSI/ PTMSI consists of 4 octets (32bits). This can be represented by a string of bits numbered from b0 to b31, with bit b0 being the least significant The "Routing parameter" bit string consists of bits b14 through b23 of the TMSI/ PTMSI. The first/leftmost/most significant bit of the bit string contains bit b23 of the TMSI/PTMSI.
>>>>(P)TMSI of same PLMN, different (RA)LA				TMSI allocated in another LA of this PLMN or PTMSI allocated in another RA this PLMN
>>>>Routing parameter	Μ		Bit string (10)	The TMSI/ PTMSI consists of 4 octets (32bits). This can be represented by a string of bits numbered from b0 to b31, with bit b0 being the least significant The "Routing parameter" bit string consists of bits b14 through b23 of the TMSI/ PTMSI. The first/leftmost/most significant bit of the bit string contains bit b23 of the TMSI/ PTMSI.
>>>>(P)TMSI of different PLMN				TMSI or a PTMSI allocated in another PLMN
>>>>Routing parameter	M		Bit string (10)	The TMSI/ PTMSI consists of 4 octets (32bits). This can be represented by a string of bits numbered from b0 to b31, with bit b0 being the least significant. The "Routing parameter" bit string consists of bits b14 through b23 of the TMSI/ PTMSI. The first/leftmost/most significant bit of the bit string contains bit b23 of the TMSI/ PTMSI. NAS identity is IMSI
paging)				-
>>>>Routing parameter	M		Bit string (10)	The "Routing parameter" bit string consists of DecimalToBinary [(IMSI div 10) mod 1000]. The first/leftmost bit of the bit string contains the most significant bit of the result.
<pre>>>>>IMSI(cause UE initiated event)</pre>				NAS identity is IMSI
>>>>>Routing parameter	М		Bit string (10)	The "Routing parameter" bit string consists of DecimalToBinary [(IMSI div 10) mod 1000]. The first/leftmost bit of the bit string contains the most significant bit of the result.
>>>>IMEI				NAS parameter is IMEI

IE/GROUP NAME	Presence	RANGE	IE Type and reference	Semantics description
>>>>Routing parameter	М		Bit string (10)	The "Routing parameter" bit string consists of DecimalToBinary [(IMEI div 10) mod 1000]. The first/leftmost bit of the bit string contains the most significant bit of the result.
>>>>Spare 1			Bit string (10)	This choice shall not be used in this version
>>>>Spare 2			Bit string (10)	This choice shall not be used in this version
>>>ANSI-41			Bit string (14)	All bits shall be set to 0
>Later			Bit string(15)	This bit string shall not be sent by mobiles that are compliant to this version of the protocol.

9.2.5 RANAP Message

RANAP Message IE contains the transferred RANAP message.

IE/GROUP NAME	PRESENCE	RANGE	IE Type and	Semantics Description
RANAP Message			OCTET STRING	

9.2.6 CN Domain Indicator

Indicates the CN domain from which the message originates or to which the message is sent.

IE/Group Name	Presence	Range	IE type and reference	Semantics description
CN Domain Indicator	Μ		ENUMERATED (CS domain, PS domain)	

9.2.7 Cause

Cause IE indicates the reason for a particular error event for the RUA protocol.

IE/Group Name	Presence	Range	IE Type and Reference	Semantics Description
CHOICE Cause Group				•
>Radio Network Layer				
>>Radio Network Layer Cause	М		ENUMERATED (Normal, Connect failed, Network release, Unspecified, ,)	
>Transport Layer				
>>Transport Layer Cause	М		ENUMERATED (Transport Resource Unavailable, Unspecified,)	
>Protocol				
>>Protocol Cause	M		ENUMERATED (Transfer Syntax Error, Abstract Syntax Error (Reject), Abstract Syntax Error (Ignore and Notify), Message not Compatible with Receiver State, Semantic Error, Unspecified, Abstract Syntax Error (Falsely Constructed Message),)	
>Misc				
>>Misc Cause	М		ENUMERATED (Processing Overload, Hardware Failure, O&M Intervention, Unspecified,)	

Table 20

The meaning of the different cause values is described in the following table. Cause values for information 'not valid' indicates that the information is not valid in the context that it was received.

Radio Network Layer cause	Meaning
Normal	No error has occurred
Connect failed	Connect attempt failed
Network release	Connection released by network
Unspecified	Sent when none of the above cause values applies but still the cause is Radio Network layer related.

9.2.8 Criticality Diagnostics

For further details on how to use the Criticality Diagnostics IE, see annex A.

The *Criticality Diagnostics* IE is sent by the RNC or the CN when parts of a received message have not been comprehended or were missing, or if the message contained logical errors. When applicable, it contains information about which IEs that were not comprehended or were missing.

IE/Group Name	Presence	Range	IE type and reference	Semantics description
Criticality Diagnostics				

IE/Group Name	Presence	Range	IE type and reference	Semantics description
Criticality Diagnostics		-		
>Procedure Code	0		INTEGER (0255)	Procedure Code is to be used if Criticality Diagnostics is part of Error Indication procedure, and not within the response message of the same procedure that caused the error
>Triggering Message	0		ENUMERATED (initiating message, successful outcome, unsuccessful outcome)	The Triggering Message is used only if the Criticality Diagnostics is part of Error Indication procedure.
>Procedure Criticality	0		ENUMERATED(reject, ignore, notify)	This Procedure Criticality is used for reporting the Criticality of the Triggering message (Procedure).
Information Element Criticality Diagnostics		0 to <maxnoo f errors></maxnoo 		
>IE Criticality				
>IE ID	М		INTEGER (065535)	The IE Id of the not understood or missing IE
>Type of Error	М		ENUMERATED(not understood, missing,)	

Range bound	Explanation
Maxnooferrors	Maximum no. of IE errors allowed to be reported with a single
	message. The value for maxnooferrors is 256.

9.3 Message and Information Element Abstract Syntax (with ASN.1)

9.3.0 General

RUA ASN.1 definition conforms with [7] and [8].

The ASN.1 definition specifies the structure and content of RUA messages. RUA messages can contain any IEs specified in the object set definitions for that message without the order or number of occurrence being restricted by ASN.1. However, for this version of the standard, a sending entity shall construct a RUA message according to the PDU definitions module and with the following additional rules (Note that in the following IE means an IE in the object set with an explicit id. If one IE needed to appear more than once in one object set, then the different occurrences have different IE ids):

20

- IEs shall be ordered (in an IE container) in the order they appear in object set definitions.
- Object set definitions specify how many times IEs may appear. An IE shall appear exactly once if the presence field in an object has value "mandatory". An IE may appear at most once if the presence field in an object has value "optional" or "conditional". If in a tabular format there is multiplicity specified for an IE (i.e. an IE list) then in the corresponding ASN.1 definition the list definition is separated into two parts. The first part defines an IE container list where the list elements reside. The second part defines list elements. The IE container list appears as an IE of its own. For this version of the standard an IE container list may contain only one kind of list elements.

If a RUA message that is not constructed as defined above is received, this shall be considered as Abstract Syntax Error, and the message shall be handled as defined for Abstract Syntax error in subclause 10.3.6.

9.3.1 Usage of private message mechanism for non-standard use

The private message mechanism for non-standard use may be used:

- for special operator- (and/or vendor) specific features considered not to be part of the basic functionality, i.e. the functionality required for a complete and high-quality specification in order to guarantee multivendor interoperability;
- by vendors for research purposes, e.g. to implement and evaluate new algorithms/features before such features are proposed for standardisation.

The private message mechanism shall not be used for basic functionality. Such functionality shall be standardised.

9.3.2 Elementary Procedure Definitions

3GPP TS 25.468 version 8.1.0 Release 8

itu-t (0) identified-organization (4) etsi (0) mobileDomain (0)
umts-Access (20) modules (3) rua(5) version1 (1) rUA-PDU-Descriptions (0)}

DEFINITIONS AUTOMATIC TAGS ::=

BEGIN

- --- IE parameter types from other modules. - -IMPORTS Criticality, ProcedureCode FROM RUA-CommonDataTypes Connect, DirectTransfer, Disconnect, ConnectionlessTransfer, ErrorIndication, PrivateMessage FROM RUA-PDU-Contents id-Connect, id-DirectTransfer, id-Disconnect, id-ConnectionlessTransfer, id-ErrorIndication, id-privateMessage FROM RUA-Constants; - --- Interface Elementary Procedure Class - -RUA-ELEMENTARY-PROCEDURE ::= CLASS { &InitiatingMessage &SuccessfulOutcome OPTIONAL, &UnsuccessfulOutcome OPTIONAL, &procedureCode ProcedureCode UNIOUE, &criticality DEFAULT ignore Criticality } WITH SYNTAX { &InitiatingMessage INITIATING MESSAGE &SuccessfulOutcome] [SUCCESSFUL OUTCOME [UNSUCCESSFUL OUTCOME &UnsuccessfulOutcome] PROCEDURE CODE &procedureCode &criticality] [CRITICALITY

```
_ _
  Interface PDU definitions
- -
- -
  RUA-PDU ::= CHOICE {
   initiatingMessage
                        InitiatingMessage,
   successfulOutcome
                        SuccessfulOutcome,
                        UnsuccessfulOutcome,
   unsuccessfulOutcome
   . . .
InitiatingMessage ::= SEQUENCE
   procedureCode RUA-ELEMENTARY-PROCEDURE.&procedureCode
                                                         ({RUA-ELEMENTARY-PROCEDURES}),
   criticality
                 RUA-ELEMENTARY-PROCEDURE.&criticality
                                                         ({RUA-ELEMENTARY-PROCEDURES}{@procedureCode}),
                 RUA-ELEMENTARY-PROCEDURE.&InitiatingMessage ({RUA-ELEMENTARY-PROCEDURES}{@procedureCode})
   value
SuccessfulOutcome ::= SEQUENCE {
   procedureCode RUA-ELEMENTARY-PROCEDURE.&procedureCode
                                                         ({RUA-ELEMENTARY-PROCEDURES}),
                                                         ({RUA-ELEMENTARY-PROCEDURES}{@procedureCode}),
   criticality
                 RUA-ELEMENTARY-PROCEDURE.&criticality
   value
                 RUA-ELEMENTARY-PROCEDURE.&SuccessfulOutcome ({RUA-ELEMENTARY-PROCEDURES}{@procedureCode})
3
UnsuccessfulOutcome ::= SEQUENCE {
   procedureCode RUA-ELEMENTARY-PROCEDURE.&procedureCode
                                                            ({RUA-ELEMENTARY-PROCEDURES}),
                                                            ({RUA-ELEMENTARY-PROCEDURES}{@procedureCode}),
   criticality
                 RUA-ELEMENTARY-PROCEDURE.&criticality
                 RUA-ELEMENTARY-PROCEDURE.&UnsuccessfulOutcome
                                                            ({RUA-ELEMENTARY-PROCEDURES}{@procedureCode})
   value
       **********
- -
-- Interface Elementary Procedure List
  ***********
- -
RUA-ELEMENTARY-PROCEDURES RUA-ELEMENTARY-PROCEDURE ::= {
   RUA-ELEMENTARY-PROCEDURES-CLASS-1
   RUA-ELEMENTARY-PROCEDURES-CLASS-2
   . . .
RUA-ELEMENTARY-PROCEDURES-CLASS-1 RUA-ELEMENTARY-PROCEDURE ::=
   . . .
RUA-ELEMENTARY-PROCEDURES-CLASS-2 RUA-ELEMENTARY-PROCEDURE ::= {
   connectionRequest
   directTransfer |
```

```
disconnectRequest
   connectionlessTransfer
   errorIndication
   privateMessage,
   . . .
۱
    ********
- -
-- Interface Elementary Procedures
- -
  *****
_ _
connectionRequest RUA-ELEMENTARY-PROCEDURE ::= {
   INITIATING MESSAGE
                         Connect
                         id-Connect
   PROCEDURE CODE
   CRITICALITY
                         ignore
}
directTransfer RUA-ELEMENTARY-PROCEDURE ::= {
   INITIATING MESSAGE
                         DirectTransfer
   PROCEDURE CODE
                         id-DirectTransfer
   CRITICALITY
                         ignore
}
disconnectRequest RUA-ELEMENTARY-PROCEDURE ::= {
   INITIATING MESSAGE
                         Disconnect
   PROCEDURE CODE
                         id-Disconnect
   CRITICALITY
                         ignore
}
connectionlessTransfer RUA-ELEMENTARY-PROCEDURE ::= {
   INITIATING MESSAGE
                         ConnectionlessTransfer
   PROCEDURE CODE
                         id-ConnectionlessTransfer
   CRITICALITY
                         ignore
}
errorIndication RUA-ELEMENTARY-PROCEDURE ::= {
                         ErrorIndication
   INITIATING MESSAGE
                         id-ErrorIndication
   PROCEDURE CODE
   CRITICALITY
                         ignore
}
privateMessage RUA-ELEMENTARY-PROCEDURE ::= {
   INITIATING MESSAGE
                         PrivateMessage
   PROCEDURE CODE
                         id-privateMessage
   CRITICALITY
                         ignore
}
```

END

9.3.3 PDU definitions

-- PDU definitions for RUA.

RUA-PDU-Contents {
itu-t (0) identified-organization (4) etsi (0) mobileDomain (0)
umts-Access (20) modules (3) rua(5) version1 (1) rUA-PDU-Contents (1) }

DEFINITIONS AUTOMATIC TAGS ::=

BEGIN

- -

```
CriticalityDiagnostics,
Context-ID,
CN-DomainIndicator,
IntraDomainNasNodeSelector,
RANAP-Message,
Establishment-Cause
```

FROM RUA-IEs

```
ProtocolExtensionContainer{},
ProtocolIE-ContainerList{},
ProtocolIE-Container{},
ProtocolIE-Single-Container{},
PrivateIE-Container{},
RUA-PRIVATE-IES,
RUA-PROTOCOL-EXTENSION,
RUA-PROTOCOL-IES
FROM RUA-Containers
```

```
id-Cause,
id-CriticalityDiagnostics,
id-Context-ID,
id-CN-DomainIndicator,
id-RANAP-Message,
id-IntraDomainNasNodeSelector,
id-Establishment-Cause
```

3GPP TS 25.468 version 8.1.0 Release 8

ETSI TS 125 468 V8.1.0 (2009-04)

FROM RUA-Constants;

}

```
*************
- -
-- Connect
- -
Connect ::= SEQUENCE {
   protocolIEs
                    ProtocolIE-Container
                                             {ConnectIEs} },
   protocolExtensions ProtocolExtensionContainer { {ConnectExtensions} } OPTIONAL,
   . . .
}
ConnectIEs RUA-PROTOCOL-IES ::= {
    ID id-CN-DomainIndicator
                                     CRITICALITY reject TYPE CN-DomainIndicator
                                                                                   PRESENCE mandatory
     ID id-Context-ID
                                     CRITICALITY reject TYPE Context-ID
                                                                                   PRESENCE mandatory }
     ID id-IntraDomainNasNodeSelector
                                                                                   PRESENCE optional }
                                     CRITICALITY ignore TYPE IntraDomainNasNodeSelector
    ID id-Establishment-Cause
                                     CRITICALITY reject TYPE Establishment-Cause
                                                                                   PRESENCE mandatory } |
   { ID id-RANAP-Message
                                     CRITICALITY reject TYPE RANAP-Message
                                                                                   PRESENCE mandatory },
   . . .
}
ConnectExtensions RUA-PROTOCOL-EXTENSION ::= {
   . . .
}
     - -
-- Direct Transfer
- -
DirectTransfer ::= SEQUENCE {
   protocolIEs
                    ProtocolIE-Container
                                            { {DirectTransferIEs} },
   protocolExtensions ProtocolExtensionContainer { {DirectTransferExtensions} }
                                                                       OPTIONAL,
   . . .
}
DirectTransferIEs RUA-PROTOCOL-IES ::= {
    ID id-CN-DomainIndicator
                                     CRITICALITY reject TYPE CN-DomainIndicator
                                                                              PRESENCE mandatory }
    ID id-Context-ID
                                     CRITICALITY reject TYPE Context-ID
                                                                              PRESENCE mandatory }
    ID id-RANAP-Message
                                     CRITICALITY reject TYPE RANAP-Message
                                                                              PRESENCE mandatory },
   . . .
}
DirectTransferExtensions RUA-PROTOCOL-EXTENSION ::= {
   . . .
```

3GPP TS 25.468 version 8.1.0 Release 8

```
- -
-- Disconnect
_ _
  *****
- -
Disconnect ::= SEQUENCE {
  protocolIEs
             ProtocolIE-Container
                                        {DisconnectIEs} },
  protocolExtensions ProtocolExtensionContainer { {DisconnectExtensions} } OPTIONAL,
   . . .
}
DisconnectIEs RUA-PROTOCOL-IES ::= {
    ID id-CN-DomainIndicator
                                 CRITICALITY reject TYPE CN-DomainIndicator
                                                                     PRESENCE mandatory
    ID id-Context-ID
                                 CRITICALITY reject TYPE Context-ID
                                                                      PRESENCE mandatory
   { ID id-Cause
                                 CRITICALITY reject TYPE Cause
                                                                      PRESENCE mandatory
   { ID id-RANAP-Message
                                 CRITICALITY reject TYPE RANAP-Message
                                                                      PRESENCE conditional },
   -- RANAP message shall be included if Cause value is "normal"
   . . .
}
DisconnectExtensions RUA-PROTOCOL-EXTENSION ::= {
   . . .
- -
-- Connectionless Transfer
- -
  *****
ConnectionlessTransfer ::= SEQUENCE {
  protocolIEs
                 ProtocolIE-Container
                                        {ConnectionlessTransferIEs} },
  protocolExtensions ProtocolExtensionContainer { {ConnectionlessTransferExtensions} }
                                                                     OPTIONAL,
   . . .
}
ConnectionlessTransferIEs RUA-PROTOCOL-IES ::= {
   { ID id-RANAP-Message
                                 CRITICALITY reject TYPE RANAP-Message
                                                                      PRESENCE mandatory },
  . . .
}
ConnectionlessTransferExtensions RUA-PROTOCOL-EXTENSION ::= {
   . . .
- -
-- ERROR INDICATION
- -
```

```
ErrorIndication ::= SEQUENCE {
                                        { {ErrorIndicationIEs} },
   protocolIEs ProtocolIE-Container
   protocolExtensions ProtocolExtensionContainer { {ErrorIndicationExtensions} } OPTIONAL,
   . . .
}
ErrorIndicationIEs RUA-PROTOCOL-IES ::= {
    ID id-Cause
                                CRITICALITY ignore TYPE Cause
                                                                           PRESENCE mandatory }
    ID id-CriticalityDiagnostics
                                CRITICALITY ignore TYPE CriticalityDiagnostics
                                                                           PRESENCE optional },
      . . .
}
ErrorIndicationExtensions RUA-PROTOCOL-EXTENSION ::= {
   . . .
}
- -
-- PRIVATE MESSAGE
- -
PrivateMessage ::= SEQUENCE {
   privateIEs
             PrivateIE-Container {{PrivateMessage-IEs}},
   . . .
}
PrivateMessage-IEs RUA-PRIVATE-IES ::= {
   . . .
}
END
```

9.3.4 Information Element definitions

```
IMPORTS
    maxNrOfErrors,
    maxUEs
FROM RUA-Constants
    Criticality,
    ProcedureCode,
    ProtocolIE-ID,
    TriggeringMessage
FROM RUA-CommonDataTypes
    ProtocolExtensionContainer{},
    RUA-PROTOCOL-EXTENSION
FROM RUA-Containers;
CN-DomainIndicator ::= ENUMERATED {
    cs-domain,
    ps-domain
}
Establishment-Cause
                        ::= ENUMERATED {
                            emergency-call,
                            normal-call,
                             . . .
                             }
Context-ID ::= BIT STRING (SIZE(24))
IntraDomainNasNodeSelector ::=
                                                 SEQUENCE {
                                                     CHOICE {
    version
                                                         SEQUENCE
        release99
                                                             CHOICE {
            cn-Type
                gsm-Map-IDNNS
                                                                 Gsm-map-IDNNS,
                ansi-41-IDNNS
                                                                 Ansi-41-IDNNS
        },
                                                         SEQUENCE {
        later
            futurecoding
                                                             BIT STRING (SIZE (15))
}
Gsm-map-IDNNS ::=
                                             SEQUENCE {
    routingbasis
                                                     CHOICE {
        localPTMSI
                                                         SEQUENCE {
            routingparameter
                                                             RoutingParameter
        },
        tMSIofsamePLMN
                                                         SEQUENCE {
            routingparameter
                                                             RoutingParameter
```

l

29

}, tMSIofdifferentPLMN SEQUENCE { routingparameter RoutingParameter }, iMSIresponsetopaging SEQUENCE { routingparameter RoutingParameter }, iMSIcauseUEinitiatedEvent SEOUENCE { routingparameter RoutingParameter }, iMEI SEQUENCE { routingparameter RoutingParameter }, spare2 SEQUENCE { routingparameter RoutingParameter }, SEQUENCE { spare1 routingparameter RoutingParameter } }, -- dummy is not used in this version of the specification and -- it should be ignored by the receiver. dummy BOOLEAN Ansi-41-IDNNS ::= BIT STRING (SIZE (14)) RANAP-Message ::= OCTET STRING RoutingParameter ::= BIT STRING (SIZE (10)) - --- Cause IE - -Cause ::= CHOICE { radioNetwork CauseRadioNetwork, transport CauseTransport, protocol CauseProtocol, CauseMisc, misc . . . CauseRadioNetwork ::= ENUMERATED { normal, connect-failed, network-release, unspecified, . . . CauseTransport ::= ENUMERATED {

```
transport-resource-unavailable,
   unspecified,
   . . .
CauseProtocol ::= ENUMERATED {
   transfer-syntax-error,
   abstract-syntax-error-reject,
   abstract-syntax-error-ignore-and-notify,
   message-not-compatible-with-receiver-state,
   semantic-error,
   unspecified,
   abstract-syntax-error-falsely-constructed-message,
   . . .
CauseMisc ::= ENUMERATED {
   processing-overload,
   hardware-failure,
   o-and-m-intervention,
   unspecified,
   . . .
  - -
-- CriticalityDiagnostics
- -
CriticalityDiagnostics ::= SEQUENCE {
    procedureCode
                             ProcedureCode
    triggeringMessage
                             TriggeringMessage
    procedureCriticality
                             Criticality
    iEsCriticalityDiagnostics CriticalityDiagnostics-IE-List
    iE-Extensions
                             ProtocolExtensionContainer { {CriticalityDiagnostics-ExtIEs} }
    . . .
}
CriticalityDiagnostics-IE-List ::= SEQUENCE (SIZE (1..maxNrOfErrors)) OF
   SEQUENCE {
       iECriticality
                             Criticality,
       iE-ID
                             ProtocolIE-ID,
       typeOfError
                             TypeOfError,
       iE-Extensions
                             ProtocolExtensionContainer { {CriticalityDiagnostics-IE-List-ExtIEs} } OPTIONAL,
       . . .
CriticalityDiagnostics-IE-List-ExtIEs RUA-PROTOCOL-EXTENSION ::= {
   . . .
}
CriticalityDiagnostics-ExtIEs RUA-PROTOCOL-EXTENSION ::= {
   . . .
```

OPTIONAL,

OPTIONAL,

OPTIONAL,

OPTIONAL,

OPTIONAL,

```
}
TypeOfError ::= ENUMERATED {
    not-understood,
    missing,
    ...
}
```

END

9.3.5 Common definitions

```
********
- -
-- Common definitions
- -
RUA-CommonDataTypes {
itu-t (0) identified-organization (4) etsi (0) mobileDomain (0)
umts-Access (20) modules (3) rua(5) version1 (1) rUA-CommonDataTypes (3) }
DEFINITIONS AUTOMATIC TAGS ::=
BEGIN
- -
-- Extension constants
- -
maxPrivateIEs
                              INTEGER ::= 65535
                              INTEGER ::= 65535
maxProtocolExtensions
maxProtocolIEs
                              INTEGER ::= 65535
- -
-- Common Data Types
- -
Criticality
          ::= ENUMERATED { reject, ignore, notify }
Presence
          ::= ENUMERATED { optional, conditional, mandatory }
ProcedureCode
           ::= INTEGER (0..255)
PrivateIE-ID ::= CHOICE {
  local
              INTEGER (0..65535),
  qlobal
              OBJECT IDENTIFIER
```

```
}
ProtocolIE-ID ::= INTEGER (0..maxProtocolIEs)
TriggeringMessage ::= ENUMERATED { initiating-message, successful-outcome, unsuccessful-outcome }
```

END

9.3.6 Constant definitions


```
- -
-- Constant definitions
- -
RUA-Constants {
itu-t (0) identified-organization (4) etsi (0) mobileDomain (0)
umts-Access (20) modules (3) rua(5) version1 (1) rUA-Constants (4) }
DEFINITIONS AUTOMATIC TAGS ::=
BEGIN
IMPORTS
  ProcedureCode,
  ProtocolIE-ID
FROM RUA-CommonDataTypes;
- -
-- Elementary Procedures
- -
id-Connect
                      ProcedureCode ::= 1
id-DirectTransfer
                      ProcedureCode ::= 2
id-Disconnect
                      ProcedureCode ::= 3
id-ConnectionlessTransfer
                      ProcedureCode ::= 4
id-ErrorIndication
                      ProcedureCode ::= 5
id-privateMessage
                      ProcedureCode ::= 6
- -
-- Lists
- -
maxNrOfErrors
                      INTEGER ::= 256
                      INTEGER ::= 64
maxUEs
- -
```

-- IEs

id-Cause	ProtocolIE-ID ::= 1
id-CriticalityDiagnostics	ProtocolIE-ID ::= 2
id-Context-ID	ProtocolIE-ID ::= 3
id-RANAP-Message	ProtocolIE-ID ::= 4
id-IntraDomainNasNodeSelector	ProtocolIE-ID ::= 5
id-Establishment-Cause	ProtocolIE-ID ::= 6
id-CN-DomainIndicator	ProtocolIE-ID ::= 7

END

9.3.7 Container definitions



RUA-PRIVATE-IES ::= CLASS { PrivateIE-ID, &id &criticality Criticality, &Value, &presence Presence } WITH SYNTAX { &id ID CRITICALITY &criticality TYPE &Value PRESENCE &presence } _ _ - -Class Definition for Protocol IEs - -- -- -RUA-PROTOCOL-IES ::= CLASS { ProtocolIE-ID &id UNIQUE, &criticality Criticality, &Value, &presence Presence WITH SYNTAX { &id ID CRITICALITY &criticality TYPE &Value PRESENCE &presence } - -- --- Class Definition for Protocol Extensions - -RUA-PROTOCOL-EXTENSION ::= CLASS { &id ProtocolIE-ID UNIQUE, &criticality Criticality, &Extension, &presence Presence WITH SYNTAX { ID &id &criticality CRITICALITY EXTENSION &Extension PRESENCE &presence }

-- Container for Protocol IEs ProtocolIE-Container {RUA-PROTOCOL-IES : IEsSetParam} ::= SEQUENCE (SIZE (0..maxProtocolles)) OF ProtocolIE-Field {{IEsSetParam}} ProtocolIE-Single-Container {RUA-PROTOCOL-IES : IEsSetParam} ::= ProtocolIE-Field {{IEsSetParam}} ProtocolIE-Field {RUA-PROTOCOL-IES : IEsSetParam} ::= SEQUENCE { id RUA-PROTOCOL-IES.&id ({IEsSetParam}), criticality RUA-PROTOCOL-IES.&criticality ({IEsSetParam}{@id}), ({IEsSetParam}{@id}) value RUA-PROTOCOL-IES.&Value - --- Container Lists for Protocol IE Containers ********** _ _ ProtocolIE-ContainerList {INTEGER : lowerBound, INTEGER : upperBound, RUA-PROTOCOL-IES : IEsSetParam} ::= SEQUENCE (SIZE (lowerBound..upperBound)) OF ProtocolIE-Container {{IEsSetParam}} ************* Container for Protocol Extensions - -- -ProtocolExtensionContainer {RUA-PROTOCOL-EXTENSION : ExtensionSetParam} ::= SEQUENCE (SIZE (1..maxProtocolExtensions)) OF ProtocolExtensionField {{ExtensionSetParam}} ProtocolExtensionField {RUA-PROTOCOL-EXTENSION : ExtensionSetParam} ::= SEQUENCE { id RUA-PROTOCOL-EXTENSION.&id ({ExtensionSetParam}), criticality ({ExtensionSetParam}{@id}), RUA-PROTOCOL-EXTENSION.&criticality ({ExtensionSetParam}{@id}) extensionValue RUA-PROTOCOL-EXTENSION. & Extension } - --- Container for Private IEs - -PrivateIE-Container {RUA-PRIVATE-IES : IEsSetParam } ::=

SEQUENCE (SIZE (1	maxPrivateIEs)) OF	
PrivateIE-Field	{{IEsSetParam}}	
	((
PrivateIE-Field {RUA-PH	RIVATE-IES : IEsSetParam} ::= SEQU	JENCE {
id	RUA-PRIVATE-IES.&id	({IEsSetParam}),
criticality	RUA-PRIVATE-IES.&criticality	({IEsSetParam}{@id}),
value	RUA-PRIVATE-IES.&Value	({IEsSetParam}{@id})
}		

END

9.4 Message transfer syntax

RUA shall use the ASN.1 Basic Packed Encoding Rules (BASIC-PER) Aligned Variant as transfer syntax as specified in ref. [6].

10 Handling of unknown, unforeseen, and erroneous protocol data

10.1 General

Protocol Error cases can be divided into three classes:

- Transfer Syntax Error;
- Abstract Syntax Error;
- Logical Error.

Protocol errors can occur in the following functions within a receiving node:

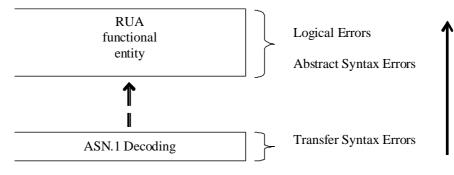


Figure 10: Protocol errors in RUA

The information stated in subclauses 10.2, 10.3 and 10.4, to be included in the message used when reporting an error, is what at minimum shall be included. Other optional information elements within the message may also be included, if available. This is also valid for the case when the reporting is done with a response message. The latter is an exception to what is stated in subclause 4.1.

10.2 Transfer Syntax Error

A Transfer Syntax Error occurs when the receiver is not able to decode the received physical message Transfer syntax errors are always detected in the process of ASN.1 decoding. If a Transfer Syntax Error occurs, the receiver should initiate Error Indication procedure with appropriate cause value for the Transfer Syntax protocol error.

10.3 Abstract Syntax Error

10.3.1 General

An Abstract Syntax Error occurs when the receiving functional RUA entity:

- 1. receives IEs or IE groups that cannot be understood (unknown IE id);
- receives IEs for which the logical range is violated (e.g.: ASN.1 definition: 0 to 15, the logical range is 0 to 10 (values 11 to 15 are undefined), and 12 will be received; this case will be handled as an abstract syntax error using criticality information sent by the originator of the message);
- 3. does not receive IEs or IE groups but according to the specified presence of the concerning object, the IEs or IE groups should have been present in the received message;
- 4. receives IEs or IE groups that are defined to be part of that message in wrong order or with too many occurrences of the same IE or IE group;

5. receives IEs or IE groups but according to the conditional presence of the concerning object and the specified condition, the IEs or IE groups should not have been present in the received message.

Cases 1 and 2 (not comprehended IE/IE group) are handled based on received Criticality information. Case 3 (missing IE/IE group) is handled based on Criticality information and Presence information for the missing IE/IE group specified in the version of the specification used by the receiver. Case 4 (IEs or IE groups in wrong order or with too many occurrences) and Case 5 (erroneously present conditional IEs or IE groups) result in rejecting the procedure.

If an Abstract Syntax Error occurs, the receiver shall read the remaining message and shall then for each detected Abstract Syntax Error act according to the Criticality Information and Presence Information for the IE/IE group due to which Abstract Syntax Error occurred in accordance with subclauses 10.3.4 and 10.3.5. The handling of cases 4 and 5 is specified in subclause 10.3.6.

10.3.2 Criticality Information

In the RUA messages there is criticality information set for individual IEs and/or IE groups. This criticality information instructs the receiver how to act when receiving an IE or an IE group that is not comprehended i.e. the entire item (IE or IE group) which is not (fully or partially) comprehended shall be treated in accordance with its own criticality information as specified in subclause 10.3.4.

In addition, the criticality information is used in case of the missing IE/IE group abstract syntax error (see subclause 10.3.5).

The receiving node shall take different actions depending on the value of the Criticality Information. The three possible values of the Criticality Information for an IE/IE group are:

- Reject IE;
- Ignore IE and Notify Sender;
- Ignore IE.

The following rules restrict when a receiving entity may consider an IE, an IE group or an EP not comprehended (not implemented), and when action based on criticality information is applicable:

- 1. IE or IE group: When one new or modified IE or IE group is implemented for one EP from a standard version, then other new or modified IEs or IE groups specified for that EP in that standard version shall be considered comprehended by the receiving entity (some may still remain unsupported).
- 2. EP: The comprehension of different EPs within a standard version or between different standard versions is not mandated. Any EP that is not supported may be considered not comprehended, even if another EP from that standard version is comprehended, and action based on criticality shall be applied.

10.3.3 Presence Information

For many IEs/IE groups which are optional according to the ASN.1 transfer syntax, RUA specifies separately if the presence of these IEs/IE groups is optional or mandatory with respect to RNS application by means of the presence field of the concerning object of class RUA-PROTOCOL-IES, RUA-PROTOCOL-IES-PAIR, RUA-PROTOCOL-EXTENSION or RUA-PRIVATE-IES.

The presence field of the indicated classes supports three values:

- 1. Optional;
- 2. Conditional;
- 3. Mandatory.

If an IE/IE group is not included in a received message and the presence of the IE/IE group is mandatory or the presence is conditional and the condition is true according to the version of the specification used by the receiver, an abstract syntax error occurs due to a missing IE/IE group.

10.3.4 Not comprehended IE/IE group

10.3.4.1 Procedure Code

The receiving node shall treat the different types of received criticality information of the *Procedure Code* according to the following:

Reject IE:

- If a message is received with a *Procedure Code* marked with "*Reject IE*" which the receiving node does not comprehend, the receiving node shall reject the procedure using the Error Indication procedure.

Ignore IE and Notify Sender:

- If a message is received with a *Procedure Code* marked with "*Ignore IE and Notify Sender*" which the receiving node does not comprehend, the receiving node shall ignore the procedure and initiate the Error Indication procedure.

Ignore IE:

- If a message is received with a *Procedure Code* marked with "*Ignore IE*" which the receiving node does not comprehend, the receiving node shall ignore the procedure.

When using the Error Indication procedure to reject a procedure or to report an ignored procedure it shall include the *Procedure Code* IE, the *Triggering Message* IE, and the *Procedure Criticality* IE in the *Criticality Diagnostics* IE.

10.3.4.1A Type of Message

When the receiving node cannot decode the *Type of Message* IE, the Error Indication procedure shall be initiated with an appropriate cause value.

10.3.4.2 IEs other than the Procedure Code and Type of Message

The receiving node shall treat the different types of received criticality information of an IE/IE group other than the *Procedure Code* IE and *Type of Message* IE according to the following:

Reject IE:

- If a message *initiating* a procedure is received containing one or more IEs/IE groups marked with "*Reject IE*" which the receiving node does not comprehend; none of the functional requests of the message shall be executed. The receiving node shall reject the procedure and report the rejection of one or more IEs/IE groups using the message normally used to report unsuccessful outcome of the procedure. In case the information received in the initiating message was insufficient to determine a value for all IEs that are required to be present in the message used to report the unsuccessful outcome of the procedure, the receiving node shall instead terminate the procedure and initiate the Error Indication procedure.
- If a message *initiating* a procedure that does not have a message to report unsuccessful outcome is received containing one or more IEs/IE groups marked with "*Reject IE*" which the receiving node does not comprehend, the receiving node shall terminate the procedure and initiate the Error Indication procedure.
- If a *response* message is received containing one or more IEs marked with "*Reject IE*" which the receiving node does no comprehend, the receiving node shall consider the procedure as unsuccessfully terminated and initiate local error handling.

Ignore IE and Notify Sender:

- If a message *initiating* a procedure is received containing one or more Ies/IE groups marked with "*Ignore IE and Notify Sender*" which the receiving node does not comprehend, the receiving node shall ignore the content of the not comprehended IEs/IE groups, continue with the procedure as if the not comprehended IEs/IE groups were not received (except for the reporting) using the understood IEs/IE groups, and report in the response message of the procedure that one or more IEs/IE groups have been ignored. In case the information received in the initiating message was insufficient to determine a value for all IEs that are required to be present in the response message, the receiving node shall instead terminate the procedure and initiate the Error Indication procedure.
- if a message *initiating* a procedure that does not have a message to report the outcome of the procedure is received containing one or more IEs/IE groups marked with "*Ignore IE and Notify Sender*" which the receiving node does not comprehend, the receiving node shall ignore the content of the not comprehended IEs/IE groups, continue with the procedure as if the not comprehended IEs/IE groups were not received (except for the reporting) using the understood IEs/IE groups, and initiate the Error Indication procedure to report that one or more IEs/IE groups have been ignored.
- If a *response* message is received containing one or more IEs/IE groups marked with "*Ignore IE and Notify Sender*" which the receiving node does not comprehend, the receiving node shall ignore the content of the not comprehended IE/IE groups, continue with the procedure as if the not comprehended IEs/IE groups were not received (except for the reporting) using the understood IEs/IE groups and initiate the Error Indication procedure.

Ignore IE:

- If a message *initiating* a procedure is received containing one or more IEs/IE groups marked with "*Ignore IE*" which the receiving node does not comprehend, the receiving node shall ignore the content of the not comprehended IEs/IE groups and continue with the procedure as if the not comprehended IEs/IE groups were not received using only the understood IEs/IE groups.
- If a *response* message is received containing one or more IEs/IE groups marked with "*Ignore IE*" which the receiving node does not comprehend, the receiving node shall ignore the content of the not comprehended IEs/IE groups and continue with the procedure as if the not comprehended IEs/IE groups were not received using the understood IEs/IE groups.

When reporting not comprehended IEs/IE groups marked with "*Reject IE*" or "*Ignore IE and Notify Sender*" using a response message defined for the procedure, the *Information Element Criticality Diagnostics* IE shall be included in the *Criticality Diagnostics* IE for each reported IE/IE group. In the *Information Element Criticality Diagnostics* IE the *Repetition Number* IE shall be included and in addition, if the not comprehended IE/IE group is not at message hierarchy level 1 (top level; see annex A) also the *Message Structure* IE shall be included.

When reporting not comprehended IEs/IE groups marked with "*Reject IE*" or "*Ignore IE and Notify Sender*" using the Error Indication procedure, the *Procedure Code* IE, the *Triggering Message* IE, *Procedure Criticality* IE, and the *Information Element Criticality Diagnostics* IE shall be included in the *Criticality Diagnostics* IE for each reported IE/IE group. In the *Information Element Criticality Diagnostics* IE the *Repetition Number* IE shall be included and in addition, if the not comprehended IE/IE group is not at message hierarchy level 1 (top level; see annex A) also the *Message Structure* IE shall be included.

10.3.5 Missing IE or IE group

The receiving node shall treat the missing IE/IE group according to the criticality information for the missing IE/IE group in the received message specified in the version of the present document used by the receiver:

Reject IE:

if a received message *initiating* a procedure is missing one or more IEs/IE groups with specified criticality
 "*Reject IE*"; none of the functional requests of the message shall be executed. The receiving node shall reject the
 procedure and report the missing IEs/IE groups using the message normally used to report unsuccessful outcome
 of the procedure. In case the information received in the initiating message was insufficient to determine a value
 for all IEs that are required to be present in the message used to report the unsuccessful outcome of the
 procedure, the receiving node shall instead terminate the procedure and initiate the Error Indication procedure.

- if a received message *initiating* a procedure that does not have a message to report unsuccessful outcome is missing one or more IEs/IE groups with specified criticality "*Reject IE*", the receiving node shall terminate the procedure and initiate the Error Indication procedure.
- if a received *response* message is missing one or more IEs/IE groups with specified criticality "*Reject IE*, the receiving node shall consider the procedure as unsuccessfully terminated and initiate local error handling.

Ignore IE and Notify Sender:

- if a received message *initiating* a procedure is missing one or more IEs/IE groups with specified criticality "*Ignore IE and Notify Sender*", the receiving node shall ignore that those IEs are missing and continue with the procedure based on the other IEs/IE groups present in the message and report in the response message of the procedure that one or more IEs/IE groups were missing. In case the information received in the initiating message was insufficient to determine a value for all IEs that are required to be present in the response message, the receiving node shall instead terminate the procedure and initiate the Error Indication procedure.
- if a received message *initiating* a procedure that does not have a message to report the outcome of the procedure is missing one or more IEs/IE groups with specified criticality "*Ignore IE and Notify Sender*", the receiving node shall ignore that those IEs are missing and continue with the procedure based on the other IEs/IE groups present in the message and initiate the Error Indication procedure to report that one or more IEs/IE groups were missing.
- if a received *response* message is missing one or more IEs/IE groups with specified criticality "*Ignore IE and Notify Sender*", the receiving node shall ignore that those IEs are missing and continue with the procedure based on the other IEs/IE groups present in the message and initiate the Error Indication procedure to report that one or more IEs/IE groups were missing.

Ignore IE:

- if a received message *initiating* a procedure is missing one or more IEs/IE groups with specified criticality "*Ignore IE*", the receiving node shall ignore that those IEs are missing and continue with the procedure based on the other IEs/IE groups present in the message.
- if a received *response* message is missing one or more IEs/IE groups with specified criticality "*Ignore IE*", the receiving node shall ignore that those IEs/IE groups are missing and continue with the procedure based on the other IEs/IE groups present in the message.

When reporting missing IEs/IE groups with specified criticality "*Reject IE*" or "*Ignore IE and Notify Sender*" using a response message defined for the procedure, the *Information Element Criticality Diagnostics* IE shall be included in the *Criticality Diagnostics* IE for each reported IE/IE group. In the *Information Element Criticality Diagnostics* IE the *Repetition Number* IE shall be included and in addition, if the missing IE/IE group is not at message hierarchy level 1 (top level; see annex A) also the *Message Structure* IE shall be included.

When reporting missing IEs/IE groups with specified criticality "*Reject IE*" or "*Ignore IE and Notify Sender*" using the Error Indication procedure, the *Procedure Code* IE, the *Triggering Message* IE, *Procedure Criticality* IE, and the *Information Element Criticality Diagnostics* IE shall be included in the *Criticality Diagnostics* IE for each reported IE/IE group. In the *Information Element Criticality Diagnostics* IE the *Repetition Number* IE shall be included and in addition, if the missing IE/IE group is not at message hierarchy level 1 (top level; see annex A) also the *Message Structure* IE shall be included.

10.3.6 IEs or IE groups received in wrong order or with too many occurrences or erroneously present

If a message with IEs or IE groups in wrong order or with too many occurrences is received or if IEs or IE groups with a conditional presence are present when the condition is not met (i.e. erroneously present), the receiving node shall behave according to the following:

- If a message *initiating* a procedure is received containing IEs or IE groups in wrong order or with too many occurrences or erroneously present, none of the functional requests of the message shall be executed. The receiving node shall reject the procedure and report the cause value "Abstract Syntax Error (Falsely Constructed Message)" using the message normally used to report unsuccessful outcome of the procedure. In case the information received in the initiating message was insufficient to determine a value for all IEs that are required to be present in the message used to report the unsuccessful outcome of the procedure, the receiving node shall instead terminate the procedure and initiate the Error Indication procedure.

- If a message *initiating* a procedure that does not have a message to report unsuccessful outcome is received containing IEs or IE groups in wrong order or with too many occurrences or erroneously present, the receiving node shall terminate the procedure and initiate the Error Indication procedure, and use cause value "Abstract Syntax Error (Falsely Constructed Message)".
- If a *response* message is received containing IEs or IE groups in wrong order or with too many occurrences or erroneously present, the receiving node shall consider the procedure as unsuccessfully terminated and initiate local error handling.

When determining the correct order only the IEs specified in the specification version used by the receiver shall be considered.

10.4 Logical Error

Logical error situations occur when a message is comprehended correctly, but the information contained within the message is not valid (i.e. semantic error), or describes a procedure which is not compatible with the state of the receiver. In these conditions, the following behaviour shall be performed (unless otherwise specified) as defined by the class of the elementary procedure, irrespective of the criticality information of the IE's/IE groups containing the erroneous values.

Class 1:

Where the logical error occurs in a request message of a class 1 procedure, and the procedure has a message to report this unsuccessful outcome, this message shall be sent with an appropriate cause value. Typical cause values are:

- Semantic Error;
- Message not compatible with receiver state.

Where the logical error is contained in a request message of a class 1 procedure, and the procedure does not have a message to report this unsuccessful outcome, the procedure shall be terminated and the Error Indication procedure shall be initiated with an appropriate cause value. The *Procedure Code* IE and the *Triggering Message* IE within the *Criticality Diagnostics* IE shall then be included in order to identify the message containing the logical error.

Where the logical error exists in a response message of a class 1 procedure, the procedure shall be considered as unsuccessfully terminated and local error handling shall be initiated.

Class 2:

Where the logical error occurs in a message of a class 2 procedure, the procedure shall be terminated and the Error Indication procedure shall be initiated with an appropriate cause value. The *Procedure Code* IE and the *Triggering Message* IE within the *Criticality Diagnostics* IE shall then be included in order to identify the message containing the logical error.

10.5 Exceptions

The error handling for all the cases described hereafter shall take precedence over any other error handling described in the other subclauses of clause 10.

- If any type of error (Transfer Syntax Error, Abstract Syntax Error or Logical Error) is detected in the ERROR INDICATION message, it shall not trigger the Error Indication procedure in the receiving Node but local error handling.
- In case a response message or Error Indication message needs to be returned, but the information necessary to determine the receiver of that message is missing, the procedure shall be considered as unsuccessfully terminated and local error handling shall be initiated.
- If an error that terminates a procedure occurs, the returned cause value shall reflect the error that caused the termination of the procedure even if one or more abstract syntax errors with criticality "ignore and notify" have earlier occurred within the same procedure.

Annex A (informative): Change History

TSG #	TSG Doc.	CR	Rev	Subject/Comment	New
2008-12	RP-080833			Approved at TSG-RAN#42 and placed under change control	8.0.0
2009-01				Editorial corrections, including spec number shown on cover	8.0.1
43	RP-090244	0001		Add Object Identifier for RUA ASN.1	8.1.0
43	RP-090081	0004	1	Clarification on Uniqueness of Context ID	8.1.0
43	RP-090082	0007	2	Adding the definitaion of Iuh Signalling Connection	8.1.0
43	RP-090244	8000		Correction of IE presence in ASN.1	8.1.0
43	RP-090244	0009		Clarification of operation of RUA disconnect	8.1.0

History

	Document history			
V8.0.1	January 2009	Publication		
V8.1.0	April 2009	Publication		