# ETSI TS 128 201 V16.0.0 (2020-10)



# 5G; Charging management; Network slice performance and analytics charging in the 5G System (5GS); Stage 2

(3GPP TS 28.201 version 16.0.0 Release 16)



Reference
DTS/TSGS-0528201vg00

Keywords
5G

#### **ETSI**

650 Route des Lucioles F-06921 Sophia Antipolis Cedex - FRANCE

Tel.: +33 4 92 94 42 00 Fax: +33 4 93 65 47 16

Siret N° 348 623 562 00017 - NAF 742 C Association à but non lucratif enregistrée à la Sous-Préfecture de Grasse (06) N° 7803/88

#### Important notice

The present document can be downloaded from: <u>http://www.etsi.org/standards-search</u>

The present document may be made available in electronic versions and/or in print. The content of any electronic and/or print versions of the present document shall not be modified without the prior written authorization of ETSI. In case of any existing or perceived difference in contents between such versions and/or in print, the prevailing version of an ETSI deliverable is the one made publicly available in PDF format at <a href="https://www.etsi.org/deliver">www.etsi.org/deliver</a>.

Users of the present document should be aware that the document may be subject to revision or change of status.

Information on the current status of this and other ETSI documents is available at

<a href="https://portal.etsi.org/TB/ETSIDeliverableStatus.aspx">https://portal.etsi.org/TB/ETSIDeliverableStatus.aspx</a>

If you find errors in the present document, please send your comment to one of the following services: https://portal.etsi.org/People/CommitteeSupportStaff.aspx

#### **Copyright Notification**

No part may be reproduced or utilized in any form or by any means, electronic or mechanical, including photocopying and microfilm except as authorized by written permission of ETSI.

The content of the PDF version shall not be modified without the written authorization of ETSI.

The copyright and the foregoing restriction extend to reproduction in all media.

© ETSI 2020. All rights reserved.

**DECT™**, **PLUGTESTS™**, **UMTS™** and the ETSI logo are trademarks of ETSI registered for the benefit of its Members. **3GPP™** and **LTE™** are trademarks of ETSI registered for the benefit of its Members and of the 3GPP Organizational Partners.

oneM2M<sup>™</sup> logo is a trademark of ETSI registered for the benefit of its Members and of the oneM2M Partners.

GSM® and the GSM logo are trademarks registered and owned by the GSM Association.

# Intellectual Property Rights

#### **Essential patents**

IPRs essential or potentially essential to normative deliverables may have been declared to ETSI. The information pertaining to these essential IPRs, if any, is publicly available for **ETSI members and non-members**, and can be found in ETSI SR 000 314: "Intellectual Property Rights (IPRs); Essential, or potentially Essential, IPRs notified to ETSI in respect of ETSI standards", which is available from the ETSI Secretariat. Latest updates are available on the ETSI Web server (https://ipr.etsi.org/).

Pursuant to the ETSI IPR Policy, no investigation, including IPR searches, has been carried out by ETSI. No guarantee can be given as to the existence of other IPRs not referenced in ETSI SR 000 314 (or the updates on the ETSI Web server) which are, or may be, or may become, essential to the present document.

#### **Trademarks**

The present document may include trademarks and/or tradenames which are asserted and/or registered by their owners. ETSI claims no ownership of these except for any which are indicated as being the property of ETSI, and conveys no right to use or reproduce any trademark and/or tradename. Mention of those trademarks in the present document does not constitute an endorsement by ETSI of products, services or organizations associated with those trademarks.

# **Legal Notice**

This Technical Specification (TS) has been produced by ETSI 3rd Generation Partnership Project (3GPP).

The present document may refer to technical specifications or reports using their 3GPP identities. These shall be interpreted as being references to the corresponding ETSI deliverables.

The cross reference between 3GPP and ETSI identities can be found under http://webapp.etsi.org/key/queryform.asp.

# Modal verbs terminology

In the present document "shall", "shall not", "should", "should not", "may", "need not", "will", "will not", "can" and "cannot" are to be interpreted as described in clause 3.2 of the <u>ETSI Drafting Rules</u> (Verbal forms for the expression of provisions).

"must" and "must not" are NOT allowed in ETSI deliverables except when used in direct citation.

# Contents

Intelle	ectual Property Rights	2
Legal	Notice	2
Moda	ıl verbs terminology	2
Forew	vord	5
1	Scope	7
2	References	7
3	Definitions of terms, symbols and abbreviations	
3.1	Terms	
3.2	Symbols	8
3.3	Abbreviations	8
4	Architecture considerations	9
4.1	High-level Description	9
4.1.1	Network slice charging architecture	9
4.2	Network Slice performance and analytics charging architecture	9
4.2.1	High level network slice performance and analytics architecture	
4.2.2	Converged charging architecture	10
5	Network slice performance and analytics charging principles and scenarios	11
5.1	Network slice performance and analytics charging principles	
5.1.1	General	
5.1.2	Requirements	
5.1.3	Network slice performance and analytics charging information	
5.1.4	NWDAF discovery	
5.1.5	CHF selection	
5.2	Network slice performance and analytics charging scenarios	
5.2.1	Basic principles	
5.2.1.1	1 1	
5.2.1.2	2 Applicable triggers in network slice performance and analytics charging	12
5.2.2	Message flows	
5.2.2.1	1 General	13
5.2.2.2		
5.2.2.2	2.1 General	13
5.2.2.2		
5.2.2.3	Network Slice data analytics subscription from NWDAF	14
5.2.2.3		
5.2.2.3		
5.2.2.4		
5.2.2.4		
5.2.2.4		
5.2.3	CDR generation	
5.2.3.1		
5.2.3.2	ee .	
5.2.3.2		
5.2.3.2	86 6	
5.2.4	Ga record transfer flows	
5.2.5	Bns CDR file transfer	17
6	Definition of charging information	
6.1	Data description for network slice performance and analytics charging	17
6.1.1	Message contents	17
6.1.1.1	1 General	17
6.1.1.2		
6.1.1.3	3 Charging data response message	19
6.1.2	Ga message contents	19

6.1.3	CDR description on the B <sub>ns</sub> interface	19
6.1.3.1	General	19
6.1.3.2	Network slice performance and analytics CHF CDR data	19
6.2	Network slice performance and analytics charging specific parameters	
6.2.1	Definition of network slice performance and analytics charging information	20
6.2.1.1	General	20
6.2.1.2	Definition of Performance and Analytics Charging Information	20
6.2.1.3	Definition of NSPA Container Information	21
6.2.2	Formal network slice performance and analytics charging parameter description	21
6.2.2.1	Network slice performance and analytics CHF CDR parameters	21
6.2.2.2	Network slice performance and analytics resources attributes	21
6.2.3	Detailed message format for converged charging	21
6.3	Bindings for network slice performance and analytics converged charging	22
Annex	A (informative): Change history	23
History		24

### **Foreword**

This Technical Specification has been produced by the 3rd Generation Partnership Project (3GPP).

The contents of the present document are subject to continuing work within the TSG and may change following formal TSG approval. Should the TSG modify the contents of the present document, it will be re-released by the TSG with an identifying change of release date and an increase in version number as follows:

Version x.y.z

where:

- x the first digit:
  - 1 presented to TSG for information;
  - 2 presented to TSG for approval;
  - 3 or greater indicates TSG approved document under change control.
- Y the second digit is incremented for all changes of substance, i.e. technical enhancements, corrections, updates, etc.
- z the third digit is incremented when editorial only changes have been incorporated in the document.

In the present document, modal verbs have the following meanings:

shall indicates a mandatory requirement to do somethingshall not indicates an interdiction (prohibition) to do something

The constructions "shall" and "shall not" are confined to the context of normative provisions, and do not appear in Technical Reports.

The constructions "must" and "must not" are not used as substitutes for "shall" and "shall not". Their use is avoided insofar as possible, and they are not used in a normative context except in a direct citation from an external, referenced, non-3GPP document, or so as to maintain continuity of style when extending or modifying the provisions of such a referenced document.

**Should** indicates a recommendation to do something

**should not** indicates a recommendation not to do something

may indicates permission to do something

**need not** indicates permission not to do something

The construction "may not" is ambiguous and is not used in normative elements. The unambiguous constructions "might not" or "shall not" are used instead, depending upon the meaning intended.

Can indicates that something is possiblecannot indicates that something is impossible

The constructions "can" and "cannot" are not substitutes for "may" and "need not".

Will indicates that something is certain or expected to happen as a result of action taken by an agency

the behaviour of which is outside the scope of the present document

will not indicates that something is certain or expected not to happen as a result of action taken by an

agency the behaviour of which is outside the scope of the present document

might indicates a likelihood that something will happen as a result of action taken by some agency the

behaviour of which is outside the scope of the present document

might not indicates a likelihood that something will not happen as a result of action taken by some agency

the behaviour of which is outside the scope of the present document

In addition:

is (or any other verb in the indicative mood) indicates a statement of fact

is not (or any other negative verb in the indicative mood) indicates a statement of fact

The constructions "is" and "is not" do not indicate requirements.

# 1 Scope

The present document is part of a series of documents that specify charging aspects of network slicing.

The present document includes the charging aspects of network slice performance and analytics, including charging scenarios, data and way of data transfer specific for the network slice.

The architecture for network slice charging follows common architecture and concepts specified in TS 32.240 [1].

The charging aspect of network slice charging on PDU session charging is specified in TS 32.255 [15].

The network slice performance and analytics charging collects and processes charging information related to performance metrics of a network slice.

All references, abbreviations, definitions, descriptions, principles and requirements, used in the present document, that are common across 3GPP TSs, are defined in TR 21.905 [100]. Charging management in 3GPP networks/domains, services or subsystems are provided in the umbrella TS 32.240 [1] and are copied into clause 3 of the present document for ease of reading. Finally, those items that are specific to the present document are defined exclusively in the present document.

### 2 References

[58] - [99]

Void.

The following documents contain provisions which, through reference in this text, constitute provisions of the present document.

- References are either specific (identified by date of publication, edition number, version number, etc.) or non-specific.
- For a specific reference, subsequent revisions do not apply.
- For a non-specific reference, the latest version applies. In the case of a reference to a 3GPP document (including a GSM document), a non-specific reference implicitly refers to the latest version of that document *in the same Release as the present document*.

[1]	3GPP TS 32.240: "Telecommunication management; Charging management; Charging architecture and principles".
[2] - [14]	Void
[15]	3GPP TS 32.255: "Telecommunication management; Charging management; 5G data connectivity domain charging; Stage 2".
[16] - [49]	Void.
[50]	3GPP TS 32.290: "Telecommunication management; Charging management; 5G system; Services, operations and procedures of charging using Service Based Interface (SBI)".
[51]	3GPP TS 32.291: "Telecommunication management; Charging management; 5G system; Charging service, stage 3".
[52] - [54]	Void.
[55]	3GPP TS 32.295: "Telecommunication management; Charging management; Charging Data Record (CDR) transfer".
[56]	3GPP TS 32.297: "Telecommunication management; Charging management; Charging Data Record (CDR) file format and transfer".
[57]	3GPP TS 32.298: "Telecommunication management; Charging management; Charging Data Record (CDR) parameter description".

[100]	3GPP TR 21.905: "Vocabulary for 3GPP Specifications".
[101] - [149]	Void.
[150]	3GPP TS 23.288: "Architecture enhancements for 5G System (5GS) to support network data analytics services".
[151] - [199]	Void.
[200]	3GPP TS 28.202: "Charging management; Network slice management charging in the 5G System (5GS); Stage 2".
[201] - [249]	Void.
[250]	3GPP TS 28.533: "Management and orchestration; Architecture framework".
[251]	3GPP TS 28.532: "Management and orchestration; Generic management services".
[252] - [270]	Void.
[271]	3GPP TS 28.554: "Management and orchestration; 5G end to end Key Performance Indicators (KPI)".
[272] - [299]	Void.
[300]	3GPP TS 29.510: "5G System; Network function repository services; Stage 3".
[301] - [400]	Void.
[401] - [499]	Void.
[500]	GSMA NG.116: "Generic Network Slice Template".

# 3 Definitions of terms, symbols and abbreviations

#### 3.1 Terms

For the purposes of the present document, the terms given in 3GPP TR 21.905 [100] and the following apply. A term defined in the present document takes precedence over the definition of the same term, if any, in 3GPP TR 21.905 [100].

# 3.2 Symbols

For the purposes of the present document, the following symbols apply:

Bns Reference point for the CDR file transfer from the network slice CGF to the BD.

Ga Reference point for CDR transfer between a CDF and the CGF.

Nchf Service based interface exhibited by CHF.
Nnwdaf Service based interface exhibited by NWDAF.

#### 3.3 Abbreviations

For the purposes of the present document, the abbreviations given in 3GPP TR 21.905 [100] and the following apply. An abbreviation defined in the present document takes precedence over the definition of the same abbreviation, if any, in 3GPP TR 21.905 [100].

CEF Charging Enablement Function
CGF Charging Gateway Function
CHF Charging Function
MnS Management Service

NSPA Network Slice Performance and Analytics NWDAF Network Data Analytics Function

PEC Post Event Charging

### 4 Architecture considerations

# 4.1 High-level Description

### 4.1.1 Network slice charging architecture

The architecture for network slice charging follows common architecture and concepts specified in TS 32.240 [1].

The network slice charging shall support charging of network slice management specified in TS 28.202 [200] and performance and analytics based charging in the present document.

The NWDAF is part of the architecture specified in TS 23.501 [2] and the figure 4.1.1-1 shows the Network Data Analytics Exposure architecture specified in TS 23.288 [150].

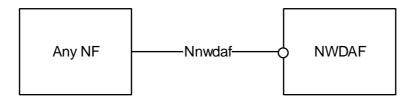


Figure 4.1.1-1: Network Data Analytics Exposure architecture

The figure 4.1.1-2 shows the management service which offers management capabilities, specified in TS 28.533 [250] clause 4.

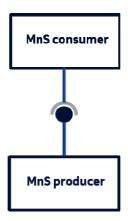


Figure 4.1.1-2: Management Service

# 4.2 Network Slice performance and analytics charging architecture

# 4.2.1 High level network slice performance and analytics architecture

The scope of the present document is network slice performance and analytics charging, the details for other type of network slice charging are defined in TS 32.255 [15] and TS 28.202 [200].

### 4.2.2 Converged charging architecture

The architectural options for network slice performance and analytics converged charging are depicted in figure 4.2.2-1.

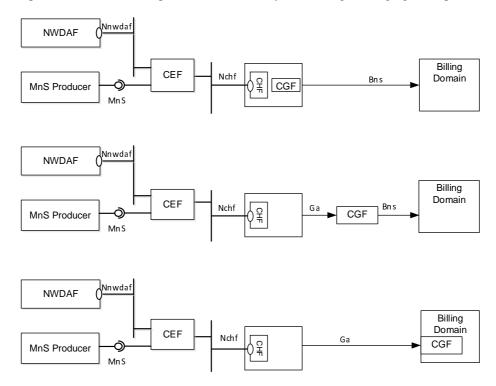


Figure 4.2.2-1: Network slice performance and analytics converged charging architecture

The Charging Enablement Function (CEF):

- subscribes to notifications by consuming management services or services exposed by other functions, for receiving required charging information from the services.
- determines the occurrence of chargeable events. When it determines that a chargeable event has occurred it then triggers charging by consuming the Nchf services.

Charging information addressed by the CEF in the present document, are related to performance and analytics for network slices.

The MnS producer is defined in TS 28.533 [250]: the MnS producer in the present document is the producer of performance MnS.

For network slice performance and analytics converged charging the CEF is a consumer of either one or both:

- performance management service (MnS) for network slice exposed by the MnS Producer, specified in TS 28.532 [253];
- Network Data Analytics service (Nnwdaf) for network slice exposed by the Network Data Analytics Function (NWDAF), described in TS 23.288 [150].

And the CEF is a consumer of:

- charging (Nchf) service.

The general architecture components can be found in TS 32.240 [1].

Ga is described in clause 5.2.4 and Bns in clause 5.2.5 of the present document, and Nchf is described in TS 32.290 [50].

# Network slice performance and analytics charging principles and scenarios

# 5.1 Network slice performance and analytics charging principles

#### 5.1.1 General

Performance and analytics based charging shall be achieved by subscription to the performance metrics or analytics information of a specific network slice and report them to CHF for charging purpose. The detail of performance and analytics information is specified in the clause 5.1.3.

Network slice performance and analytics charging shall support collection of network slice performance metrics related to network slice charging based on network slice performance and analytics charging requirements.

#### 5.1.2 Requirements

The following are high-level charging requirements specific to the network slice performance and analytics charging:

- The CEF shall support subscription to specific network slice performance and analytics information.
- The CEF shall support reporting charging information based on network slice performance and analytics information.
- The CEF shall support reporting performance and analytics charging information per network slice.
- The CEF shall support PEC scenario to report performance and analytics charging information.

### 5.1.3 Network slice performance and analytics charging information

The following is a non-exhaustive list related to one or more of the performance and analytics inputs relevant to charging for network slice:

- Latency as defined in clause 6.3, TS 28.554 [271]
- Throughput as defined in clause 6.3, TS 28.554 [271]
- Maximum packet loss rate as defined in GSMA NG.116 [500]
- Service Experience statistics information as defined in clause 6.4, TS 23.288 [150]
- The number of PDU sessions as defined in clause 6.4, TS 28.554 [271]
- The number of registered subscribers as defined in clause 6.2, TS 28.554 [271]
- Load level information as defined in clause 6.3, TS 23.288 [150].

### 5.1.4 NWDAF discovery

The NWDAF service discovery by the CEF is specified in TS 29.510 [300].

#### 5.1.5 CHF selection

The CHF selection, i.e. CHF address determination, by the CEF is done based on the following and with this priority order (highest to lowest):

- NRF based discovery;
- pre-configured CHF address in the CEF.

# 5.2 Network slice performance and analytics charging scenarios

#### 5.2.1 Basic principles

#### 5.2.1.1 General

Network slice performance and analytics charging is performed by the CEF interacting with CHF using Nchf specified in TS 32.290 [50] and TS 32.291 [51]. In order to provide the data required for the charging management activities outlined in TS 32.240 [1], the CEF shall be able to perform converged charging for each of the following:

- the performance and analytics information obtained from NWDAF.
- the performance and analytics information obtained from MnS;

The CEF shall be able to obtain performance and analytics information from the NWDAF and/or MnS as follows:

- The Subscribe/Notify are exchanged between the CEF and the NWDAF using the Nnwdaf service. The interactions are issued by the CEF towards the NWDAF when certain conditions are met.
- The Subscribe/Notify are exchanged between the CEF and the MnS producer. The interactions are issued by the CEF when certain conditions are met.

The CEF shall be able to perform converged charging by interacting with CHF, for charging data related to network slice performance and analytics. The Charging Data Request and Charging Data Response are exchanged between the CEF and the CHF, based on PEC scenarios specified in TS 32.290 [50]. The Charging Data Request is issued by the CEF towards the CHF when certain conditions (chargeable events) are met.

The charging information is collected per Single Network Slice Selection Assistance Information (S-NSSAI).

The services provided by NWDAF are defined in the TS 23.288[150] and the services provided by MnS producer are defined in the TS 28.533 [250]. The charging functionalities for network slice performance and analytics, i.e. CEF functionality, charging events and charging procedures, are defined in the following clauses.

Whether performance and analytics charging for an S-NSSAI in the CEF is active or not is based on configuration. Which performance and analytics information is obtained from NWDAF or MnS by the CEF is based on configuration.

The configuration may be per S-NSSAI, detailed information about the configuration or provisioning of the configuration is outside the present document.

The contents and purpose of each charging event that triggers interaction with CHF, as well as the chargeable events that trigger them, are described in clauses 5.2.2.

A detailed formal description of the converged charging parameters to CHF defined in the present document can be found in TS 32.291 [51].

A detailed formal description of the CDR parameters defined in the present document can be found in TS 32.298 [57].

#### 5.2.1.2 Applicable triggers in network slice performance and analytics charging

Triggers for CEF to invoke a Charging Data Request [Event] towards the CHF are defined as following trigger conditions.

When a charging event is issued towards the CHF, it includes details such as Single Network Slice Selection Assistance Information (S-NSSAI). Table 5.2.1.2-1 summarizes the set of default trigger conditions and their category which shall be supported by the CEF.

Table 5.2.1.2-1: Default Trigger conditions in CEF

Trigger Conditions	Trigger level	Default category	CHF allowed to change category	CHF allowed to enable and disable	Message when "immediate reporting" category
Notify event for a subscription	-	Deferred	Not Applicable	Not Applicable	Charging Data Request [Event]
Expiry of time limit per S- NSSAI	-	Immediate	Not Applicable	Not Applicable	Charging Data Request [Event]
Threshold reached for a performance indicator (e.g. load level per S-NSSAI)	-	Immediate	Not Applicable	Not Applicable	Charging Data Request [Event]
Limit reached for number of notify events per subscription made by CEF	-	Immediate	Not Applicable	Not Applicable	Charging Data Request [Event]
Limit reached for number of notify events per S-NSSAI	-	Immediate	Not Applicable	Not Applicable	Charging Data Request [Event]

NOTE 1: In addition, there may be operator specific triggers.

NOTE 2: The threshold and limit is default configured and updated based on the configuration.

The CDR generation mechanism processed by the CHF upon receiving Charging Data Request [Event] issued by the CEF for these chargeable events, is specified in clause 5.2.3.

### 5.2.2 Message flows

#### 5.2.2.1 General

The message flows in the present document specify the interaction for performance and analytics charging functionality, based on the performance and analytics information from NWDAF and MnS.

The charging interaction is based on Charging Data Request /Response messages specified in TS 32.290 [50], exchanged between the CEF and the CHF.

One source of performance and analytics information is based on the messages specified in TS 23.288 [150], exchanged between the CEF and NWDAF.

Another source of performance and analytics information is based on the messages specified in TS 28.532 [251], exchanged between the CEF and MnS.

#### 5.2.2.2 Analytics and performance charging from CEF

#### 5.2.2.2.1 General

The clause below describes analytics and performance charging from CEF scenarios.

#### 5.2.2.2.2 General analytics and performance charging – PEC

The following figure 5.2.2.2-1 describes analytics and performance charging:

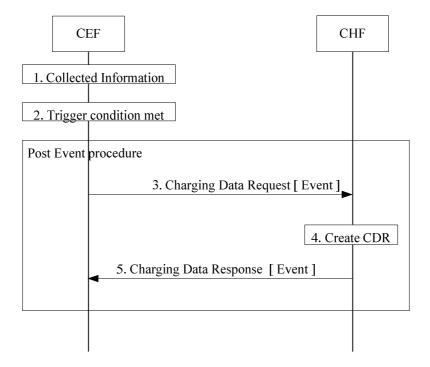


Figure 5.2.2.2.1: Analytics and performance reporting

- 1) Collection of analytics and performance information: Collection of information related to the network slice analytics and performance is done by the CEF.
- 2) **Trigger condition met:** the CEF determines based on the collected information and the trigger conditions that a report of charging information to the CHF is needed.
- 3) Charging Data Request [Event]: The CEF generates charging data related to the collected information and sends the charging data request for the CHF to process the related charging data for CDR generation purpose.
- 4) Create CDR: the CHF stores received information and creates a CDR related to the event.
- 5) Charging Data Response [Event]: The CHF informs the CEF on the result of the request.

#### 5.2.2.3 Network Slice data analytics subscription from NWDAF

#### 5.2.2.3.1 General

The clause below describes network data analytics subscription scenarios. The CEF acts as a NWDAF Service Consumer and uses the Nnwdaf\_AnalyticsSubscription service to subscribe to the applicable analytics information required for the chargeable events, based on clause 6.1.1 in TS 23.288 [150].

#### 5.2.2.3.2 Network slice performance and analytics information Subscribe/Notify

The following figure 5.2.2.3.2-1 procedure is used by CEF to subscribe/unsubscribe at NWDAF to be notified on performance and analytics information, using Nnwdaf\_AnalyticsSubscription service for Network Slice defined in TS 23.288 [150].

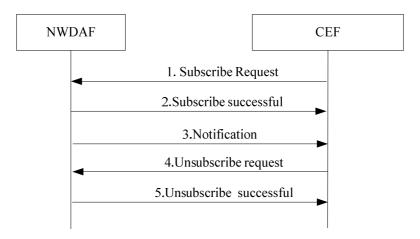


Figure 5.2.2.3.2-1: Analytics and performance from NWDAF

- 1) Subscribe Request: the CEF decides to start the collection of performance and analytics information and subscribes to performance and analytics information from NWDAF with the performance indicator, S-NSSAI and subscription condition (e.g. Start time, stop time).
- 2) Subscribe Respond: the NWDAF responses the subscription successful.
- **3) Notification:** based on the subscription of performance and analytics information, the NWDAF notifies the CEF with the performance and analytics information.

NOTE: There might be several "notification" during the subscription.

- 4) Unsubscribe Request: the CEF cancels the subscription to performance and analytics information.
- 5) Unsubscribe Respond: the NWDAF responses the unsubscription successful.

The CEF could update the subscription during the duration of the subscription.

#### 5.2.2.4 Network slice performance and analytics subscription using MnS

#### 5.2.2.4.1 General

CEF may support subscription to network slice performance information using MnS. The clauses below describes message flow of network slice performance and analytics charging using MnS defined in clause 11.3.1 in TS 28.532 [251] (e.g. Subscribe operation, unsubscribe operation and notifyFileReady).

#### 5.2.2.4.2 Network slice performance and analytics information Subscribe/Notify

The following figure 5.2.2.4.2-1 procedure is used by CEF to subscribe/unsubscribe the performance and analytics information using MnS.

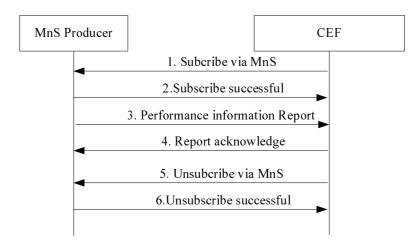


Figure 5.2.2.4.2-1: Performance and analytics information from MnS Producer

- 1) Subscribe Request: The CEF decides to start the collection of performance and analytics information and subscribes to performance and analytics information using MnS with the performance indicator, S-NSSAI and subscription condition (e.g. Start time, stop time).
- 2) Subscribe Respond: the MnS producer responses the subscription successful.
- **3) Notification:** Based on the subscription of performance and analytics information, the MnS producer notifies the CEF with the performance and analytics information.

NOTE: There might be several "notification" during the subscription.

- 4) Notification Acknowledge: the CEF sends the acknowledge notification.
- 5) Unsubscribe Request: the CEF cancels the subscription to performance and analytics information.
- 6) Unsubscribe Respond: the MnS producer responses the unsubscription successful.

The CEF could update the subscription during the duration of the subscription

### 5.2.3 CDR generation

#### 5.2.3.1 Introduction

The network slice performance and analytics CHF CDRs are generated by the CHF to collect charging information that they subsequently transfer to the Charging Gateway Function (CGF).

The following clauses describe in detail the conditions for generating the network slice performance and analytics CHF CDR, which shall be supported by the CHF.

#### 5.2.3.2 Triggers for CHF CDR

#### 5.2.3.2.1 General

A network slice performance and analytics CHF CDR is used to capture charging information related to network slice performance and analytics chargeable events for PEC.

#### 5.2.3.2.2 Triggers for CHF CDR generation

A network slice performance and analytics CHF CDR is generated by the CHF for each received Charging Data Request [Event].

#### 5.2.4 Ga record transfer flows

Details of the Ga protocol application are specified in TS 32.295 [55].

#### 5.2.5 Bns CDR file transfer

Details of the Bns protocol application are specified in TS 32.297 [56].

# 6 Definition of charging information

# 6.1 Data description for network slice performance and analytics charging

#### 6.1.1 Message contents

#### 6.1.1.1 General

The Charging Data Request and Charging Data Response are specified in clause 5.1.2.2.1 of TS 32.290 [50].

Table 6.1.1.1-1 describes the use of these messages for network slice performance and analytics charging.

Table 6.1.1.1-1: network slice performance and analytics charging messages reference table

Message	Source	Destination
Charging Data Request	CEF	CHF
Charging Data Response	CHF	CEF

The following clauses describe the different fields used in the Charging Data messages and the category in the tables is used according to the charging data configuration defined in clause 5.4 of TS 32.240 [1].

### 6.1.1.2 Charging Data Request message

Table 6.1.1.2-1 illustrates the basic structure of a Charging Data Request message from the CEF as used for performance and analytics based charging.

Table 6.1.1.2-1: Charging Data Request message contents

Information Element	Category for converged charging	Description
Session Identifier	Oc	Described in TS 32.290 [57].
Subscriber Identifier	Ом	This field is not applicable.
Tenant Identifier	Ом	This field if present is the identifier of
		subscriber of network slice.
NF Consumer Identification	M	Described in TS 32.290 [57].
NF Functionality	M	Described in TS 32.290 [57].
NF Name	O <sub>C</sub>	Described in TS 32.290 [57].
NF Address	Oc	Described in TS 32.290 [57].
NF PLMN ID	Oc	Described in TS 32.290 [57].
Invocation Timestamp	M	Described in TS 32.290 [57].
Invocation Sequence Number	-	This field is not applicable.
Retransmission Indicator	-	This field is not applicable.
One-time Event	Oc	Described in TS 32.290 [57].
One-time Event Type	Oc	Described in TS 32.290 [57].
Notify URI	-	This field is not applicable.
Service Specification	Oc	Described in TS 32.290 [57].
Information		
Triggers	Oc	Described in TS 32.290 [57].
Multiple Unit Usage	Ом	Described in TS 32.290 [57], with the
		exception that quota management is
		not applicable.
Rating Group	M	Described in TS 32.290 [57]
Requested Unit	-	This field is not applicable.
Used Unit Container	Oc	Described in TS 32.290 [57]
Service Identifier	-	This field is not applicable.
Quota management Indicator	-	This field is not applicable.
Triggers	Oc	This field is described in TS 32.290
		[57] and holds the network slice
		performance and analytics specific
		triggers described in clause 5.2.1.
Trigger Timestamp	Oc	Described in TS 32.290 [57]
Time	-	This field is not applicable.
Total Volume	-	This field is not applicable.
Uplink Volume	-	This field is not applicable.
Downlink Volume	-	This field is not applicable.
Service Specific Unit	-	This field is not applicable.
Event Time Stamps	-	This field is not applicable.
Local Sequence Number	Ом	Described in TS 32.290 [57]
NSPA Container	Oc	This field holds the network slice
Information		performance and analytics container
		specific information described in
		clause 6.2.1.x.
NSPA Charging Information	Oc	This field holds the network slice
		information, which is reported to the
		CHF described in clause 6.2.1.2.

#### 6.1.1.3 Charging data response message

Table 6.1.1.3-1 illustrates the basic structure of a Charging Data Response message from the CEF as used for performance and analytics based charging.

Table 6.1.1.3-1: Charging Data Response message contents

Information Element	Category for converged charging	Description
Session Identifier	Oc	Described in TS 32.290 [57].
Invocation Timestamp	M	Described in TS 32.290 [57].
Invocation Result	Oc	Described in TS 32.290 [57].
Invocation Sequence Number	-	This field is not applicable.
Session Failover	Oc	Described in TS 32.290 [57].
Triggers	-	This field is not applicable.
Multiple Unit Information	-	This field is not applicable.

## 6.1.2 Ga message contents

Details of the Ga message contents are specified in TS 32.295 [55].

#### 6.1.3 CDR description on the B<sub>ns</sub> interface

#### 6.1.3.1 General

This clause describes the CDR content and format generated for performance and analytics based charging.

The following table provide a brief description of each CDR parameter. The category in the tables is used according to the charging data configuration defined in clause 5.4 of TS 32.240 [1]. Full definitions of the CDR parameters, sorted by the name in alphabetical order, are provided in TS 32.298 [57].

#### 6.1.3.2 Network slice performance and analytics CHF CDR data

If enabled, network slice performance and analytics CDRs shall be produced for each network slice (i.e. S-NSSAI).

The fields of network slice performance and analytics CHF CDR are specified in table 6.1.3.2-1.

Table 6.1.3.2-1: Network slice performance and analytics CHF record data

Field	Category	Description	
Record Type	М	CHF record.	
Recording Network Function ID	Ом	This field holds the name of the recording entity, i.e. the CHF id.	
Tenant Identifier	Ом	This field if present is the identifier of subscriber of network slice	
NF Consumer Information	M	This field holds the information of the CEF that used the charging service.	
NF Functionality	M	This field contains the function of the node (i.e. CEF)	
NF Name	Oc	This field holds the name of the CEF used.	
NF Address	Oc	This field holds the IP Address of the CEF used.	
NF PLMN ID	Oc	This field holds the PLMN identifier (MCC MNC) of the CEF.	
List of Multiple Unit Usage	Ом	This field holds a list of changes in charging conditions for one single	
		Network Slice Selection Assistance. The list is categorized per rating	
		group. Each change is time stamped.	
Rating Group	Ом	This filed holds the rating group.	
Used Unit Container	O <sub>C</sub>	This field holds the information connected to the reported network slice.	
Triggers	Oc	This field holds the reason for closing the used unit container.	
Trigger Timestamp	Oc	This field holds the timestamp of the trigger.	
Local Sequence Number	М	This field holds the container sequence number.	
NSPA Container Information	Oc	This field holds the network slice performance and analytics container specific information described in clause 6.2.1.x	
NSPA Charging Information	Ом	This field holds the network slice performance and analytics charging information defined in clause 6.2.1.2.	
Record Opening Time	М	Described in TS 32.298 [57].	
Duration	М	Described in TS 32.298 [57].	
Record Sequence Number	С	Described in TS 32.298 [57].	
Cause for Record Closing	M	Described in TS 32.298 [57].	
Local Record Sequence Number	Ом	Described in TS 32.298 [57].	
Record Extensions	Oc	Described in TS 32.298 [57].	

# 6.2 Network slice performance and analytics charging specific parameters

# 6.2.1 Definition of network slice performance and analytics charging information

#### 6.2.1.1 General

The Charging Information parameter used for network slice performance and analytics charging is provided in the following clauses.

#### 6.2.1.2 Definition of Performance and Analytics Charging Information

Specific charging information used for network slice performance and analytics charging is provided within the Performance and Analytics Charging Information.

The detailed structure of the Performance and Analytics Charging Information can be found in table 6.2.1.2.1.

Table 6.2.1.2-1: Structure of NSPA Charging Information

Information Element	Category	Description
Single NSSAI	M	This field holds network slice information the performance and
		analytics information belongs to.

#### 6.2.1.3 Definition of NSPA Container Information

Specific charging information used for network slice performance and analytics charging is provided within the NSPA Container Information.

The detailed structure of the NSPA Charging Information can be found in table 6.2.1.3.1.

Table 6.2.1.3-1: Structure of NSPA Container Information

Information Element	Category	Description
Latency	Oc	This field holds latency as described in 28.554 [271].
Throughput	Oc	This field holds throughput as described in TS 28.554 [271]
Maximum packet loss rate	Oc	This field holds maximum packet loss rate as described in TS GSMA NG.116 [500]
Service Experience statistics data	Oc	This field holds service experience statistics data as described in TS 23.288 [150]
Number of PDU sessions	Oc	This field holds the number of PDU sessions as described in TS 28.554 [271].
Number of registered Subscribers	Oc	This field holds the number of registered subscribers as described in TS 28.554 [271].
Load level	Oc	This field holds the load level as described in TS 23.288 [150].

# 6.2.2 Formal network slice performance and analytics charging parameter description

#### 6.2.2.1 Network slice performance and analytics CHF CDR parameters

The detailed definitions, abstract syntax and encoding of network slice performance and analytics CHF CDRs parameters are specified in TS 32.298 [57].

#### 6.2.2.2 Network slice performance and analytics resources attributes

The detailed definitions of resources attributes used for network slice performance and analytics charging are specified in TS 32.291 [51].

# 6.2.3 Detailed message format for converged charging

The following clause specifies per Operation Type the charging data that are sent by CEF for network slice performance and analytics converged charging.

The Operation Types are listed in the following order: I (Initial)/T (Termination)/E (Event). Therefore, when all Operation Types are possible it is marked as ITE. If only some Operation Types are allowed for a node, only the appropriate letters are used (i.e. IT or E) as indicated in the table heading. The omission of an Operation Type for a particular field is marked with "-" (i.e. I-E). Also, when an entire field is not allowed in a node the entire cell is marked as "-".

Table 6.2.3-1 defines the basic structure of the supported fields in the *Charging Data Request* message for CEF converged charging.

Table 6.2.3-1: Supported fields in Charging Data Request message

Information Element	Analytics and Performance	CEF
	Supported Operation Types	E
Session Identifier		-
Subscriber Identifier		Е
NF Consumer Identification	on	Е
Invocation Timestamp		Е
Invocation Sequence Nur	nber	-
Retransmission Indicator		-
One-time Event		Е
One-time Event Type		Е
Notify URI		-
Triggers		Е
Multiple Unit Usage		Е
Rating Group		Е
Used Unit Container		Е
Triggers		Е
NSPA Container I	nformation	Е
<b>NSPA Charging Informati</b>	on	
Single NSSAI		Е

Table 6.2.3-2 defines the basic structure of the supported fields in the *Charging Data Response* message for CEF converged charging.

Table 6.2.3-2: Supported fields in Charging Data Response message

Information Element	Analytics and Performance	CEF	
	Supported Operation Types	Ε	
Session Identifier			
Invocation Timestamp			
Invocation Result		Е	
Invocation Sequence Number			
Session Failover			
Triggers		-	
Multiple Unit information		-	

# 6.3 Bindings for network slice performance and analytics converged charging

This mapping between the Information Elements, resource attributes and CHF CDR parameters for network slice performance and analytics converged charging is described in clause 7 of TS 32.291 [51].

# Annex A (informative): Change history

Change history							
Date	Meeting	Tdoc	CR	Rev	Cat	Subject/Comment	New
							version
2019-10 SA5 #127	SA5 #127	S5-196554				Update of the Skeleton	0.1.0
		S5-196555				Scope	
		S5-196137				Add the terms	
2019-11	SA5 #128	S5-197516				Add high level 5G System architecture to clause 4.1	0.2.0
		S5-197517				Architecture considerations	
		S5-197518				Add high level description	
		S5-197519				Add charging requirements to clause 5.1	
		S5-197520				Add information description to clause 5.1	
		S5-197521				Add discovery and selection to clause 5.1	
		S5-197523				Add CDR generation to clause 5.2	
2020-02	SA5	S5-201432				Add message content	0.3.0
	#129e	S5-201442				Add applicable triggers to clause 5.2	
		S5-201443				Add Basic Principles to clause 5.2	
		S5-201444				Introduction of Reference point to the Billing system	
		S5-201445				Update of the Reference	
		S5-201446				Add performance and analytics inputs to clause 5.1.3	
		S5-201450				Addition of CSIF and CHF flows	
2020-04	SA5	S5-202423				Remove the editor's note in clause 5.2.1.1	0.4.0
2020 0 1	#130e	S5-202424				Remove the editor's note in clause 5.1.5	0.1.0
	" 1000	S5-202425				Add the general message flows description in clause 5.2	
		S5-202427				Add the NWDAF and MnS producer message flows description	
		S5-202428				Add detailed message format for converged charging	
		S5-202429				Remove the editor's note in clause 4	
		S5-202430				Add the Network slice performance and analytics CHF CDR data	
		S5-202438				Add the Charging Data request and response	
		S5-202439				Introduction of flows for NWDAF for subscribing to analytics	
		00 202 100				information	
		S5-202440				Update of triggers	
2020-05	SA5	S5-203476				Remove the editor's notes in clause 4 and clause 5	0.5.0
2020 00	#131e	S5-203478				Update the clause 3 for new charging function	0.0.0
#1010	" 1010	S5-203479				Update the message flow	
		S5-203511				Add the NS performance and analytics charging information	
		00 200011				Edit help from ETSI	
2020-06	SA#88-e	SP-200481				Presented for information	1.0.0
2020-06	SA#88-e	SP-200518				Identical version, it replaces the wrong specification that was	1.0.1
2020-00	0,1,100 0	01 200010				uploaded as 1.0.0	1.0.1
2020-08	SA5	S5-204594	1	1	1	Update the Bns	1.1.0
2020-06	#132e	S5-204595				Update the CHF selection based on NRF	1.1.0
	,, 1020	S5-204596				Update the clause 3 for new charging function	
		S5-204597				Update the new charging function name	
		S5-204598				Update the referenced figure and remove the editor's notes in clause	
		20 20 -000				4	
		S5-204599				Update the PA charging information in clause 5.1.3	
	1					Update Charging Architecture	
		S5-204609 S5-204626					
2020-09	SA#89e	S5-204609 S5-204626 SP-200760				Adding use of multiple unit usage  Presented for approval	2.0.0

# History

Document history						
V16.0.0	October 2020	Publication				