# ETSI TS 128 622 V16.4.0 (2020-08)



Universal Mobile Telecommunications System (UMTS);

LTE; 5G;

Telecommunication management;
Generic Network Resource Model (NRM)
Integration Reference Point (IRP);
Information Service (IS)
(3GPP TS 28.622 version 16.4.0 Release 16)



# Reference RTS/TSGS-0528622vg40 Keywords 5G,LTE,UMTS

### **ETSI**

650 Route des Lucioles F-06921 Sophia Antipolis Cedex - FRANCE

Tel.: +33 4 92 94 42 00 Fax: +33 4 93 65 47 16

Siret N° 348 623 562 00017 - NAF 742 C Association à but non lucratif enregistrée à la Sous-Préfecture de Grasse (06) N° 7803/88

### Important notice

The present document can be downloaded from: <u>http://www.etsi.org/standards-search</u>

The present document may be made available in electronic versions and/or in print. The content of any electronic and/or print versions of the present document shall not be modified without the prior written authorization of ETSI. In case of any existing or perceived difference in contents between such versions and/or in print, the prevailing version of an ETSI deliverable is the one made publicly available in PDF format at <a href="https://www.etsi.org/deliver">www.etsi.org/deliver</a>.

Users of the present document should be aware that the document may be subject to revision or change of status.

Information on the current status of this and other ETSI documents is available at

<a href="https://portal.etsi.org/TB/ETSIDeliverableStatus.aspx">https://portal.etsi.org/TB/ETSIDeliverableStatus.aspx</a>

If you find errors in the present document, please send your comment to one of the following services: https://portal.etsi.org/People/CommitteeSupportStaff.aspx

# **Copyright Notification**

No part may be reproduced or utilized in any form or by any means, electronic or mechanical, including photocopying and microfilm except as authorized by written permission of ETSI.

The content of the PDF version shall not be modified without the written authorization of ETSI.

The copyright and the foregoing restriction extend to reproduction in all media.

© ETSI 2020. All rights reserved.

**DECT™**, **PLUGTESTS™**, **UMTS™** and the ETSI logo are trademarks of ETSI registered for the benefit of its Members. **3GPP™** and **LTE™** are trademarks of ETSI registered for the benefit of its Members and of the 3GPP Organizational Partners.

oneM2M<sup>™</sup> logo is a trademark of ETSI registered for the benefit of its Members and of the oneM2M Partners.

**GSM**® and the GSM logo are trademarks registered and owned by the GSM Association.

# Intellectual Property Rights

# **Essential patents**

IPRs essential or potentially essential to normative deliverables may have been declared to ETSI. The information pertaining to these essential IPRs, if any, is publicly available for **ETSI members and non-members**, and can be found in ETSI SR 000 314: "Intellectual Property Rights (IPRs); Essential, or potentially Essential, IPRs notified to ETSI in respect of ETSI standards", which is available from the ETSI Secretariat. Latest updates are available on the ETSI Web server (https://ipr.etsi.org/).

Pursuant to the ETSI IPR Policy, no investigation, including IPR searches, has been carried out by ETSI. No guarantee can be given as to the existence of other IPRs not referenced in ETSI SR 000 314 (or the updates on the ETSI Web server) which are, or may be, or may become, essential to the present document.

### **Trademarks**

The present document may include trademarks and/or tradenames which are asserted and/or registered by their owners. ETSI claims no ownership of these except for any which are indicated as being the property of ETSI, and conveys no right to use or reproduce any trademark and/or tradename. Mention of those trademarks in the present document does not constitute an endorsement by ETSI of products, services or organizations associated with those trademarks.

# **Legal Notice**

This Technical Specification (TS) has been produced by ETSI 3rd Generation Partnership Project (3GPP).

The present document may refer to technical specifications or reports using their 3GPP identities. These shall be interpreted as being references to the corresponding ETSI deliverables.

The cross reference between 3GPP and ETSI identities can be found under http://webapp.etsi.org/key/queryform.asp.

# Modal verbs terminology

In the present document "shall", "shall not", "should", "should not", "may", "need not", "will", "will not", "can" and "cannot" are to be interpreted as described in clause 3.2 of the <u>ETSI Drafting Rules</u> (Verbal forms for the expression of provisions).

"must" and "must not" are NOT allowed in ETSI deliverables except when used in direct citation.

# Contents

Intelle	ectual Property Rights	2
Legal	Notice	2
Moda	l verbs terminology	2
Forew	vord	6
Introd	luction	6
1	Scope	7
2	References	7
3	Definitions and abbreviations.	
3.1 3.2	Definitions	
4	Model	
<del></del> 4.1	Imported information entities and local labels	
4.2	Class diagrams	
4.2.1	Relationships	
4.2.2	Inheritance	13
4.3	Class definitions	
4.3.1	Any	
4.3.1.1		15
4.3.1.2		
4.3.1.3		
4.3.1.4		
4.3.2	IRPAgent	
4.3.2.1		
4.3.2.2		
4.3.2.3		
4.3.2.4		
4.3.3	ManagedElement	
4.3.3.1		
4.3.3.2		
4.3.3.3		
4.3.3.4		
4.3.4	ManagedFunction	
4.3.4.1		
4.3.4.2 4.3.4.3		
4.3.4.3 4.3.4.4		
4.3.4.4 4.3.5	ManagementNode	
4.3.5.1	<del>-</del>	
4.3.5.1 4.3.5.2		
4.3.5.2 4.3.5.3		
4.3.5.4		
4.3.6	MeContext	
4.3.6.1		
4.3.6.2		
4.3.6.3		
4.3.6.4		
4.3.7	SubNetwork	
4.3.7.1		
4.3.7.2		19
4.3.7.3		19
4.3.7.4	Notifications	19
4.3.8	TopX	19

4.3.8.1	Definition	19
4.3.8.2	Attributes	
4.3.8.3	Attribute constraints	
4.3.8.4	Notifications	
4.3.9	VsDataContainer	
4.3.9.1	Definition	
4.3.9.2	Attributes	
4.3.9.3	Attribute constraints	
4.3.9.4	Notifications	
4.3.10	Link	
4.3.10.1	Definition	
4.3.10.2	Attributes	
4.3.10.3	Attribute constraints	
4.3.10.4	Notifications	
4.3.11	EP_RP	
4.3.11.1	Definition	
4.3.11.2	Attributes	
4.3.11.3	Attribute constraints	
4.3.11.4	Notifications	
4.3.12	Void	
4.3.13	Void	
4.3.14	Void	
4.3.15	ThresholdMonitoringCapability	
4.3.15.1	Definition	
4.3.15.2	Attributes	
4.3.15.3	Attribute constraints	
4.3.15.4	Notifications	
4.3.16	ThresholdMonitor	
4.3.16.1	Definition	
4.3.16.2	Attributes	
4.3.16.3	Attribute constraints	
4.3.16.4	Notifications	
4.3.17	ManagedNFService	
4.3.17.1	Definition	
4.3.17.2 4.3.17.3	Attributes	
4.3.17.3	Notifications	
4.3.18	Operation < <datatype>&gt;</datatype>	
4.3.18.1 4.3.18.2	Definition	
4.3.18.2	Attributes	
4.3.18.3 4.3.18.4	Attribute constraints	
4.3.16.4	NotificationsSAP < <datatype>&gt;</datatype>	
4.3.19 4.3.19.1	Definition	
4.3.19.1	Attributes	
4.3.19.2	Attributes	
4.3.19.3	Notifications	
4.3.19.4	ManagedEntity < <pre> ManagedEntity &lt;<pre> ManagedEntity </pre> ManagedEntity <pre> Managed</pre></pre></pre></pre></pre></pre></pre></pre></pre></pre></pre></pre></pre></pre></pre></pre></pre></pre></pre></pre></pre></pre></pre></pre></pre></pre></pre></pre></pre></pre></pre></pre></pre></pre></pre></pre></pre></pre></pre></pre></pre></pre></pre></pre></pre></pre></pre></pre></pre></pre></pre></pre></pre></pre></pre></pre></pre></pre></pre></pre></pre></pre></pre></pre></pre></pre></pre></pre></pre></pre></pre></pre></pre></pre></pre></pre></pre></pre></pre></pre></pre></pre></pre></pre></pre></pre></pre></pre></pre></pre></pre></pre></pre></pre></pre></pre></pre></pre>	
4.3.20.1	Definition	
4.3.20.1	Attributes	
4.3.20.2	Attributes Attribute constraints	
4.3.20.3	Notifications	
4.3.20.4 4.3.21		
	HeartbeatControl	
4.3.21.1	Definition	
4.3.21.2 4.3.21.3	Attributes	
4.3.21.3 4.3.21.4	Attribute constraints	
4.3.21.4 4.3.22		
4.3.22 4.3.22.1	NtfSubscriptionControl	
4.3.22.1	Definition	
4.3.22.2	Attribute constraints	
T. 1././ 1	( MILLIAMY AAMONIAMIO	/.1

4.3.22.4			
4.3.23		)e>>	
4.3.23.1			
4.3.23.2			
4.3.23.3		straints	
4.3.23.4			
4.3.24			
4.3.25			
4.3.26			
4.3.26.1			
4.3.26.2			
4.3.26.3		straints	
4.3.26.4			
4.3.27		< <datatype>&gt;</datatype>	
4.3.27.1	Definition		28
4.3.27.2			
4.3.27.3		straints	
4.3.27.4			
4.3.28			
4.3.29	Top		30
4.3.29.1	Definition		30
4.3.29.2	Attributes		30
4.3.29.3	Attribute cons	straints	30
4.3.29.4	Notifications.		30
4.3.30	TraceJob		30
4.3.30.1	Definition		30
4.3.30.2	Attributes		31
4.3.30.3	Attribute cons	straints	32
4.3.30.4	Notifications.		34
4.3.31	PerfMetricJo	ob	35
4.3.31.1	Definition		35
4.3.31.2	Attributes		35
4.3.31.3	Attribute cons	straints	36
4.3.31.4	Notifications.		36
4.3.32		rfMetricGroup < <datatype>&gt;</datatype>	
4.3.32.1	Definition		36
4.3.32.2	Attributes		36
4.3.32.3	Attribute cons	straints	36
4.3.32.4	Notifications.		36
4.3.33	ReportingCtr	cl < <choice>&gt;</choice>	36
4.3.33.1	Definition		36
4.3.33.2	Attributes		37
4.3.33.3	Attribute cons	straints	37
4.3.33.4	Notifications.		37
4.4	Attribute definitions		38
4.4.1	Attribute properti	ies	38
4.4.2	Constraints		53
4.5		18	
4.5.1		ns	
4.5.2	Configuration not	tifications	54
Annex A	(informative):	Alternate class diagram	55
Annex B	(informative):	Change history	56
History			57

# **Foreword**

This Technical Specification has been produced by the 3<sup>rd</sup> Generation Partnership Project (3GPP).

The contents of the present document are subject to continuing work within the TSG and may change following formal TSG approval. Should the TSG modify the contents of the present document, it will be re-released by the TSG with an identifying change of release date and an increase in version number as follows:

Version x.y.z

where:

- x the first digit:
  - 1 presented to TSG for information;
  - 2 presented to TSG for approval;
  - 3 or greater indicates TSG approved document under change control.
- y the second digit is incremented for all changes of substance, i.e. technical enhancements, corrections, updates, etc.
- z the third digit is incremented when editorial only changes have been incorporated in the document.

# Introduction

The present document is part of a TS-family covering the 3<sup>rd</sup> Generation Partnership Project; Technical Specification Group Services and System Aspects; Telecommunication management; as identified below:

28.621 Generic Network Resource Model (NRM) Integration Reference Point (IRP); Requirements;

28.622 Generic Network Resource Model (NRM) Integration Reference Point (IRP); Information Service (IS) :

28.623 Generic Network Resource Model (NRM) Integration Reference Point (IRP); Solution Set (SS) definitions.

The interface Itf-N, defined in 3GPP TS 32.102 [2], is built up by a number of Integration Reference Points (IRPs) and a related Name Convention, which realise the functional capabilities over this interface. The basic structure of the IRPs is defined in 3GPP TS 32.150 [4].

The present document is part of a set that has been developed for converged management solutions.

The present document is part of a set that is used for management and orchestration of 5G networks and network slicing.

# 1 Scope

The present document specifies the Generic network resource information that can be communicated between an IRPAgent and an IRPManager for telecommunication network management purposes, including management of converged networks and networks that include virtualized network functions.

This document specifies the semantics of information object class attributes and relations visible across the reference point in a protocol and technology neutral way. It does not define their syntax and encoding.

This document supports the Federated Network Information Model (FNIM) concept described in [8] in that the relevant Information Object Class (IOC)s defined in this specification are directly or indirectly inherited from those specified in the Umbrella Information Model (UIM) of [9].

# 2 References

[13]

The following documents contain provisions which, through reference in this text, constitute provisions of the present document.

- References are either specific (identified by date of publication, edition number, version number, etc.) or non-specific.
- For a specific reference, subsequent revisions do not apply.
- For a non-specific reference, the latest version applies. In the case of a reference to a 3GPP document (including a GSM document), a non-specific reference implicitly refers to the latest version of that document *in the same Release as the present document*.

Keieuse us in	e present document.
[1]	3GPP TS 32.101: "Telecommunication management; Principles and high level requirements".
[2]	3GPP TS 32.102: "Telecommunication management; Architecture".
[3]	3GPP TS 32.302: "Telecommunication management; Configuration Management (CM); Notification Integration Reference Point (IRP): Information Service (IS)".
[4]	3GPP TS 32.150: "Telecommunication management; Integration Reference Point (IRP) Concept and Definitions".
[5]	3GPP TS 23.003: "Technical Specification Group Core Network and Terminals; Numbering, addressing and identification"
[6]	3GPP TS 32.532: " Telecommunication management; Software Management Integration Reference Point (IRP); Information Service (IS) "
[7]	ITU-T Recommendation X.710 (1991): "Common Management Information Service Definition for CCITT Applications".
[8]	TS 32.107: "Telecommunication management; Fixed Mobile Convergence (FMC) Federated Network Information Model (FNIM)"
[9]	TS 28.620: "Telecommunication management; Fixed Mobile Convergence (FMC) Federated Network Information Model (FNIM) Umbrella Information Model (UIM)"
[10]	TS 32.156: "Telecommunication management; Fixed Mobile Convergence (FMC) Model Repertoire"
[11]	3GPP TS 32.111-2: "Telecommunication management; Fault Management; Part 2: Alarm Integration Reference Point (IRP): Information Service (IS)".
[12]	3GPP TS 32.662: "Telecommunication management; Configuration Management (CM); Kernel CM Information Service (IS)".

convention for Managed Objects".

3GPP TS 32.300: "Telecommunication management; Configuration Management (CM); Name

[14]	3GPP TS 32.600: "Telecommunication management; Configuration Management (CM); Concept and high-level requirements".
[15]	ETSI GS NFV 003 V1.1.1: "Network Functions Virtualisation (NFV); Terminology for Main Concepts in NFV".
[16]	ETSI GS NFV-IFA 008 v2.1.1: "Network Functions Virtualisation (NFV); Management and Orchestration; Ve-Vnfm reference point - Interface and Information Model Specification".
[17]	ETSI GS NFV-IFA 015 v2.1.2: "Network Functions Virtualisation (NFV); Management and Orchestration; Report on NFV Information Model".
[18]	ETSI ES 202 336-12 V1.1.1: "Environmental Engineering (EE); Monitoring and control interface for infrastructure equipment (power, cooling and building environment systems used in telecommunication networks); Part 12: ICT equipment power, energy and environmental parameters monitoring information model".
[19]	ITU-T Recommendation X.731: "Information technology - Open Systems Interconnection - Systems Management: State management function".
[20]	3GPP TS 28.552: "Management and orchestration; 5G performance measurements".
[21]	3GPP TS 28.625: "State Management Data Definition Integration Reference Point (IRP); Information Service (IS) ".
[22]	3GPP TS 23.501: "System Architecture for the 5G System".
[23]	3GPP TS 23.502: "Procedures for the 5G System; Stage 2".
[24]	IETF RFC 791: "Internet Protocol".
[25]	IETF RFC 2373: "IP Version 6 Addressing Architecture".
[26]	3GPP TR 21.905: "Vocabulary for 3GPP Specifications".
[27]	3GPP TS 28.532: "Management and orchestration; Generic management services".
[28]	3GPP TS 28.554: "Management and orchestration; 5G end to end Key Performance Indicators (KPI)".
[29]	3GPP TS 32.421: "Telecommunication management; Subscriber and equipment trace; Trace concepts and requirements".
[30]	3GPP TS 32.422: "Telecommunication management; Subscriber and equipment trace; Trace control and configuration management".
[31]	$ITU-T\ Recommendation\ X.733\ (02/92): "Information\ technology\ -\ Open\ Systems\ Interconnection\ -\ Systems\ Management:\ Alarm\ reporting\ function".$

# 3 Definitions and abbreviations

# 3.1 Definitions

For the purposes of the present document, the following terms and definitions apply. For terms and definitions not found here, please refer to 3GPP TS 32.101 [1], 3GPP TS 32.102 [2], 3GPP TS 32.150 [4] and 3GPP TS 32.600 [14].

**Association**: In general, it is used to model relationships between Managed Objects. Associations can be implemented in several ways, such as:

- 1) name bindings,
- 2) reference attributes, and

3) association objects.

This IRP stipulates that name containment associations shall be expressed through name bindings, but it does not stipulate the implementation for other types of associations as a general rule. These are specified as separate entities in the object models (UML diagrams). Currently however, all (non-containment) associations are modelled by means of reference attributes of the participating MOs.

**Information Object Class (IOC):** An IOC represents the management aspect of a network resource. It describes the information that can be passed/used in management interfaces. Their representations are technology agnostic software objects. IOC has attributes that represents the various properties of the class of objects. See the term "attribute" defined in [10]. Furthermore, IOC can support operations providing network management services invocable on demand for that class of objects. An IOC may support notifications that report event occurrences relevant for that class of objects. It is modelled using the stereotype "Class" in the UML meta-model. See TS 32.156 [10] for additional information on IOC.

Managed Object (MO): A MO is an instance of a Managed Object Class (MOC) representing the management aspects of a network resource. Its representation is a technology specific software object. It is sometimes called MO instance (MOI). The MOC is a class of such technology specific software objects. An MOC is the same as an IOC except that the former is defined in technology specific terms and the latter is defined in technology agnostic terms. MOCs are used/defined in SS level specifications. IOCs are used/defined in IS level specifications.

Management Information Base (MIB): A MIB is an instance of an NRM and has some values on the defined attributes and associations specific for that instance. In the context of the present document, an MIB consists of:

- 1) a Name space (describing the MO containment hierarchy in the MIB through Distinguished Names),
- 2) a number of Managed Objects with their attributes and
- 3) a number of Associations between these MOs. Also note that TMN (ITU-T Recommendation X.710 [7]) defines a concept of a Management Information Tree (also known as a Naming Tree) that corresponds to the name space (containment hierarchy) portion of this MIB definition. Figure 3.1 depicts the relationships between a Name space and a number of participating MOs (the shown association is of a non-containment type)

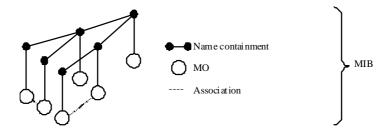


Figure 3.1: Relationships between a Name space and a number of participating MOs

Name space: A name space is a collection of names. The IRP name convention (see 3GPP TS 32.300 [13]) restricts the name space to a hierarchical containment structure, including its simplest form - the one-level, flat name space. All Managed Objects in a MIB are included in the corresponding name space and the MIB/name space shall only support a strict hierarchical containment structure (with one root object). A Managed Object that contains another is said to be the superior (parent); the contained Managed Object is referred to as the subordinate (child). The parent of all MOs in a single name space is called a Local Root. The ultimate parent of all MOs of all managed systems is called the Global Root.

**Network resource:** discrete entity represented by an Information Object Class (IOC) for the purpose of network and service management.

NOTE: A network resource may represent intelligence, information, hardware and software of a telecommunication network.

**Network Resource Model (NRM)**: A collection of IOCs, inclusive of their associations, attributes and operations, representing a set of network resources under management.

# 3.2 Abbreviations

For the purposes of the present document, the abbreviations given in 3GPP TR 21.905 [26] and the following apply. An abbreviation defined in the present document takes precedence over the definition of the same abbreviation, if any, in 3GPP TR 21.905 [26].

DN Distinguished Name (see 3GPP TS 32.300 [13])

IOC Information Object Class

MOC Managed Object Class
MOI Managed Object Instance

NFVI Network Functions Virtualisation Infrastructure (NFVI): Defined in ETSI GS NFV 003 [15].

RDN Relative Distinguished Name (see 3GPP TS 32.300 [13])

SS Solution Set

VNF Virtualised Network Function

# 4 Model

# 4.1 Imported information entities and local labels

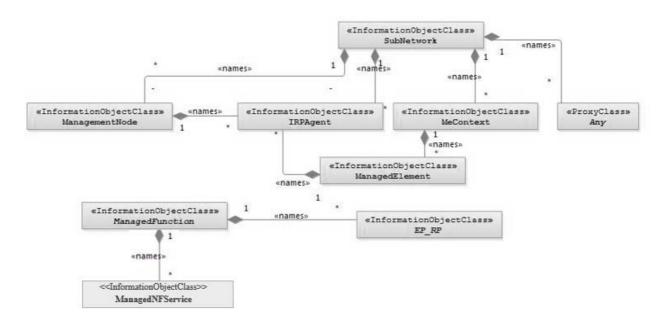
Label reference	Local label
3GPP TS 28.532 [27], notification, notifyMOICreation	notifyMOICreation
3GPP TS 28.532 [27], notification, notifyMOIDeletion	notifyMOIDeletion
3GPP TS 28.532 [6], notification,	notifyMOIAttributeValueChanges
notifyMOIAttributeValueChanges	
3GPP TS 28.532 [27], notification, notifyMOIChanges	notifyMOIChanges
3GPP TS 28.532 [27], notification, notifyNewAlarm	notifyNewAlarm
3GPP TS 28.532 [27], notification, notifyNewSecurityAlarm	notifyNewSecurityAlarm
3GPP TS 28.532 [27], notification, notifyClearedAlarm	notifyClearedAlarm
3GPP TS 28.532 [27], notification, notifyChangedAlarm	notifyChangedAlarm
3GPP TS 28.532 [27], notification, notifyChangedAlarmGeneral	notifyChangedAlarmGeneral
3GPP TS 28.532 [27], notification,	notifyCorrelatedNotificationChanged
notifyCorrelatedNotificationChanged	
3GPP TS 28.532 [27], notification, notifyAckStateChanged	notifyAckStateChanged
3GPP TS 28.532 [27], notification, notifyComments	notifyComments
3GPP TS 28.532 [27], notification,	notifyPotentialFaultyAlarmList
notifyPotentialFaultyAlarmlist	
3GPP TS 28.532 [6], notification, notifyAlarmlistRebuilt	notifyAlarmListRebuilt
3GPP TS 28.620 [9], IOC, Domain_	Domain_
3GPP TS 28.620 [9], IOC, ManagedElement_	ManagedElement_
3GPP TS 28.620 [9], IOC, Function_	Function_
3GPP TS 28.620 [9], IOC, ManagementSystem_	ManagementSystem_
3GPP TS 28.620 [9], IOC, TopologicalLink_	TopologicalLink_
3GPP TS 28.620 [9], IOC, Top_	Top_
3GPP TS 28.532 [27], SupportIOC, AlarmInformation	AlarmRecord

# 4.2 Class diagrams

# 4.2.1 Relationships

This clause depicts the set of classes (e.g. IOCs) that encapsulates the information relevant for this IRP. This clause provides the overview of the relationships of relevant classes in UML. Subsequent clauses provide more detailed specification of various aspects of these classes.

The following figure shows the containment/naming hierarchy and the associations of the classes defined in the present document. See Annex A of a class diagram that combines this figure with Figure 1 of [2], the class diagram of UIM.

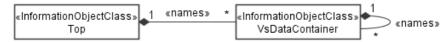


- NOTE 1: ManagedElement may be contained either
  - -in a SubNetwork (since SubNetwork inherits from Domain\_ and ManagedElement inherits from ManagedElement\_ and Domain\_ name-contained ManagedElement\_ as observed in the figure of Annex A) or
  - -in a MeContext instance as observed by the above figure or in the figure of Annex A. This either-or relation cannot be shown by using an {xor} constraint in the above figure. ManagedElement may also have no parent instance at all.
- NOTE 2: Void
- NOTE 3: If the configuration contains several instances of SubNetwork, exactly one SubNetwork instance shall directly or indirectly contain all the other SubNetwork instances.
- NOTE 4: The SubNetwork instance not contained in any other instance of SubNetwork is referred to as "the root SubNetwork instance".
- NOTE 5: ManagementNode shall be contained in the root SubNetwork instance.
- NOTE 6: If contained in a SubNetwork instance, IRPAgent shall be contained in the root SubNetwork instance
- NOTE 7: For a clarification on the choice of containment of the IRPAgent (since it has three possible parents), see the def. of IRPAgent.
- NOTE 8: Cardinality \* is identical to multiplicity 0..\*.

# Figure 4.2.1-1: Containment/Naming and Association NRM fragment

Each Managed Object is identified with a Distinguished Name (DN) according to 3GPP TS 32.300 [13] that expresses its containment hierarchy. As an example, the DN of a ManagedElement instance could have a format like:

 ${\tt SubNetwork=Sweden, MeContext=MEC-Gbg-1,\ Managed Element=RNC-Gbg-1.}$ 



NOTE 8: Void NOTE 9: Void

Figure 4.2.1-2: Vendor specific data container NRM fragment

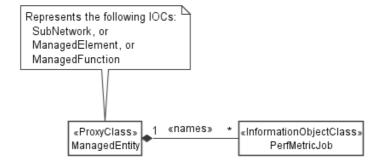


Figure 4.2.1-3: PM control NRM fragment

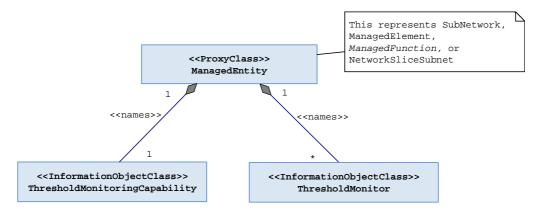
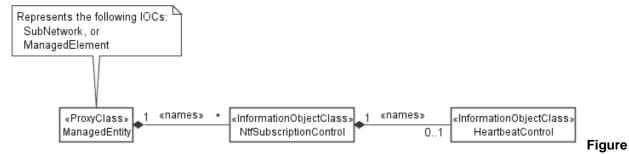


Figure 4.2.1-4: Measurement threshold monitoring control NRM fragment



4.2.1-5: Notification subscription and heartbeat notification control NRM fragment

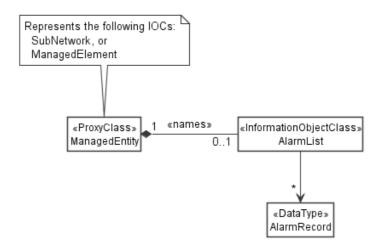


Figure 4.2.1-6: FM control NRM fragment

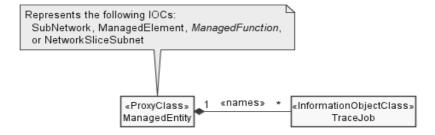


Figure 4.2.1-7: Trace control fragment

# 4.2.2 Inheritance

This clause depicts the inheritance relationships.

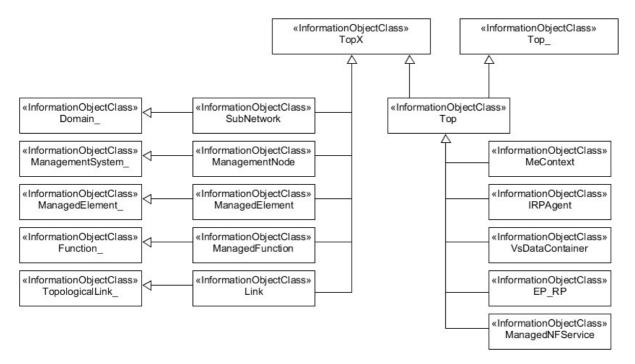


Figure 4.2.2-1: Inheritance Hierarchy NRM fragment

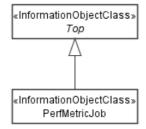


Figure 4.2.2-2: Performance measurement control NRM fragment

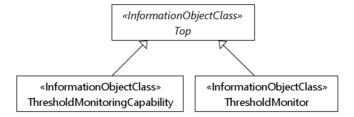


Figure 4.2.2-3: Measurement threshold monitoring control NRM fragment

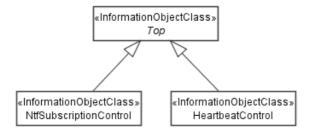


Figure 4.2.2-4: Notification subscription and heartbeat notification control NRM fragment

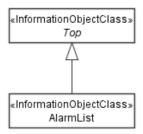


Figure 4.2.2-5: FM control NRM fragment

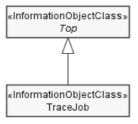


Figure 4.2.2-6: Trace control NRM fragment

# 4.3 Class definitions

# 4.3.1 Any

### 4.3.1.1 Definition

This class represents the classes (e.g. IOC) that are not defined in this specification but are or will be defined in other IRP specification(s).

### 4.3.1.2 Attributes

None

# 4.3.1.3 Attribute constraints

None

# 4.3.1.4 Notifications

This class does not support any notification.

# 4.3.2 IRPAgent

### 4.3.2.1 Definition

This IOC represents the functionality of an IRPAgent. It shall be present. For a definition of IRPAgent, see 3GPP TS 32.102 [2].

The IRPAgent will be contained under an IOC as follows (only one of the options shall be used):

- ${\tt 1)} \ {\tt ManagementNode}, if the configuration contains a {\tt ManagementNode};$
- 2) SubNetwork, if the configuration contains a SubNetwork and no ManagementNode;
- ${\tt 3)}\ {\tt ManagedElement}, if the\ configuration\ contains\ no\ {\tt ManagementNode}\ \ or\ {\tt SubNetwork}.$

# 4.3.2.2 Attributes

The IRPAgent IOC includes the attributes inherited from Top\_IOC (defined in TS 28.620 [9]), attributes inherited from Top IOC (defined in clause 4.3.8) and the following attributes:

Attribute Name	Support Qualifier	isReadable	isWritable	isInvariant	isNotifyable
systemDN	M	Т	F	F	Т

# 4.3.2.3 Attribute constraints

None

### 4.3.2.4 Notifications

The common notifications defined in clause 4.5 are valid for this IOC, without exceptions or additions

# 4.3.3 ManagedElement

### 4.3.3.1 Definition

This IOC represents telecommunications equipment or TMN entities within the telecommunications network providing support and/or service to the subscriber.

A ManagedElement IOC is used to represent a Network Element defined in TS 32.101[1] including virtualization or non-virtualization scenario. ManagementElement instance is used for communicating with a manager (directly or indirectly) over one or more management interfaces for the purpose of being monitored and/or controlled. ManagedElement may or may not additionally perform element management functionality. A ManagedElement contains equipment that may or may not be geographically distributed.

A telecommunication equipment has software and hardware components. The ManagedElement IOC described above represents the following two cases:

- In the case when the software component is designed to run on dedicated hardware component, the ManagedElement IOC description includes both software and hardware component.
- In the case when the software is designed to run on ETSI NFV defined NFVI [15], the ManagedElement IOC description would exclude the NFVI component supporting the above mentioned subject software.

A ManagedElement may be contained in either a SubNetwork or in a MeContext instance. A ManagedElement may also exist stand-alone with no parent at all.

The relation of ManagedElement IOC and ManagedFunction IOC can be described as following:

- A ManagedElement instance may have 1..1 containment relationship to a ManagedFunction instance. In this case, the ManagedElement IOC may be used to represent a NE with single ManagedFunction functionality. For example, a ManagedElement is used to represent the 3GPP defined RNC node.
- A ManagedElement instances may have 1...N containment relationship to multiple ManagedFunction IOC instances. In this case, the ManagedElement IOC may be used to represent a NE with combined ManagedFunction functionality (as indicated by the managedElementType attribute and the contained instances of different ManagedFunction IOCs). For example, a ManagedElement is used to represent the combined functionality of 3GPP defined gNBCUCPFunction, gNBCUUPFunction and gNBDUFunction.

NOTE: For some specific functional IOCs a 1..N containment relationship is permitted. The specific functional entities are identified in the NRMs that define subclasses of ManagedFunction.

# 4.3.3.2 Attributes

The ManagedElement IOC includes the attributes inherited from ManagedElement\_IOC (defined in TS 28.620 [9]), attributes inherited from Top IOC (defined in clause 4.3.8) and the following attributes:

Attribute Name	S	isReadable	isWritable	isInvariant	isNotifyable
vendorName	M	Т	F	F	Т
userDefinedState	M	Т	T	F	Т
swVersion	M	Т	F	F	Т
priorityLabel	0	Т	T	F	T
supportedPerfMetricGr	0	T	F	F	Т
oups					

# 4.3.3.3 Attribute constraints

Attribute constrains for dnPrefix: The attribute dnPrefix shall be supported if an instance of ManagedElement is the local root instance of the MIB. Otherwise the attribute shall be absent or carry no information.

# 4.3.3.4 Notifications

The common notifications defined in clause 4.5 are valid for this IOC. In addition, the following set of notifications is also valid.

Name	Qualifier	Notes
notifyDownloadNESwStatusChanged	See Software Management IRP (3GPP TS 32.532 [6])	
notifyInstallNESwStatusChanged	See Software Management IRP (3GPP TS 32.532 [6])	
notifyActivateNESwStatusChanged	See Software Management IRP (3GPP TS 32.532 [6])	

# 4.3.4 ManagedFunction

# 4.3.4.1 Definition

This IOC is provided for sub-classing only. It provides attribute(s) that are common to functional IOCs. Note that a ManagedElement may contain several managed functions, a managed function may contain other managed functions as specified for the specific subclass. The ManagedFunction may be extended in the future if more common characteristics to functional objects are identified.

This IOC can represent a telecommunication function either realized by software running on dedicated hardware or realized by software running on NFVI. Each ManagedFunction instance communicates with a manager (directly or indirectly) over one or more management interfaces exposed via its containing ME instance.

# 4.3.4.2 Attributes

The ManagedFunction IOC includes the attributes inherited from Function\_ IOC (defined in TS 28.620 [9]), attributes inherited from Top IOC (defined in clause 4.3.8) and the following attributes:

Attribute Name	S	isReadable	isWritable	isInvariant	isNotifyable
vnfParametersList	CM	Т	Т	F	Т
peeParametersList	CM	Т	Т	F	Т
priorityLabel	0	T	T	F	T
supportedPerfMetricGr	0	Т	F	F	Т
oups					

### 4.3.4.3 Attribute constraints

Name	Definition
vnfParametersList Support Qualifier	Condition: The ManagedFunction instance is realized by one or more VNF instance(s). Otherwise this attribute shall be absent.
peeParametersList Support Qualifier	Condition: The control and monitoring of PEE parameters is supported by the ManagedFunction or sub-class instance.

# 4.3.4.4 Notifications

There is no notification defined.

# 4.3.5 ManagementNode

### 4.3.5.1 Definition

This IOC represents a telecommunications management system (EM) within the TMN that contains functionality for managing a number of ManagedElements (MEs). The management system communicates with the MEs directly or indirectly over one or more interfaces for the purpose of monitoring and/or controlling these MEs.

This class has similar characteristics as the ManagedElement. The main difference between these two classes is that the ManagementNode has a special association to the managed elements that it is responsible for managing.

### 4.3.5.2 Attributes

The ManagementNode IOC includes the attributes inherited from ManagementSystem\_ IOC (defined in TS 28.620 [9]), attributes inherited from Top IOC (defined in clause 4.3.8) and the following attributes:

Attribute Name	Support Qualifier	isReadable	isWritable	isInvariant	isNotifyable
vendorName	M	Т	F	F	T
userDefinedState	M	Т	Т	F	Т
locationName	M	Т	F	F	Т
swVersion	M	Т	F	F	Т

# 4.3.5.3 Attribute constraints

None

### 4.3.5.4 Notifications

The common notifications defined in clause 4.5 are valid for this IOC, without exceptions or additions.

# 4.3.6 MeContext

# 4.3.6.1 Definition

This IOC is introduced for naming purposes. It may support creation of unique DNs in scenarios when some MEs have the same RDNs due to the fact that they have been manufacturer pre-configured.

If some MEs have the same RDNs (for the above mentioned reason) and they are contained in the same SubNetwork instance, some measure shall be taken in order to assure the global uniqueness of DNs for all IOC instances under those MEs. One way could be to set different dnPrefix for those NEs, but that would require either that:

- a) all LDNs or DNs are locally modified using the new dnPrefix for the upper portion of the DNs, or
- b) a mapping (translation) of the old LDNs or DNs to the new DNs every time they are used externally, e.g. in alarm notifications.

As both the two alternatives above may involve unacceptable drawbacks (as the old RDNs for the MEs then would have to be changed or mapped to new values), using MeContext offers a new alternative to resolve the DN creation. Using MeContext as part of the naming tree (and thus the DN) means that the dnPrefix, including a unique MeContext for each ME, may be directly concatenated with the LDNs, without any need to change or map the existing ME RDNs to new values.

MeContext have 0..N instances. It may exist even if no SubNetwork exists. Every instance of MeContext contains exactly one ManagedElement during steady-state operations.

# 4.3.6.2 Attributes

The MeContext IOC includes the attributes inherited from Top\_ IOC (defined in TS 28.620 [9]), attributes inherited from Top IOC (defined in clause 4.3.8) and the following attributes:

Attribute Name	Support Qualifier	isReadable	isWritable	isInvariant	isNotifyable
dnPrefix	CM	Т	F	F	Т

# 4.3.6.3 Attribute constraints

Name	Definition
dnPrefix Support Qualifier	Condition: The instance of MeContext is the local root instance of the MIB.  Otherwise the attribute shall be absent or carry no information.
Qualifici	Chromise the attribute shall be absent of earry no information.

# 4.3.6.4 Notifications

The common notifications defined in clause 4.5 are valid for this IOC, without exceptions or additions.

# 4.3.7 SubNetwork

# 4.3.7.1 Definition

This IOC represents a set of managed entities. There may be zero or more instances of a SubNetwork. It shall be present if either a ManagementNode or multiple ManagedElements are present (i.e. ManagementNode and multiple ManagedElement instances shall have SubNetwork as parent).

The SubNetwork instance not contained in any other instance of SubNetwork is referred to as the "root" SubNetwork instance.

### 4.3.7.2 Attributes

The SubNetwork IOC includes the attributes inherited from Domain\_ IOC (defined in TS 28.620 [9]), attributes inherited from Top IOC (defined in clause 4.3.8) and the following attributes:

Attribute Name	S	isReadable	isWritable	isInvariant	isNotifyable
setOfMcc	СМ	T	F	F	T
priorityLabel	0	T	T	F	Т
supportedPerfMetri	0	Т	F	F	Т
cGroups					

# 4.3.7.3 Attribute constraints

Name	Definition
dnPrefix (inherited from Domain_) Support Qualifier	Condition: The instance of SubNetwork is the local root instance of the MIB. Otherwise the attribute shall be absent or carry no information.
setOfMcc Support Qualifier	Condition: There is more than one value in setOfMcc of the SubNetwork; otherwise the support is optional.

# 4.3.7.4 Notifications

The common notifications defined in clause 4.5 are valid for this IOC, without exceptions or additions

# 4.3.8 *TopX*

# 4.3.8.1 Definition

This IOC is provided for sub-classing only. All information object classes defined in all TS that claim to be conformant to 32.102 [2] shall inherit from TopX.

# 4.3.8.2 Attributes

Attribute Name	Support Qualifier	isReadable	isWritable	isInvariant	isNotifyable
objectClass	M	Т	F	Т	Т
objectInstance	M	Т	F	Т	Т

# 4.3.8.3 Attribute constraints

None

# 4.3.8.4 Notifications

There is no notification defined.

# 4.3.9 VsDataContainer

### 4.3.9.1 Definition

The VsDataContainer is a container for vendor specific data. The VsDataContainer is contained by Top and hence optionally name-contained by ech IOC.

### 4.3.9.2 Attributes

The VsDataContainer IOC includes the attributes inherited from Top\_IOC (defined in TS 28.620 [9]), attributes inherited from Top IOC (defined in clause 4.3.8) and the following attributes:

Attribute Name	Support Qualifier	isReadable	isWritable	isInvariant	isNotifyable
vsDataType	M	T	F	F	0
vsData	M	Т	0	F	0
vsDataFormatVersion	M	T	F	F	0

# 4.3.9.3 Attribute constraints

None

### 4.3.9.4 Notifications

Support for notification on the change of attribute value is vendor-specific.

# 4.3.10 Link

# 4.3.10.1 Definition

This IOC is provided for sub-classing only. This IOC represents a communication link or reference point between two network entities. The Link IOC does not indicate whether the represented communication link or reference point is a physical or logical entity.

For the subclasses of Link, the following rules apply:

- 1) The subclass names shall have the form "Link\_<X>\_<Y>", where <X> is a string that represents the IOC at one end of the association related to the particular Link subclass, and <Y> is a string that represents the IOC at the other end of the association. For the order of the two strings, <X> shall come alphabetically before <Y>.
- 2) In case <X> and <Y> are YyyFunction IOCs (inheriting from ManagedFunction and on first level below ManagedElement), the <X> and <Y> strings shall have the same form as the legal values of the managedElementType attribute (see clause 4.5.1), e.g. "Auc". Otherwise <X> and <Y> shall be the full IOC names.

Thus, two valid examples of Link subclass names would be: Link\_As\_Cscf and Link\_Mrfc\_Mrfp.

# 4.3.10.2 Attributes

The Link IOC includes the attributes inherited from TopologicalLink\_ (defined in TS 28.620 [9]), attributes inherited from Top IOC (defined in clause 4.3.8) and the following attributes:

Attribute Name	Support Qualifier	isReadable	isWritable	isInvariant	isNotifyable
userLabel	M	Т	Т	F	Т
linkType	0	Т	F	F	Т
protocolVersion	0	T	F	F	Т

# 4.3.10.3 Attribute constraints

Name	Definition
aEnd and zEnd (inherited from TopologicalLink_)	Condition: The property multiplicity is 1.
Support Qualifier	

### 4.3.10.4 Notifications

The common notifications defined in subclause 4.5 are valid for this IOC, without exceptions or additions

# 4.3.11 EP RP

# 4.3.11.1 Definition

This IOC is provided for sub-classing only. This IOC represents an end point of a link used across a reference point between two network entities.

For naming the subclasses of EP\_RP, the following rules shall apply:

The name of the subclassed IOC shall have the form "EP\_<rp>", where <rp> is a string that represents the name of the reference point.

Thus, two valid examples of EP\_RP subclassed IOC names would be: EP\_S1 and EP\_X2.

# 4.3.11.2 Attributes

The EP\_RP IOC includes the attributes inherited from Top\_ (defined in TS 28.620 [9]), attributes inherited from Top IOC (defined in clause 4.3.8) and the following attributes:

Attribute Name	S	isReadable	isWritable	isInvariant	isNotifyable
farEndEntity	0	T	-	-	Т
userLabel	0	Т	Т	-	Т
supportedPerfMetricGroups	0	Т	F	F	Т

# 4.3.11.3 Attribute constraints

None

# 4.3.11.4 Notifications

This class does not support any notification.

# 4.3.12 Void

- 4.3.13 Void
- 4.3.14 Void

# 4.3.15 ThresholdMonitoringCapability

# 4.3.15.1 Definition

This IOC represents the capability of threshold monitoring(s) allowed to be created by <<IOC>>ThresholdMonitor to monitor some or all of the measurements identified by Measurements<<datatype>>.

One instance of this IOC can be name-contained by one instance of <<IOC>>SubNetwork or one instance of <<IOC>>ManagedElement or one instance of <<IOC>>ManagedFunction.

This IOC instance provides the capability of the threshold monitor(s) allowed to be created for the measurements of the (tree) nodes of a name-containment tree whose top (tree) node is the IOC instance name-containing the said <<IOC>>ThresholdMonitoringCapability instance. In case one instance (say A) of this IOC is contained by a tree node (say X), and another instance (say B) of this IOC is contained by a subordinate tree node (of tree node X), the instance (B) of this IOC contained by the subordinate tree node (Y) prevail.

Instance of this IOC shall not be created nor deleted by consumer. It shall be created and deleted by the producer.

### 4.3.15.2 Attributes

The ThresholdMonitoringCapability IOC includes attributes inherited from Top IOC (defined in clause 4.3.8) and the following attributes:

Attribute name	Support Qualifier	isReadable	isWritable	isInvariant	isNotifyable
supportedMonitoringGPs	М	T	F	F	T

# 4.3.15.3 Attribute constraints

None.

### 4.3.15.4 Notifications

The common notifications defined in clause 4.5 are valid for this IOC, without exceptions or additions

# 4.3.16 ThresholdMonitor

### 4.3.16.1 Definition

This IOC identifies the threshold monitor that is created by the consumer for the monitored entities whose measurements are required by consumer to monitor. The monitored entities are identified by the attribute monitoredObjectDNs.

The MOI creation request for this IOC may be rejected, if

the measurements to be monitered are being collected (e.g., by measurement job or NRM configurations) with the GP different from the monitoringGP; or

the measurements to be monitered are not being collected.

One instance of this IOC can be name-contained by one instance of <<IOC>>SubNetwork, one instance of <<IOC>>ManagedElement, one instance of <<IOC>>ManagedFunction or one instance of <<IOC>>EP\_RP.

In case one instance (say A) of this IOC is contained by a tree node (say X), and another instance (say B) of this IOC is contained by a subordinate tree node (of tree node X), when these two instances have overlaps the instance (B) of this IOC contained by the subordinate tree node (Y) prevail for the overlapped parts.

# 4.3.16.2 Attributes

The ThresholdMonitor IOC includes attributes inherited from Top IOC (defined in clause 4.3.8) and the following attributes:

Attribute name	Support Qualifier	isReadable	isWritable	isInvariant	isNotifyable
thresholdInfoList	M	Т	Т	F	F
monitoringGP	М	Т	Т	F	F
monitoringNotifTarget	M	Т	Т	F	F
monitoredIOCName	M	Т	Т	F	F
monitoredObjectDNs	М	Т	T	F	F

### 4.3.16.3 Attribute constraints

None.

# 4.3.16.4 Notifications

The common notifications defined in clause 4.5 are valid for this IOC, without exceptions or additions

# 4.3.17 ManagedNFService

# 4.3.17.1 Definition

A ManagedNFService represents a Network Function (NF) service as defined in clause 7 of 3GPP TS 23.501[22].

# 4.3.17.2 Attributes

The ManagedNFService IOC includes attributes inherited from Top IOC (defined in clause 4.3.8) and the following attributes:

Attribute Name	<b>Support Qualifier</b>	isReadable	isWritable	isInvariant	isNotifyable
userLabel	0	Т	T	F	T
nFServiceType	М	T	F	T	F
sAP	M	Т	T	F	Т
operations	M	Т	T	F	Т
administrativeState	M	Т	T	F	Т
operationalState	M	Т	F	Т	Т
usageState	М	T	F	T	Т
registrationState	CM	T	F	F	Т

### 4.3.17.3 Attribute constraints

Attribute constraint for registrationState: The attribute registrationState should be supported by instance of a ManagedNFService if the service is designed for being publicshed and discovered by other NFs, and need to be registered to a repository function. E.g. Authentication service provided by AUSF should include this attribute. NF management services provided by NRF don't include this attribute.

# 4.3.17.4 Notifications

The common notifications defined in clause 4.5 are valid for this IOC, without exceptions or additions

# 4.3.18 Operation <<dataType>>

# 4.3.18.1 Definition

This data type represents an Operation. An Operation is comprised of a name, an allowedNFType and an operationSemantics (See TS 23.502 [23]).

# 4.3.18.2 Attributes

Attribute Name	Support Qualifier	isReadable	isWritable	isInvariant	isNotifyable
name	M	T	F	Т	F
allowedNFTypes	M	T	T	F	Т
operationSemantics	M	Т	F	Т	Т

# 4.3.18.3 Attribute constraints

None

# 4.3.18.4 Notifications

The subclause 4.5 of the <<IOC>> using this <<dataType>> as one of its attributes, shall be applicable.

# **4.3.19** SAP <<dataType>>

# 4.3.19.1 Definition

This data type represents the access point of a managed NF service which is comprised of a host and a port.

# 4.3.19.2 Attributes

Attribute Name	<b>Support Qualifier</b>	isReadable	isWritable	isInvariant	isNotifyable
host	M	T	T	F	T
port	M	T	T	F	Т

# 4.3.19.3 Attribute constraints

None

# 4.3.19.4 Notifications

The subclause 4.5 of the <<IOC>> using this <<dataType>> as one of its attributes, shall be applicable.

# 4.3.20 ManagedEntity <<Pre><<Pre>roxyClass>>

# 4.3.20.1 Definition

This <<ProxyClass>> represents one or multiple IOCs. The IOCs the <<ProxyClass>> represents are defined where the <<ProxyClass>> is used.

### 4.3.20.2 Attributes

See respective IOCs.

# 4.3.20.3 Attribute constraints

See respective IOCs.

# 4.3.20.4 Notifications

See respective IOCs.

# 4.3.21 HeartbeatControl

### 4.3.21.1 Definition

MnS consumers (i.e. notification recipients) use heartbeat notifications to monitor the communication channels between them and data report MnS producers emitting notifications such as notifyNewAlarm and notifyFileReady.

A HeartbeatControl instance allows controlling the emission of heartbeat notifications by MnS producers. The recipients of heartbeat notifications are specified by the notificationRecipientAddress attribute of the NtfSubscriptionControl instance name containing the HeartbeatControl instance.

Note that the MnS consumer managing the HeartbeatControl instance and the MnS consumer receiving the heartbeat notifications may not be the same.

As a pre-condition for the emission of heartbeat notifications, a HeartbeatControl instance needs to be created. Creation of an instance with an initial non-zero value of the heartbeatNtfPeriod attribute triggers an immediate heartbeat notification emission. Creation of an instance with an initial zero value of the heartbeatPeriod attribute does not trigger an emission of a heartbeat notification. Deletion of this instance does not trigger an emission of a heartbeat notification.

Creation and deletion of HeartbeatControl instances by MnS Consumers is optional; when not supported, the HeartbeatControl instances may be created and deleted by the system or be pre-installed.

No subscription is required for heartbeat notifications.

# 4.3.21.2 Attributes

The HeartbeatControl IOC includes attributes inherited from Top IOC (defined in clause 4.3.8) and the following attributes:

Attribute Name	Support Qualifier	isReadable	isWritable	isInvariant	isNotifyable
heartbeatNtfPeriod	M	Т	T	F	Т
triggerHeartbeatNtf	M	F	Т	F	F

# 4.3.21.3 Attribute constraints

None.

# 4.3.21.4 Notifications

The common notifications defined in clause 4.5 are valid for this IOC. In addition, the following set of notifications is also valid.

Name	Qualifier	Notes
notifyHeartbeat	M	

# 4.3.22 NtfSubscriptionControl

# 4.3.22.1 Definition

NtfSubscriptionControl represents a notification subscription of a notification recipient. It can be name-contained by SubNetwork or ManagedElement.

The scope attribute is used to select managed object instances included in the subscription. The base object instance of the scope (see clause 4.3.23) is the object instance name-containing the NtfSubscriptionControl instance. When the subscriptionScope attribute is absent, all objects below and including the base object are scoped. The notifications related to the selected managed object instances are candidates to be sent to the address specified by the notificationRecipientAddress attribute.

The notificationType attribute and notificationFilter attribute allow MnS consumers to control which candidate notifications are sent to the notificationRecipientAddress.

If the notificationType attribute is present, its value identifies the notification types that are candidates to be sent to the notificationRecipientAddress. If the notificationType attribute is absent, all types of notifications are candidate to be sent to notificationRecipientAddress.

If supported, the notificationFilter attribute defines a filter that is applied to the set of candidate notifications. Only candidate notifications that pass the filter criteria are sent to the notificationRecipientAddress. If the notificationFilter attribute is absent all candidate notificatios are sent to the notificationRecipientAddress.

To receive notifications, a MnS consumer has to create a NtfSubscriptionControl instance on the MnS producer. A MnS consumer can create a subscription for another MnS consumer since it is not required the notificationRecipientAddress be his own address.

When a MnS consumer does not wish to receive notifications any more the MnS consumer shall delete the corresponding NtfSubscriptionControl instance.

Creation and deletion of NtfSubscriptionControl instances by MnS consumers is optional; when not supported, the NtfSubscriptionControl instances may be created and deleted by the system or be pre-installed.

### 4.3.22.2 Attributes

The NtfSubscriptionControl IOC includes attributes inherited from Top IOC (defined in clause 4.3.8) and the following attributes:

Attribute Name	Support Qualifier	isReadable	isWritable	isInvariant	isNotifyable
notificationRecipientAddress	M	Т	Т	F	Т
notificationTypes	0	Т	Т	F	Т
scope	0	Т	Т	F	Т
notificationFilter	0	Т	Т	F	Т

### 4.3.22.3 Attribute constraints

None.

# 4.3.22.4 Notifications

The common notifications defined in clause 4.5 are valid for this IOC, without exceptions or additions

# 4.3.23 Scope <<dataType>>

# 4.3.23.1 Definition

This <<dataType>> defines a scope for selecting managed object instances below and including a base managed object instance. The scope is specified with the scope type and a scope level attributes. The specification of the base object instance is not part of this <<dataType>> and needs to be specified by other means.

### 4.3.23.2 Attributes

Attribute Name	Support Qualifier	isReadable	isWritable	isInvariant	isNotifyable
scopeType	M	Т	Т	F	Т
scopeLevel	0	Т	Т	F	Т

# 4.3.23.3 Attribute constraints

None.

# 4.3.23.4 Notifications

The subclause 4.5 of the <<IOC>> using this <<dataType>> as one of its attributes, shall be applicable.

4.3.24 Void

4.3.25 Void

# 4.3.26 AlarmList

# 4.3.26.1 Definition

The AlarmList represents the capability to store and manage alarm records. It can be name-contained by SubNetwork and ManagedElement. The management scope of an AlarmList is defined by all descendant objects of the base managed object, which is the object name-containing the AlarmList, and the base object itself.

AlarmList instances are created by the system or are pre-installed. They cannot be created nor deleted by MnS consumers.

An instance of SubNetwork or ManagedElement has at most one name-contained instance of AlarmList.

When the alarm list is locked or disabled, the existing alarm records are not updated, and new alarm records are not added to the alarm list.

### 4.3.26.2 Attributes

The AlarmList IOC includes attributes inherited from Top IOC (defined in clause 4.3.8) and the following attributes:

Attribute Name	Support Qualifier	isReadable	isWritable	isInvariant	isNotifyable
administrativeState	M	Т	Т	F	T
operationalState	M	Т	F	F	Т
numOfAlarmRecords	M	Т	F	F	F
lastModification	M	Т	F	F	F
alarmRecords	M	Т	Т	F	F

# 4.3.26.3 Attribute constraints

None

# 4.3.26.4 Notifications

The common notifications defined in clause 4.5 are valid for this IOC, without exceptions or additions.

# 4.3.27 AlarmRecord <<dataType>>

# 4.3.27.1 Definition

An AlarmRecord contains alarm information of an alarmed object instance. A new record is created in the alarm list when an alarmed object instance generates an alarm and no alarm record exists with the same values for objectInstance, alarmType, probableCause and specificProblem. When a new record is created the MnS producer creates an alarmId, that unambiguously identifies an alarm record in the AlarmList.

Alarm records are maintained only for active alarms. Inactive alarms are automatically deleted by the MnS producer from the AlarmList. Active alarms are alarms whose

- a) perceivedSeverity is not "CLEARED", or whose
- b) perceived Severity is "CLEARED" and its ackState is not "ACKNOWLEDED".

# 4.3.27.2 Attributes

The attributes are defined in clause 11.2.2.1.5.1 of TS 28.532 [27]. Many of them are based on definitions in ITU-T X.733 [31].

Table 4.3.27.2

Attribute name	Support Qualifier	isReadable	isWritable	isInvariant	isNotifyable
alarmId	M	Т	F	Т	F
objectInstance	M	Т	F	Т	F
notificationId	M	Т	F	Т	F
alarmRaisedTime	М	Т	F	F	F (note 5)
alarmChangedTime	0	Т	F	F	F (note 6)
alarmClearedTime	M	Т	F	F	F (note 7)
alarmType	M	Т	F	Т	F
probableCause	M	Т	F	Т	F
specificProblem	0	Т	F	Т	F
perceivedSeverity	M	Т	T (note 4)	F	F(note 6)
backedUpStatus	0	Т	F	F	F
backUpObject	0	Т	F	F	F
trendIndication	0	Т	F	F	F
thresholdInfo	0	Т	F	F	F
stateChangeDefinition	0	Т	F	F	F
monitoredAttributes	0	Т	F	F	F
proposedRepairActions	0	Т	F	F	F
additionalText	0	Т	F	F	F
additionalInformation	O (see note 3)	Т	F	F	F
rootCauseIndicator	0	Т	F	F	F
ackTime	М	Т	F	F	F
ackUserId	M	Т	Т	F	F
ackSystemId	0	Т	Т	F	F
ackState	M	Т	Т	F	F
clearUserId	O (see note 1)	Т	Т	F	F
clearSystemId	O (see note 1)	Т	Т	F	F
serviceUser	O (see note 2)	Т	F	F	F
serviceProvider	O (see note 2)	Т	F	F	F
securityAlarmDetector	O (see note 2)	Т	F	F	F

NOTE 1: These attributes and qualifiers are applicable only if producer supports consumer to set perceivedSeverity to CLEARED.

NOTE 2: These attributes are supported if the producer emits notifyNewAlarm that carries security alarm information.

NOTE 3: This attribute is supported to carry vendor specific information.

NOTE 4: This isWritable property is True only if producer supports consumer to set perceivedSeverity to CLEARED

NOTE 5: Emit notifyNewAlarm.

NOTE 6: Emit notifyChangedAlarm

NOTE 7: Emit notifyClearedAlarm

# 4.3.27.3 Attribute constraints

None.

# 4.3.27.4 Notifications

See subclause 4.5.1.

# 4.3.28 Void

# 4.3.29 Top

### 4.3.29.1 Definition

This IOC is provided for sub-classing only. All information object classes defined in all TS that claim to be conformant to 32.102 [2] and support the Federated Network Information Model (FNIM) concept shall inherit from Top.

# 4.3.29.2 Attributes

This IOC includes attributes inherited from TopX IOC (defined in clause 4.3.8) and the attributes inherited from Top\_IOC (defined in TS 28.620 [9]).

### 4.3.29.3 Attribute constraints

None

## 4.3.29.4 Notifications

There is no notification defined.

# 4.3.30 TraceJob

### 4.3.30.1 Definition

A TraceJob instance represents the Trace Control and Configuration parameters of a particular Trace Job (see TS 32.421 [29] and TS 32.422 [30] for details).

To activate Trace Jobs, a MnS consumer has to create TraceJob object instances on the MnS producer. A MnS consumer can activate a Trace Job for another MnS consumer since it is not required the value of tjTraceCollectionEntityAddress or tjStreamingTraceConsumerUri to be his own.

For the details of Trace Job activation see clauses 4.1.1.1.2 and 4.1.2.1.2 of TS 32.422 [30].

When a MnS consumer wishes to deactivate a Trace Job, the MnS consumer shall delete the corresponding TraceJob instance. For details of management Trace Job deactivation see clause 4.1.1.1.2 of TS 32.422 [30].

Creation and deletion of TraceJob instances by MnS consumers is optional; when not supported, the TraceJob instances may be created and deleted by the system or be pre-installed.

# 4.3.30.2 Attributes

Attribute Name	Support Qualifier	isReadable	isWritable	isInvariant	isNotifyable
tjJobType	М	T	Т	F	T
tjListOfInterfaces	0	T	Т	F	T
tjListOfNeTypes	CM	T	Т	F	T
tjPLMNTarget	CM	Т	Т	F	Т
tjStreamingTraceConsumerURI	CM	Т	Т	F	T
tjTraceCollectionEntityAddress	CM	Т	Т	F	Т
tjTraceDepth	CM	T	Т	F	T
tjTraceReference	М	T	Т	F	Т
tjTraceReportingFormat	М	Т	Т	F	T
tjTraceTarget	M	T	Т	F	T
tjTriggeringEvent	CM	T	Т	F	T
tjMDTAnonymizationOfData	CM	Т	Т	F	T
tjMDTAreaConfigurationForNeighCell	СМ	T	Т	F	T
tjMDTAreaScope	CM	T	Т	F	T
tjMDTCollectionPeriodRrmLte	СМ	Т	Т	F	Т
tjMDTCollectionPeriodRrmUmts	CM	Т	Т	F	T
tjMDTEventListForTriggeredMeasurement	СМ	Т	Т	F	T
tjMDTEventThreshold	CM	T	Т	F	Т
tjMDTListOfMeasurements	СМ	Т	T	F	Т
tjMDTLoggingDuration	СМ	Т	Т	F	T
tjMDTLoggingInterval	СМ	Т	T	F	Т
tjMDTMBSFNAreaList	СМ	Т	Т	F	T
tjMDTMeasurementPeriodLTE	СМ	Т	T	F	Т
tjMDTMeasurementPeriodUMTS	СМ	Т	Т	F	T
tjMDTMeasurementQuantity	CM	Т	Т	F	T
tjMDTPLMList	СМ	T	Т	F	T
tjMDTPositioningMethod	CM	Т	Т	F	T
tjMDTReportAmount	СМ	Т	Т	F	T
tjMDTReportingTrigger	СМ	T	Т	F	Т
tjMDTReportInterval	СМ	T	T	F	Т
tjMDTReportType	СМ	T	Т	F	Т
tjMDTSensorInformation	СМ	T	Т	F	Т
tjMDTTraceCollectionEntityID	СМ	Т	Т	F	Т

4.3.30.3 Attribute constraints

Name	Definition
tjListOfNeTypes (support qualifier)	Attribute shall be present only for Signalling Based Activation
tjTriggeringEvent (support qualifier)	This attribute shall be present only if Trace is supported.
tjPLMNTarget (support qualifier)	This attribute shall be present for management based
tjStreamingTraceConsumerURI (support qualifier)	activation when several PLMNs are suppored in the RAN.  This attribute shall be present if streaming trace data
e jour caming i racecons ameroni (cappon quamor)	reporting is supported and tjTraceReportingFormat set to "streaming".
tjTraceCollectionEntityAddress (support	This attribute shall be present if file based trace data
qualifier)	reporting is supported and tjTraceReportingFormat
	set to "file based" or when tjJobType is set to Logged MDT or Logged MBSFN MDT.
tjTraceDepth (support qualifier)	This attribute shall be present when tjJobType includes Trace.
tjTriggeringEvent (support qualifier)	This attribute shall be present when tjJobType includes Trace.
tjMDTAnonymizationOfData (support qualifier)	This attribute shall be present only if MDT is supported and the tjMDTAreaScope attribute is present.
tjMDTAreaConfigurationForNeighCell (support	This attribute shall be present only if NR MDT is supported
qualifier)	and the tjJobType attribute is set to Logged MDT.
tjMDTAreaScope (support qualifier) tjMDTCollectionPeriodRrmLte (support qualifier)	This attribute shall be present if MDT is supported.  This attribute shall be present only if MDT is supported and
(Support quaimer)	the tjJobType attribute is set to Immediate MDT or
	combine Trace and Immediate MDT and the
	tjMDTListOfMeasurements attribute has any of M2, M3
tjMDTCollectionPeriodRrmUmts (support	measurement set in case of LTE.  This attribute shall be present only if MDT is supported and
qualifier)	the tjJobType attribute is set to Immediate MDT or
. ,	combine Trace and Immediate MDT and the
	tjMDTListOfMeasurements attribute has any of M3, M4,
tjMDTEventListForTriggeredMeasurement	M5 measurement set in case of UMTS.  This attribute shall be present only if NR MDT is supported
(support qualifier)	and the tjJobType attribute is set to Logged MDT.
tjMDTEventThreshold (support qualifier)	This attribute shall be present only if MDT is supported and the tjJobType attribute is set to Immediate MDT and the
	tjMDTReportingTrigger attribute is configured for
tjMDTListOfMeasurements (support qualifier)	A2EventReporting in LTE or 1F/1IEventReporting in UMTS. This attribute shall be present only if MDT is supported and
c JMDTLTSCOTMeasurements (support quaimer)	the tjJobType attribute is set to Immediate MDT.
tjMDTLoggingDuration (support qualifier)	This attribute shall be present only if MDT is supported and
	the tjJobType attribute is set to Logged MDT or Logged MBSFN MDT.
tjMDTLoggingInterval (support qualifier)	This attribute shall be present only if MDT is supported and
	the tjJobType attribute is set to Logged MDT or Logged
tjMDTMBSFNAreaList (support qualifier)	MBSFN MDT.  This attribute shall be present only if Logged MBSFN MDT
- 5 1	is supported and the tjJobType attribute is set to Logged
	MBSFN MDT. This is applicable only for eUTRAN.
tjMDTMeasurementPeriodLTE (support qualifier)	This attribute shall be present only if MDT is supported and the tjJobType attribute is set to Immediate MDT or
	combine Trace and Immediate MDT and the
	tjMDTListOfMeasurements attribute for LTE has either
	M4 or M5 measurement set.
tjMDTMeasurementPeriodUMTS (support qualifier)	This attribute shall be present only if MDT is supported and the tjJobType attribute is set to Immediate MDT or
	combine Trace and Immediate MDT and the
	tjMDTListOfMeasurements attribute for UMTS has M6
tjMDTMeasurementQuantity (support qualifier)	or M7 measurements set.  This attribute shall be present only if MDT is supported and
(Support qualifier)	the tjJobType attribute is set to Immediate MDT or
	combined Trace and Immediate MDT and the
	tjMDTReportingTrigger parameter is set to event 1F.

tjMDTPLMList (support qualifier)	This attribute shall be present only if MDT is supported, several PLMNs are supported in the RAN and the
	tjJobType attribute is set to Logged MDT.
tjMDTPositioningMethod (support qualifier)	This attribute shall be present only if MDT is supported and the tjJobType attribute is set to Immediate MDT or
	combine Trace and Immediate MDT.
tjMDTReportAmount (support qualifier)	This attribute shall be present only if MDT is supported and
	the tjJobType attribute is set to Immediate MDT and the
	tjMDTReportingTrigger attribute is configured for
	Periodic Measurements.
tjMDTReportingTrigger (support qualifier)	This attribute shall be present only if MDT is supported and
- 3	the tjJobType attribute is set to Immediate MDT and the
	tjMDTListOfMeasurements attribute is configured for
	M1 (for both UMTS and LTE) or M2 (only for UMTS).
tjMDTReportInterval (support qualifier)	This attribute shall be present only if MDT is supported and
e Jribi Report intervar (support quamier)	the tjJobType attribute is set to Immediate MDT and the
	tjMDTReportingTrigger is configured for Periodic
	Measurements
tjMDTReportType (support qualifier)	This attribute shall be present only if NR MDT is supported
Cluming trebot citabe (anbhour drainie)	and the tjJobType attribute is set to Logged MDT.
+ iMDTCongorInformation (support qualifier)	This attribute shall be present only if NR MDT is supported.
tjMDTSensorInformation (support qualifier)	This attribute shall be present only if MDT is supported and
tjMDTTraceCollectionEntityID (support	
qualifier)	the tjJobType attribute is set to Logged MDT.
tjTraceTarget, tjMDTAreaScope(values)	The tjTraceTarget shall be public ID in case of a
	Management Based Activation is done to an ScscfFunction.
	The tjTraceTarget shall be cell only in case of the
	UTRAN cell traffic trace function.
	The tjTraceTarget shall be E-UtranCell only in case of
	E-UTRAN cell traffic trace function. The tjTraceTarget
	shall be either IMSI or IMEI(SV) if the Trace Session is
	activated to any of the following ManagedEntity(ies):
	- HssFunction
	- MscServerFunction
	- SgsnFunction
	- GgsnFunction
	- BmscFunction
	- RncFunction
	- MmeFunction
	The tjTraceTarget shall be IMSI if the Trace Session is
	The tjTraceTarget shall be IMSI if the Trace Session is activated to a ManagedEntity playing a role of
	activated to a ManagedEntity playing a role of
	activated to a ManagedEntity playing a role of ServinGWFunction.
	activated to a ManagedEntity playing a role of ServinGWFunction. In case of signaling based MDT, the tjTraceTarget
	activated to a ManagedEntity playing a role of ServinGWFunction. In case of signaling based MDT, the tjTraceTarget attribute shall be able to carry (IMSI or IMEI(SV)), the
	activated to a ManagedEntity playing a role of ServinGWFunction. In case of signaling based MDT, the tjTraceTarget attribute shall be able to carry (IMSI or IMEI(SV)), the tjMDTAreaScope attribute shall be able to carry a list of
	activated to a ManagedEntity playing a role of ServinGWFunction. In case of signaling based MDT, the tjTraceTarget attribute shall be able to carry (IMSI or IMEI(SV)), the tjMDTAreaScope attribute shall be able to carry a list of (cell or EUtranCell or TA/LA/RA).
	activated to a ManagedEntity playing a role of ServinGWFunction. In case of signaling based MDT, the tjTraceTarget attribute shall be able to carry (IMSI or IMEI(SV)), the tjMDTAreaScope attribute shall be able to carry a list of (cell or EUtranCell or TA/LA/RA). In case of management based Immediate MDT, the tjTraceTarget attribute shall be null value, the
	activated to a ManagedEntity playing a role of ServinGWFunction. In case of signaling based MDT, the tjTraceTarget attribute shall be able to carry (IMSI or IMEI(SV)), the tjMDTAreaScope attribute shall be able to carry a list of (cell or EUtranCell or TA/LA/RA). In case of management based Immediate MDT, the
	activated to a ManagedEntity playing a role of ServinGWFunction. In case of signaling based MDT, the tjTraceTarget attribute shall be able to carry (IMSI or IMEI(SV)), the tjMDTAreaScope attribute shall be able to carry a list of (cell or EUtranCell or TA/LA/RA). In case of management based Immediate MDT, the tjTraceTarget attribute shall be null value, the tjMDTAreaScope attribute shall carry a list of (Utrancell or E-UtranCell).
	activated to a ManagedEntity playing a role of ServinGWFunction. In case of signaling based MDT, the tjTraceTarget attribute shall be able to carry (IMSI or IMEI(SV)), the tjMDTAreaScope attribute shall be able to carry a list of (cell or EUtranCell or TA/LA/RA). In case of management based Immediate MDT, the tjTraceTarget attribute shall be null value, the tjMDTAreaScope attribute shall carry a list of (Utrancell or E-UtranCell). In case of management based Logged MDT, the
	activated to a ManagedEntity playing a role of ServinGWFunction. In case of signaling based MDT, the tjTraceTarget attribute shall be able to carry (IMSI or IMEI(SV)), the tjMDTAreaScope attribute shall be able to carry a list of (cell or EUtranCell or TA/LA/RA). In case of management based Immediate MDT, the tjTraceTarget attribute shall be null value, the tjMDTAreaScope attribute shall carry a list of (Utrancell or E-UtranCell). In case of management based Logged MDT, the tjTraceTarget attribute shall carry an eNodeBs or a
	activated to a ManagedEntity playing a role of ServinGWFunction.  In case of signaling based MDT, the tjTraceTarget attribute shall be able to carry (IMSI or IMEI(SV)), the tjMDTAreaScope attribute shall be able to carry a list of (cell or EUtranCell or TA/LA/RA).  In case of management based Immediate MDT, the tjTraceTarget attribute shall be null value, the tjMDTAreaScope attribute shall carry a list of (Utrancell or E-UtranCell).  In case of management based Logged MDT, the tjTraceTarget attribute shall carry an eNodeBs or a RNC. The Logged MDT should be initiated on the specified
	activated to a ManagedEntity playing a role of ServinGWFunction.  In case of signaling based MDT, the tjTraceTarget attribute shall be able to carry (IMSI or IMEI(SV)), the tjMDTAreaScope attribute shall be able to carry a list of (cell or EUtranCell or TA/LA/RA).  In case of management based Immediate MDT, the tjTraceTarget attribute shall be null value, the tjMDTAreaScope attribute shall carry a list of (Utrancell or E-UtranCell).  In case of management based Logged MDT, the tjTraceTarget attribute shall carry an eNodeBs or a RNC. The Logged MDT should be initiated on the specified eNodeB/RNC in tjTraceTarget. The tjMDTAreaScope attribute shall carry a list of (UtranCell or
	activated to a ManagedEntity playing a role of ServinGWFunction.  In case of signaling based MDT, the tjTraceTarget attribute shall be able to carry (IMSI or IMEI(SV)), the tjMDTAreaScope attribute shall be able to carry a list of (cell or EUtranCell or TA/LA/RA).  In case of management based Immediate MDT, the tjTraceTarget attribute shall be null value, the tjMDTAreaScope attribute shall carry a list of (Utrancell or E-UtranCell).  In case of management based Logged MDT, the tjTraceTarget attribute shall carry an eNodeBs or a RNC. The Logged MDT should be initiated on the specified eNodeB/RNC in tjTraceTarget. The tjMDTAreaScope attribute shall carry a list of (Utrancell or TA/LA/RA)
	activated to a ManagedEntity playing a role of ServinGWFunction.  In case of signaling based MDT, the tjTraceTarget attribute shall be able to carry (IMSI or IMEI(SV)), the tjMDTAreaScope attribute shall be able to carry a list of (cell or EUtranCell or TA/LA/RA).  In case of management based Immediate MDT, the tjTraceTarget attribute shall be null value, the tjMDTAreaScope attribute shall carry a list of (Utrancell or E-UtranCell).  In case of management based Logged MDT, the tjTraceTarget attribute shall carry an eNodeBs or a RNC. The Logged MDT should be initiated on the specified eNodeB/RNC in tjTraceTarget. The tjMDTAreaScope attribute shall carry a list of (Utrancell or TA/LA/RA)  In case of RLF reporting, or RCEF reporting, the
	activated to a ManagedEntity playing a role of ServinGWFunction.  In case of signaling based MDT, the tjTraceTarget attribute shall be able to carry (IMSI or IMEI(SV)), the tjMDTAreaScope attribute shall be able to carry a list of (cell or EUtranCell or TA/LA/RA).  In case of management based Immediate MDT, the tjTraceTarget attribute shall be null value, the tjMDTAreaScope attribute shall carry a list of (Utrancell or E-UtranCell).  In case of management based Logged MDT, the tjTraceTarget attribute shall carry an eNodeBs or a RNC. The Logged MDT should be initiated on the specified eNodeB/RNC in tjTraceTarget. The tjMDTAreaScope attribute shall carry a list of (Utrancell or TA/LA/RA)

# 4.3.30.4 Notifications

The common notifications defined in clause 4.5 are valid for this IOC, without exceptions.

# 4.3.31 PerfMetricJob

### 4.3.31.1 Definition

This IOC represents a performance metric production job. It can be name-contained by SubNetwork, ManagedElement, or ManagedFunction.

To activate the production of the specified performance metrics, a MnS consumer needs to create a PerfMetricJob instance on the MnS producer. For ultimate deactivation of metric production, the MnS consumer should delete the job to free up resources on the MnS producer.

For temporary suspension of metric production, the MnS consumer can manipulate the value of the administrative state attribute. The MnS producer may disable metric production as well, for example in overload situations. This situation is indicated by the MnS producer with setting the operational state attribute to disabled. When production is resumed the operational state is set again to enabled.

The perfMetricJobGroupId is a common reference across all members of a PerfMetricJob group. A group contains related PerfMetricJob instances.

The attribute performanceMetrics defines the performance metrics to be produced and the attribute granularityPeriod defines the granularity period to be applied.

All object instances below and including the instance name-containing the PerfMetricJob (base object instance) are scoped for performance metric production. Performance metrics are produced only on those object instances whose object class matches the object class associated to the performance metrics to be produced.

The attributes objectInstances and rootObjectInstances allow to restrict the scope. When the attribute objectInstances is present, only the object instances identified by this attribute are scoped. When the attribute rootObjectInstances is present, then the subtrees whose root objects are identified by this attribute are scoped. Both attributes may be present at the same time meaning the total scope is equal to the sum of both scopes. Object instances may be scoped by both the objectInstances and rootObjectInstances attributes. This shall not be considered as an error by the MnS producer.

When the performance metric requires performance metric production on multiple managed objects, which is for example the case for KPIs, the MnS consumer needs to ensure all required objects are scoped. Otherwise a PerfMetricJob creation request shall fail.

The attribute reportingCtrl specifies the method and associated control parameters for reporting the produced measurements to MnS consumers. Three methods are available: file-based reporting with selection of the file location by the MnS producer, file-based reporting with selection of the file location by the MnS consumer and stream-based reporting.

A PerfMetricJob creation request shall fail, when the requested performance metrics, the requested granularity period, the requested repoting method, or the requested combination thereof is not supported by the MnS producer.

Creation and deletion of PerfMetricJob instances by MnS consumers is optional; when not supported, PerfMetricJob instances may be created and deleted by the system or be pre-installed.

### 4.3.31.2 Attributes

The PerfMetricJob IOC includes attributes inherited from Top IOC (defined in clause 4.3.8) and the following attributes:

Attribute name	S	isReadable	isWritable	isInvariant	isNotifyable
administrativeState	M	T	Т	F	Т
operationalState	M	T	F	F	Т
perfMetricJobGroupId	M	T	Т	Т	T
performanceMetrics	M	Т	Т	F	Т
granularityPeriod	M	Т	Т	F	Т
objectInstances	0	T	Т	F	T
rootObjectInstances	0	T	Т	F	T
reportingCtrl	M	T	Т	F	T

#### 4.3.31.3 Attribute constraints

None.

#### 4.3.31.4 Notifications

The common notifications defined in clause 4.5 are valid for this IOC. In addition, the following set of notifications is also valid.

Name	S	Notes
notifyFileReady	M	
notifyFilePreparationError	M	

#### 4.3.32 SupportedPerfMetricGroup <<dataType>>

#### 4.3.32.1 Definition

This <<dataType>> captures a group of supported performance metrics, and associated granularity periods and reporting methods that are supported for the specified performance metric group.

#### 4.3.32.2 Attributes

Attribute name	S	isReadable	isWritable	isInvariant	isNotifyable
performanceMetrics	M	T	F	F	Т
granularityPeriods	M	Т	F	F	Т
reportingMethods	M	Т	F	F	Т

#### 4.3.32.3 Attribute constraints

None

#### 4.3.32.4 Notifications

Not applicable.

#### 4.3.33 ReportingCtrl <<choice>>

#### 4.3.33.1 Definition

This <<choice>> defines the method for reporting collected performance metrics to MnS consumers as well as the parameters for configuring the reporting function. It is a choice between the control parameter required for the reporting methods, whose presence selects the reporting method as follows:

When only the fileReportingPeriod attribute is present, the MnS producer shall store files on the MnS producer at a location selected by the MnS producer and inform the MnS consumer about the availability of new files and the file location using the notifyFileReady notification.

When only the fileReportingPeriod and fileLocation attributes are present, the MnS producer shall store the files on the MnS consumer at the loaction specified by fileLocation. No notification is emitted by the MnS producer.

When only the streamTarget attribute is present, the MnS producer shall stream the data to the location specified by streamTarget.

For the file-based reporting methods the fileReportingPeriod attribute specifies the time window during which collected measurements are stored into the same file before the file is closed and a new file is opened.

#### 4.3.33.2 Attributes

Attribute name		isReadable	isWritable	isInvariant	isNotifyable
CHOICE_1.1		Т	Т	F	Т
fileReportingPeriod					
CHOICE_2.1		Т	Т	F	Т
fileReportingPeriod					
CHOICE_2.2 fileLocation		Т	Т	F	Т
CHOICE_3.1 streamTarget	CM	Т	Т	F	Т

#### 4.3.33.3 Attribute constraints

Name	Definition
CHOICE_1.1 fileReportingPeriod	This attribute shall be supported, when the file-based reporting method is supported, and the files are stored on the MnS producer.
CHOICE_2.1 fileReportingPeriod CHOICE_2.2 fileLocation	These attributes shall be supported, when the file- based reporting method is supported, and the files are stored on the MnS consumer.
CHOICE_3.1 streamTarget	This attribute shall be supported, when the stream- based reporting method is supported

#### 4.3.33.4 Notifications

The subclause 4.5 of the <<IOC>> using this <<dataType>> as one of its attributes, shall be applicable.

### 4.4 Attribute definitions

## 4.4.1 Attribute properties

The following table defines the properties of attributes specified in the present document.

Attribute Name	Documentation and Allowed Values	Properties
heartbeatNtf Period	Periodicity of the heartbeat notification emission. The value of zero has the special meaning of stopping the heartbeat notification emission.  Unit is in minutes.  AllowedValues: non-negative integers	type: Integer multiplicity: 1 isOrdered: N/A isUnique: N/A defaultValue: 0 isNullable: False
triggerHeart beatNtf	Setting this attribute to TRUE triggers an immediate additional heartbeat notification emission. Setting the value to FALSE has no observable result.  The periodicity of notifyHeartbeat emission is not changed.  AllowedValues: TRUE, FALSE	type: ENUM multiplicity: 1 isOrdered: N/A isUnique: N/A defaultValue: FALSE isNullable: False
notification RecipientAdd ress	Address of the notification recipient.	type: String multiplicity: 1 isOrdered: N/A isUnique: N/A defaultValue: None isNullable: False
Types	Notification types of notifications that are candidates for being forwarding to the notification recipient. If this attribute is absent, notifications of all types are candidates for being forwarding to the notification recipient.  If the notificationFilter attribute is absent, all candidate notifications are forwarded to the notification recipient, otherwise the candidate notifications are discriminated by the filter specified by the notificationFilter attribute.  AllowedValues:     - notifyMOlCreation     - notifyMOlDeletion     - notifyMOlAttributeValueChanges     - notifyMOlChanges     - notifyNewAlarm     - notifyNewAlarm     - notifyComments     - notifyComments     - notifyCorrelatedNotificationChanged     - notifyChangedAlarmGeneral     - notifyChangedAlarmListRebuilt     - notifyPotentialFaultyAlarmList     - notifyFileReady     - notifyFilePreparationError     - notifyThresholdCrossing	type: ENUM multiplicity: * isOrdered: N/A isUnique: N/A defaultValue: None isNullable: False
notification Filter	Filter to be applied to candidate notifications identified by the notificationTypes attribute. Only notifications that pass the filter criteria are forwarded to the notification recipient. All other notifications are discarded.  The filter can be applied to any field of a notification.	type: String multiplicity: 01 isOrdered: N/A isUnique: N/A defaultValue: None isNullable: False
scope	Scopes the managed object instances included in the notification subscription. If this attribute is absent, all objects below and including the base object are scoped.	type: Scope multiplicity: 01 isOrdered: N/A isUnique: N/A defaultValue: None isNullable: False

Attribute Name	Documentation and Allowed Values	Properties
scopeType	If the optional scopeLevel attribute is not supported or absent,	type: ENUM
1 1 1	allowed values of scopeType are BASE_ONLY and BASE_ALL.	multiplicity: 1
		isOrdered: N/A
	The value BASE_ONLY indicates only the base object is selected.	isUnique: N/A
	·	defaultValue: None
	The value BASE_ALL indicates the base object and all of its	isNullable: False
	subordinate objects (incl. the leaf objects) are selected.	
	If the scopeLevel attribute is supported and present, allowed	
	values of scopeType are BASE_NTH_LEVEL and	
	BASE_SUBTREE.	
	5/162_665/1/(22.	
	The value BASE_NTH_LEVEL indicates all objects on the level,	
	which is specified by the scopeLevel attribute, below the base	
	object are selected. The base object is at scopeLevel zero.	
	The value BASE_SUBTREE indicates the base object and all	
	subordinate objects down to and including the objects on the level,	
	which is specified by the scopeLevel attribute, are selected.	
scopeLevel	The base object is at scopeLevel zero.  See definition of scopeType attribute.	type: Integer
всоренечет	See definition of scoperype attribute.	multiplicity: 1
		isOrdered: N/A
		isUnique: N/A
		defaultValue: None
		isNullable: False
farEndEntity	The value of this attribute shall be the Distinguished Name	type: DN
	of the far end network entity to which the reference point is	multiplicity: 01
	related.	isOrdered: N/A
	As an example, with EP_Iucs, if the instance of EP_Iucs is	isUnique: N/A
	contained by one RncFunction instance, the farEndEntity	defaultValue: None
	is the Distinguished Name of the MscServerFunction	isNullable: False
	instance to which this Iucs reference point is related.	
	allowedValues: N/A	
linkType	This attribute defines the type of the link.	type: String
TIMIYEC	This attribute defines the type of the link.	multiplicity: 0*
	allowedValues: Signalling, Bearer, OAM&P, Other or	isOrdered: False
	multiple combinations of this type.	isUnique: True
	The depletion of the type.	defaultValue: No
		isNullable: False
locationName	The physical location of this entity (e.g. an address).	type: String
		multiplicity: 01
	allowedValues: N/A	isOrdered: N/A
		isUnique: N/A
		defaultValue: None
		isNullable: False
monit	This attribute defines the magnitude grounds it as a size 1.7	tumou Intogor
monitoringGP	This attribute defines the monitoring granularity period (in	type: Integer
	seconds).	multiplicity: 1
	ollowed\/aluga: and NOTE 5	isOrdered: False
	allowedValues: see NOTE 5	isUnique: True defaultValue: None
		isNullable: False
		isivullable. False
		[

Attribute Name	Documentation and Allowed Values	Properties
monitoredIOC	It specifies one object class name for which the threshold	type: String
Name	monitor is created. When this attribute take effective, the	multiplicity: 1
	threshold monitor is created for all of its instances in the	isOrdered: False
	name-containment tree whose top (tree) node is the IOC	isUnique: True
	instance name-containing the subject	defaultValue: None
	< <ioc>&gt;ThresholdMonitor instance containing this</ioc>	isNullable: False
	attribute.	
	This attribute takes effective when the	
	monitoredObjectDNs contained by the same	
	< <ioc>&gt;ThresholdMonitor instance is empty.</ioc>	
	allowedValues: The IOC names defined in the NRMs	
	specifications.	
monitoringNo	This identifies the target of the notifications when the	type: String
tifTarget	monitored measurement crosses or reaches the threshold	multiplicity: 1
	set by the subject threshold monitor.	isOrdered: N/A
	.11	isUnique: N/A
	allowedValues: N/A	defaultValue: None
monitoredObj	It appoises the chiest instance (a) for threshold monitoring	isNullable: True
ectDNs	It specifies the object instance(s) for threshold monitoring.	type: dataType
ECCDINS	This attribute monitoredIOCName contained by the	multiplicity: 1 isOrdered: False
	same < <ioc>&gt;ThresholdMonitor instance does not</ioc>	isUnique: True
	take effective when this attribute is not empty.	defaultValue: None
	allama dValuari list of DN	isNullable: False
object0less	allowedValues: list of DN	
objectClass	Class of a managed object instance.	type: String
	allowedValues: N/A	multiplicity: 1 isOrdered: N/A
	allowed values. N/A	
		isUnique: N/A defaultValue: None
		isNullable: False
objectInstan	Managed object instance identified by its DN.	type: String
ce	imanagea object instance identified by its bit.	multiplicity: 1
	allowedValues: N/A	isOrdered: N/A
	anowa valuoc. 14/7	isUnique: N/A
		defaultValue: NoneisNullable:
		False
objectInstan	List of managed object instances. Each object instance is	type: Dn
ces	identified by its DN.	multiplicity: *
	•	isOrdered: N/A
	allowedValues: N/A	isUnique: N/A
		defaultValue: None
		isNullable: False

sList

peeParameter This attribute contains the parameter list for the control and monitoring of power, energy and environmental parameters of ManagedFunction instance(s). This list contains the following parameters:

- siteIdentification
- siteLatitude (optional)
- siteLongitude (optional)
- siteDescription
- equipmentType
- environmentType
- powerInterface

siteIdentification: The identification of the site where the ManagedFunction resides.

allowedValues: N/A

siteLatitude: The latitude of the site where the ManagedFunction instance resides, based on World Geodetic System (1984 version) global reference frame (WGS 84). Positive values correspond to the northern hemisphere. This attribute is optional in case of BTSFunction and RNCFunction instance(s).

allowedValues: -90.0000 to +90.0000

siteLongitude: The longitude of the site where the ManagedFunction instance resides, based on World Geodetic System (1984 version) global reference frame (WGS 84). Positive values correspond to degrees east of 0 degrees longitude. This attribute is optional in case of BTSFunction and RNCFunction instance(s).

allowedValues: -180.0000 to +180.0000

siteDescription: An operator defined description of the site where the ManagedFunction instance resides.

allowedValues: N/A

equipmentType: The type of equipment where the managedFunction instance resides.

allowedValues: see clause 4.4.1 of ETSI ES 202 336-12 [18].

environmentType: The type of environment where the managedFunction instance resides.

allowedValues: see clause 4.4.1 of ETSI ES 202 336-12 [18].

powerInterface: The type of power.

type: String multiplicity: 0..\* isOrdered: N/A isUnique: True defaultValue: None isNullable: True

Attribute Name	Documentation and Allowed Values	Properties
	allowedValues: see clause 4.4.1 of ETSI ES 202 336-12 [18].	
priorityLabe	This is a label that consumer would assign a value on a concrete instance of the managed object. The management system takes the value of this attribute into account. The effect of this attribute value to the subject managed entity is not standardized	isOrdered: N/A
protocolVers ion	Versions(s) and additional descriptive information for the protocol(s) used for the associated communication link. Syntax and semantic is not specified.  allowedValues: N/A	type: String multiplicity: * isOrdered: False isUnique: True defaultValue: None isNullable: False
setOfMcc	Set of Mobile Country Code (MCC). The MCC uniquely identifies the country of domicile of the mobile subscriber. MCC is part of the IMSI (TS 23.003 [5])  This list contains all the MCC values in subordinate object instances to this SubNetwork instance.  allowedValues: See clause 2.3 of TS 23.003 [5] for MCC allocation principles.	type: Integer multiplicity: 1* isOrdered: False isUnique: True defaultValue: No default value isNullable: False
swVersion	The software version of the ManagementNode or ManagedElement (this is used for determining which version of the vendor specific information is valid for the ManagementNode or ManagedElement).  allowedValues: N/A	type: String multiplicity: 01 isOrdered: N/A isUnique: N/A defaultValue: None isNullable: False
systemDN	The Distinguished Name (DN) of IRPAgent (or consumer). Defined in 3GPP TS 32.300. allowedValues: N/A	type: DN multiplicity: 01 isOrdered: N/A isUnique: N/A defaultValue: None isNullable: False
supportedMon itoringGPs	The monitoring granularity periods (in seconds) supported by the producer for the monitored entities.  AllowedValues: see NOTE 5.	type: integer multiplicity: 1* isOrdered: N/A isUnique: N/A defaultValue: None isNullable: False

Attribute Name	Documentation and Allowed Values	Properties
thresholdInf oList	<pre>It specifies the list of threshold information. It is a list of &lt; measurementType, direction, thresholdPack &gt;.</pre>	type: dataType multiplicity: 1* isOrdered: N/A isUnique: N/A defaultValue: None isNullable: False
	<pre>where thresholdPack is list of &lt; thresholdLevel, thresholdValue, hysteresis (optional) &gt; The measurementType shall be in one of the following form: - "family.measurementName.subcounter" for monitoring the measurement types with subcounters defined "family.measurementName" for monitoring the measurement types without subcounters defined.  The direction can be 'Increasing' or 'Decreasing' of the measurement values If it is "Increasing", the threshold crossing notification is triggered when the measurement value equals or exceeds a thresholdValue If it is "Decreasing", the threshold crossing notification is triggered when the measurement value equals or below a thresholdValue. The thresholdLevel indicates the level for the threshold. See NOTE 6 for the supported threshold levels. The hysteresis has a threshold-high and a threshold-low value that are different from the threshold value. A hysteresis, therefore, defines the threshold-high and threshold-low levels within which the measurementType</pre>	
	value is allowed to oscillate without triggering the threshold crossing notification. AllowedValues: N/A	
userDefinedS tate	An operator defined state for operator specific usage.  allowedValues: N/A	type: String multiplicity: 01 isOrdered: N/A isUnique: N/A defaultValue: None isNullable: False
userLabel	A user-friendly (and user assignable) name of this object.  allowedValues: N/A	type: String multiplicity: 01 isOrdered: N/A isUnique: N/A defaultValue: None isNullable: False
vendorName	The name of the vendor.  allowedValues: N/A	type: String multiplicity: 01 isOrdered: N/A isUnique: N/A defaultValue: None isNullable: False

Attribute Name	Documentation and Allowed Values	Properties
vnfParameter sList	This attribute contains the parameter set of the VNF instance(s) corresponding to an NE. Each entry in the list contains:  - vnfInstanceId	type: String multiplicity: * isOrdered: N/A isUnique: True
	- vnfdId (optional)	defaultValue: None isNullable: True
	- flavourId (optional)	
	- autoScalable	
	vnfInstanceId: VNF instance identifier (vnfInstanceId, see section 9.4.2 of [16] and section B2.4.2.1.2.3 of [17]).	
	See Note 1.	
	vnfdId: Identifier of the VNFD on which the VNF instance is based, see section 9.4.2 of [16]. This attribute is optional. Note: the value of this attribute is identical to that of the same attribute in clause 9.4.2 of ETSI GS NFV-IFA 008 [16].	
	flavourId: Identifier of the VNF Deployment Flavour applied to this VNF instance, see section 9.4.3 of [16]. This attribute is optional.  Note: the value of this attribute is identical to that of the same attribute in clause 9.4.3 of ETSI GS NFV-IFA 008 [16].	
	autoScalable: Indicator of whether the auto-scaling of this VNF instance is enabled or disabled. The type is Boolean.	
	See Note2.	
	The presence of this attribute indicates that the ManagedFunction represented by the MOI is a virtualized function.	
	See Note 3.	
	allowedValues: N/A	
	A string length of zero for vnfInstanceId means the VNF instance(s) corresponding to the MOI does not exist (e.g. has not been instantiated yet, has already been terminated).	
vsData	Vendor specific attributes of the type vsDataType. The attribute definitions including constraints (value ranges, data types, etc.) are specified in a vendor specific data format file.	type: multiplicity: isOrdered: isUnique: defaultValue:
	allowedValues:	isNullable: False

Attribute Name	Documentation and Allowed Values	Properties
vsDataFormat Version	Name of the data format file, including version.  allowedValues: N/A	type: String multiplicity: 1 isOrdered: N/A isUnique: N/A defaultValue: None isNullable: False
vsDataType	Type of vendor specific data contained by this instance, e.g. relation specific algorithm parameters, cell specific parameters for power control or re-selection or a timer. The type itself is also vendor specific.  allowedValues: N/A	type: String multiplicity: 1 isOrdered: N/A isUnique: N/A defaultValue: None isNullable: False
supportedPer fMetricGroup s	A set of performance metric groups. When this attribute is contained in a managed object it may define performance metrics for this object and all descendant objects.  allowedValues: N/A	type: SupportedPerfMetricGroup multiplicity: * isOrdered: N/A isUnique: N/A defaultValue: None allowedValues: N/A isNullable: False
measurementT ypesperforma nceMetrics	If the MeasurementControl is used for measurements collecting purpose, it identifies one or more Measurement types. The Measurement type can be those specified in TS 28.552 [20], TS 32.404 [21] and can be those specified by other SDOs or can be vendor-specific.  If the MeasurementControl is used for KPIs reporting purpose, it identifies one or more KPI names. The KPI name can be those specified in TS 28.554 [28] and can be those specified by other SDOs or can be vendor-specific. List of performance metrics.  Performance metrics include measurements defined in TS 28.552 [20] and KPIs defined in TS 28.554 [28].  Performance metrics can also be those specified by other SDOs or vendor specific metrics. Performance metrics are identified with their names. A name can als identify a vendor specific group of performance metrics.  For measurements defined in TS 28.552 [20] the name is constructed as follow:  - "family.measurementName.subcounter" for measurement types with subcounters  - "family.measurementName" for measurement types without subcounters  - "family" for measurement families  For KPIs defined in TS 28.554 [28] the name is defined in the KPI definitions template as the component designated with e).  allowedValues: N/A	type: String multiplicity: * isOrdered: N/A isUnique: True defaultValue: None isNullable: False

Attribute Name	Documentation and Allowed Values	Properties
	List of object instances. Each object instance is identified	Type: Dn
ances	by its DN and designates the root of a subtree that contains	multiplicity: *
	the root object and all descendant objects.	isOrdered: N/A
	,	isUnique: True
		defaultValue: None
		isNullable: False
reportingMetho	List of reporting methods for performance metrics	Type: ENUM
ds	·	multiplicity: *
	allowedValues:	isOrdered: N/A
	- "FILE_BASED_LOC_SET_BY_PRODUCER",	isUnique: True
	- "FILE_BASED_LOC_SET_BY_CONSUMER",	defaultValue: None
	- "STREAM_BASED"	isNullable: False
nFServiceTyp	The parameter defines the type of the managed NF service	type: ENUM
е	instance	multiplicity: 1
		isOrdered: N/A
	allowedValues: See clause 7.2 of TS 23.501[22]	isUnique: True
		defaultValue: None
		isNullable: False
	The second of the first of the second of the	
operations	This parameter defines set of operations supported by the	type: Operation
	managed NF service instance.	multiplicity: 1* isOrdered: False
	allowed\/aluge: See TS 22 E02[22] for comparting	
	allowedValues: See TS 23.502[23] for supporting	isUnique: False defaultValue: No default
	operations	value
		isNullable: False
		isivullable. I alse
Operation.na	This parameter defines the name of the operation of the	type: String
me	managed NF service instance.	multiplicity: 1
		isOrdered: False
	allowedValues: N/A	isUnique: False
		defaultValue: None
		isNullable: True
allowedNFTyp	This parameter identifies the type of network functions	type: ENUM
es	allowed to access the operation of the managed NF service	multiplicity: 1*
	instance.	isOrdered: N/A
	allawad\/alwaa, Caa TC 22 F04[22] far NE fyraa	isUnique: N/A
	allowedValues: See TS 23.501[22] for NF types	defaultValue: None
operationSem	This paramerter identifies the semantics type of the	isNullable: False type: ENUM
antics	operation. See TS 23.502[23]	multiplicity: 1
G11010D	Operation: Oce   O 20.002[20]	isOrdered: N/A
	allowedValues: "Request/Response", "Subscribe/Notify".	isUnique: N/A
	and the state of t	defaultValue: None
		isNullable: False
sAP	This parameter specifies the service access point of the	type: SAP
	managed NF service instance.	multiplicity: 1
	-	isOrdered: N/A
	allowedValues: N/A	isUnique: N/A
		defaultValue: None
		isNullable: False
h o a t	This parameter appoiling the best address of the warrant	tum ou Ctring
host	This parameter specifies the host address of the managed	type: String
	NF service instance. It can be FQDN (See TS 23.003 [5]) or	isOrdered: False
	an IPv4 address (See RFC 791 [24]) or an IPv6 address (See RFC 2373 [25]).	isUnique: N/A
	(1000 NI O 2010 [20]).	defaultValue: None
	allowedValues: N/A	isNullable: False
	anomod valuos. 14/1	iortaliable. False
	<u>I</u>	l

Attribute Name	Documentation and Allowed Values	Properties
port	This parameter specifies the transport port of the managed NF service instance.  allowedValues: 1 - 65535	type: Integer multiplicity: 1 isOrdered: False isUnique: False defaultValue: None isNullable: False
usageStae	Usage state of a managed object instance. It describes whether the resource is actively in use at a specific instant, and if so, whether or not it has spare capacity for additional users at that instant.  allowedValues: "IDLE", "ACTIVE", "BUSY". The meaning of these values is as defined in 3GPP TS 28.625 [21] and ITU-T X.731 [19].	type: ENUM multiplicity: 1 isOrdered: N/A isUnique: N/A defaultValue: None isNullable: False
registration State	This parameter defines the registration status of the managed NF service instance.  allowedValues: "Registered", "Deregistered".	type: ENUM multiplicity: 1 isOrdered: N/A isUnique: N/A defaultValue: Deregistered isNullable: False
perfMetricJo bGroupId	Identifies members of a PerfMetricJob group. For the stream based reporting method this reference shall be present.	type: String multiplicity: 01 isOrdered: N/A isUnique: N/A defaultValue: None isNullable: False
granularityP eriod	Granularity period used to produce measurements. The period is defined in seconds.  For measurements of type counter this is the period at which samples of the internal counter value, that is incremented with every event occurance, are taken.  For measurements of type gauge, this is period, over which the mean value of the measured variable is calculated. The mean value is then taken as sample.  See Note 4.  allowedValues: Integer with a minimum value of 1	type: Integer multiplicity: 1 isOrdered: N/A isUnique: N/A defaultValue: None isNullable: False
granularityP eriods	Granularity periods supported for the production of associated measurement types. The period is defined in seconds.  allowedValues: Integer with a minimum value of 1	type: Integer multiplicity: * isOrdered: N/A isUnique: N/A defaultValue: None isNullable: False
reportingCtr 1	Selecting the reporting method and defining associated control parameters.	type: ReportingCtrl multiplicity: 1 isOrdered: N/A isUnique: N/A defaultValue: None isNullable: False

Attribute Name	Documentation and Allowed Values	Properties
fileReportin	For the file-based reporting method this is the time window	type: Integer
gPeriod	during which collected measurements are stored into the	multiplicity: 1
	same file before the file is closed and a new file is opened.	isOrdered: N/A
	The period is defined in minutes.	isUnique: N/A
		defaultValue: None
	allowedValues: Multiples of granularityPeriod	isNullable: False
fileLocation	File leastion	to an an Otalian ar
TITELOCACION	File location	type: String multiplicity: 1
	allowedValues: Not applicable.	isOrdered: N/A
	allowed values. Not applicable.	isUnique: N/A
		defaultValue: None
		isNullable: True
	T	Lance Otto
streamTarget	The stream target for the stream-based reporting method.	type: String
	allowedValues: N/A	multiplicity: 1 isOrdered: N/A
	allowed values. N/A	isUnique: N/A
		defaultValue: None
		isNullable: True
administrati	Administrative state of a managed object instance. The	type: ENUM
veState	administrative state describes the permission to use or	multiplicity: 1
	prohibition against using the object instance. The	isOrdered: N/A
	adminstrative state is set by the MnS consumer.	isUnique: N/A
	,	defaultValue: LOCKED
	allowedValues: LOCKED, UNLOCKED.	isNullable: False
operationalS	Operational state of manged object instance. The	type: ENUM
tate		multiplicity: 1
	("ENABLED") or inoperable ("DISABLED"). This state is set	
	by the object instance or the MnS producer and is hence	isUnique: N/A
	READ-ONLY.	defaultValue: DISABLED
		isNullable: False
	allowedValues: ENABLED, DISABLED.	
alarmPegords	List of alarm records	type: AlarmRecord
arariiikecords	List of alaim records	multiplicity: *
	allowedValues: N/A	isOrdered: N/A
		isUnique: True
		default value: None
		isNullable: True
numOfAlarmRe	Number of alarm records in the AlarmList.	type: integer
cords		multiplicity: 1
	allowedValues: 0 to x where x is vendor specific.	isOrdered: N/A
	·	isUnique: N/A
		defaultValue: None
		isNullable: False
lastModifica	Time an alarm record was modified the last time	type: DateTime
tion		multiplicity: 1
	allowedValues: N/A	isOrdered: N/A
		isUnique: N/A
		defaultValue: None
+ i TobTr	It appoints the MDT made and it appoints also whether the	isNullable: False
tjJobType	It specifies the MDT mode and it specifies also whether the TraceJob represents only MDT, Logged MBSFN MDT, Trace or a	type: ENUM multiplicity: 1
	combined Trace and MDT job. The attribute is applicable for	isOrdered: N/A
	Trace, MDT, RCEF and RLF reporting.	isUnique: N/A
	See the clause 5.9a of 3GPP TS 32.422 [30] for additional details	defaultValue: TRACE_ONLY
	on the allowed values.	isNullable: False

Attribute Name	Documentation and Allowed Values	Properties
tjListOfInte	It specifies the interfaces that need to be traced in the given	type: ENUM
rfaces	ManagedEntityFunction.The attribute is applicable only for Trace.	multiplicity: 1*
	In case this attribute is not used, it carries a null semantic.	isOrdered: N/A
	See the clause 5.5 of 3GPP TS 32.422 [30] for additional details	isUnique: N/A
	on the allowed values.	defaultValue: No isNullable: True
t it i at OfNoTh	It appoifies in which type of Managed Flyngs is an the trace chould	type: ENUM
tjListOfNeTy	It specifies in which type of ManagedFunction the trace should be activated. The attribute is applicable only for Trace with	multiplicity: 1*
pes	Signalling Based Trace activation. In case this attribute is not	isOrdered: N/A
	lused, it carries a null semantic.	isUnique: N/A
	See the clause 5.4 of 3GPP TS 32.422 [30] for additional details	defaultValue: No
	on the allowed values.	isNullable: True
tjPLMNTarget	It specifies which PLMN that the subscriber of the session to be	type: String
	recorded uses as selected PLMN. PLMN Target might differ from	multiplicity: 1
	the PLMN specified in the Trace Reference.	isOrdered: N/A
		isUnique: True
	on the allowed values.	defaultValue: No isNullable: True
t iCtroomingT	It appoifies the LIPI of the Streeming Trace data reporting MnS	
tjStreamingT raceConsumer	It specifies the URI of the Streaming Trace data reporting MnS consumer (a.k.a. streaming target).	type: String multiplicity: 1
raceConsumer URI	See the clause 5.9 of 3GPP TS 32.422 [30] for additional details	isOrdered: N/A
URI	Ion the allowed values.	isUnique: N/A
		defaultValue: No
		isNullable: True
tjTraceColle	It specifies the address of the Trace Collection Entity when the	type: String
ctionEntityA	attribute tjTraceReportingFormat is configured for the file-	multiplicity: 1
ddress	based reporting. The attribute is applicable for both Trace and	isOrdered: N/A
	MDT.	isUnique: N/A
	See the clause 5.9 of 3GPP TS 32.422 [30] for additional details	defaultValue: No
	on the allowed values.	isNullable: True
tjTraceDepth	It specifies the trace depth. The attribute is applicable only for	type: ENUM
	Trace. In case this attribute is not used, it carries a null semantic.	multiplicity: 1
	See the clause 5.3 of 3GPP TS 32.422 [30] for additional details on the allowed values.	isOrdered: N/A isUnique: N/A
	on the allowed values.	defaultValue: MAXIMUM
		isNullable: True
tjTraceRefer	A globally unique identifier, which uniquely identifies the Trace	type: Integer
ence	Session that is created by the TraceJob.	multiplicity: 1
CIICC	In case of shared network, it is the MCC and	isOrdered: N/A
	MNC of the Participating Operator that request the trace session	isUnique: True
	that shall be provided.	defaultValue: None
	The attribute is applicable for both Trace and MDT.	isNullable: False
	See the clause 5.6 of 3GPP TS 32.422 [30] for additional details	
	on the allowed values.	tura e ENILINA
tjTraceRepor	It specifies the trace reporting format - streaming trace reporting or file-based trace reporting.	type: ENUM multiplicity: 1
tingFormat		isOrdered: N/A
	lon the allowed values.	isUnique: N/A
	S. S	defaultValue: FILE
		isNullable: False
tjTraceTarge	It specifies the target object of the Trace and MDT. The attribute is	
t	applicable for both Trace and MDT. This attribute includes the ID	multiplicity: 1
	type of the target as an enumeration and the ID value.	isOrdered: N/A
	• •	isUnique: N/A
	values.	defaultValue: No
		isNullable: True
	It specifies the triggering event parameter of the trace session.	type: String
Event	The attribute is applicable only for Trace. In case this attribute is	multiplicity: 1
	not used, it carries a null semantic. See the clause 5.1 of 3GPP TS 32.422 [30] for additional details	isOrdered: N/A isUnique: N/A
	lon the allowed values.	defaultValue: No
	on the allowed values.	isNullable: True
		ioi tailabio. Trac

Attribute Name	Documentation and Allowed Values	Properties
tjMDTAnonymi	It specifies the level of anonymization for management based	type: ENUM
zationOfData	MDT.	multiplicity: 1
	See the clause 5.10.12 of 3GPP TS 32.422 [30] for additional	isOrdered: N/A
	details on the allowed values.	isUnique: N/A
		defaultValue: NO_IDENTITY isNullable: True
tjMDTAreaCon	It specifies the area for which UE is requested to perform	type: String
figurationFo	measurement logging for neighbour cells which have list of	multiplicity: 1*
rNeighCell	frequencies. If it is not configured, the UE shall perform	isOrdered: N/A
	measurement logging for all the neighbour cells.	isUnique: N/A
	Applicable only to NR Logged MDT. See the clause 5.10.26 of 3GPP TS 32.422 [30] for additional	defaultValue: No isNullable: True
	details on the allowed values.	Isrvullable. True
tjMDTAreaSco	It specifies MDT area scope when activates an MDT job.	type: String
pe	For RLF and RCEF reporting it specifies the eNB or list of eNBs	multiplicity: 1*
	where the RLF or RCEF reports should be collected.	isOrdered: N/A
	List of calle/TA/LA/DA for signaling based MDT or recognized	isUnique: N/A defaultValue: No
	List of cells/TA/LA/RA for signaling based MDT or management based Logged MDT.	isNullable: True
		iorvaliable. Trae
	List of cells for management based Immediate MDT.	
	Cell, TA, LA, RA are mutually exclusive.	
	One or list of eNBs for RLF and RCEFreporting	
	See the clause 5.10.2 of 3GPP TS 32.422 [30] for additional	
	details on the allowed values.	
tjMDTCollect	It specifies the collection period for collecting RRM configured	type: ENUM
ionPeriodRrm	measurement samples for M2, M3 in LTE. The attribute is applicable only for Immediate MDT. In case this attribute is not	multiplicity: 1 isOrdered: N/A
Lte	used, it carries a null semantic.	isUnique: N/A
	See the clause 5.10.20 of 3GPP TS 32.422 [30] for additional	defaultValue: No
	details on the allowed values.	isNullable: True
tjMDTCollect	It specifies the collection period for collecting RRM configured	type: ENUM
ionPeriodRrm	measurement samples for M3, M4, M5 in UMTS. The attribute is applicable only for Immediate MDT. In case this attribute is not	multiplicity: 1 isOrdered: N/A
Umts	used, it carries a null semantic.	isUnique: N/A
	See the clause 5.10.21 of 3GPP TS 32.422 [30] for additional	defaultValue: No
	details on the allowed values.	isNullable: True
tjMDTEventLi	It specifies event types for event triggered measurement in the	type: ENUM
stForTrigger	case of logged NR MDT. Each trace session may configure at most one event. The UE shall perform logging of measurements	multiplicity: 1 isOrdered: N/A
edMeasuremen	only upon certain condition being fulfilled:	isUnique: N/A
t	- Out of coverage.	defaultValue: No
	- A2 event.	isNullable: True
	See the clause 5.10.28 of 3GPP TS 32.422 [30] for additional	
tjMDTEventTh	details on the allowed values.  It specifies the threshold which should trigger	type: Integer
reshold	the reporting in case A2 event reporting in LTE or 1F/1I event in	multiplicity: 1
2 0011010	UMTS. The attribute is applicable only for Immediate MDT and	isOrdered: N/A
	when reportingTrigger is configured for A2 event in LTE or 1F	isUnique: N/A
	event or 1l event in UMTS. In case this attribute is not used, it	defaultValue: No
	carries a null semantic. See the clauses 5.10.7 and 5.10.7a of 3GPP TS 32.422 [30] for	isNullable: True
	additional details on the allowed values.	
tjMDTListOfM	It specifies the UE measurements that shall be collected in an	type: Integer
easurements	Immediate MDT job. The attribute is applicable only for Immediate	multiplicity: 1
	MDT. In case this attribute is not used, it carries a null semantic.	isOrdered: N/A
	See the clause 5.10.3 of 3GPP TS 32.422 [30] for additional details on the allowed values.	isUnique: N/A
	juetalis on the allowed values.	defaultValue: No isNullable: True
tjMDTLogging	It specifies how long the MDT configuration is valid at the UE in	type: ENUM
Duration	case of Logged MDT. The attribute is applicable only for Logged	multiplicity: 1
	MDT and Logged MBSFN MDT. In case this attribute is not used,	isOrdered: N/A
	it carries a null semantic.	isUnique: N/A
	See the clause 5.10.9 of 3GPP TS 32.422 [30] for additional details on the allowed values.	defaultValue: No isNullable: True
	pastane on the anomer values.	iortaliabio. Huo

Attribute Name	Documentation and Allowed Values	Properties
tjMDTLogging	It specifies the periodicty for Logged MDT. The attribute is	type: ENUM
Interval	applicable only for Logged MDT and Logged MBSFN MDT. In	multiplicity: 1
	case this attribute is not used, it carries a null semantic.	isOrdered: N/A
	See the clause 5.10.8 of 3GPP TS 32.422 [30] for additional	isUnique: N/A
	details on the allowed values.	defaultValue: No
	TI MOOFMA : ( MOOFMA ID 10 :	isNullable: True
tjMDTMBSFNAr	The MBSFN Area consists of a MBSFN Area ID and Carrier	type: String
eaList	Frequency (EARFCN). The target MBSFN area List can have up to 8 entries. This parameter is applicable only if the job type is	multiplicity: 18 isOrdered: N/A
	Logged MBSFN MDT.	isUnique: N/A
	See the clause 5.10.25 of 3GPP TS 32.422 [30] for additional	defaultValue: No
	details on the allowed values.	isNullable: True
tjMDTMeasure	It specifies the measurement period for the Data Volume and	type: ENUM
mentPeriodLT	Scheduled IP throughput measurements for MDT taken by the	multiplicity: 1
E	eNB. The attribute is applicable only for Immediate MDT. In case	isOrdered: N/A
	this attribute is not used, it carries a null semantic.	isUnique: N/A
	See the clause 5.10.23 of 3GPP TS 32.422 [30] for additional	defaultValue: No
tjMDTMeasure	details on the allowed values.  It specifies the measurement period for the Data Volume and	isNullable: True type: ENUM
mentPeriodUM	Throughput measurements for MDT taken by RNC. The attribute	multiplicity: 1
TS	is applicable only for Immediate MDT. In case this attribute is not	isOrdered: N/A
15	used, it carries a null semantic.	isUnique: N/A
	See the clause 5.10.22 of 3GPP TS 32.422 [30] for additional	defaultValue: No
	details on the allowed values.	isNullable: True
tjMDTMeasure		type: Integer
mentQuantity	a UMTS MDT configured for event triggered reporting.	multiplicity: 1
	See the clause 5.10.15 of 3GPP TS 32.422 [30] for additional	isOrdered: N/A
	details on the allowed values.	isUnique: N/A defaultValue: No
		isNullable: True
tjMDTPLMList	It indicates the PLMNs where measurement collection, status	type: PLMN
	indication and log reporting is allowed.	multiplicity: 116
	See the clause 5.10.24 of 3GPP TS 32.422 [30] for additional	isOrdered: N/A
	details on the allowed values.	isUnique: N/A
		defaultValue: No
	It was a 'Consideration and Consideration and the standard and a bounded by a consideration AMPT	isNullable: True
tjMDTPositio	It specifies what positioning method should be used in the MDT lob.	type: Integer multiplicity: 1
ningMethod	See the clause 5.10.19 of 3GPP TS 32.422 [30] for additional	isOrdered: N/A
	details on the allowed values.	isUnique: N/A
		defaultValue: No
		isNullable: True
tjMDTReportA	It specifies the number of measurement reports that shall be taken	
mount		multiplicity: 1
	applicable only for Immediate MDT and when	isOrdered: N/A
	tjMDTReportingTrigger is configured for periodical	isUnique: N/A defaultValue: No
	measurements. In case this attribute is not used, it carries a null semantic.	isNullable: True
	See the clause 5.10.6 of 3GPP TS 32.422 [30] for additional	ioranabio. Trae
	details on the allowed values.	
tjMDTReporti	It specifies whether periodic or event based measurements should	type: Integer
ngTrigger	be collected. The attribute is applicable only for Immediate MDT	multiplicity: 1
		isOrdered: N/A
	(for both UMTS and LTE) or M2 (only for UMTS). In case this	isUnique: N/A
	attribute is not used, it carries a null semantic.	defaultValue: No
	See the clause 5.10.4 of 3GPP TS 32.422 [30] for additional	isNullable: True
+ iMDTD an are T	details on the allowed values.  It specifies the interval between the periodical measurements that	typo: ENLIM
tjMDTReportI		type: ENUM multiplicity: 1
nterval	applicable only for Immediate MDT and when	isOrdered: N/A
	tjMDTReportingTrigger is configured for periodical	isUnique: N/A
	measurements. In case this attribute is not used, it carries a null	defaultValue: No
	semantic.	isNullable: True
	See the clause 5.10.5 of 3GPP TS 32.422 [30] for additional	
	details on the allowed values.	

Attribute Name	Documentation and Allowed Values	Properties
tjMDTReportT	It specifies report type for logged NR MDT as:	type: ENUM
уре	- periodical.	multiplicity: 1
	- event triggered.	isOrdered: N/A
	See the clause 5.10.27 of 3GPP TS 32.422 [30] for additional	isUnique: N/A
	details on the allowed values.	defaultValue: No
		isNullable: True
tjMDTSensorI	It specifies which sensor information shall be included in logged	type: ENUM
nformation	NR MDT and immediate NR MDT measurement if they are	multiplicity: 1*
	available. The following sensor measurement can be included or	isOrdered: N/A
	excluded for the UE:	isUnique: N/A
	- Barometric pressure.	defaultValue: No
	- UE speed.	isNullable: True
	- UE orientation.	
	See the clause 5.10.29 of 3GPP TS 32.422 [30] for additional	
	details on the allowed values.	
tjMDTTraceCo	It specifies the TCE Id which is sent to the UE in Logged MDT.	type: Integer
llectionEnti	See the clause 5.10.11 of 3GPP TS 32.422 [30] for additional	multiplicity: 1
tyID	details on the allowed values.	isOrdered: N/A
		isUnique: N/A
		defaultValue: No
		isNullable: True

- NOTE 1: The value of this attribute is identical to that of the same attribute in clause 9.4.2 of ETSI GS NFV-IFA 008 [16].
- NOTE 2: The value of this attribute is identical to that of the same attribute included in vnfConfigurableProperty in clause 9.4.2 of ETSI GS NFV-IFA 008 [16].
- NOTE 3:The presence of the attribute vnfParametersList, whose vnfInstanceId with a string length of zero, in createMO operation can trigger the instantiation of the related VNF/VNFC instances.
- NOTE 4: The GP defines the measurement data production rate. The supported rates are dependent on the capacity of the producer involved (e.g. the processing power of the producer, the complexity of the measurement type involved etc) and therefore, it cannot be standardized for all producers involved. The supported GPs reflects the agreement between producer and the consumer involved.
- NOTE 5: The monitoring granularity period defines the measurements monitoring period. The supported monitoring periods are dependent on the capacity of the producer involved (e.g. the processing power of the producer, the complexity of the measurement type involved etc) and therefore, it cannot be standardized for all producers involved. The supported monitoring GPs reflect the agreement between producer and the consumer involved.
- NOTE 6: The supported threshold levels are dependent on the capacity of the producer involved (e.g. the processing power of the producer, number of measurements being measured by the producer at the time, the complexity of the measurement type involved etc) and therefore, it cannot be standardized for all producers involved. The supported levels can only reflect the negotiated agreement between producer and the consumer involved.

#### 4.4.2 Constraints

None

#### 4.5 Common notifications

#### 4.5.1 Alarm notifications

This clause presents a list of notifications, defined in [27], that a MnS consumer can receive. The notification header attribute objectClass/objectInstance, defined in [3], captures the DN of an instance of an IOC defined in the present document.

Name	Qualifier	Notes
notifyNewAlarm	M	
notifyNewSecurityAlarm	M	
notifyClearedAlarm	М	
notifyChangedAlarm	0	
notifyChangedAlarmGeneral	0	
notifyCorrelatedNotificationChanged	0	
notifyAckStateChanged	0	
notifyComments	0	
notifyPotentialFaultyAlarmList	0	
notifyAlarmListRebuilt	М	

## 4.5.2 Configuration notifications

This clause presents a list of notifications, defined in [27], that a MnS consumer can receive. The notification header attribute objectClass/objectInstance, defined in [3], captures the DN of an instance of an IOC defined in the present document.

Name	Qualifier	Notes
notifyMOIObjectCreation	0	
notifyMOIObjectDeletion	0	
notifyMOIAttributeValueChanges	0	
notifyMOIChanges	0	
notifyEvent	0	

## Annex A (informative): Alternate class diagram

This class diagram combines the Figure 4.2.1-1 of this document with Figure 1 of [9], the class diagram of UIM.

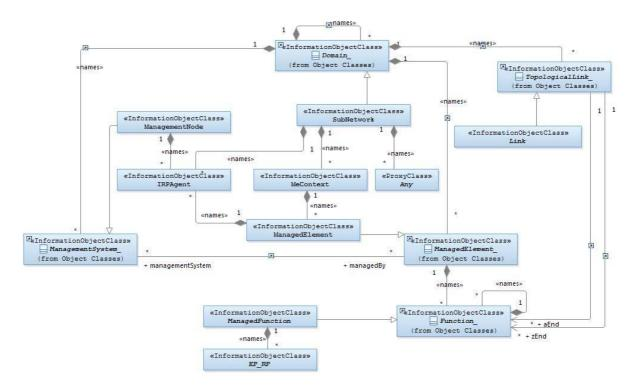


Figure A-1: Alternate class diagram

# Annex B (informative): Change history

Change history								
Date	TSG #	TSG Doc.	CR	Rev	Subject/Comment	Old	New	
2012-12					New version after approval	2.0.0	11.0.0	
2012-02					MCC update of TOC	11.0.0	11.0.1	
2014-06	SA#64	SP-140332	001	-	Correction of reference	11.0.1	11.1.0	
		SP-140358	002	-	Remove the feature support statements			
2014-09	SA#65				Upgrade to Rel-12	11.1.0	12.0.0	
2015-12	SA#70	SP-150691	005	1	Add missing id attribute for 28.622 12.0		12.1.0	
2016-01					Upgrade to Rel-13 (MCC)	12.1.0	13.0.0	

_						Change history	
Date	Meeting	TDoc	CR	Rev	Cat	Subject/Comment	New version
2016-12	SA#74	SP-160853	0010	-	Α	Clarification on the need to show VsDataContainer self-containing itself several times	13.1.0
2017-03	SA#75	SP-170139	0012	2	Α	Clarify notification triggered by VsDataContainer change	13.2.0
2017-03	SA#75	SP-170143	0015	1	В	Modify definitions of ME and MF to support virtualized network element	14.0.0
2017-03	SA#75	SP-170142	0016	3	В	Adding an attribute for ManagedFunction to support management of virtualized NE	14.0.0
2017-06	SA#76	SP-170510	0019	2	В	Add VNFInfo related attributes in IOC ManagedFunction	14.1.0
2018-01	SA#78	SP-170969	0021	-	F	Missing note in table of Attribute Properties	14.2.0
2018-03	SA#79	SP-180060	0022	-	В	Add new attribute peeParametersList to IOC ManagedFunction	15.0.0
2018-06	SA#80	SP-180421	0024	1	В	Remove references to ltf-N	15.1.0
2018-12	SA#82	SP-181156	0027	-	F	Add the missing NRM fragment supporting network performance management	15.2.0
2018-12	SA#82	SP-181042	0028	1	F	Replace MF with ManagedFunction	15.2.0
2018-12	SA#82	SP-181042	0029	1	F	Update NRM root IOCs to support slice priority	15.2.0
2019-06	SA#84	SP-190371	0031	2	В	Add IOCs for threshold monitoring control	16.0.0
2019-06	SA#84	SP-190373	0033	2	В	Update generic NRM Information Service to support Managed NF Service Object	16.0.0
2019-09	SA#85	SP-190744	0038	2	Α	Update class definition with inheritance information	16.1.0
2019-09	SA#85	SP-190744	0043	1	Α	Correct PMControl (Add report period attribute and disambiguate the delivery method attributes)	16.1.0
2019-09	SA#85	SP-190751	0044	-	Α	Correct NR definition to avoid misalignment with RAN2 and add NRM definition	16.1.0
2019-09	SA#85	SP-190744	0046	1	Α	Correct definitions of granularity period.	16.1.0
2019-09	SA#85					Correction in implementation of CR0043	16.1.1
2019-12	SA#86	SP-191158	0057	2	Α	Correct definition of network resource	16.2.0
2019-12	SA#86	SP-191173	0059	-	Α	Add measurementsList attribute into related IOCs	16.2.0
2019-12	SA#86	SP-191166	0062	2	В	Add heartbeat control NRM fragment	16.2.0
2019-12	SA#86	SP-191166	0063	2	В	Add notification subscription control fragment	16.2.0
2020-03	SA#87E	SP-200169	0066	-	В	Add configurable FM.	16.3.0
2020-03	SA#87E	SP-200163	0069	1	В	Add configurable KPI control NRM	16.3.0
2020-03	SA#87E	SP-200169	0071	1	F	Correct definition of HeartbeatControl and attribute NotificationType	16.3.0
2020-07	SA#88-e	SP-200489	0074	1	F	Add TOP_ as parent IOC	16.4.0
2020-07	SA#88-e	SP-200489	0075	1	F	Update concept of ME and MF	16.4.0
2020-07	SA#88-e	SP-200489	0076	-	F	Update the attribute priorityLabel for several IOCs	16.4.0
2020-07	SA#88-e	SP-200489	0077	-	F	Updated MF description with nested clarification	16.4.0
2020-07	SA#88-e	SP-200483	0078	1	В	Add trace control NRM fragment stage 2	16.4.0
2020-07	SA#88-e	SP-200484	0800	1	D	Fix inconsistent formatting	16.4.0
2020-07	SA#88-e	SP-200490	0083	1	F	Combine class diagrams of subscription and heartbeat NRM control fragments (stage 2)	16.4.0
2020-07	SA#88-e	SP-200490	0084	1	F	Update PM control fragment (stage 2)	16.4.0
2020-07	SA#88-e	SP-200490	0085	-	F	Clarify usage of the VsDataContainer (stage 2)	16.4.0
2020-07	SA#88-e	SP-200490	0086	1	F	Update FM control fragment (stage 2)	16.4.0

## History

Document history						
V16.4.0	August 2020	Publication				