# ETSI TS 129 018 V13.2.0 (2016-03)



Digital cellular telecommunications system (Phase 2+); Universal Mobile Telecommunications System (UMTS); General Packet Radio Service (GPRS); Serving GPRS Support Node (SGSN) - Visitors Location Register (VLR); Gs interface layer 3 specification (3GPP TS 29.018 version 13.2.0 Release 13)



Reference RTS/TSGC-0129018vd20

> Keywords GSM,UMTS

#### ETSI

#### 650 Route des Lucioles F-06921 Sophia Antipolis Cedex - FRANCE

Tel.: +33 4 92 94 42 00 Fax: +33 4 93 65 47 16

Siret N° 348 623 562 00017 - NAF 742 C Association à but non lucratif enregistrée à la Sous-Préfecture de Grasse (06) N° 7803/88

#### Important notice

The present document can be downloaded from: <u>http://www.etsi.org/standards-search</u>

The present document may be made available in electronic versions and/or in print. The content of any electronic and/or print versions of the present document shall not be modified without the prior written authorization of ETSI. In case of any existing or perceived difference in contents between such versions and/or in print, the only prevailing document is the print of the Portable Document Format (PDF) version kept on a specific network drive within ETSI Secretariat.

Users of the present document should be aware that the document may be subject to revision or change of status. Information on the current status of this and other ETSI documents is available at <u>http://portal.etsi.org/tb/status/status.asp</u>

If you find errors in the present document, please send your comment to one of the following services: <u>https://portal.etsi.org/People/CommiteeSupportStaff.aspx</u>

#### **Copyright Notification**

No part may be reproduced or utilized in any form or by any means, electronic or mechanical, including photocopying and microfilm except as authorized by written permission of ETSI. The content of the PDF version shall not be modified without the written authorization of ETSI.

The copyright and the foregoing restriction extend to reproduction in all media.

© European Telecommunications Standards Institute 2016. All rights reserved.

**DECT<sup>™</sup>**, **PLUGTESTS<sup>™</sup>**, **UMTS<sup>™</sup>** and the ETSI logo are Trade Marks of ETSI registered for the benefit of its Members. **3GPP<sup>™</sup>** and **LTE<sup>™</sup>** are Trade Marks of ETSI registered for the benefit of its Members and of the 3GPP Organizational Partners.

**GSM**® and the GSM logo are Trade Marks registered and owned by the GSM Association.

# Intellectual Property Rights

IPRs essential or potentially essential to the present document may have been declared to ETSI. The information pertaining to these essential IPRs, if any, is publicly available for **ETSI members and non-members**, and can be found in ETSI SR 000 314: "Intellectual Property Rights (IPRs); Essential, or potentially Essential, IPRs notified to ETSI in respect of ETSI standards", which is available from the ETSI Secretariat. Latest updates are available on the ETSI Web server (https://ipr.etsi.org/).

Pursuant to the ETSI IPR Policy, no investigation, including IPR searches, has been carried out by ETSI. No guarantee can be given as to the existence of other IPRs not referenced in ETSI SR 000 314 (or the updates on the ETSI Web server) which are, or may be, or may become, essential to the present document.

## Foreword

This Technical Specification (TS) has been produced by ETSI 3rd Generation Partnership Project (3GPP).

The present document may refer to technical specifications or reports using their 3GPP identities, UMTS identities or GSM identities. These should be interpreted as being references to the corresponding ETSI deliverables.

The cross reference between GSM, UMTS, 3GPP and ETSI identities can be found under <u>http://webapp.etsi.org/key/queryform.asp</u>.

# Modal verbs terminology

In the present document "shall", "shall not", "should", "should not", "may", "need not", "will", "will not", "can" and "cannot" are to be interpreted as described in clause 3.2 of the ETSI Drafting Rules (Verbal forms for the expression of provisions).

"must" and "must not" are NOT allowed in ETSI deliverables except when used in direct citation.

# Contents

Intelle	ectual Property Rights	2
Forew	vord	2
Moda	l verbs terminology	2
Forew	vord	7
Introd	luction	7
1	Scope	8
2	References	
2.1 2.2	Normative references Informative references	
3	Definitions, symbols and abbreviations	
4 4.1	Description of the association between a VLR and an SGSN	
4.1.1	States at the VLR	
4.2	Association at the SGSN	
4.2.1	MM context variables at the SGSN	
4.2.2	States at the SGSN	
4.2.3	State transitions in the SGSN without BSSAP+ signalling	
~		
5	Paging for non-GPRS services procedure	
5.1	General description	
5.2	Procedures in the VLR	
5.2.1	Paging Initiation	
5.2.2	Paging Response	
5.2.3	Paging Failure	
5.2.4	MS unreachable	
5.3	Procedures in the SGSN	15
6	Location Update for non-GPRS services procedure	16
6.1	General description	
6.2	Procedures in the SGSN	
6.2.1	Location Update Initiation	
6.2.1.1	1	
6.2.1.2		
6.2.2	Location Update Response	
6.2.3	Location Update Failure	
6.2.4	Abnormal cases	
6.3	Procedures in the VLR	
6.3.1	Location Update Response	
6.3.2	Location Update Failure	
6.3.3	TMSI reallocation procedure	
6.3.4	Abnormal cases	
7	Non-GPRS alert procedure	
7.1	General description.	
7.2	Procedures in the VLR	
7.2.1	Alert Initiation	
7.2.1	Alert Response	
7.2.3	Alert failure	
7.2.3	Alert Indication	
7.2.4	Abnormal cases	
7.2.5	Procedures in the SGSN	
7.3.1	Alert response	
7.3.2	Alert failure	

7.3.3	Alert indication	24
8	Explicit IMSI detach from GPRS services procedure	24
8.1	General description	
8.2	Procedures in the SGSN	
8.2.1	Explicit GPRS detach initiation	
8.2.2	Explicit GPRS detach Response	
8.2.3	Abnormal cases	
8.3	Procedures in the VLR	
9	Explicit IMSI detach from non-GPRS services procedure	
9.1	General description	
9.2	Procedures in the SGSN	
9.2.1 9.2.2	Explicit IMSI detach initiation	
9.2.2	Explicit IMSI detach Response	
9.3	Procedures in the VLR	
10	Implicit IMSI detach from non-GPRS services procedure	
10.1 10.2	General description Procedures in the SGSN	
10.2	Procedures in the VLR	
11	VLR failure procedure	
11.1	General description Procedures in the VLR	
11.2 11.2.1	VLR Reset Initiation	
11.2.1		
11.2.3		
11.3	Procedures in the SGSN	
11.3.1	VLR reset indication	
11.3.2	Void	
12	SGSN failure procedure	
12.1	General description	
12.2	Procedures in the SGSN	
12.2.1	SGSN Reset Initiation	
12.2.2	SGSN Reset Response	
12.2.5	Procedures in the VLR	
10		
13 13.1	HLR failure	
13.1	General description Procedures in the SGSN	
14	MS Information procedure	
14.1 14.2	General description Procedures in the VLR	
14.2	Procedures in the SGSN	
15	MM information procedure	
15.1	General description	
15.2 15.3	Procedures in the VLR Procedures in the SGSN	
16	Error Handling and Future Compatibility	
16.1	General	
16.2 16.3	Message too short Unknown or unforeseen message type	
16.4	Missing mandatory information element.	
16.5	IEs unknown or unforeseen in the message	
16.6	Out of sequence IEs	
16.7	Repeated IEs	
16.8	Syntactically incorrect mandatory IE.	
16.9	Syntactically incorrect optional IEs	

17.1.5       BSSAPGPRS-DETACH-ACK message       34         17.1.6       BSSAPGPRS-DETACH-INDICATION message       35         17.1.6.1       Cell global identity (A/Gb mode only)       35         17.1.6.2       Service area identification (lu mode only)       35         17.1.7       BSSAP-I-MSI-DETACH-ACK message       35         17.1.8       DSSAP-I-MSI-DETACH-ACK message       35         17.1.8       DSSAP-I-MSI-DETACH-ACK message       36         17.1.8       SSAP-I-MSI-DETACH-ACK message       36         17.1.8       SSAP-I-MSI-DETACH-ACK message       36         17.1.8       SSAP-INSI-DETACH-ACK message       36         17.1.8       SSAP-INSI-DETACH-ACK message       36         17.1.8       SSAP-INSI-DETACH-MCK message       36         17.1.8       SSAP-INCATION-UPDATE-REJECT message       37         17.1.10       MSSAP-IOCATION-UPDATE-REJECT message       37         17.1.10       Message definition       37         17.1.10       DCatoin area identifier       37         17.1.11       DISAP-IOCATION-UPDATE-REJECT message       37         17.1.11       New ell global identity       38         17.1.11       DISAP-IOCATION-UPDATE-REJECT message       37	16.10 16.11	Conditional IE errors IEs with semantically incorrect contents	
17.11       BSSAP-ALERT-ACK message       34         17.12       BSSAP-ALERT-REFECT message       34         17.13       BSSAP-ALERT-REPOUEST message       34         17.14       BSSAP-ALERT-REPOUEST message       34         17.15       BSSAP-ALERT-REPOUEST message       34         17.16       BSSAP-GRS-DETACH-HACK message       34         17.16       BSSAP-GRS-DETACH-HACK message       35         17.16.1       Cell global identity (A/Gb mode only)       35         17.16.2       Service area identification (un mode only)       35         17.17.1       BSSAP-I-MSI-DETACH-INDICATION message       36         17.18       BSSAP-I-MSI-DETACH-INDICATION message       36         17.18       BSSAP-I-MSI-DETACH-INDICATION message       36         17.19       BSSAP-I-MSI-DETACH-INDICATION message       36         17.10       Location information age       36         17.110       SSAP-I-LOCATION-UPDATE-REPOLET message       37         17.110       Disation identifier       37         17.110       Disation identifier       37         17.110       Disation identifier       37         17.111       Old identifier       38         17.1112       Disation identifier			
17.12       BSSAP+-ALERT-REDUEST message       34         17.13       BSSAP+-ALERT-REQUEST message       34         17.14       BSSAP+-ALERT-REQUEST message       34         17.15       BSSAP+-GPRS-DETACH-ACK message       34         17.16       BSSAP+-GPRS-DETACH-INDICATION message       35         17.16.1       Cell global identity (A/Gh mode only)       35         17.17       BSSAP+-MSI-DETACH-INDICATION message       35         17.18       SSAP+-MSI-DETACH-ACK message       35         17.18       BSSAP+-INSI-DETACH-ACK message       35         17.18       BSSAP+-INSI-DETACH-INDICATION message       36         17.18       DESCH-INSI-DETACH-INDICATION message       36         17.18       DSSAP+-LOCATION-UPDATE-ACCEPT message       36         17.19       MSSAP+-LOCATION-UPDATE-REJECT message       37         17.10.1       Message definition       37         17.10.2       Location are identification       37         17.11.10       Didouction cals identification       38         17.11.11       BSSAP+-LOCATION-UPDATE-REQUEST message       37         17.11.10       Location are identification       38         17.11.10       Location are identification       38			
17.1.2.1       Gs Cause       34         17.1.3       BSSAP+-ALERT-REQUEST message       34         17.1.4       BSSAP+-ADWNLINK-TUNNEL-REQUEST message       34         17.1.5       BSSAP+-GPRS-DETACH-ACK message       34         17.1.6       BSSAP+-GPRS-DETACH-INDICATION message       35         17.1.6.1       Cell global identity (A/Gb mode only)       35         17.1.6.2       Service area identification (lu mode only)       35         17.1.7       BSSAP+-IMSI-DETACH-INDICATION message       36         17.1.8       BSSAP+-IMSI-DETACH-INDICATION message       36         17.1.8       Devation information age       36         17.1.8       Devation information age       36         17.1.9       BSSAP-LOCATION-UPDATE-REJECT message       37         17.1.10       Message definition       37         17.1.10       BSSAP-LOCATION-UPDATE-REJECT message       37         17.1.11       Old cation area identifier       37         17.1.10       Message definition       37         17.1.11       Old cation area identification       38         17.1.11       Old cation area identification       38         17.1.11       New TMSI, or IMSI       38         17.1.11       N	17.1.2		
17.14       BSSAP-DOWNLINK-TUNNEL-REQUEST message       34         17.15       BSSAP-GRS.DETACH-ACK message       35         17.16.1       Cell global identity (A/Gb mode only)       35         17.16.2       Service area identification (lu mode only)       35         17.16.3       Service area identification (lu mode only)       35         17.16.4       ISSAP-IMSI-DETACH-INDICATION message       35         17.17       BSSAP-IMSI-DETACH-INDICATION message       36         17.18.1       Cell global identity (A/Gb mode only)       36         17.18.2       Location information age       36         17.18.3       Service area identification (lu mode only)       36         17.19       BSSAP-LOCATION-UPDATE-ACCEPT message       37         17.101       Message definition       37         17.102       Location area identifier       37         17.101       BSSAP-LOCATION-UPDATE-REQUEST message       37         17.111       Old cotation area identifier       37         17.111       Old cotation area identifier       37         17.111.1       New Artion Artion-UPDATE-REQUEST message       38         17.111.1       Old cotation area identification       38         17.111.1       Molestation classmark	17.1.2.		
17.14       BSSAP-DOWNLINK-TUNNEL-REQUEST message       34         17.15       BSSAP-GRS.DETACH-ACK message       35         17.16.1       Cell global identity (A/Gb mode only)       35         17.16.2       Service area identification (lu mode only)       35         17.16.3       Service area identification (lu mode only)       35         17.16.4       ISSAP-IMSI-DETACH-INDICATION message       35         17.17       BSSAP-IMSI-DETACH-INDICATION message       36         17.18.1       Cell global identity (A/Gb mode only)       36         17.18.2       Location information age       36         17.18.3       Service area identification (lu mode only)       36         17.19       BSSAP-LOCATION-UPDATE-ACCEPT message       37         17.101       Message definition       37         17.102       Location area identifier       37         17.101       BSSAP-LOCATION-UPDATE-REQUEST message       37         17.111       Old cotation area identifier       37         17.111       Old cotation area identifier       37         17.111.1       New Artion Artion-UPDATE-REQUEST message       38         17.111.1       Old cotation area identification       38         17.111.1       Molestation classmark	17.1.3	BSSAP+-ALERT-REQUEST message	
17.1.6       BSSAP-GPRS-DETACH-INDICATION message       .55         17.1.6.1       Cell global identity (A/Cb mode only)       .35         17.1.6.2       Service area identification (lu mode only)       .35         17.1.7       BSSAP-IMSI-DETACH-INDICATION message       .35         17.1.8       BSSAP-IMSI-DETACH-INDICATION message       .35         17.1.8.1       Cell global identity (A/Cb mode only)       .36         17.1.8.2       Location information age       .36         17.1.8.3       Service area identification (lu mode only)       .36         17.1.9       BSSAP-I-LOCATION-UPDATE-REPET message       .36         17.1.10       Message definition       .37         17.1.10       Message definition       .37         17.1.10       Message definition       .37         17.1.11       Message definition       .37         17.1.11       Nessage ACTION-UPDATE-REPUEST message       .37         17.1.11       Nessage ACTION-UPDATE-REQUEST message       .38         17.1.11       Nessage ACTION-UPDATE-REQUEST message       .38         17.1.11       Nessage ACTION-UPDATE-REQUEST message       .38         17.1.12       Nessage ACTION-UPDATE-REQUEST message       .38         17.1.14       Mobile station classm	17.1.4		
17.16.1       Cell global identity (A/Gb mode only)	17.1.5	BSSAP+-GPRS-DETACH-ACK message	
17.1.6.2       Service area identification (lu mode only)	17.1.6	BSSAP+-GPRS-DETACH-INDICATION message	
17.1.7       BSSAP+-IMSI-DETACH-ACK message       35         17.1.8       BSSAP+-IMSI-DETACH-INDICATION message       35         17.1.8.1       Cell global identity (A/Gb mode only)       36         17.1.8.2       Location information age       36         17.1.8.3       Service are identification (1u mode only)       36         17.1.9       BSSAP+-LOCATION-UPDATE-REJECT message       36         17.1.9       DSSAP+-LOCATION-UPDATE-REJECT message       37         17.1.10.1       Message definition       37         17.1.10.2       Location are ai dentifier       37         17.1.11       Old location area identifier       37         17.1.11.1       Old location area identifier       37         17.1.11.2       New cell global identity       38         17.1.11.3       TMSI status       38         17.1.11.4       Mobile station classmark       38         17.1.11.5       New service area identification       38         17.1.11.8       Sclected CN operator       38         17.1.12       New INSILE-STATUS message       39         17.1.13       DSSAP+MOLATION-REQUEST       38         17.1.14       Sclected CN operator       38         17.1.15       DSSAP+MS-INFOR	17.1.6.		
17.1.8       BSSAP+IMSI-DETACH-INDICATION message       35         17.1.8.1       Cell global identity (A/Gb mode only)       36         17.1.8.2       Location information age       36         17.1.8.3       Service area identification (lu mode only)       36         17.1.9       BSSAP+LOCATION-UPDATE-ACCEPT message       36         17.1.10       Message definition       37         17.1.10.1       Message definition       37         17.1.10.2       Location area identifier       37         17.1.10.1       Message definition       37         17.1.10.2       Location area identifier       37         17.1.11       Message definition       37         17.1.11.1       New cell global identity       38         17.1.11.2       New cell global identity       38         17.1.11.4       Mobile status       38         17.1.12       New cell global identity container       38         17.1.12       New cell global identity container       38         17.1.12       New cell global identity container       38         17.1.12       Min information       39         17.1.13       SSAP+MOBILE-STATUS message       39         17.1.14       BSSAP+MS-CITVITY-INDICATION messag	17.1.6.	.2 Service area identification (Iu mode only)	
17.18.1       Cell global identity (A/Gb mode only).       36         17.18.3       Service area identification (lu mode only).       36         17.18.3       Service area identification (lu mode only).       36         17.19       BSSAP+LOCATION-UPDATE-ACCEPT message.       36         17.19.1       New TMSI, or IMSI.       36         17.10.0       BSSAP+LOCATION-UPDATE-REJECT message.       37         17.11.0       BSSAP+LOCATION-UPDATE-REQUEST message.       37         17.11.10       Old Ocation area identifier.       37         17.11.1       Old Ocation area identifier.       37         17.11.1       New cell global identity.       38         17.11.1       New service area identification.       38         17.11.1       New service area identification.       38         17.11.1       New service area identification.       38         17.11.1       Mobile station classmark.       38         17.11.1       Selected CN operator       38         17.11.1       Mu information.       39         17.11.2       MM information.       39         17.11.3       BSSAP+MSILE-STATUS message.       39         17.11.4       BSSAP+MSILE-STATUS message.       39         17.11.4	17.1.7		
17.1.8.2       Location information age       36         17.1.8.3       Service area identification (lu mode only)       36         17.1.9       BSSAP+-LOCATION-UPDATE-ACCEPT message       36         17.1.9       New TMSI, or IMSI.       36         17.1.10       BSSAP+-LOCATION-UPDATE-REJECT message       37         17.1.10.1       Message definition       37         17.1.10.2       Location area identifier       37         17.1.11       BSSAP+-LOCATION-UPDATE-REQUEST message       37         17.1.11.1       BSSAP+-LOCATION-UPDATE-REQUEST message       37         17.1.11.1       BSSAP+-LOCATION-UPDATE-REQUEST message       38         17.1.11.1       Diducation area identifier       37         17.1.11.1       Diducation area identification       38         17.1.11.3       New service area identification       38         17.1.12       BSSAP+MES       38         17.1.13       New service area identification       38         17.1.14       IMEISV.       38         17.1.15       IMSAP+-MORMATION-REQUEST       38         17.1.14       BSSAP+-MOBILE-STATUS message       39         17.1.15       IMSAP+-MS-ACTIVITY-INDICATION message       39         17.1.14       <	17.1.8		
17.18.3       Service area identification (lu mode only)	17.1.8.		
17.19       BSSAP+-LOCATION-UPDATE-ACCEPT message       36         17.19.1       New TMSI, or IMSI.       36         17.10       BSSAP+-LOCATION-UPDATE-REJECT message       37         17.10.10       BSSAP+-LOCATION-UPDATE-REJECT message       37         17.110.2       Location area identifier       37         17.11.1       BSSAP+-LOCATION-UPDATE-REQUEST message       37         17.11.1       Did location area identifier       37         17.11.1       Old location area identifier       37         17.11.1       Did location area identifier       38         17.11.1       TMSI status       38         17.11.1       TMSI status       38         17.11.1       TMSI based NRI container       38         17.11.1       TMEISV       38         17.11.1       TMEISV       38         17.11.2       BSSAP+-MOBILE-STATUS message       39         17.11.3       BSSAP+-MOBILE-STATUS message       39         17.11.4       BSSAP+-MOBILE-STATUS message       39         17.11.4       Selected CN operator       39         17.11.4       Selected CN operator       39         17.11.5       MM information       39         17.11.4       Ses	17.1.8.		
17.19.1       New TMSI, or IMSI.       36         17.1.10.1       BSSAP+-LOCATION-UPDATE-REJECT message       37         17.1.10.2       Location area identifier       37         17.1.10.1       BSSAP+-LOCATION-UPDATE-REQUEST message       37         17.1.11       BSSAP+-LOCATION-UPDATE-REQUEST message       37         17.1.11.1       BSSAP+-LOCATION-UPDATE-REQUEST message       37         17.1.11.2       New cell global identify       38         17.1.11.3       TMSI status.       38         17.1.11.4       Mobile station classmark.       38         17.1.11.5       New service area identification       38         17.1.12.1       MW service area identification       38         17.1.12.1       MM bile station classmark.       38         17.1.12.1       MM information       38         17.1.12       BSSAP+-MM-INFORMATION-REQUEST       38         17.1.13       BSSAP+-MMOBILE-STATUS message       39         17.1.14       Cell global identity (AGb mode only)       39         17.1.14       Service area identification (lu mode only)       39         17.1.15       BSSAP+-MS-INFORMATION-REQUEST message       39         17.1.14       Service area identification (lu mode only)       39 <td></td> <td></td> <td></td>			
17.1.10       BSSAP+-LOCATION-UPDATE-REJECT message       .37         17.1.10.1       Message definition       .37         17.1.10.2       Location area identifier       .37         17.1.11       BSSAP+-LOCATION-UPDATE-REQUEST message       .37         17.1.11       BSSAP+-LOCATION-UPDATE-REQUEST message       .37         17.1.11.2       New cell global identity       .38         17.1.11.3       TMSI status       .38         17.1.11.4       Mobile station classmark       .38         17.1.11.5       New service area identification       .38         17.1.11.6       IMEISV       .38         17.1.11.7       TMSI based NRI container       .38         17.1.12       BSSAP+MM-INFORMATION-REQUEST       .38         17.1.12       MM information       .39         17.1.13       IMSI       .39         17.1.14       BSSAP+-MS-ACTIVITY-INDICATION message       .39         17.1.15       BSSAP+-MS-INFORMATION-REQUEST message       .39         17.1.14       BSSAP+MS-INFORMATION-REQUEST message       .39         17.1.15       BSSAP+MS-INFORMATION-REQUEST message       .39         17.1.16       BSSAP+MS-INFORMATION-REQUEST message       .39         17.1.16       BSSAP+MS-I	17.1.9	•	
17.1.10.1       Message definition	17.1.9.		
17.1.10.2       Location area identifier	17.1.10	e	
17.1.11       BSSAP+-LOCATION-UPDATE-REQUEST message       37         17.1.11.1       Old location area identifier       37         17.1.11.2       New cell global identity       38         17.1.11.3       TMSI status       38         17.1.11.4       Mobile station classmark       38         17.1.11.5       New service area identification       38         17.1.11.6       IMEISV       38         17.1.11.7       TMSI based NRI container       38         17.1.12       BSSAP+-MM-INFORMATION-REQUEST       38         17.1.12       BSSAP+-MOBILE-STATUS message       39         17.1.13       BSSAP+-MOBILE-STATUS message       39         17.1.14       BSSAP+-MOBILE-STATUS message       39         17.1.13       IMSI	17.1.10		
17.1.11.1       Old location area identifier.	17.1.10		
17.1.11.2       New cell global identity       38         17.1.11.3       TMSI status       38         17.1.11.4       Mobile station classmark.       38         17.1.11.5       New service area identification       38         17.1.11.6       IMEISV.       38         17.1.11.7       TMSI based NRI container       38         17.1.11.7       TMSI based NRI container       38         17.1.12       BSSAP+-MM-INFORMATION-REQUEST       38         17.1.12       MSAP+-MM-INFORMATION-REQUEST       38         17.1.13       BSSAP+-MOBILE-STATUS message       39         17.1.14       BSSAP+-MS-ACTIVITY-INDICATION message       39         17.1.14       BSSAP+-MS-ACTIVITY-INDICATION message       39         17.1.14       BSSAP+-MS-INFORMATION-REQUEST message       39         17.1.15       BSSAP+-MS-INFORMATION-REQUEST message       40         17.1.16       IMESV       40         17.1.16.1       IMEI       40         17.1.16.2       IMIESV       40         17.1.16.3       Cell global identity (A/Gb mode only)       40         17.1.16.4       Location information age       40         17.1.16.5       Mobile station state       41		1 BSSAP+-LOCATION-UPDATE-REQUEST message	
17.1.11.3       TMSI status       38         17.1.11.4       Mobile station classmark.       38         17.1.11.5       New service area identification.       38         17.1.11.6       IMEISV.       38         17.1.11.7       TMSI based NRI container       38         17.1.11.8       Selected CN operator       38         17.1.12       BSSAP+-MM-INFORMATION-REQUEST       38         17.1.12.1       MM information       39         17.1.13       BSSAP+-MOBILE-STATUS message       39         17.1.13.1       IMSI       39         17.1.14       BSSAP+-MS-ACTIVITY-INDICATION message       39         17.1.14       BSSAP+-MS-INFORMATION-REQUEST message       39         17.1.14       BSSAP+-MS-INFORMATION-REQUEST message       39         17.1.15       BSSAP+-MS-INFORMATION-REQUEST message       40         17.1.16       BSSAP+-MS-INFORMATION-REQUEST message       40         17.1.16.1       IMEL       40         17.1.16.2       IMEESV       40         17.1.16.3       Cell global identity (A/Gb mode only)       40         17.1.16.4       Location information age       40         17.1.16.5       Mobile station state       41 <td< td=""><td></td><td></td><td></td></td<>			
17.1.11.4       Mobile station classmark.       38         17.1.11.5       New service area identification       38         17.1.11.6       IMEISV       38         17.1.11.8       Selected CN operator       38         17.1.11.8       Selected CN operator       38         17.1.12       BSSAP+-MM-INFORMATION-REQUEST       38         17.1.12       BSSAP+-MM-INFORMATION-REQUEST       39         17.1.13       BSSAP+-MOBILE-STATUS message       39         17.1.14       BSSAP+-MOBILE-STATUS message       39         17.1.14       BSSAP+-MOBILE-STATUS message       39         17.1.14       BSSAP+-MOBILE-STATUS message       39         17.1.14       BSSAP+-MS-ACTIVITY-INDICATION message       39         17.1.14       BSSAP+-MS-ACTIVITY-INDICATION message       39         17.1.14       BSSAP+-MS-INFORMATION-REQUEST message       39         17.1.15       BSSAP+-MS-INFORMATION-REQUEST message       39         17.1.16       BSSAP+-MS-INFORMATION-REQUEST message       40         17.1.16.1       IMEIESV       40         17.1.16.2       IMIESV       40         17.1.16.3       Cell global identity (A/Gb mode only)       40         17.1.16.4       Location information ag			
17.1.11.5       New service area identification       38         17.1.11.6       IMEISV       38         17.1.11.7       TMSI based NRI container       38         17.1.11.8       Selected CN operator       38         17.1.12       BSSAP+-MMINFORMATION-REQUEST       38         17.1.12       BSSAP+-MOBILE-STATUS message       39         17.1.13       BSSAP+-MOBILE-STATUS message       39         17.1.14       BSSAP+-MS-ACTIVITY-INDICATION message       39         17.1.14       BSSAP+-MS-ACTIVITY-INDICATION message       39         17.1.14       Cell global identity (A/Gb mode only)       39         17.1.15       BSSAP+-MS-INFORMATION-REQUEST message       39         17.1.16       BSSAP+-MS-INFORMATION-REQUEST message       40         17.1.16       IMEISV       40         17.1.16.1       IMEI       40         17.1.16.1       IMEI       40         17.1.16.2       IMIESV       40         17.1.16.3       Cell global identity (A/Gb mode only)       40         17.1.16.4       Location information age       40         17.1.16.5       Mobile station state       41         17.1.16.6       TMSI       41         17.1.16.7			
17.1.11.6       IMEISV			
17.1.11.7       TMSI based NRI container       38         17.1.12       BSSAP+-MM-INFORMATION-REQUEST       38         17.1.12       MM information       39         17.1.13       BSSAP+-MOBILE-STATUS message       39         17.1.14       BSSAP+-MS-ACTIVITY-INDICATION message       39         17.1.14       BSSAP+-MS-ACTIVITY-INDICATION message       39         17.1.14       BSSAP+-MS-ACTIVITY-INDICATION message       39         17.1.14       DSSAP+-MS-INFORMATION-REQUEST message       39         17.1.15       BSSAP+-MS-INFORMATION-REQUEST message       39         17.1.16       BSSAP+-MS-INFORMATION-REQUEST message       40         17.1.16       BSSAP+-MS-INFORMATION-REQUEST message       40         17.1.16       BSSAP+-MS-INFORMATION-RESPONSE message       40         17.1.16.1       IMEL       40         17.1.16.2       IMIESV       40         17.1.16.3       Cell global identity (A/Gb mode only)       40         17.1.16.4       Location information age       40         17.1.16.5       Mobile station state       41         17.1.16.7       Service area identification (Iu mode only)       41         17.1.16.7       Service area identification (Iu mode only)       41 <tr< td=""><td></td><td></td><td></td></tr<>			
17.1.11.8       Selected CN operator       38         17.1.12       BSSAP+-MM-INFORMATION-REQUEST       38         17.1.13       BSSAP+-MOBILE-STATUS message       39         17.1.13       BSSAP+-MOBILE-STATUS message       39         17.1.13       IMSI       39         17.1.14       BSSAP+-MS-ACTIVITY-INDICATION message       39         17.1.14.1       Cell global identity (A/Gb mode only)       39         17.1.14.2       Service area identification (Iu mode only)       39         17.1.15       BSSAP+-MS-INFORMATION-REQUEST message       39         17.1.16       BSSAP+-MS-INFORMATION-REQUEST message       40         17.1.16.1       IMEESV       40         17.1.16.2       IMEESV       40         17.1.16.3       Cell global identity (A/Gb mode only)       40         17.1.16.4       Location information age       40         17.1.16.5       Mobile station state       41         17.1.16.6       TMSI       41         17.1.16.7       Service area identification (Iu mode only)       41         17.1.16.6       TMSI       41         17.1.16.7       Service area identification (Iu mode only)       41         17.1.17.1       BSSAP+-MS-UNREACHABLE message			
17.1.12       BSSAP+-MM-INFORMATION-REQUEST       38         17.1.12.1       MM information       39         17.1.13       BSSAP+-MOBILE-STATUS message       39         17.1.13       IMSI       39         17.1.14       DSSAP+-MS-ACTIVITY-INDICATION message       39         17.1.14       DSSAP+-MS-ACTIVITY-INDICATION message       39         17.1.14.1       Cell global identity (A/Gb mode only)       39         17.1.14.2       Service area identification (Iu mode only)       39         17.1.14.2       Service area identification (Iu mode only)       39         17.1.15       BSSAP+-MS-INFORMATION-REQUEST message       39         17.1.16       BSSAP+-MS-INFORMATION-REQUEST message       40         17.1.16.1       IMEL       40         17.1.16.2       IMIESV       40         17.1.16.3       Cell global identity (A/Gb mode only)       40         17.1.16.4       Location information age       40         17.1.16.5       Mobile station state       41         17.1.16.6       TMSI       41         17.1.16.7       Service area identification (Iu mode only)       41         17.1.16.8       TMSI       41         17.1.17.1       Gs Cause       41     <			
17.1.12.1       MM information       39         17.1.13       BSSAP+-MOBILE-STATUS message       39         17.1.13       IMSI       39         17.1.14       BSSAP+-MS-ACTIVITY-INDICATION message.       39         17.1.14       BSSAP+-MS-ACTIVITY-INDICATION message.       39         17.1.14.1       Cell global identity (A/Gb mode only)       39         17.1.14.2       Service area identification (lu mode only)       39         17.1.15       BSSAP+-MS-INFORMATION-REQUEST message       39         17.1.16       BSSAP+-MS-INFORMATION-RESPONSE message       40         17.1.16.1       IMEI       40         17.1.16.2       IMIESV       40         17.1.16.3       Cell global identity (A/Gb mode only)       40         17.1.16.4       Location information age       40         17.1.16.5       Mobile station state       41         17.1.16.5       Mobile station state       41         17.1.16.6       TMSI       41         17.1.16.7       Service area identification (lu mode only)       41         17.1.16       TMSI       41         17.1.16       TMSI       41         17.1.17       BSSAP+-MS-UNREACHABLE message       41         17.			
17.1.13       BSSAP+-MOBILE-STATUS message       39         17.1.13.1       IMSI       39         17.1.13.1       IMSI       39         17.1.14       BSSAP+-MS-ACTIVITY-INDICATION message       39         17.1.14.1       Cell global identity (A/Gb mode only)       39         17.1.14.2       Service area identification (Iu mode only)       39         17.1.15       BSSAP+-MS-INFORMATION-REQUEST message       39         17.1.16       BSSAP+-MS-INFORMATION-RESPONSE message       40         17.1.16.1       IMEI       40         17.1.16.2       IMIESV       40         17.1.16.3       Cell global identity (A/Gb mode only).       40         17.1.16.4       Location information age       40         17.1.16.5       Mobile station state       41         17.1.16.6       TMSI       41         17.1.16.7       Service area identification (Iu mode only)       41         17.1.16.8       Mobile station state       41         17.1.17.1       BSSAP+-MS-UNREACHABLE message       41         17.1.17.1       Gs Cause       41         17.1.18       BSSAP+-PAGING-REICT message       41         17.1.19       BSSAP+-PAGING-REQUEST message       41			
17.1.13.1       IMSI			
17.1.14       BSSAP+-MS-ACTIVITY-INDICATION message		6	
17.1.14.1       Cell global identity (A/Gb mode only)			
17.1.14.2       Service area identification (Iu mode only)			
17.1.15       BSSAP+-MS-INFORMATION-REQUEST message       39         17.1.16       BSSAP+-MS-INFORMATION-RESPONSE message       40         17.1.16.1       IMEI       40         17.1.16.2       IMIESV       40         17.1.16.3       Cell global identity (A/Gb mode only)       40         17.1.16.4       Location information age       40         17.1.16.5       Mobile station state       41         17.1.16.6       TMSI       41         17.1.16.7       Service area identification (lu mode only)       41         17.1.16.7       Service area identification (lu mode only)       41         17.1.17       BSSAP+-MS-UNREACHABLE message       41         17.1.17       BSSAP+-PAGING-REJECT message       41         17.1.18       BSSAP+-PAGING-REJECT message       41         17.1.19       TMSI       42         17.1.19       TMSI       42         17.1.19.1       TMSI       42         17.1.19.2       Location area identifier       42         17.1.19.3       Channel needed       42         17.1.19.4       eMLPP priority       42         17.1.19.5       Global CN-Id.       42         17.1.20       BSSAP+-RESET-ACK message			
17.1.16       BSSAP+-MS-INFORMATION-RESPONSE message       40         17.1.16.1       IMEI       40         17.1.16.2       IMIESV       40         17.1.16.3       Cell global identity (A/Gb mode only)       40         17.1.16.4       Location information age       40         17.1.16.5       Mobile station state       41         17.1.16.6       TMSI       41         17.1.16.7       Service area identification (Iu mode only)       41         17.1.17       BSSAP+-MS-UNREACHABLE message       41         17.1.17       BSSAP+-PAGING-REJECT message       41         17.1.19       BSSAP+-PAGING-REJECT message       41         17.1.19       BSSAP+-PAGING-REQUEST message       41         17.1.19       TMSI       42         17.1.19       Channel needed       42         17.1.19.4       eMLPP priority       42         17.1.19.5       Global CN-Id       42         17.1.20       BSSAP+-RESET-ACK message       42         17.1.20.2       VLR number       43			
17.1.16.1       IMEI			
17.1.16.2       IMIESV       40         17.1.16.3       Cell global identity (A/Gb mode only)       40         17.1.16.4       Location information age       40         17.1.16.5       Mobile station state       41         17.1.16.6       TMSI       41         17.1.16.7       Service area identification (Iu mode only)       41         17.1.16       TMSI       41         17.1.17       BSSAP+-MS-UNREACHABLE message       41         17.1.17       Gs Cause       41         17.1.18       BSSAP+-PAGING-REJECT message       41         17.1.19       BSSAP+-PAGING-REQUEST message       41         17.1.19.1       TMSI       42         17.1.19.2       Location area identifier       42         17.1.19.3       Channel needed       42         17.1.19.4       eMLPP priority       42         17.1.20       BSSAP+-RESET-ACK message       42         17.1.20       SGSN number       43         17.1.20.2       VLR number       43		e e	
17.1.16.3       Cell global identity (A/Gb mode only)			
17.1.16.4       Location information age       40         17.1.16.5       Mobile station state       41         17.1.16.5       TMSI       41         17.1.16.6       TMSI       41         17.1.16.7       Service area identification (Iu mode only)       41         17.1.17       BSSAP+-MS-UNREACHABLE message       41         17.1.17       Gs Cause       41         17.1.18       BSSAP+-PAGING-REJECT message       41         17.1.19       BSSAP+-PAGING-REQUEST message       41         17.1.19.1       TMSI       42         17.1.19.2       Location area identifier       42         17.1.19.3       Channel needed       42         17.1.19.4       eMLPP priority       42         17.1.20       BSSAP+-RESET-ACK message       42         17.1.20.1       SGSN number       43         17.1.20.2       VLR number       43			
17.1.16.5       Mobile station state       41         17.1.16.6       TMSI       41         17.1.16.7       Service area identification (Iu mode only)       41         17.1.17       BSSAP+-MS-UNREACHABLE message       41         17.1.17       BSSAP+-PAGING-REJECT message       41         17.1.18       BSSAP+-PAGING-REJECT message       41         17.1.19       BSSAP+-PAGING-REQUEST message       41         17.1.19.1       TMSI       42         17.1.19.2       Location area identifier       42         17.1.19.3       Channel needed       42         17.1.19.4       eMLPP priority       42         17.1.20       BSSAP+-RESET-ACK message       42         17.1.20.1       SGSN number       43         17.1.20.2       VLR number       43			
17.1.16.6       TMSI.       41         17.1.16.7       Service area identification (Iu mode only)       41         17.1.17       BSSAP+-MS-UNREACHABLE message       41         17.1.17       Gs Cause       41         17.1.18       BSSAP+-PAGING-REJECT message       41         17.1.19       BSSAP+-PAGING-REJECT message       41         17.1.19       BSSAP+-PAGING-REQUEST message       41         17.1.19.1       TMSI       42         17.1.19.2       Location area identifier       42         17.1.19.3       Channel needed       42         17.1.19.4       eMLPP priority       42         17.1.20       BSSAP+-RESET-ACK message       42         17.1.20.1       SGSN number       43         17.1.20.2       VLR number       43			
17.1.16.7       Service area identification (Iu mode only)       41         17.1.17       BSSAP+-MS-UNREACHABLE message       41         17.1.17       Gs Cause       41         17.1.18       BSSAP+-PAGING-REJECT message       41         17.1.19       BSSAP+-PAGING-REQUEST message       41         17.1.19.1       TMSI       42         17.1.19.2       Location area identifier       42         17.1.19.3       Channel needed       42         17.1.19.4       eMLPP priority       42         17.1.20       BSSAP+-RESET-ACK message       42         17.1.20.1       SGSN number       43         17.1.20.2       VLR number       43			
17.1.17       BSSAP+-MS-UNREACHABLE message       41         17.1.17.1       Gs Cause       41         17.1.18       BSSAP+-PAGING-REJECT message       41         17.1.19       BSSAP+-PAGING-REQUEST message       41         17.1.19.1       TMSI       42         17.1.19.2       Location area identifier       42         17.1.19.3       Channel needed       42         17.1.19.4       eMLPP priority       42         17.1.20       BSSAP+-RESET-ACK message       42         17.1.20.1       SGSN number       43         17.1.20.2       VLR number       43			
17.1.17.1       Gs Cause       .41         17.1.18       BSSAP+-PAGING-REJECT message       .41         17.1.19       BSSAP+-PAGING-REQUEST message       .41         17.1.19.1       TMSI       .42         17.1.19.2       Location area identifier       .42         17.1.19.3       Channel needed       .42         17.1.19.4       eMLPP priority       .42         17.1.19.5       Global CN-Id.       .42         17.1.20       BSSAP+-RESET-ACK message       .42         17.1.20.1       SGSN number       .43         17.1.20.2       VLR number       .43		•	
17.1.18       BSSAP+-PAGING-REJECT message		•	
17.1.19       BSSAP+-PAGING-REQUEST message       41         17.1.19.1       TMSI       42         17.1.19.2       Location area identifier       42         17.1.19.3       Channel needed       42         17.1.19.4       eMLPP priority       42         17.1.19.5       Global CN-Id       42         17.1.20       BSSAP+-RESET-ACK message       42         17.1.20.1       SGSN number       43         17.1.20.2       VLR number       43			
17.1.19.1       TMSI			
17.1.19.2       Location area identifier			
17.1.19.3       Channel needed       .42         17.1.19.4       eMLPP priority       .42         17.1.19.5       Global CN-Id       .42         17.1.20       BSSAP+-RESET-ACK message       .42         17.1.20.1       SGSN number       .43         17.1.20.2       VLR number       .43			
17.1.19.4       eMLPP priority       42         17.1.19.5       Global CN-Id       42         17.1.20       BSSAP+-RESET-ACK message       42         17.1.20.1       SGSN number       43         17.1.20.2       VLR number       43			
17.1.19.5       Global CN-Id.       .42         17.1.20       BSSAP+-RESET-ACK message       .42         17.1.20.1       SGSN number       .43         17.1.20.2       VLR number       .43			
17.1.20       BSSAP+-RESET-ACK message       .42         17.1.20.1       SGSN number       .43         17.1.20.2       VLR number       .43		1 2	
17.1.20.1       SGSN number			
17.1.20.2 VLR number			
	17.1.2		

17.1.21.	SGSN number	43
17.1.21.2		
17.1.22	BSSAP+-TMSI-REALLOCATION-COMPLETE message	
17.1.22.1		
17.1.22.2		44
17.1.23	BSSAP+-UPLINK-TUNNEL-REQUEST message	
18 N	lessage format and information element coding	45
18.1	Overview	
18.2	Message type	
18.3	Information Element Identifiers	
18.3a	Length indicator	
18.4	Information elements	
18.4.1	Cell global identity	
18.4.2	Channel needed	
18.4.3	Downlink Tunnel Payload Control and Info	
18.4.4	eMLPP Priority	
18.4.5	Erroneous message	
18.4.6	GPRS location update type	
18.4.7	Gs cause	
18.4.8	IMEI	
18.4.9	IMEISV	
18.4.10	IMSI	
18.4.11	IMSI detach from GPRS service type	
18.4.12	IMSI detach from non-GPRS service type	
18.4.13	Information requested	
18.4.14	Location area identifier	
18.4.15	Location information age	
18.4.16	MM information	
18.4.17	Mobile identity	53
18.4.18	Mobile station classmark 1	53
18.4.19	Mobile station state	54
18.4.20	PTMSI	54
18.4.21	Reject cause	55
18.4.21b	Service Area Identification	55
18.4.22	SGSN number	55
18.4.23	TMSI	
18.4.24	TMSI status	
18.4.25	Uplink Tunnel Payload Control and Info	
18.4.26	VLR number	
18.4.27	Global CN-Id	
18.4.28	TMSI based NRI container	
18.4.29	Selected CN operator	
19 L	ist of system variables	
19.1	Timers	
19.2	Retry counters	
20 P	rocedures for Tunnelling Non-GSM Signalling	60
20.1	Procedures in the non-GSM MSC/VLR	
20.1	Procedures in the SGSN	
Annex	A (informative): Change history	62
History		

## Foreword

This Technical Specification (TS) has been produced by the 3<sup>rd</sup> Generation Partnership Project (3GPP).

The present document specifies procedures used between the Serving GPRS Support Node (SGSN) and the Visitors Location Register (VLR) for co-ordination between GSM circuit switched services and GSM packet data services within the 3GPP system.

The contents of the present document are subject to continuing work within the TSG and may change following formal TSG approval. Should the TSG modify the contents of the present document, it will be re-released by the TSG with an identifying change of release date and an increase in version number as follows:

Version x.y.z

where:

- x the first digit:
  - 1 presented to TSG for information;
  - 2 presented to TSG for approval;
  - 3 or greater indicates TSG approved document under change control.
- y the second digit is incremented for all changes of substance, i.e. technical enhancements, corrections, updates, etc.
- z the third digit is incremented when editorial only changes have been incorporated in the document.

## Introduction

The present document specifies or references the procedures to provide co-ordination between the GSM circuit switched services controlled at the Visitors Location Register (VLR) and the GSM packet switched services controlled at the Serving GPRS Support Node (SGSN). The procedures specified in the present document are intended to optimise the use of the resources when an MS supports both GSM circuit switched services and GSM packet switched services.

## 1 Scope

The present document specifies or references procedures used on the Serving GPRS Support Node (SGSN) to Visitors Location Register (VLR) interface for interoperability between GSM circuit switched services and GSM packet data services.

The present document specifies the layer 3 messages and procedures on the Gs interface to allow coordination between databases and to relay certain messages related to GSM circuit switched services over the GPRS subsystem.

The functional split between VLR and SGSN is defined in 3GPP TS 23.060 [8]. The required procedures between VLR and SGSN are defined in detail in the present document.

# 2 References

The following documents contain provisions which, through reference in this text, constitute provisions of the present document.

- References are either specific (identified by date of publication, edition number, version number, etc.) or non-specific.
- For a specific reference, subsequent revisions do not apply.
- For a non-specific reference, the latest version applies. In the case of a reference to a 3GPP document (including a GSM document), a non-specific reference implicitly refers to the latest version of that document *in the same Release as the present document*.

### 2.1 Normative references

[1]	[Void]
[1a]	3GPP TR 21.905: "Vocabulary for 3GPP Specifications".
[2]	[Void]
[3]	[Void]
[4]	[Void]
[5]	3GPP TS 23.003: "Numbering, addressing and identification".
[6]	3GPP TS 23.007: "Restoration procedures".
[6a]	3GPP TS 23.018: "Basic Call Handling; Technical realization".
[7]	[Void]
[8]	3GPP TS 23.060: "General Packet Radio Service (GPRS); Service description; Stage 2".
[8a]	3GPP TS 23.401: "General Packet Radio Service (GPRS) enhancements for Evolved Universal Terrestrial Radio Access Network (E-UTRAN) access".
[9]	[Void]
[10]	[Void]
[11]	3GPP TS 24.008: "Mobile radio interface Layer 3 specification; Core network protocols; Stage 3".
[11a]	3GPP TS 44.018: "Mobile radio interface layer 3 specification; Radio Resource Control Protocol".
[12]	3GPP TS 44.064: "Mobile Station - Serving GPRS Support Node (MS-SGSN) Logical Link Control (LLC) layer specification".

[13]	[Void]
[14]	3GPP TS 48.008: "Mobile-services Switching Centre - Base Station System (MSC-BSS) interface; Layer 3 specification".
[15]	3GPP TS 48.018: "Base Station System (BSS) - Serving GPRS Support Node (SGSN); BSS GPRS Protocol (BSSGP)".
[16]	[Void]
[17]	3GPP TS 29.002: "Mobile Application Part (MAP) specification".
[18]	[Void]
[19]	[Void]
[20]	[Void]
[21]	[Void]
[22]	3GPP TS 25.413: "UTRAN Iu interface RANAP signalling".
[23]	3GPP TS 23.195: "Provision of UE Specific Behaviour Information to Network Entities".
[23A]	3GPP TS 22.101: "Service Principles".
[24]	3GPP TS 23.251: "Network sharing; Architecture and functional description".
[25]	3GPP TS 32.422: "Subscriber and equipment trace; Trace control and Configuration Management (CM)".
[26]	3GPP TS 23.236: "Intra-domain connection of Radio Access Network (RAN) nodes to multiple Core Network (CN) nodes".
[26A]	3GPP TS 29.060: "General Packet Radio Service (GPRS); GPRS Tunnelling Protocol (GTP) across the Gn and Gp interface".
[27]	3GPP TS 29.118: "Mobility Management Entity (MME) - Visitor Location Register (VLR) SGs interface specification".
[28]	3GPP TS 29.272: "MME and SGSN Related Interfaces Based on Diameter Protocol".
[28A]	3GPP TS 29.274: "3GPP Evolved Packet System (EPS); Evolved General Packet Radio Service (GPRS) Tunnelling Protocol for Control plane (GTPv2-C); Stage 3".

# 2.2 Informative references

[22A]	[Void]
[23B]	[Void]
[24]	[Void]
[25]	[Void]
[26]	[Void]
[27]	[Void]
[28]	[Void]
[29]	[Void]
[30]	[Void]
[31]	[Void]

[	[32]	[Void]
[	[33]	[Void]
[	[34]	[Void]
[	[35]	[Void]
[	[36]	[Void]
[	[37]	[Void]
[	[38]	[Void]
[	[39]	[Void]
[	[40]	[Void]
[	[41]	[Void]
[	[42]	[Void]
[	[43]	[Void]
[	[44]	[Void]
[	[45]	[Void]
[	[46]	[Void]
[	[47]	[Void]
[	[48]	[Void]
[	[49]	[Void]
[	[50]	[Void]
[	[51]	[Void]
[	[52]	[Void]
[	53]	[Void]
[	[54]	[Void]
[	[55]	[Void]
[	56]	[Void]
[	[57]	[Void]
[	58]	[Void]
[	59]	[Void]
[	[60]	[Void]
[	[61]	[Void]
[	[62]	[Void]
[	[63]	[Void]
[	64]	ITU-T Recommendation Q.714 (05/01): "Signalling connection control part procedures".
	(7)	GV - D

[65]

[66]

[Void]

[Void]

ETSI

# 3 Definitions, symbols and abbreviations

For the purposes of the present document the definitions, symbols and abbreviations given in 3GPP TR 21.905 [1a] and in 3GPP TS 23.060 [8] apply. Additionally the following terms and definitions of 3GPP TS 23.251 [24] apply:

Common PLMN Gateway core network (GWCN) Non-supporting UE Supporting UE

# 4 Description of the association between a VLR and an SGSN

The Gs interface connects the databases in the MSC/VLR and the SGSN. The procedures described in the present document are used to co-ordinate the location information of MSs that are IMSI attached to both GPRS and non-GPRS services. The Gs interface is also used to convey some circuit switched related procedures via the SGSN.

The basis for the interworking between a VLR and an SGSN is the existence of an association between those entities per MS. An association consists of the SGSN storing the number of the VLR serving the MS for circuit switched services and the VLR storing the number of the SGSN serving the MS for packet switched services. The association is only applicable to MSs in class-A mode of operation and MSs in class-B mode of operation. The Gs association is not applicable if the subscriber data indicates that the MS has subscription for packet only. The Gs association is also not applicable if the MS requests only for GPRS services and "SMS-only service" and SMS service is to be provided by the SGSN based on conditions specified in 3GPP TS 23.060 [8].

All the messages described in the present document use the SCCP class 0 connectionless service.

When the return option in SCCP is used and the sender receives an N\_NOTICE indication from SCCP, the sending entity shall report to the Operation and Maintenance system (see ITU-T Recommendation Q.714 [64]).

The behaviour of the VLR and the SGSN entities related to the Gs interface are defined by the state of the association for an MS. Individual states per association, i.e. per MS in class-A mode of operation and MS in class-B mode of operation, are held at both the VLR and the SGSN.

## 4.1 Association at the VLR

The states associated to the Gs interface in the VLR are specified in this clause. The state diagram at the VLR is shown in figure 4.1. The state diagram does not include the message error handling specified in clause 16.

#### 4.1.1 States at the VLR

#### Gs-NULL

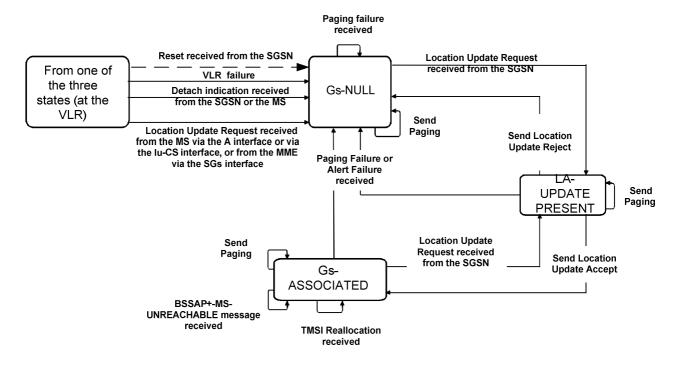
There is no association with an SGSN for the MS and therefore the VLR considers that the MS is IMSI detached for GPRS services. In this state no BSSAP+-MS-INFORMATION-REQUEST or BSSAP+-MM-INFORMATION-REQUEST messages are sent to the SGSN. The VLR may initiate paging on the Gs interface if the 'Confirmed by Radio Contact' restoration indicator in the VLR is set to 'false' (see 3GPP TS 23.007 [6]). Any message from the SGSN is ignored apart from the BSSAP+-LOCATION-UPDATE-REQUEST message, the BSSAP+-GPRS-DETACH-INDICATION message and the BSSAP+-IMSI-DETACH-INDICATION message.

#### LA-UPDATE PRESENT

The VLR has received a BSSAP+-LOCATION-UPDATE-REQUEST message from the SGSN. In this state the VLR may be waiting for the outcome of the Update Location procedure from the HLR. The VLR shall send BSSAP+-PAGING-REQUEST messages to MSs in class-A and MSs in class-B mode of operation via only the Gs interface.

#### **Gs-ASSOCIATED**

The VLR considers that the MS is attached to both GPRS and non-GPRS services. In this state the VLR sends BSSAP+-PAGING-REQUEST messages to MSs in class-A mode of operation and and MSs in class-B mode of operation via only the Gs interface. The VLR can perform the MS Identification procedure and the MM information procedure.



NOTE: Receipt of a BSSAP+-RESET-INDICATION message from the SGSN may change or not the state of the Gs interface of all the associations associated to the restarted SGSN, see subclause 12.3.

#### Figure 4.1/3GPP TS 29.018: State diagram at the VLR

## 4.2 Association at the SGSN

The states and MM context variables associated to the Gs interface in the SGSN are specified in this clause. The state diagram at the SGSN is shown in figure 4.2. The state diagram does not include the message error handling specified in clause 16.

#### 4.2.1 MM context variables at the SGSN

#### VLR-Reliable: Boolean

Set to 'false' when the SGSN has received a reset indication from the VLR. The SGSN may:

- upon reception of a combined routing and location area update request from an MS that is still attached for non-GPRS service, perform immediately the location update for non-GPRS services procedure; or
- upon reception of a periodic routing area update request from an MS that is still attached for non-GPRS services, dependent on network configuration and operator policy,
  - perform a network initiated detach with detach type "IMSI detach" immediately after the completion of the periodic routing area update procedure; or
  - perform immediately the location update for non-GPRS services procedure.

#### EMM Combined UE Waiting Flag: Boolean

Set to 'true' when ISR is activated and:

- the SGSN receives a Detach Notification indicating "Local Detach" for an MS which supports EMM Combined procedures from the associated MME; or
- the SGSN receives the request from the Serving GW for deactivating the last PDP context for an MS which supports EMM Combined procedures.

On the fifth expiry of timer T3322 described as T3322 time-out in 3GPP TS 24.008 [11], the EMM Combined UE Waiting Flag shall be deactivated if it is activated.

SGSN-Reset: Boolean

Set to 'true' when the SGSN restarts after a failure. The 'SGSN-Reset' variable is unique within an SGSN and it applies to all the MM context stored in the SGSN.

#### 4.2.2 States at the SGSN

#### Gs-NULL

There is no association with a VLR for the MS and therefore the SGSN considers that the MS is IMSI detached of non-GPRS services. In this state the SGSN accepts BSSAP+-PAGING-REQUEST messages to MSs only if the 'SGSN-Reset' restoration indicator in the SGSN is set to 'true'.

#### LA-UPDATE Requested

The SGSN has sent a BSSAP+-LOCATION-UPDATE-REQUEST message to the VLR. In this state the SGSN waits for the outcome of the Location Update for non-GPRS procedure at the VLR before sending the response to the MS. In this state the SGSN accepts BSSAP+-PAGING-REQUEST messages.

#### **Gs-ASSOCIATED**

The SGSN stores an association for that MS. In this state the SGSN performs the Location Update for non-GPRS services procedure towards the VLR for MSs in class-A and MSs in class-B mode of operation, e.g. when the MS moves to a new LA. All conditions describing when to trigger the location update for non-GPRS services procedure are listed in subclause 6.2.1.

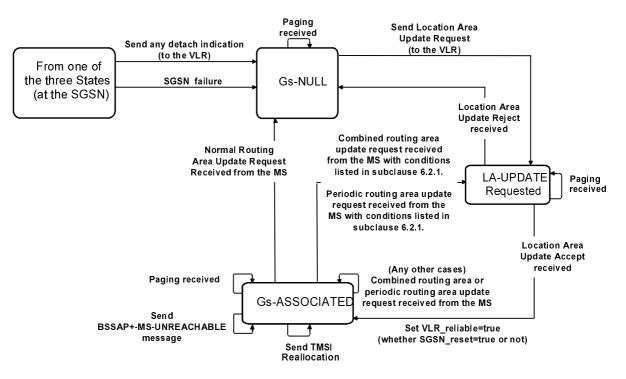


Figure 4.2/3GPP TS 29.018: State diagram at the SGSN

## 4.2.3 State transitions in the SGSN without BSSAP+ signalling

During the routing area update procedure or tracking area update procedure (see 3GPP TS 23.060 [8] and 3GPP TS 23.401[8a]) and if the Gs association is not Gs-NULL, the SGSN may change the state of the Gs association to Gs-NULL upon receipt of a SGSN Context Acknowledge message (see 3GPP TS 29.060 [26A]) or Context Acknowledge message without ISR activation (see 3GPP TS 29.274 [28A]) from the target network.

During the inter-system handover from A/Gb mode or Iu mode to S1 mode, or handover from A/Gb mode or Iu mode to A/Gb mode or Iu mode (see 3GPP TS 23.060 [8] and 3GPP TS 23.401[8a]) and if the Gs association is not Gs-NULL, the SGSN may change the state of the Gs association to Gs-NULL upon receipt of a Forward Relocation Complete (see 3GPP TS 29.060 [26A]) or Forward Relocation Complete Notification message without ISR activation (see 3GPP TS 29.274 [28A]) from the target network.

If the SGSN receives a normal attach request or a normal routing area update request from the MS in state Gs-ASSOCIATED, the SGSN shall change the state of the Gs association to Gs-NULL without explicit signalling towards the VLR (see 3GPP TS 23.060 [8]).

# 5 Paging for non-GPRS services procedure

## 5.1 General description

This procedure is used by the VLR to send a BSSAP+-PAGING-REQUEST message to an MS via the GPRS service. This procedure applies to MSs that are simultaneously IMSI attached for GPRS services and non-GPRS services. The procedure can be performed simultaneously with any other procedure at the Gs interface.

## 5.2 Procedures in the VLR

The VLR shall handle the timers, queuing and retransmission for sending the BSSAP+-PAGING-REQUEST message on the Gs interface in the same way that it handles the sending of a PAGING message on the A or Iu-CS interface.

### 5.2.1 Paging Initiation

When a VLR has to page a GPRS MS it shall check whether the MSC has an SCCP connection for that MS. If no SCCP connection exists the VLR checks the state of the association to an SGSN and the value of the restoration indicators for that MS. The VLR sends BSSAP+-PAGING-REQUEST messages to the SGSN if the state of the association for the MS is Gs-ASSOCIATED, LA-UPDATE-PRESENT or if the state of the association is Gs-NULL and the 'Confirmed by Radio Contact' restoration indicator is set to 'false'. The sending of the BSSAP+-PAGING-REQUEST message does not change the state of the association with the SGSN.

If the 'Confirmed by Radio Contact' restoration indicator is set to 'true', the VLR shall include the Location area identifier IE into the BSSAP+-PAGING-REQUEST message, otherwise (i.e. after a VLR failure) the Location area identifier IE shall not be included. When sending the BSSAP+-PAGING-REQUEST message, the VLR shall start timer T5.

If the state of the association is Gs-NULL and the restoration indicator 'Confirmed by Radio Contact' is set to 'false', the VLR shall also perform a search procedure as specified in 3GPP TS 23.018 [6a].

While domain specific access control of the PS domain is ongoing the VLR shall be configured to send paging messages on the Gs, A and Iu-CS interfaces.

Dependent on network configuration or operator policy, if the GPRS MS did not respond to a first paging on Gs interface, and A/Iu-CS paging has not been initiated already, the VLR may page on the A/Iu-CS interface.

## 5.2.2 Paging Response

The VLR stops the paging procedure on expiry of timer T5 or on receipt of an SCCP connection establishment containing the Initial L3 message from the MS via the A or Iu-CS interface.

If the paging response is received from a location area which differs from the one stored in the VLR, the VLR shall move the Gs association to the Gs-NULL state after the MS has been authenticated successfully.

## 5.2.3 Paging Failure

On receipt of a BSSAP+-PAGING-REJECT message before the timer T5 expires, the VLR stops timer T5, the association is moved to the Gs-NULL state and within this state the association is marked with the contents of the Gs Cause IE.

#### 5.2.4 MS unreachable

On receipt of a BSSAP+-MS-UNREACHABLE message before the timer T5 expires, the VLR stops timer T5 and the paging procedure for that paging request towards the SGSN is stopped. The state of the association at the VLR is not changed.

## 5.3 Procedures in the SGSN

The SGSN accepts BSSAP+-PAGING-REQUEST messages in any state of the association apart from Gs-NULL. Nevertheless the SGSN also accepts BSSAP+-PAGING-REQUEST messages in the Gs-NULL state if the 'SGSN-Reset' restoration indicator at the SGSN is set to 'true'. When an SGSN receives a BSSAP+-PAGING-REQUEST message from a VLR, the SGSN shall first check if the MS is known by the SGSN. The handling of the paging request depends on the state of the association and the MM context variables at the SGSN:

- a) The MS is known and the restoration indicator 'SGSN-Reset' at the SGSN is set to 'false':
  - If the MS is considered to be IMSI attached for GPRS and non-GPRS services (i.e. the association is not in the state Gs-NULL), the SGSN shall page the MS based on the location information stored in the SGSN. If the location area stored in the SGSN differs from the one received in the BSSAP+-PAGING-REQUEST message, the SGSN shall use the IMSI to page the MS. If the BSSAP+-PAGING-REQUEST message does not include the Location area identifier information element, the SGSN may set the "VLR-Reliable" MM context variable to "false".
  - If the MS is marked as IMSI detached for GPRS services or IMSI (implicitly or explicitly) detached for non-GPRS services (i.e. the state of the association is Gs-NULL), the SGSN shall return a BSSAP+-PAGING-REJECT message to that VLR indicating in the Gs Cause IE the detach circumstance ('IMSI detached for GPRS services', 'IMSI detached for non-GPRS services' or 'IMSI implicitly detached for non-GPRS services').
  - If the MS is marked as unreachable (i.e. the PPF flag is set to 'false') the SGSN shall return a BSSAP+-MS-UNREACHABLE message to that VLR indicating in the Gs Cause IE 'MS unreachable'. The state of the association does not change at the SGSN.
- b) The MS is known and the restoration indicator 'SGSN-Reset' at the SGSN is set to 'true':
  - If the BSSAP+-PAGING-REQUEST message includes the Location area identifier IE, the SGSN shall page the MS in all the routeing areas served by the SGSN that are included in the location area indicated in the Location area identifier IE.
  - If the BSSAP+-PAGING-REQUEST message does not include the Location area identifier IE, the SGSN may page in all the routeing areas served by the SGSN that are also served by the sending VLR.
- NOTE 1: The SGSN can handle the paging request as a) for the purpose of optimization if the MS is known.
- c) The MS is not known and the restoration indicator 'SGSN-Reset' at the SGSN is set to 'false':
  - The SGSN shall return a BSSAP+-PAGING-REJECT message to that VLR indicating in the Gs Cause IE 'IMSI unknown'.
- d) The MS is not known and the restoration indicator 'SGSN-Reset' at the SGSN is set to 'true':

- If the VLR provides the Location area identifier IE, the SGSN shall page within the location area indicated by the VLR. Otherwise the SGSN may page in all the routeing areas served by the SGSN that are also served by the sending VLR.

If the SGSN accepts the paging request, the SGSN shall process the BSSAP+-PAGING-REQUEST message before sending the message on the Gb/Iu-PS interface. The result of the processing on the BSSAP+-PAGING-REQUEST message is the PAGING CS message (see 3GPP TS 48.018 [15]) sent on the Gb interface or the PAGING message with CN Domain Indicator 'CS domain' (see 3GPP TS 25.413 [22]) sent on the Iu-PS interface.

The SGSN shall not retransmit the PAGING CS message on the Gb interface or the PAGING message on the Iu-PS interface.

If within a location area there are cells that do not support GPRS services, the SGSN shall group these cells under a 'null RA'. The SGSN will perform the paging procedure described above within both the RA(s) derived from the location information and the 'null RA(s)' of the corresponding location area(s) (see 3GPP TS 24.008 [11]).

NOTE 2: The eMLPP priority information element relates to relative priorities within the paged MS and not to the priority in the sending of PAGING CS messages by the BSS.

# 6 Location Update for non-GPRS services procedure

## 6.1 General description

The location update for non-GPRS services procedure is a general procedure used by MSs in class-A mode of operation and MSs in class-B mode of operation. This procedure is not performed if:

- the subscriber data indicates that the MS has subscription for packet only;
- the MS indicates SMS only and the HLR indicates "SMS in SGSN Support" and the SGSN supports SMS services.
- NOTE: For the cases specified above, the registration with a VLR is not required and the SGSN does not initiate the location update for non-GPRS services procedure.

This procedure allows MSs and network to perform:

- Combined IMSI attach for GPRS and non-GPRS services;
- IMSI attach for non-GPRS services if the MS is already IMSI attached for GPRS services;
- IMSI attach for GPRS services indication to the VLR if the MS is already IMSI attached for non-GPRS services;
- Normal Location Update procedure to the VLR if the MS is IMSI attached for both GPRS and non-GPRS services;
- Reallocation of TMSI to an MS.

The Location Update for non-GPRS services procedures in the Gs interface is always started as a consequence of a direct action by the MS. The combined routeing area update procedure is further specified in 3GPP TS 23.060 [8] and 3GPP TS 24.008 [11].

The Location Update for non-GPRS services procedure is used by the SGSN to forward to the VLR those parts of the combined routeing area update or IMSI attach procedure which belong to the non-GPRS services. This means that non-GPRS related requests which are included in the combined request, are sent from the SGSN to the VLR. The procedure is also used by the SGSN to indicate to the VLR when an IMSI attach to GPRS services has been performed by an MS that was already IMSI attached to non-GPRS services. The SGSN may also forward a BSSAP+-TMSI-REALLOCATION-COMPLETE message from the MS to the VLR.

The VLR shall acknowledge the BSSAP+-LOCATION-UPDATE-REQUEST message. When the VLR processes the request it does not perform authentication because it relies on the SGSN's security functions.

When an MS is IMSI attached for GPRS and non-GPRS services, any implicit detach timer in the VLR shall be stopped. Instead the Paging Proceed Flag in the SGSN is used to determine the likely availability of the MS to the network. Upon reception of the periodic Routeing Area Update message the SGSN does not report to the VLR, and the state of the association at the SGSN is not changed. When the MS performs a detach only from the GPRS system, and the VLR's implicit detach timer is not already running, the GPRS detach indication to the VLR shall cause the VLR's implicit detach timer to be restarted from its initial value.

If the SGSN performs an implicit detach for both GPRS and non-GPRS traffic, then the SGSN shall indicate to the VLR a BSSAP+-IMSI-DETACH-INDICATION message with cause 'Implicit SGSN initiated IMSI detach from GPRS and non-GPRS service', as further described in clause 'Implicit IMSI detach from non-GPRS service procedure' (the implicit IMSI detach message indicates that the MS is unavailable for both GPRS and non-GPRS services).

The IMSI attach for GPRS services to the VLR, when the MS is already IMSI attached for non-GPRS services, is requested by the MS sending a combined IMSI attach for GPRS and non-GPRS services message to the SGSN, as further specified in 3GPP TS 23.060 [8] and 3GPP TS 24.008 [11].

## 6.2 Procedures in the SGSN

The location update for non-GPRS services is initiated with a combined routing area update procedure or a IMSI/GPRS attach procedure. On receipt of an ATTACH REQUEST message or ROUTING AREA UPDATE REQUEST message from the MS, the SGSN shall handle the GPRS related request as specified in 3GPP TS 24.008 [11].

When the SGSN receives the MAP-INSERT-SUBSCRIBER-DATA message containing subscription data from the HLR, the SGSN determines whether it needs to perform location update for non-GPRS services procedure. For the cases identified below, the SGSN sends response message to the MS without starting the location update for non-GPRS services procedure:

- if the Network Access Mode (NAM) subscription data indicates that the MS has subscription for packet only (see 3GPP TS 29.272 [28]); or
- if the combined attach or routing area update procedure indicates that the MS has requested for GPRS services and "SMS-only service" (see 3GPP TS 24.008 [11]) and the HLR indicates "SMS in SGSN Support" and the SGSN supports SMS services.

Otherwise, the SGSN shall start the location update for non-GPRS services procedure and wait for the outcome of both location update procedures towards the VLR and the HLR before sending the response message to the MS (see 3GPP TS 24.008 [11]).

Upon reception of the periodic Routeing Area Update message, if the EMM Combined UE Waiting Flag is 'true', the SGSN shall perform network-initiated GPRS detach procedure with the detach type IE indicating "IMSI detach" as specified in 3GPP TS 24.008 [11].

#### 6.2.1 Location Update Initiation

#### 6.2.1.1 General

If timer T6-1 is not running, the SGSN shall start the location update for non-GPRS service procedure when it receives from the MS:

- an attach request indicating combined IMSI and GPRS attach;
- an attach request indicating GPRS attach while IMSI attached;
- a combined routing area update request indicating IMSI attach;
- a combined routing area update request indicating that the Location Area has changed;
- a combined routing area update request if the MS Network Capability IE indicates that EMM combined procedures are supported by the MS;
- a combined routing area update request, if the state of the association is Gs-NULL; or
- a combined routing area update request when the SGSN serving the MS has changed.

If timer T6-1 is not running, the SGSN may start the location update for non-GPRS service procedure when it receives from the MS:

- a combined routing area update request or a periodic routeing area update, if the 'VLR-Reliable' MM context variable for the MS is set to 'false' (see section 11.3).

For networks not supporting the feature "Intra Domain Connection of RAN Nodes to Multiple CN Nodes" the number of the VLR is derived from the RAI where the MS is camping. For networks supporting the feature "Intra Domain Connection of RAN Nodes to Multiple CN Nodes", the VLR number is derived as described in 3GPP TS 23.236 [26]. The SGSN starts Timer T6-1. The BSSAP+-LOCATION-UPDATE-REQUEST message includes the Old location area identification from the MS and the network supports S1 mode, the SGSN includes the old location area identification received from the MS as the Old location area identifier. If the SGSN did not receive the old location area identification from the MS as the Old location area identifier. If the SGSN derives the Old location area identification from the MS or if the network does not support S1 mode, the SGSN derives the Old location area identifier from the old routing area identification received in the ROUTING AREA UPDATING REQUEST message (see 3GPP TS 24.008 [11]). The SGSN shall also include the New location area identifier where the MS is currently camping. The new LAI is derived from the RAI.

If the VLR is configured for gateway core network (GWCN), the SGSN shall select a core network operator as specified in 3GPP TS 23.251 [24] and proceed as follows:

- For supporting UEs, the SGSN includes the PLMN identity of the selected core network operator in the New cell global identity information element.
- For non-supporting UEs, the SGSN includes the selected core network operator in the Selected CN operator information element in the BSSAP+-LOCATION-UPDATE-REQUEST message, and the common PLMN in the New cell global identity information element.

In networks supporting the feature "Intra Domain Connection of RAN Nodes to Multiple CN Nodes" (3GPP TS 23.236 [26]), if the TMSI based NRI container is not received from the MS, and the SGSN determines that the serving VLR of the MS is changed, the SGSN shall include in the Old location area identifier a specific LAI value which is not broadcasted in the network and not associated with any VLR.

- NOTE 1: The SGSN determines that the serving VLR of the MS is changed when the Gs association changes from one serving VLR to a different one, or based on implementation dependent criteria.
- NOTE 2: When the VLR receives the BSSAP+-LOCATION-UPDATE-REQUEST message with the specific LAI value, the VLR retrieves the MM context of the MS from the HLR.

In networks supporting the feature "Intra Domain Connection of RAN Nodes to Multiple CN Nodes", the SGSN shall support load re-distribution of MSs to another VLR than the current one as follows:

When the SGSN receives a periodic routeing area update request or a combined routing area update request, the SGSN shall check whether for this MS there is an association to a VLR for which load re-distribution has been initiated in the SGSN by O&M. If yes and

- if a combined routing area update request is received, the SGSN shall derive the new VLR number as described in 3GPP TS 23.236 [26] and then send the BSSAP+-LOCATION-UPDATE-REQUEST message to the new selected VLR; or
- if a periodic routing area update request is received, dependent on network configuration and operator policy, the SGSN shall take one of the following actions:
  - perform a network initiated detach with detach type "IMSI detach" immediately after the completion of the periodic routing area updating procedure; or
  - derive the new VLR number as described in 3GPP TS 23.236 [26] and then send the BSSAP+-LOCATION-UPDATE-REQUEST message to the new selected VLR.

The BSSAP+-LOCATION-UPDATE-REQUEST message includes the type of location update performed by the MS in the GPRS location update type IE. If the MS has performed a combined attach request or a combined routing and location area update request with IMSI attach, the SGSN indicates 'IMSI attach', otherwise the SGSN indicates 'Normal location update'.

The BSSAP+-LOCATION-UPDATE-REQUEST message shall include the TMSI status if received from the MS.

The SGSN shall include the TMSI based NRI container in the BSSAP+-LOCATION-UPDATE-REQUEST message if received from the MS.

If the SGSN supports the "Provision of UE Specific Behaviour Information to Network Entities" (see 3GPP TS 23.195 [23]), or the "Automatic Device Detection" (see 3GPP TS 22.101 [23A]) or the "Trace for Management Based Activation/Deactivation " (see 3GPP TS 32.422 [25]), the BSSAP+-LOCATION-UPDATE-REQUEST message shall include the IMEISV.

If timer T6-1 is running:

If the SGSN receives from the MS:

- an attach request indicating combined IMSI and GPRS attach;
- an attach request indicating GPRS attach while IMSI attached; or
- a combined routing area update request with or without IMSI attach.

Then:

- if the new LAI is the same as in the outstanding request, the SGSN shall not process this new request and shall wait for the VLR's response to the ongoing procedure; or
- if the new LAI is different but is in the same VLR as the outstanding request:
  - any response from the VLR to the oustanding request is ignored;
  - Timer T6-1 shall be stopped and reset; and
  - The SGSN shall start the location update for non-GPRS service procedure; or
- if the new LAI is different, and is in a different VLR to the outstanding request:
  - any response from the previously addressed VLR to the oustanding request is ignored;
  - Timer T6-1 shall be stopped and reset; and
  - the SGSN shall start the location update for non-GPRS service procedure.

When the SGSN receives from the MS a routing area update request and the SGSN serving the MS has changed, the SGSN shall stop and reset timer T6-1.

#### 6.2.1.2 VLR fails without restart

If the SGSN supports restoration for CS services via an alternative VLR as defined in 3GPP TS 23.007 [6] and, upon reception of a combined routeing area update request or periodic routeing area update request from the MS, the SGSN detects that the VLR serving the MS is no longer in service, the SGSN may:

- if a combined routing area update request is received, select an alternative VLR that is in service for the MS and immediately perform the location update for non-GPRS services procedure towards the selected VLR as described in clause 6; or
- if a periodic routing area update request is received, dependent on network configuration and operator policy,
  - perform a network initiated detach with detach type "IMSI detach" immediately after the completion of the periodic routing area update procedure and then select an alternative VLR that is in service for the MS during the subsequent combined routeing area update procedure, before performing the location update for non-GPRS services procedure towards the selected VLR as described in clause 6; or
  - select an alternative VLR that is in service for the MS and immediately perform the location update for non-GPRS services procedure towards the selected VLR as described in clause 6.
- NOTE: How an SGSN detects a VLR is no longer in service and triggers selection of alternative VLR is implementation dependent.

### 6.2.2 Location Update Response

If the SGSN receives a BSSAP+-LOCATION-UPDATE-ACCEPT message from the VLR, the SGSN shall:

stop timer T6-1; and

- move the state of the association to Gs-ASSOCIATED;
- set the the MM context variable 'VLR-Reliable' to 'true';
- set the the MM context variable 'EMM Combined UE Waiting Flag' to 'false'; and
- indicate to the MS the acceptance of the VLR to the Location Update procedure. The message to the MS includes the Routeing Area Identity, from which the MS is able to extract the location area identity for which the location update procedure succeeded (see 3GPP TS 24.008 [11]).

The SGSN shall wait for the outcome of the Location Update for non-GPRS service procedure towards the VLR before sending a response to location update procedure to the MS. Any Reject cause that needs to be reported to the MS is specified in 3GPP TS 24.008 [11].

If the VLR included the Mobile Identity IE in the BSSAP+-LOCATION-UPDATE-ACCEPT message, the SGSN shall forward the information received to the MS. If the Mobile Identity IE contains a new TMSI it will cause the MS to perform a TMSI reallocation procedure, while an IMSI causes the MS to deallocate its TMSI. In case a new TMSI was allocated for the MS the SGSN shall send to the VLR the BSSAP+-TMSI-REALLOCATION-COMPLETE message when the SGSN receives Attach Complete or the the Routeing Area Complete message from the MS.

#### 6.2.3 Location Update Failure

If the SGSN receives a BSSAP+-LOCATION-UPDATE-REJECT message from the VLR, the SGSN shall:

- stop timer T6-1;
- move the state of the association to Gs-NULL; and
- indicate to the MS the rejection of the VLR of the Location Update procedure as specified in 3GPP TS 24.008 [11]. The Reject cause value sent by the VLR shall be forwarded to the MS.

#### 6.2.4 Abnormal cases

If timer T6-1 expires, the SGSN shall abort the Location Update for non-GPRS service procedure and indicate this to the MS with the Reject cause value 'MSC temporarily not reachable'. The state of the association to the VLR shall be Gs-NULL.

If the SGSN receives a BSSAP+LOCATION-UPDATE-ACCEPT message and timer T6-1 is not running then:

- if timer T8 is running (see clause 8), the message shall be ignored;
- if timer T9 is running (see clause 9), the message shall be ignored; or
- if timers T8 and T9 are not running:
  - if the state of the association to the VLR is GS-ASSOCIATED, the message shall be ignored; or
  - if the state of the association to the VLR is different than GS-ASSOCIATED, the message shall be treated as a message incompatible with the protocol state of the SGSN (see clause 16.3).

## 6.3 Procedures in the VLR

When a VLR receives a BSSAP+-LOCATION-UPDATE-REQUEST message it checks whether the IMSI is known. If the IMSI is not known the VLR retrieves the MM context of the MS from the HLR.

In networks supporting the feature "Intra Domain Connection of RAN Nodes to Multiple CN Nodes" (3GPP TS 23.236 [26]), if the TMSI based NRI container is received in the BSSAP+-LOCATION-UPDATE-

REQUEST message, the VLR derives the NRI value. If the NRI value is not allocated by the VLR, the VLR retrieves the MM context of the UE from the HSS.

When the VLR is configured for gateway core network (GWCN), the VLR shall select the serving core network operator as follows:

- If the Selected CN operator information element is received in the BSSAP+-LOCATION-UPDATE-REQUEST message, the VLR shall select the serving core network operator as specified in the Selected CN operator information element;
- If the Selected CN operator information element is not received in the BSSAP+-LOCATION-UPDATE-REQUEST message and the PLMN identity included in the New cell global identity information element identifies a core network operator, the VLR shall select the serving core network operator as specified in the New cell global identity information element;
- Otherwise, the VLR selects the serving core network operator based on local policies.

For a VLR supporting the "Provision of UE Specific Behaviour Information to Network Entities" (see 3GPP TS 23.195 [23]) the following applies:

- The VLR shall store the IMEISV value received in the BSSAP+-LOCATION-UPDATE-REQUEST message in the MM context for that MS.
- If the VLR receives a BSSAP+-LOCATION-UPDATE-REQUEST message without IMEISV information element, the MSC/VLR shall request the IMEISV from the MS at the next Iu-CS or A interface connection establishment.

#### 6.3.1 Location Update Response

If the Location Update is accepted by the VLR and, if necessary by the HLR, the VLR shall:

- move the association to the Gs-ASSOCIATED state;
- set the restoration indicator 'Confirmed by Radio Contact' to 'true';
- update the association by storing the SGSN number included in the BSSAP+-LOCATION-UPDATE-REQUEST message; and
- send a BSSAP+-LOCATION-UPDATE-ACCEPT message to the sending SGSN. This message includes the Location Area Identification received in the new Cell Global Identity IE in the previous BSSAP+-LOCATION-UPDATE-REQUEST message.

#### 6.3.2 Location Update Failure

If the Location Update is rejected by the VLR it shall:

- Send a BSSAP+-LOCATION-UPDATE-REJECT message to the SGSN with the appropriate reject cause as indicated in 3GPP TS 24.008 [11] and indicate to the SGSN the Location area identifier received in the corresponding BSSAP+-LOCATION-UPDATE-REQUEST message; and
- Move the association from any state to Gs-NULL.

#### 6.3.3 TMSI reallocation procedure

If the VLR decides to reallocate the TMSI to the MS it shall include the new TMSI in the BSSAP+-LOCATION-UPDATE-ACCEPT message. If the VLR decides to deallocate the TMSI of the MS it shall include the IMSI of the MS in the BSSAP+-LOCATION-UPDATE-ACCEPT message. After sending the BSSAP+-LOCATION-UPDATE-ACCEPT message with a new TMSI the VLR starts timer T6-2.

NOTE: In the BSSAP+-LOCATION-UPDATE-REQUEST the SGSN may indicate, that there is no valid TMSI available in the MS. This information may be used by the VLR to decide whether to reallocate a new TMSI to the MS.

Upon receipt of the BSSAP+-TMSI-REALLOCATION-COMPLETE message, the VLR stops the timer T6-2 and considers the new TMSI as valid.

If an IMSI was sent to the MS, the VLR considers the old TMSI if available, as deleted.

If no BSSAP+-TMSI-REALLOCATION-COMPLETE message is received by the VLR before the timer T6-2 expires, the VLR aborts the TMSI reallocation procedure. The VLR shall consider old TMSI if available, occupied until the new TMSI is used in a subsequent A/Iu message, or for an implementation dependent time. The VLR may still perform the TMSI reallocation procedure via the A or Iu-CS interface. The outcome of the TMSI reallocation procedure does not change the state of the association. The VLR uses the IMSI or the new TMSI or, if available, the old TMSI for paging.

#### 6.3.4 Abnormal cases

The following abnormal cases can be identified:

i) MM signalling via the A or Iu-CS interface

If the VLR receives a Location Update request or an IMSI detach indication from the MS by the A or Iu-CS interface when the state of the association in the VLR is not Gs-NULL, the VLR shall move the state of the association to Gs-NULL.

ii) Additional Location Update Request

If the state of the association in the VLR is in the LA-UPDATE PRESENT state and a BSSAP+-LOCATION-UPDATE-REQUEST message is received, then:

- If the message is from the same SGSN and indicates the same New Location Area as the outstanding location update request, then this additional BSSAP+-LOCATION-UPDATE-REQUEST message shall be ignored;
- If the message is from the same SGSN but indicates a different New Location Area to the outstanding location update request, then this additional BSSAP+-LOCATION-UPDATE-REQUEST message shall be treated and the VLR shall not send any response to the previous BSSAP+-LOCATION-UPDATE-REQUEST message; or
- If the message is from a different SGSN (indicating either the same or different New Location Area) to the
  outstanding location update request, then this additional BSSAP+-LOCATION-UPDATE-REQUEST
  message shall be treated and the VLR shall not send any response to the previous BSSAP+-LOCATIONUPDATE-REQUEST message.
- iii) Detach signalling from SGSN

If the state of the association in the VLR is in the LA-UPDATE PRESENT state and either a BSSAP+-GPRS-DETACH-INDICATION or a BSSAP+-IMSI-DETACH-INDICATION message is received, then, the Location Update for non-GPRS services procedure shall be abandoned in the VLR (neither a BSSAP+LOCATION-UPDATE-ACCEPT nor a BSSAP+LOCATION-UPDATE-REJECT messages is sent) and the further actions described in clauses 8 or 9 or 10 are followed.

iv) Signalling via SGs interface

If the VLR receives for a UE a SGsAP-LOCATION-UPDATE-REQUEST message (as defined in 3GPP TS 29.118 [27]) from an MME when the state of the association for this UE in the VLR is not Gs-NULL, the VLR shall move the state of the association to Gs-NULL.

v) New Location Update Request during TMSI reallocation procedure

If the VLR receives a BSSAP+-LOCATION-UPDATE-REQUEST message while T6-2 is running, the VLR shall stop timer T6-2, abort the TMSI reallocation procedure and proceed with the new location update for non-GPRS services procedure. If the VLR needs to page the MS during the new location update for non-GPRS services procedure, the VLR uses the IMSI or the new TMSI from the aborted TMSI reallocation procedure or, if available, the old TMSI for paging.

vi) Reset signalling from SGSN

If the state of the association in the VLR is in the LA-UPDATE PRESENT state and a BSSAP+-RESET-INDICATION message is received from the SGSN, then, the Location Update for non-GPRS services procedure

shall be abandoned in the VLR (neither a BSSAP+LOCATION-UPDATE-ACCEPT nor a BSSAP+LOCATION-UPDATE-REJECT messages is sent) and the further actions described in clause 12 are followed.

# 7 Non-GPRS alert procedure

## 7.1 General description

This procedure is used by the VLR to request from an SGSN an indication when activity (either signalling or data transmission) from an MS is detected. This procedure can be invoked at any time by the VLR. The BSSAP+-ALERT-REQUEST message shall be acknowledged by the SGSN.

## 7.2 Procedures in the VLR

#### 7.2.1 Alert Initiation

The VLR may start the Non-GPRS alert procedure at any time. When the VLR wants to request to an SGSN that further activity from an MS shall reported by the SGSN, the VLR shall send an BSSAP+-ALERT-REQUEST message to that SGSN. The VLR starts timer T7 when the BSSAP+-ALERT-REQUEST message is sent.

#### 7.2.2 Alert Response

When a BSSAP+-ALERT-ACK message is received, the VLR shall stop the timer T7. The state of the association is not changed.

#### 7.2.3 Alert failure

If a BSSAP+-ALERT-REJECT message is received, the VLR shall stop the timer T7, move the state of the association to Gs-NULL and within this state the association is marked with the contents of the Gs Cause IE.

#### 7.2.4 Alert Indication

The VLR shall not change the state of the association upon reception of an BSSAP+-MS-ACTIVITY-INDICATION message.

#### 7.2.5 Abnormal cases

If no BSSAP+-ALERT-ACK message is received before the timer T7 expires, the VLR shall retransmit the BSSAP+-ALERT-REQUEST message a maximum of N7 times. If no BSSAP+-ALERT-ACK message is received after that, a report shall be made to the O&M system. The state of the association is not changed.

## 7.3 Procedures in the SGSN

#### 7.3.1 Alert response

The SGSN may receive a BSSAP+-ALERT-REQUEST message at any state of the association. Upon receipt of an BSSAP+-ALERT-REQUEST message from the VLR and if the IMSI is known in the SGSN, the SGSN shall reply with a BSSAP+-ALERT-ACK message and set the NGAF.

#### 7.3.2 Alert failure

If a BSSAP+-ALERT-REQUEST message is received for an IMSI that is unknown at the SGSN, the SGSN shall return a BSSAP+-ALERT-REJECT message to the VLR indicating the Gs Cause IE value 'IMSI unknown'.

### 7.3.3 Alert indication

The SGSN shall to report to the VLR upon detection of any activity (either signalling or data) from the MS if the NGAF is set. If the SGSN detects GPRS signalling that leads to a procedure towards the VLR, the SGSN shall follow this procedure and reset the NGAF. If the SGSN detects activity that does not lead to any procedure towards the VLR, the SGSN shall send an BSSAP+-MS-ACTIVITY-INDICATION message towards the VLR and reset the NGAF.

# 8 Explicit IMSI detach from GPRS services procedure

## 8.1 General description

This procedure is used by the SGSN to indicate to the VLR that the MS has been IMSI detached from GPRS service and therefore the association between the SGSN and the VLR has to be deactivated. This procedure only applies to MSs that are not in the Gs-NULL state at the SGSN. The procedures specified in this clause apply to GPRS detach indication initiated by the MS or by the network as specified in 3GPP TS 23.060 [8].

The procedure is also used by the SGSN to indicate to the VLR when a combined Routing and Location Area Update procedure has been rejected by the SGSN.

The procedure is also used by the SGSN to indicate to the VLR when a periodic Routing Area Update procedure has been rejected by the SGSN for an MS for which a Gs association exists.

The Explicit IMSI detach from GPRS services procedure aborts any other ongoing procedure related to this MS on the Gs interface in the SGSN and in the VLR.

The VLR and the MS should be synchronised as to whether the PBCCH or the BCCH is used, for any of the subsequent paging. In order to achieve this, the SGSN shall attempt to inform the VLR about the detach event by using a retry scheme if the initial delivery of the BSSAP+-GPRS-DETACH-INDICATION message fails.

## 8.2 Procedures in the SGSN

### 8.2.1 Explicit GPRS detach initiation

The SGSN shall send a BSSAP+-GPRS-DETACH-INDICATION message to a VLR if:

- The SGSN receives a GPRS only detach from the MS;
- The SGSN performs network-initiated GPRS detach procedure;
- The combined Routing and Location Area Update procedure is rejected at the SGSN; or
- The periodic Routing Area Update procedure is rejected at the SGSN for an MS for which a Gs association exists.

If the SGSN receives a Detach Request from an MS and the state of the association to a VLR for that MS is not Gs-NULL, the SGSN shall check the detach type indicated in the message. If the MS is indicating GPRS detach the SGSN shall send a BSSAP+-GPRS-DETACH-INDICATION message to the VLR indicating 'MS initiated IMSI detach from GPRS service'.

If the SGSN decides to perform a network-initiated GPRS detach and the state of the association to a VLR for that MS is not Gs-NULL, the SGSN shall send a BSSAP+-GPRS-DETACH-INDICATION message to the VLR indicating 'Network initiated IMSI detach from GPRS service'.

If the combined Routing and Location Area Update procedure or periodic Routing Area Update procedure is rejected at the SGSN for an MS with an association state different from Gs-NULL, the SGSN shall send a BSSAP+-GPRS-DETACH-INDICATION to the VLR indicating 'GPRS services not allowed'. The SGSN then sends, for example, a Routing Area Update Reject message as specified in 3GPP TS 24.008 [11].

After the sending of the BSSAP+-GPRS-DETACH-INDICATION message, the SGSN shall move the state of the association to Gs-NULL. The SGSN shall start timer T8 upon transmission of the BSSAP+-GPRS-DETACH-INDICATION message and if timer T6-1 is running, timer T6-1 shall be stopped and reset.

#### 8.2.2 Explicit GPRS detach Response

If the SGSN receives a BSSAP+-GPRS-DETACH-ACK message from the VLR, the SGSN shall stop timer T8. The SGSN shall not wait for the reception of the BSSAP+-GPRS-DETACH-ACK message before sending (if needed) the confirmation of the detach to the MS.

#### 8.2.3 Abnormal cases

If no BSSAP+-GPRS-DETACH-ACK message is received by the SGSN to a previous BSSAP+-GPRS-DETACH-INDICATION message before timer T8 expires, the SGSN shall repeat the BSSAP+-GPRS-DETACH-INDICATION message a maximum of N8 times. If no BSSAP+-GPRS-DETACH-ACK message is received after that, a report shall be made to the O&M system. The state of the association during the acknowledgement procedure remains Gs-NULL.

## 8.3 Procedures in the VLR

When a VLR receives a BSSAP+-GPRS-DETACH-INDICATION message, the VLR shall send a BSSAP+-GPRS-DETACH-ACK message to the sending SGSN. The state of the association for the MS shall be moved from any state to Gs-NULL. The VLR marks the association as 'IMSI detached for GPRS services' with the reason indicated in the IMSI detach from GPRS service type IE.

If the VLR's implicit detach timer is not running then, the VLR shall set and restart the implicit detach timer upon reception of a BSSAP+-GPRS-DETACH-INDICATION message. If the VLR's implicit detach timer is running (ie the state of the association was already Gs-NULL) then, the reception of a BSSAP+-GPRS-DETACH-INDICATION message shall not affect the VLR's implicit detach timer.

# 9 Explicit IMSI detach from non-GPRS services procedure

## 9.1 General description

This procedure is used by the SGSN to indicate to the VLR that the MS has performed IMSI detach from non-GPRS services and therefore the association between the SGSN and the VLR has to be deactivated. This procedure only applies to MSs that are not in the Gs-NULL state at the SGSN. The procedures specified in this clause only apply to IMSI detach or combined IMSI and GPRS detach requests.

The explicit IMSI detach from non-GPRS services procedure aborts any other ongoing procedure related to this MS on the Gs interface in the SGSN and in the VLR.

The VLR and the MS should be synchronised as to whether the PBCCH or the BCCH is used, for any of the subsequent paging. In order to achieve this, the SGSN shall attempt to inform the VLR about the detach event by using a retry scheme if the initial delivery of the BSSAP+-IMSI-DETACH-INDICATION message fails.

## 9.2 Procedures in the SGSN

### 9.2.1 Explicit IMSI detach initiation

When an SGSN receives a Detach Request from an MS which is not in the Gs-NULL state, it shall check the detach type indicated. If the MS is indicating IMSI detach or combined IMSI and GPRS detach the SGSN shall send an BSSAP+-IMSI-DETACH-INDICATION message to the VLR indicating 'Explicit MS initiated IMSI detach from non-GPRS service' or 'Combined explicit MS initiated IMSI detach from GPRS and non-GPRS services'.

After the sending of the BSSAP+-IMSI-DETACH-INDICATION message to the VLR, the SGSN shall move the state of the association to Gs-NULL. The SGSN shall start timer T9 upon transmission of the BSSAP+-IMSI-DETACH-INDICATION message and if timer T6-1 is running, timer T6-1 shall be stopped and reset..

#### 9.2.2 Explicit IMSI detach Response

If the SGSN receives a BSSAP+-IMSI-DETACH-ACK message from the VLR, the SGSN shall stop timer T9. If the detach type received from the MS indicated IMSI only detach or combined IMSI and GPRS detach not due to switch off, the SGSN shall wait for the reception of the BSSAP+-IMSI-DETACH-ACK message before sending the confirmation of the detach to the MS.

#### 9.2.3 Abnormal cases

i) with switch off

If the SGSN sent a BSSAP+-IMSI-DETACH-INDICATION message for a combined IMSI and GPRS detach due to switch off and timer T9 expires, the SGSN shall repeat the BSSAP+-IMSI-DETACH-INDICATION message a maximum of N9 times.

ii) with no switch off

If the SGSN sent a BSSAP+-IMSI-DETACH-INDICATION message for a IMSI only detach or a combined IMSI and GPRS detach not due to switch off and timer T9 expires, the SGSN shall repeat the BSSAP+-IMSI-DETACH-INDICATION message a maximum of N9 times. If no BSSAP+-IMSI-DETACH-ACK is received after that the SGSN shall send the confirmation of the detach to the MS.

## 9.3 Procedures in the VLR

When a VLR receives an BSSAP+-IMSI-DETACH-INDICATION message, the VLR shall send an BSSAP+-IMSI-DETACH-ACK message to the sending SGSN. The state of the association for the MS shall be moved from any state to Gs-NULL. If the BSSAP+-IMSI-DETACH-INDICATION message indicated 'Explicit MS initiated IMSI detach from non-GPRS service', the VLR marks the association as 'IMSI detached for non-GPRS services'. If the BSSAP+-IMSI-DETACH-INDICATION message indicated 'Combined explicit MS initiated IMSI detach from GPRS and non-GPRS services', the VLR marks the association as 'IMSI detached for GPRS and non-GPRS services'. The VLR shall mark the MS as detached.

# 10 Implicit IMSI detach from non-GPRS services procedure

## 10.1 General description

This procedure is used by the SGSN to indicate when, based on the criteria for implicit detach as specified in 3GPP TS 23.060 [8], the SGSN has decided to delete the GMM context of an MS or mark its GMM context as detached. This procedure only applies to MSs that are not in the Gs-NULL state at the SGSN.

The implicit IMSI detach from non-GPRS services procedure aborts any other ongoing procedure related to this MS on the Gs interface in the SGSN and in the VLR.

The VLR and the MS should be synchronised as to whether the PBCCH or the BCCH is used, for any of the subsequent paging. In order to achieve this, the SGSN shall attempt to inform the VLR about the detach event by using a retry scheme if the initial delivery of the BSSAP+-IMSI-DETACH-INDICATION message fails.

# 10.2 Procedures in the SGSN

When the implicit IMSI detach from non-GPRS services procedure is started for an MS, the SGSN shall send a BSSAP+-IMSI-DETACH-INDICATION message to the VLR indicating 'Implicit SGSN initiated IMSI detach from GPRS and non-GPRS service'.

After the sending of the BSSAP+-IMSI-DETACH-INDICATION message, the SGSN shall move the state of the association to Gs-NULL. The SGSN shall start timer T10 upon transmission of the BSSAP+-IMSI-DETACH-INDICATION message.

If the SGSN receives a BSSAP+-IMSI-DETACH-ACK message from the VLR, the SGSN shall stop timer T10.

If no BSSAP+-IMSI-DETACH-ACK message is received by the SGSN to a previous BSSAP+-IMSI-DETACH-INDICATION message before timer T10 expires, the SGSN shall repeat the BSSAP+-IMSI-DETACH-INDICATION message a maximum of N10 times. The state of the association during the acknowledgement procedure remains Gs-NULL.

## 10.3 Procedures in the VLR

When a VLR receives the BSSAP+-IMSI-DETACH-INDICATION message, the VLR shall send an BSSAP+-IMSI-DETACH-ACK message to the sending SGSN. In addition, if the state of the Gs association is not Gs-NULL, the VLR proceeds as follows:

- The VLR shall move the state of the association for the MS to Gs-NULL. If the VLR does not have a signalling connection for the MS, the VLR shall mark the MS as detached. Additionally, the VLR marks the association as 'IMSI implicitly detached for GPRS and non-GPRS services'.

# 11 VLR failure procedure

## 11.1 General description

This procedure is used by the VLR to inform the associated SGSNs about the recovery from an internal failure that has affected the association with the SGSNs when the VLR fails with restart.

The VLR recovery procedure shall be handled in such a way that the signalling load on the VLR and SGSN does not create any overload problem.

# 11.2 Procedures in the VLR

## 11.2.1 VLR Reset Initiation

In the event of a failure at the VLR which has resulted in the loss of SGSN association information on some MSs, the VLR shall move from any state to the Gs-NULL state for these MSs. The VLR shall also set the 'Confirmed by Radio Contact' restoration indicator to 'false' (see 3GPP TS 23.007 [6]) for affected MSs. The VLR shall not send any BSSAP+- MS-INFORMATION-REQUEST or BSSAP+-MM-INFORMATION-REQUEST messages to MSs with the SGSN association in the Gs-NULL state.

When the VLR restarts a BSSAP+-RESET-INDICATION message shall be sent to all the SGSNs connected to the VLR by the Gs interface. This message indicates to the SGSN that for the MSs with an association to that VLR, the association is no longer reliable. The VLR shall also start timer T11.

## 11.2.2 VLR Reset Response

Upon receipt of a BSSAP+-RESET-ACK message, the VLR shall stop the timer T11.

#### 11.2.3 Abnormal cases

If the VLR does not receive a BSSAP+-RESET-ACK message from that SGSN before the T11 timer expires, the VLR shall retransmit the BSSAP+-RESET-INDICATION message. The retransmission is repeated a maximum of N11 times. If no BSSAP+-RESET-ACK is received after that a report shall be made to the O&M system.

## 11.3 Procedures in the SGSN

#### 11.3.1 VLR reset indication

Upon receipt of a BSSAP+-RESET-INDICATION message from the VLR, the SGSN is informed that all the associations with that VLR for all the MSs registered in the SGSN are no longer reliable because the VLR may have lost information about the state of the MSs and during the failure the VLR may have missed signalling messages. The SGSN shall set the 'VLR-Reliable' MM context variable to 'false'. The detach procedures for deleting the association are still applicable (clauses 8, 9 and 10).

The SGSN sends a BSSAP+-RESET-ACK message to the VLR.

If the 'VLR-Reliable' MM context variable is set to 'false', upon reception of a combined routing area update request or a periodic routing area update request from the MS that is attached for non-GPRS service, the SGSN may:

- if a combined routing area update request is received, immediately perform the location update for non-GPRS services procedure towards the VLR as described in clause 6; or
- if a periodic routing area update request is received, dependent on network configuration and operator policy,
  - perform a network initiated detach with detach type "IMSI detach" immediately after the completion of the periodic routing area update procedure; or
  - perform immediately the location update for non-GPRS services procedure towards the VLR as described in clause 6.

11.3.2 Void

# 12 SGSN failure procedure

## 12.1 General description

This procedure is used by the SGSN to inform the associated VLRs about the recovery from an internal failure that has affected the association with the VLRs.

The SGSN recovery procedure shall be handled in such a way that the signalling load on the VLR and SGSN does not create any overload problem.

## 12.2 Procedures in the SGSN

### 12.2.1 SGSN Reset Initiation

In the event of a failure at the SGSN which has resulted in the loss of VLR association information on some MSs, the SGSN shall move from any state to the Gs-NULL state for these affected MSs. The SGSN shall also set the 'SGSN-Reset' MM context variable to 'true' and start the timer T12-1. When the timer T12-1 expires the 'SGSN-Reset' MM context variable is set to 'false'. The value of the timer T12-1 shall be longer that the periodic routing area update timer at the SGSN.

A BSSAP+-RESET-INDICATION message may be sent to all the VLRs connected to the SGSN by Gs interfaces. The BSSAP+-RESET-INDICATION message indicates to the VLR that all the associations with that particular SGSN for

all the MSs registered in the VLR are no longer reliable. The normal procedures for updating the association are still applicable (clauses 6, 8, 9 and 10). The SGSN shall also start timer T12-2.

If no BSSAP+-RESET-INDICATION is sent, the SGSN shall move from any state to the Gs-NULL state only the associations of the MSs affected by the loss of VLR association information.

NOTE: The option to not send any BSSAP+-RESET-INDICATION message to all the VLRs connected to the SGSN by Gs interfaces reduces subsequent paging signalling initiated by VLRs by avoiding a complete search of the MS on the entire VLR area.

#### 12.2.2 SGSN Reset Response

Upon receipt of a BSSAP+-RESET-ACK message, the SGSN shall stop the timer T12-2.

#### 12.2.3 Abnormal cases

If the SGSN does not receive a BSSAP+-RESET-ACK message from that VLR before the T12-2 timer expires, the SGSN shall retransmit the BSSAP+-RESET-INDICATION message. The retransmission is repeated a maximum of N12 times. If no BSSAP+-RESET-ACK is received after a report shall be to made the O&M system.

## 12.3 Procedures in the VLR

Upon receipt of a BSSAP+-RESET-INDICATION message from the SGSN, the VLR is informed that all the associations with that SGSN for all the MSs registered in the SGSN are no longer reliable because the SGSN may have lost information about the state of the MSs for that VLR and during the failure the SGSN may have missed signalling messages. The VLR shall either:

- set the 'Confirmed by Radio Contact' restoration indicator to 'false' in all the associations containing the restarted SGSN and set the state of all the Gs associations containing the restarted SGSN to the Gs-NULL state; or
- keep the 'Confirmed by Radio Contact' restoration indication and the state of all the Gs associations containing the restarted SGSN unchanged.
- NOTE: The option to not set the 'Confirmed by Radio Contact' restoration indicator to 'false' in all the associations containing the restarted SGSN reduces subsequent paging signalling the VLR can initiate by avoiding a complete search of the MS on the entire VLR area.

The VLR shall then send a BSSAP+-RESET-ACK message to the SGSN.

If the 'Confirmed by Radio Contact' restoration indicator is 'false' the VLR may send paging messages on the Gs, A and Iu-CS interfaces.

# 13 HLR failure

This clause decribes the SGSN behaviour towards the VLR as a consequence of an HLR reset.

## 13.1 General description

In the case of an HLR failure, the HLR informs the associated SGSNs about the recovery from an internal failure that has affected the association with the SGSNs according to the HLR reset procedure specified in 3GPP TS 29.002 [17].

This information is used in the SGSN to trigger the VLR to perform a location update towards the HLR in order to restore the HLR subscriber data.

## 13.2 Procedures in the SGSN

Upon receipt of a HLR reset indication from the HLR, the SGSN shall set the NGAF for all registered MSs in the SGSN for which a valid MSC/VLR-association exists.

Upon detection of any activity (either signalling or data) from the MS, the SGSN shall report to the VLR if the NGAF is set for this MS. If the SGSN detects GPRS signalling that leads to a procedure towards the VLR, the SGSN shall follow this procedure and reset the NGAF. If the SGSN detects activity that does not lead to any procedure towards the VLR, the SGSN shall send an BSSAP+-MS-ACTIVITY-INDICATION message towards the VLR and reset the NGAF. The activity indication may be delayed by the SGSN for a maximum operator-configuration depending time period to avoid high signalling load.

# 14 MS Information procedure

## 14.1 General description

The MS Information procedure is used by the VLR to request specific parameters about the MS. If the target MS for an MS Information procedure or a Provide Subscriber Info procedure (see 3GPP TS 23.018 [6a] and 3GPP TS 29.002 [17]) is GPRS attached (i.e. the state of the association to Gs-ASSOCIATED) the VLR may decide to perform the procedure via GPRS. The outcome of the MS Information procedure does not change the state of the association at the VLR or SGSN.

## 14.2 Procedures in the VLR

If the target MS for the MS information procedure is GPRS attached and the state of the association for the MS Gs-ASSOCIATED, the VLR may initiate the MS information procedure by transferring a BSSAP+-MS-INFORMATION-REQUEST message to the SGSN. If the state of the association is LA-UPDATE PRESENT, the VLR shall wait until this state is exited. The VLR starts the timer T14. The BSSAP+-MS-INFORMATION-REQUEST message specifies the requested information parameters in the Information requested information element.

Upon receipt of a BSSAP+-MS-INFORMATION-RESPONSE the VLR shall stop timer T14. If no BSSAP+-MS-INFORMATION-RESPONSE for that MS is received before the expiry of timer T14the VLR shall stop the Gs interface MS information procedure. The VLR may perform other actions to obtain the information about the MS (e.g. retry, or send a DTAP IDENTITY REQUEST message on the A interface).

# 14.3 Procedures in the SGSN

The SGSN shall examine the type of information that is requested and if it is stored in its database shall use this information in its response to the VLR. The BSSAP+-MS-INFORMATION-RESPONSE message contains the information parameters as requested by the VLR. In A/Gb mode, the Mobile location information indicates a request for Cell Global Identity and Location information age. In Iu mode, the Mobile location information indicates a request for Service Area Identification and Location information age. In this case, the SGSN shall use the Location Report Control procedure (see 3GPP TS 25.413 [22]) in order to retrieve the SA.

If the SGSN receives an Information requested information element containing a 'not supported' value, then the value part of the Mobile station state information element in the BSSAP+-MS-INFORMATION-RESPONSE message shall be set to 'Information requested not supported'.

If the information is not locally available and it is a request for mobile identity information, the SGSN forwards the IDENTITY REQUEST message to the MS indicated in the message unless the GPRS activities of the MS are suspended. Upon receipt of the IDENTITY RESPONSE message from the MS, the SGSN shall send a BSSAP+-MS-INFORMATION-RESPONSE message. The BSSAP+-MS-INFORMATION-RESPONSE message contains the information parameters as requested by the VLR. If the GPRS activities of the MS are suspended the SGSN shall return a BSSAP+-MS-INFORMATION-RESPONSE message indicating in the Mobile station state IE 'SUSPENDED'. If the requested information is not available or obtainable at the SGSN, the SGSN shall return a BSSAP+-MS-INFORMATION-RESPONSE message to the VLR without the requested information. The SGSN should include the Mobile station state IE in all BSSAP+-MS-INFORMATION-RESPONSE messages.

If the IMSI is not known at the SGSN, the SGSN shall return a BSSAP+-MS-INFORMATION-RESPONSE message indicating in the Mobile station state IE 'IMSI unknown'.

# 15 MM information procedure

### 15.1 General description

The MM information procedure may be performed by the VLR via GPRS if the target MS for the MM information procedure is IMSI attached to both GPRS and non-GPRS services (i.e. the state of the association is Gs-ASSOCIATED). The outcome of the MM Information procedure does not change the state of the association at the VLR or SGSN.

## 15.2 Procedures in the VLR

If the target MS for the MM information procedure is GPRS attached class A or B MS, the state of the association is Gs-ASSOCIATED, the VLR may initiate the MM information procedure by transferring a BSSAP+-MM-INFORMATION-REQUEST message to the SGSN.

## 15.3 Procedures in the SGSN

If the state of the association at the SGSN is not Gs-NULL, and the network only spans one time zone, the SGSN shall keep the information elements in the MM information unchanged.

NOTE: For the determination of the number of time zones, both CS and PS domain are taken into account.

If the network spans more than one time zone, the SGSN shall check and update the contents of the MM information information element as follows:

- if Network Daylight Saving Time has been included in the MM information, then the SGSN shall discard the Network Daylight Saving Time;
- if Local Time Zone has been included in the MM information, then the SGSN shall replace the Local Time Zone with the Local Time Zone applicable for this MS. In addition, if the local time zone in the SGSN has been adjusted for daylight saving time, the SGSN shall indicate this by including the value used for adjustment in Network Daylight Saving Time IE in the MM information;
- if Universal time and local time zone has been included in the MM information, then the SGSN shall replace it with the Universal time and local time zone applicable for this MS. In addition, if the local time zone in the SGSN has been adjusted for daylight saving time, the SGSN shall indicate this by including the value used for adjustment in Network Daylight Saving Time IE in the MM information; and
- other information elements in the MM information are kept unchanged.

The SGSN shall then send the resultant MM-INFORMATION message to the MS indicated.

# 16 Error Handling and Future Compatibility

## 16.1 General

This clause specifies procedures for the handling of unknown, unforeseen, and erroneous protocol data by the receiving entity. These procedures are called "error handling procedures", but in addition to providing recovery mechanisms for error situations they define a compatibility mechanism for future extensions of the protocol.

In this clause the following terminology is used:

- an IE is defined to be syntactically incorrect in a message if it contains at least one value defined as "reserved", or if its value part violates coding rules. However, it is not a syntactical error that an IE specifies in its Length Indicator a greater length than defined in the relevant clause; and

- a message is defined to have semantically incorrect contents if it contains information which, possibly dependant on the state of the receiver, is in contradiction to the resources of the receiver and/or to the procedural part of 3GPP TS 29.018.

When a receiving entity detects the need to send a BSSAP+-MOBILE-STATUS message (see errors detailed below), the entity shall copy the IMSI IE value (if included) of the incorrect message to the IMSI IE on the BSSAP+-MOBILE-STATUS message. The message in error is also included in the BSSAP+-MOBILE-STATUS message. Both the receiving and the sending entity shall abandon the procedure related to the incorrect message and return to the state from where the procedure related to the incorrect message was started.

A BSSAP+-MOBILE-STATUS message shall not be sent in response to a received BSSAP+-MOBILE-STATUS message.

Both the receiving and the sending entity shall inform the O&M entity upon sending or receiving a BSSAP+-MOBILE-STATUS message.

The next clauses in this clause shall be applied in order of precedence.

## 16.2 Message too short

When a message is received that is too short to contain a complete message type information element, that message shall be ignored.

## 16.3 Unknown or unforeseen message type

If a message is received with a message type not defined or not implemented by the receiver it shall ignore the message. A BSSAP+-MOBILE-STATUS message with the Gs Cause Value set to "message unknown" and the Erroneous message IE containing the received message shall be returned.

If a message is received that is not compatible with the protocol state, a BSSAP+-MOBILE-STATUS message with the Gs Cause Value set to "message not compatible with the protocol state" and the erroneous message shall be returned.

If a message is received that is not defined to be received by that entity (i.e. the message is sent in the wrong direction) it shall be treated as unknown message and the message shall be ignored. A BSSAP+-MOBILE-STATUS message with the Gs Cause Value set to "message unknown" and the Erroneous message IE containing the received message shall be returned.

## 16.4 Missing mandatory information element

When on receipt of a message, and a "missing mandatory IE" error is diagnosed, the receiver shall ignore the message and return a BSSAP+-MOBILE-STATUS message with the Gs Cause Value set to "missing mandatory information element" and shall return the Erroneous message information element containing the received message.

### 16.5 IEs unknown or unforeseen in the message

All IEs unknown or unforeseen in a message shall be ignored.

## 16.6 Out of sequence IEs

All IEs that are out of sequence shall be ignored.

### 16.7 Repeated IEs

If an information element with format T, TV, or TLV is repeated in a message in which repetition of the information element is not specified, only the contents of the information element appearing first shall be handled and all subsequent repetitions of the information element shall be ignored. When repetition of information elements is specified, only the contents of specified repeated information elements shall be handled. If the limit on repetition of information elements

is exceeded, the contents of information elements appearing first up to the limit of repetitions shall be handled and all subsequent repetitions of the information element shall be ignored.

## 16.8 Syntactically incorrect mandatory IE.

On receipt of a message which contains a syntactically incorrect mandatory IE, the receiver shall ignore the message and return a BSSAP+-MOBILE-STATUS message with the Gs Cause Value set to "invalid mandatory information" and shall return the Erroneous message information element containing the received message.

## 16.9 Syntactically incorrect optional IEs

All optional IEs that are syntactically incorrect in a message shall be treated as not present in the message.

## 16.10 Conditional IE errors

When a VLR or SGSN receives a message and diagnoses a "missing conditional IE" error or an "unexpected conditional IE" error or when it receives a message containing at least one syntactically incorrect conditional IE which is required to be present in the message, a VLR or SGSN shall ignore the message and return a BSSAP+-MOBILE-STATUS message with the Gs Cause Value set to "conditional IE error" and shall return the Erroneous message information element containing the received message.

When a VLR or SGSN receives a message containing a syntactically incorrect conditional IE which is not required to be present in the message, nor required to be absent in the message, then a VLR or SGSN shall ignore that IE.

## 16.11 IEs with semantically incorrect contents

When an IE with semantically incorrect contents is received, the foreseen reactions of the procedural part of 3GPP TS 29.018 are performed.

If however no such reactions are specified, the receiving entity shall ignore that IE and treat the rest of the message. If, because this IE was ignored, the rest of the message can no longer be handled then the receiving entity shall return a BSSAP+-MOBILE-STATUS message with the Gs Cause Value set to "semantically incorrect message" and shall return the Erroneous message information element containing the received message.

# 17 Message functional definitions and contents

This clause defines the structure of the messages that are sent between the SGSN and the VLR.

## 17.1 Message Contents

### 17.1.1 BSSAP+-ALERT-ACK message

This message is sent by the SGSN to the VLR to acknowledge a previous BSSAP+-ALERT-REQUEST message.

Information Element	Type/Reference	Presence	Format	Length
Message type	Message type 18.2	М	V	1
IMSI	IMSI 18.4.10	М	TLV	6-10

## 17.1.2 BSSAP+-ALERT-REJECT message

This message is sent from the SGSN to the VLR to indicate that the SGSN could not identify the IMSI indicated in the BSSAP+-ALERT-Request message.

Information Element	Type/Reference	Presence	Format	Length
Message type	Message type	М	V	1
0 11	18.2			
IMSI	IMSI	М	TLV	6-10
	18.4.10			
Gs Cause	Gs Cause	М	TLV	3
	18.4.7			

#### Table 17.1.2/3GPP TS 29.018: BSSAP+-ALERT-REJECT message content

#### 17.1.2.1 Gs Cause

The value part which is typically sent for this information element in this message is 'IMSI unknown'.

### 17.1.3 BSSAP+-ALERT-REQUEST message

This message is sent by the VLR to the SGSN to request an indication when next activity from the MS is detected.

#### Table 17.1.3/3GPP TS 29.018: BSSAP+-ALERT-REQUEST message content

Information Element	Type/Reference	Presence	Format	Length
Message type	Message type 18.2	М	V	1
IMSI	IMSI 18.4.10	М	TLV	6-10

### 17.1.4 BSSAP+-DOWNLINK-TUNNEL-REQUEST message

This message is sent from the non-GSM MSC/VLR to the SGSN to convey a tunneling payload to the MS identified by the specified IMSI.

#### Table 17.1.4/3GPP TS 29.018: BSSAP+-DOWNLINK-TUNNEL-REQUEST message content

Information Element	Type/Reference	Presence	Format	Length
Message type	Message type	Μ	V	1
	18.2			
IMSI	IMSI	Μ	TLV	6-10
	18.4.10			
VLR number	VLR number	Μ	TLV	5-11
	18.4.26			
Downlink Tunnel Payload Control and	Downlink Tunnel Payload Control and	Μ	TLV	3-223
Info	Info			
	18.4.3			

#### 17.1.5 BSSAP+-GPRS-DETACH-ACK message

This message is sent by the VLR to the SGSN to acknowledge a previous BSSAP+-GPRS-DETACH-Indication message.

Information Element	Type/Reference	Presence	Format	Length
Message type	Message type 18.2	М	V	1
IMSI	IMSI 18.4.10	М	TLV	6-10

#### Table 17.1.5/3GPP TS 29.018: BSSAP+-GPRS-DETACH-ACK message content

## 17.1.6 BSSAP+-GPRS-DETACH-INDICATION message

This message is sent by the SGSN to the VLR to indicate a GPRS detach performed from the MS or the SGSN. The type of detach is indicated in the IMSI detach from GPRS service type IE.

#### Table 17.1.6/3GPP TS 29.018: BSSAP+-GPRS-DETACH-INDICATION message content

Information Element	Type/Reference	Presence	Format	Length
Message type	Message type 18.2	М	V	1
IMSI	IMSI 18.4.10	М	TLV	6-10
SGSN number	SGSN number 18.4.22	М	TLV	5-11
IMSI detach from GPRS service type	IMSI detach from GPRS service type 18.4.11	М	TLV	3
Cell global identity	Cell global identity 18.4.1	0	TLV	10
Service area identification	Service area identification 18.4.21b	0	TLV	9

#### 17.1.6.1 Cell global identity (A/Gb mode only)

In A/Gb mode, the SGSN shall include the Cell global identity where the mobile was in the last radio contact.

#### 17.1.6.2 Service area identification (lu mode only)

In Iu mode, the SGSN should include the Service area identification where the mobile was in the last radio contact.

#### 17.1.7 BSSAP+-IMSI-DETACH-ACK message

This message is sent by the VLR to the SGSN to acknowledge a previous BSSAP+-IMSI-DETACH-Indication message.

#### Table 17.1.7/3GPP TS 29.018: BSSAP+-IMSI-DETACH-ACK message content

Information Element	Type/Reference	Presence	Format	Length
Message type	Message type	М	V	1
	18.2			
IMSI	IMSI	М	TLV	6-10
	18.4.10			

### 17.1.8 BSSAP+-IMSI-DETACH-INDICATION message

This message is sent by the SGSN to the VLR to indicate an IMSI detach performed from the MS. The type of detach is indicated in the IMSI detach from non-GPRS service type IE.

Information Element	Type/Reference	Presence	Format	Length
Message type	Message type 18.2	М	V	1
IMSI	IMSI 18.4.10	М	TLV	6-10
SGSN number	SGSN number 18.4.22	М	TLV	5-11
IMSI detach from non-GPRS service type	IMSI detach from non-GPRS service type 18.4.12	М	TLV	3
Cell global identity	Cell global identity 18.4.1	0	TLV	10
Location information age	Location information age 18.4.15	0	TLV	4
Service area identification	Service area identification 18.4.21b	0	TLV	9

Table 17.1.8/3GPP TS 29.018: BSSAP+-IMSI-DETACH-INDICATION message content

## 17.1.8.1 Cell global identity (A/Gb mode only)

In A/Gb mode, the SGSN shall include the Cell global identity where the mobile was in the last radio contact.

## 17.1.8.2 Location information age

If the detach is due to implicit detach and the Cell global identity is available, then the SGSN should include the Location information age.

## 17.1.8.3 Service area identification (lu mode only)

In Iu mode, the SGSN should include the Service area identification where the mobile was in the last radio contact.

# 17.1.9 BSSAP+-LOCATION-UPDATE-ACCEPT message

This message is sent by the VLR to the SGSN to indicate that update or IMSI attach in the VLR has been completed.

	Table 17.1.9/3GPP TS 29.018: BSSAP+-LOCATION-UPDATE-ACCEPT mes	sage content
--	--	--------------

Information Element	Type/Reference	Presence	Format	Length
Message type	Message type	М	V	1
	18.2			
IMSI	IMSI	М	TLV	6-10
	18.4.10			
Location area identifier	Location area identifier	М	TLV	7
	18.4.14			
New TMSI, or IMSI	Mobile identity	0	TLV	6-10
·	18.4.17			

## 17.1.9.1 New TMSI, or IMSI

This information element represents the identity to be used for (and then by) the MS.

If this information element is an IMSI, then the mobile station is not allocated any TMSI (and deletes any TMSI accordingly). If this information element is a TMSI, then the mobile station will use this TMSI as the new temporary identity (the MS deletes its old TMSI if available, and stores the new TMSI). If neither a TMSI nor an IMSI are included in this information element, the old TMSI, if any available, will be kept.

# 17.1.10 BSSAP+-LOCATION-UPDATE-REJECT message

### 17.1.10.1 Message definition

This message is sent by the VLR to the SGSN to indicate that location update or IMSI attach has failed.

### Table 17.1.10/3GPP TS 29.018: BSSAP+-LOCATION-UPDATE-REJECT message content

Information Element	Type/Reference	Presence	Format	Length
Message type	Message type 18.2	М	V	1
IMSI	IMSI 18.4.10	М	TLV	6-10
Reject cause	Reject cause 18.4.21	М	TLV	3
Location area identifier	Location area identifier 18.4.14	0	TLV	7

## 17.1.10.2 Location area identifier

The VLR shall include this information element.

# 17.1.11 BSSAP+-LOCATION-UPDATE-REQUEST message

This message is sent by the SGSN to the VLR either to request update of its location file (normal update) or to request IMSI attach.

### Table 17.1.11/3GPP TS 29.018: BSSAP+-LOCATION-UPDATE-REQUEST message content

Information Element	Type/Reference	Presence	Format	Length
Message type	Message type 18.2	М	V	1
IMSI	IMSI 18.4.10	М	TLV	6-10
SGSN number	SGSN number 18.4.22	М	TLV	5-11
Update type	GPRS location update type 18.4.6	М	TLV	3
New Cell global identity	Cell global identity 18.4.1	М	TLV	10
Mobile station classmark	Mobile station classmark 1 18.4.18	М	TLV	3
Old location area identifier	Location area identifier 18.4.14	0	TLV	7
TMSI status	TMSI status 18.4.24	0	TLV	3
New service area identification	Service area identification 18.4.21b	0	TLV	9
IMEISV	IMEISV 18.4.9	0	TLV	10
TMSI based NRI container	TMSI based NRI container 18.4.28	0	TLV	4
Selected CN operator	Selected CN operator 18.4.29	0	TLV	5

## 17.1.11.1 Old location area identifier

This information element should be included.

### 17.1.11.2 New cell global identity

In A/Gb mode, the cell global identity which shall be included is the one where the MS is in the current radio contact.

In Iu mode, the cell global identity which shall be included indicates where the MS is in the current location area. The cell identity part of this information shall be ignored by the VLR.

In a shared network, the PLMN identity contained in the cell global identity shall be the PLMN identity of the selected core network operator (see 3GPP TS 23.251 [24]).

### 17.1.11.3 TMSI status

This information element shall be included if the TMSI status received in the ATTACH REQUEST or ROUTING AREA UPDATING REQUEST message from the MS indicates, that no valid TMSI is available in the MS.

### 17.1.11.4 Mobile station classmark

This information element does not serve any useful purpose, but shall be included for reasons of compatibility with earlier versions of the protocol. To ease interworking with old VLR equipment, the SGSN shall encode the contents of this information element as: revision level 'GSM phase 2', 'early classmark sending supported', 'encryption algorithm A5/1 supported', and RF power capability 'class 1'.

### 17.1.11.5 New service area identification

In Iu mode, the service area identification which should be included is the one where the MS is in the current radio contact.

In a shared network, the PLMN identity contained in the service area identification shall be the PLMN identity of the selected core network operator (see 3GPP TS 23.251 [24]).

### 17.1.11.6 IMEISV

This information element shall be included, if the SGSN supports the "Provision of UE Specific Behaviour Information to Network Entities" or the "Automatic Device Detection", or the 'Trace for Management Based Activation/Deactivation'.

### 17.1.11.7 TMSI based NRI container

This information element shall be included if the TMSI based NRI container has been received in the ATTACH REQUEST or ROUTING AREA UPDATING REQUEST message from the MS.

### 17.1.11.8 Selected CN operator

This information element shall be included for the non-supporting UE if the network is configured to support gateway core network (GWCN).

# 17.1.12 BSSAP+-MM-INFORMATION-REQUEST

This message is sent by the VLR to the SGSN to provide the MS with subscriber specific information.

#### Table 17.1.12/3GPP TS 29.018: BSSAP+-MM-INFORMATION-REQUEST message content

Information Element	Type/Reference	Presence	Format	Length
Message type	Message type	М	V	1
0 11	18.2			
IMSI	IMSI	М	TLV	6-10
	18.4.10			
MM information	MM information	0	TLV	3-n
	18.4.16			

### 17.1.12.1 MM information

This information element should be included in this message.

## 17.1.13 BSSAP+-MOBILE-STATUS message

This message is sent by both the SGSN or the VLR to indicate an error.

#### Table 17.1.13/3GPP TS 29.018: BSSAP+-MOBILE-STATUS message content

Information Element	Type/Reference	Presence	Format	Length
Message type	Message type	М	V	1
	18.2			
IMSI	IMSI	0	TLV	6-10
	18.4.10			
Gs Cause	Gs Cause	М	TLV	3
	18.4.7			
Erroneous message	Erroneous message	М	TLV	3-n
	18.4.5			

### 17.1.13.1 IMSI

If the MS is identified by the IMSI, then this information element shall be included.

## 17.1.14 BSSAP+-MS-ACTIVITY-INDICATION message

This message is sent by the SGSN to the VLR to indicate that activity from an MS has been detected.

### Table 17.1.14/3GPP TS 29.018: BSSAP+-MS-ACTIVITY-INDICATION message content

Information Element	Type/Reference	Presence	Format	Length
Message type	Message type 18.2	М	V	1
IMSI	IMSI 18.4.10	М	TLV	6-10
Cell global identity	Cell global identity 18.4.1	0	TLV	10
Service area identification	Service area identification 18.4.21b	0	TLV	9

## 17.1.14.1 Cell global identity (A/Gb mode only)

In A/Gb mode, the SGSN shall include the cell global identity where the MS was in the last radio contact.

### 17.1.14.2 Service area identification (Iu mode only)

In Iu mode, the SGSN should include the Service area identification where the mobile was in the last radio contact.

## 17.1.15 BSSAP+-MS-INFORMATION-REQUEST message

This message is sent from the VLR to the SGSN to request information associated with the indicated IMSI. The type of information requested is specified in the Information requested IE.

Table 17.1.15/3GPP TS 29.018: BSSAP+-MS-INFORMATION-REQUEST message content
Table 17.1.13/30FF 13 23.010. D33AFT-M3-INI OKMATION-KLQOL31 message content

Information Element	Type/Reference	Presence	Format	Length
Message type	Message type 18.2	М	V	1
IMSI	IMSI 18.4.10	М	TLV	6-10
Information requested	Information requested 18.4.13	М	TLV	3

## 17.1.16 BSSAP+-MS-INFORMATION-RESPONSE message

This message is sent from the SGSN to the VLR as a response to a previous BSSAP+-MS-INFORMATION-REQUEST message. (At least one of the requested identities shall be sent).

Table 17.1.16/2000 TO 20.019, DSSAD, MS INFORMATION DESDONSE measure contemp	
Table 17.1.16/3GPP TS 29.018: BSSAP+-MS-INFORMATION-RESPONSE message content	i -

Information Element	Type/Reference	Presence	Format	Length
Message type	Message type	М	V	1
0 11	18.2			
IMSI	IMSI	М	TLV	6-10
	18.4.10			
TMSI	TMSI	0	TLV	6
	18.4.23			
PTMSI	PTMSI	0	TLV	6
	18.4.20			
IMEI	IMEI	0	TLV	10
	18.4.8			
IMEISV	IMEISV	0	TLV	10
	18.4.9			
Cell global identity	Cell global identity	0	TLV	10
	18.4.1			
Location information age	Location information age	0	TLV	4
-	18.4.15			
Mobile station state	Mobile station state	0	TLV	3
	18.4.19			
Service area identification	Service area identification	0	TLV	9
	18.4.21b			

### 17.1.16.1 IMEI

This information element should be included if it was requested in the BSSAP+-MS-INFORMATION-REQUEST message and if this information is obtainable.

### 17.1.16.2 IMIESV

This information element should be included if it was requested in the BSSAP+-MS-INFORMATION-REQUEST message and if this information is obtainable.

### 17.1.16.3 Cell global identity (A/Gb mode only)

In A/Gb mode, cell global identity where the MS was in the last radio contact.

This information element should be included if it was requested in the BSSAP+-MS-INFORMATION-REQUEST message and if this information is obtainable.

### 17.1.16.4 Location information age

Time in minutes since the MS last established a radio transaction.

This information element should be included if it was requested in the BSSAP+-MS-INFORMATION-REQUEST message and if this information is obtainable.

## 17.1.16.5 Mobile station state

This information element should be included in this message, irrespective of the information requested.

## 17.1.16.6 TMSI

This information element should be included if it was requested in the BSSAP+-MS-INFORMATION-REQUEST message and if this information is obtainable.

## 17.1.16.7 Service area identification (Iu mode only)

In Iu mode, service area identification where the MS was in the last radio contact.

This information element should be included if it was requested in the BSSAP+-MS-INFORMATION-REQUEST message and if this information is obtainable.

# 17.1.17 BSSAP+-MS-UNREACHABLE message

This message is sent from the SGSN to the VLR to indicate that, for example, paging could not be performed because the MS is marked as unreachable at the SGSN.

Information Element	Type/Reference	Presence	Format	Length
Message type	Message type	М	V	1
	18.2			
IMSI	IMSI	М	TLV	6-10
	18.4.10			
Gs Cause	Gs Cause	М	TLV	3
	18.4.7			

### Table 17.1.17/3GPP TS 29.018: BSSAP+-MS-UNREACHABLE message content

## 17.1.17.1 Gs Cause

The value part which is typically sent for this information element in this message is 'MS unreachable'.

# 17.1.18 BSSAP+-PAGING-REJECT message

This message is sent from the SGSN to the VLR to indicate that the delivery of a previous BSSAP+-PAGING-REQUEST message has failed.

Table 17.1.18	3/3GPP TS 29.018	: BSSAP+-PAGING-RE	JECT message content
---------------	------------------	--------------------	----------------------

Information Element	Type/Reference	Presence	Format	Length
Message type	Message type 18.2	М	V	1
IMSI	IMSI 18.4.10	М	TLV	6-10
Gs Cause	Gs Cause 18.4.7	М	TLV	3

# 17.1.19 BSSAP+-PAGING-REQUEST message

This message is sent from the VLR to the SGSN and contains sufficient information to allow the paging message to be transmitted by the correct cells at the correct time.

Information Element	Type/Reference	Presence	Format	Length
Message type	Message type 18.2	М	V	1
IMSI	IMSI 18.4.10	М	TLV	6-10
VLR number	VLR number 18.4.26	М	TLV	5-11
TMSI	TMSI 18.4.23	0	TLV	6
Location area identifier	Location area identifier 18.4.14	0	TLV	7
Channel needed	Channel needed 18.4.2	0	TLV	3
eMLPP Priority	eMLPP Priority 18.4.4	0	TLV	3
Global CN-Id	Global CN-Id 18.4.27	0	TLV	7

Table 17.1.19/3GPP TS 29.018: BSSAP+-PAGING\_REQUEST message content

## 17.1.19.1 TMSI

This element is omitted in the exceptional case where the IMSI is used instead of the TMSI as a paging address at the radio interface.

### 17.1.19.2 Location area identifier

If the location area identifier is not included, then the SGSN shall page the MS in all the cells served by the VLR and the SGSN, unless the SGSN has reliable information about the location of the MS.

### 17.1.19.3 Channel needed

If the Channel needed Information Element is not present, then the default value is assumed to be "any channel".

### 17.1.19.4 eMLPP priority

This information element may be included when the subscriber has a subscription for eMLPP.

### 17.1.19.5 Global CN-Id

If the network supports the Intra Domain Connection of RAN Nodes to multiple CN Nodes functionality, this information element shall be included when MSC/VLR initiates paging by IMSI, via the Gs interface.

## 17.1.20 BSSAP+-RESET-ACK message

This message is sent from the SGSN or the VLR to acknowledge a previous BSSAP+-RESET-INDICATION message. This message indicates that all the associations to the VLR or the SGSN have been be marked as invalid.

The sending entity (either SGSN or VLR) includes its identity in the BSSAP+-RESET-ACK message.

Information Element	Type/Reference	Presence	Format	Length
Message type	Message type 18.2	М	V	1
SGSN number	SGSN number 18.4.22	С	TLV	5-11
VLR number	VLR number 18.4.26	С	TLV	5-11

### 17.1.20.1 SGSN number

If the SGSN is the sending entity, then it shall indicate its address by including its SGSN number Information Element. Otherwise (i.e. if the VLR is the sending entity), then the SGSN number Information Element shall not be included.

## 17.1.20.2 VLR number

If the VLR is the sending entity, then it shall indicate its address by including its VLR number Information Element. Otherwise (i.e. if the SGSN is the sending entity), then the VLR number Information Element shall not be included.

# 17.1.21 BSSAP+-RESET-INDICATION message

This message is sent from the VLR to the SGSN to indicate that a failure in the VLR has occurred and all the associations to the VLR shall be marked as invalid.

This message is also sent from the SGSN to the VLR to indicate that a failure in the SGSN has occurred and all the associations to the SGSN shall be marked as invalid.

The sending entity (either SGSN or VLR) includes its identity in the BSSAP+-RESET-INDICATION message.

Information Element	Type/Reference	Presence	Format	Length
Message type	Message type 18.2	М	V	1
SGSN number	SGSN number 18.4.22	С	TLV	5-11
VLR number	VLR number 18.4.26	С	TLV	5-11

### Table 17.1.21/3GPP TS 29.018: BSSAP+-RESET-INDICATION message content

### 17.1.21.1 SGSN number

If the SGSN is the sending entity, then it shall indicate its address by including its SGSN number Information Element. Otherwise (i.e. if the VLR is the sending entity), then the SGSN number Information Element shall not be included.

## 17.1.21.2 VLR number

If the VLR is the sending entity, then it shall indicate its address by including its VLR number Information Element. Otherwise (i.e. if the SGSN is the sending entity), then the VLR number Information Element shall not be included.

# 17.1.22 BSSAP+-TMSI-REALLOCATION-COMPLETE message

This message is sent by the SGSN to the VLR to indicate that TMSI reallocation on the MS has been successfully completed.

Table 17.1.22/3GPP TS 29.018: BSSAP+-TMSI-REALLOCATION-COMPLETE message c	ontent
---	--------

Information Element	Type/Reference	Presence	Format	Length
Message type	Message type 18.2	М	V	1
IMSI	IMSI 18.4.10	М	TLV	6-10
Cell global identity	Cell global identity 18.4.1	0	TLV	10
Service area identification	Service area identification 18.4.21b	0	TLV	9

## 17.1.22.1 Cell global identity (A/Gb mode only)

The SGSN shall include the cell global identity where the Mobile Station was in the last radio contact.

## 17.1.22.2 Service area identification (lu mode only)

In Iu mode, the SGSN should include the Service area identification where the mobile was in the last radio contact.

# 17.1.23 BSSAP+-UPLINK-TUNNEL-REQUEST message

This message is sent from the SGSN to the non-GSM MSC/VLR to convey the tunneling payload received from the MS identified by the specified IMSI.

### Table 17.1.23/3GPP TS 29.018: BSSAP+-UPLINK-TUNNEL-REQUEST message content

Information Element	Type/Reference	Presence	Format	Length
Message type	Message type	М	V	1
	18.2			
IMSI	IMSI	М	TLV	6-10
	18.4.10			
SGSN number	SGSN number	М	TLV	5-11
	18.4.22			
Uplink Tunnel Payload Control and	Uplink Tunnel Payload Control and	М	TLV	3-223
Info	Info			
	18.4.25			

# 18 Message format and information element coding

This clause specifies the coding of the Information Elements used in by the BSSAP+ protocol. The spare bits in the coding of an IE shall be set to zero by the sender and shall be ignored by the receiver.

All unassigned codes (whether omitted or explicitly *Unassigned* in the text) shall be treated as unknown (see clause 16).

# 18.1 Overview

# 18.2 Message type

Message type uniquely identifies the message being sent. It is a single octet element, mandatory in all messages.

Table 18.2/3GPP TS 29.018: Message type information element

87654321	Message type	Reference
00000000	Unassigned: treated as an unknown Message type.	18 and 16
0000001	BSSAP+-PAGING-REQUEST	17.1.19
00000010	BSSAP+-PAGING-REJECT	17.1.18
0000011		
to	Unassigned: treated as an unknown Message type.	18 and 16
00000110		
00000111	BSSAP+-DOWNLINK-TUNNEL-REQUEST	17.1.4
00001000	BSSAP+-UPLINK-TUNNEL-REQUEST	17.1.23
00001001	BSSAP+-LOCATION-UPDATE-REQUEST	17.1.11
00001010	BSSAP+-LOCATION-UPDATE-ACCEPT	17.1.9
00001011	BSSAP+-LOCATION-UPDATE-REJECT	17.1.10
00001100	BSSAP+-TMSI-REALLOCATION-COMPLETE	17.1.22
00001101	BSSAP+-ALERT-REQUEST	17.1.3
00001110	BSSAP+-ALERT-ACK	17.1.1
00001111	BSSAP+-ALERT-REJECT	17.1.2
00010000	BSSAP+-MS-ACTIVITY-INDICATION	17.1.14
00010001	BSSAP+-GPRS-DETACH-INDICATION	17.1.6
00010010	BSSAP+-GPRS-DETACH-ACK	17.1.5
00010011	BSSAP+-IMSI-DETACH-INDICATION	17.1.8
00010100	BSSAP+-IMSI-DETACH-ACK	17.1.7
00010101	BSSAP+-RESET-INDICATION	17.1.21
00010110	BSSAP+-RESET-ACK	17.1.20
00010111	BSSAP+-MS-INFORMATION-REQUEST	17.1.15
00011000	BSSAP+-MS-INFORMATION-RESPONSE	17.1.16
00011001	Unassigned: treated as an unknown Message type.	18 and 16
00011010	BSSAP+-MM-INFORMATION-REQUEST	17.1.12
00011101	BSSAP+-MOBILE-STATUS	17.1.13
00011110	Unassigned: treated as an unknown Message type.	18 and 16
00011111	BSSAP+-MS-UNREACHABLE	17.1.17

# 18.3 Information Element Identifiers

The next list shows the coding of the Information Element Identifiers used in the present document.

Table 18.3/3GPP TS 29.018: Information Element Identifier coding
--

87654321	Information element	Reference
0000001	IMSI	18.4.10
0000010	VLR number	18.4.26
0000011	TMSI	18.4.23
00000100	Location area identifier	18.4.14
00000101	Channel Needed	18.4.2
00000110	eMLPP Priority	18.4.4
00000111	TMSI status	18.4.24
00001000	Gs cause	18.4.7
00001001	SGSN number	18.4.22
00001010	GPRS location update type	18.4.6
00001011	Global CN-Id	18.4.27
00001100	Unassigned: treated as an unknown IEI.	18 and 16
00001101	Mobile station classmark 1	18.4.18
00001110	Mobile identity	18.4.17
00001111	Reject cause	18.4.21
00010000	IMSI detach from GPRS service type	18.4.11
00010001	IMSI detach from non-GPRS service type	18.4.12
00010010	Information requested	18.4.13
00010011	PTMSI	18.4.20
00010100	IMEI	18.4.8
00010101	IMEISV	18.4.9
00010110	Unassigned: treated as an unknown IEI.	18 and 16
00010111	MM information	18.4.16
00011000	Cell Global Identity	18.4.1
00011001	Location information age	18.4.15
00011010	Mobile station state	18.4.19
00011011	Erroneous message	18.4.5
00011100	Downlink Tunnel Payload Control and Info	18.4.3
00011101	Uplink Tunnel Payload Control and Info	18.4.25
00011110	Service Area Identification	18.4.21b
00011111	TMSI based NRI container	18.4.28
00100000		
to	Unassigned: treated as an unknown IEI.	18 and 16
11111111		

# 18.3a Length indicator

The length indicator of the information elements consists of one octet and contains the binary encoding of the number of octets of the value part in the information elements.

# 18.4 Information elements

# 18.4.1 Cell global identity

This information element uniquely identifies one cell.

	8	7	6	5	4	3	2	1				
Octet 1		IEI										
Octet 2		Length indicator										
Octet 3	The res	The rest of the information element is coded as the the value part										
to						P TS 48.						
Octet 10	inclu	uding 3G	PP TS 4	18.018 IE	I and 30	GPP TS 4	18.018 le	ngth				
				indic	ator).							

Figure 18.4.1/3GPP TS 29.018: Cell global identity IE

## 18.4.2 Channel needed

The purpose of the *Channel Needed* information element is to indicate which type of channel is needed for the transaction linked to the paging procedure.

	8	7	6	5	4	3	2	1			
Octet 1		IÉI									
Octet 2		Length indicator									
Octet 3	The res	t of the ir	nformatic	on eleme	nt is cod	ed as the	e IEI part	and the			
	val	value part of the Channel Needed IE defined in 3GPP TS									
				44.018	6 [11a].						

Figure 18.4.2/3GPP TS 29.018: Channel needed IE

## 18.4.3 Downlink Tunnel Payload Control and Info

This information element is used to convey the payload of octets to be delivered to the identified mobile.

	8	7	6	5	4	3	2	1				
Octet 1		IEI										
Octet 2	Length indicator											
Octet 3	Spare	TOM	Protoco	I Discrim	E	Tunnel Priority						
Octet 4 to Octet n	Spare TOM Protocol Discriminator E Tunnel Priority Tunnel payload											

TOM Protocol Discriminator:Identifies the protocol using tunnelling of non-GSM signalling. For coding, see<br/>3GPP TS 44.064 [12].E:Cipher Request. When set to 1 indicates that the SGSN shall cipher the payload, when<br/>set to 0 indicates that the SGSN shall not cipher the payload.Tunnel Priority:Indicates the priority of the Tunnel Payload. For coding, see table 20.1: Association<br/>between Tunnel Priority and LLC SAPs.

### Figure 18.4.3/3GPP TS 29.018: Downlink Tunnel Payload Control and Info IE

## 18.4.4 eMLPP Priority

This element indicates the eMLPP-Priority.

	8	7	6	5	4	3	2	1				
Octet 1		IEI										
Octet 2	Length indicator											
Octet 3	the	eMLPP-	Priority II	E defined	l in 3GP I and 30	oded as tl P TS 48. SPP TS 4	008 [14]	(not				

Figure 18.4.4/3GPP TS 29.018: eMLPP Priority IE

## 18.4.5 Erroneous message

The Erroneous message IE is a TLV IE that encapsulates the message in error.

	8	7	6	5	4	3	2	1			
Octet 1		IEI									
Octet 2		Length indicator									
Octet 3											
-		Erroneous message including the message type.									
Octet n				-	-						
NOTE:		the size of the erroneous message including the message type xceeded 255 octets, only the first 255 octets are included.									

#### Figure 18.4.5/3GPP TS 29.018: Erroneous message IE

## 18.4.6 GPRS location update type

The purpose of the GPRS location update type information element is to indicate to the VLR whether an IMSI attach or a normal location update has been performed by the MS.

	8	7	6	5	4	3	2	1		
Octet 1		IEI								
Octet 2		Length indicator								
Octet 3		GPRS location update type value								

Figure 18.4.6/3GPP TS 29.018: GPRS location update type IE

### Table 18.4.6/3GPP TS 29.018: GPRS location update type IE value part

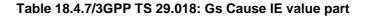
GPRS locatio	n update type value (octet 3)
Bits	
87654321	
000000000	) Shall not be sent in this version of the protocol. If received, shall be treated as '00000010'.
00000001	IMSI attach
00000010	) Normal location update
00000011	Shall not be sent in this version of the protocol. If received, to shall be treated as 00000010'.
То	
11111111	

## 18.4.7 Gs cause

The purpose of the value part of the Gs Cause information element is to indicate an error to the receiving entity. This could be a protocol data error or to indicate to the VLR the reason why a paging procedure could not be performed.

	8	7	6	5	4	3	2	1		
Octet 1		IEI								
Octet 2		Length indicator								
Octet 3		Gs Cause value								

Figure 18.4.7/3GPP TS 29.018: Gs Cause IE



Gs Cause value	(octet 3)
Bits	(0
87654321	
$0\ 0\ 0\ 0\ 0\ 0\ 0\ 0$	Normal, unspecified in this version of the protocol.
$0\ 0\ 0\ 0\ 0\ 0\ 0\ 1$	IMSI detached for GPRS services
$0\ 0\ 0\ 0\ 0\ 0\ 1\ 0$	IMSI detached for GPRS and non-GPRS services
$0\ 0\ 0\ 0\ 0\ 0\ 1\ 1$	IMSI unknown
00000100	IMSI detached for non-GPRS services
$0\ 0\ 0\ 0\ 0\ 1\ 0\ 1$	IMSI implicitly detached for non-GPRS services
00000110	MS unreachable
00000111	Message not compatible with the protocol state
00001000	Missing mandatory information element
$0\ 0\ 0\ 0\ 1\ 0\ 0\ 1$	Invalid mandatory information
$0\ 0\ 0\ 0\ 1\ 0\ 1\ 0$	Conditional IE error
$0\ 0\ 0\ 0\ 1\ 0\ 1\ 1$	Semantically incorrect message
00001100	Message unknown
$0\ 0\ 0\ 0\ 1\ 1\ 0\ 1$	Address error
00001110	TOM functionality not supported
00001111	Ciphering request cannot be accommodated
$0\ 0\ 0\ 1\ 0\ 0\ 0$	
to	Normal, unspecified in this version of the protocol
11111111	

NOTE: *'Normal, unspecified*' has the same meaning than in 3GPP TS 24.008 [11], informative Annex H (UMTS specific cause values for call control). It is used to report a normal event, and should not be interpreted as syntactically incorrect nor unknown if received.

## 18.4.8 IMEI

The IMEI is coded as a sequence of BCD digits, compressed two into each octet. The IMEI consists of 15 digits (see 3GPP TS 23.003 [5]).

	8	7	6	5	4	3	2	1			
octet 1		IEI									
octet 2		length indicator									
octet 3		dig	git 2			dig	jit 1				
octet 4		dig	git 4		digit 3						
octet 5		dig	git 6		digit 5						
octet 6		dig	git 8		digit 7						
octet 7		dig	it 10			dig	jit 9				
octet 8		dig	it 12			digi	t 11				
octet 9		dig	it 14		digit 13						
octet 10	1	1	1	1	0	0	0	0			

Figure 18.4.8/3GPP TS 29.018: IMEI IE

## 18.4.9 IMEISV

The IMEISV is coded as a sequence of BCD digits, compressed two into each octet. The IMEISV consists of 16 digits (see 3GPP TS 23.003 [5]).

	8	7	6	5	4	3	2	1			
octet 1		IEI									
octet 2		length indicator									
octet 3		dig	jit 2		digit 1						
octet 4		dig	jit 4		digit 3						
octet 5		dig	jit 6		digit 5						
octet 6		dig	jit 8		digit 7						
octet 7		digi	it 10		digit 9						
octet 8		digi	it 12		digit 11						
octet 9		digi	it 14		digit 13						
octet 10		digi	it 16		digit 15						

#### Figure 18.4.9/3GPP TS 29.018: IMEISV IE

## 18.4.10 IMSI

The IMSI is coded as a sequence of BCD digits, compressed two into each octet. This is a variable length element, and includes a length indicator. The IMSI is defined in 3GPP TS 23.003 [5]. It shall not exceed 15 digits (see 3GPP TS 23.003 [5]).

	8	7	6	5	4	3	2	1		
Octet 1		IEI								
Octet 2		Length indicator								
Octet 3		IMSI (	digit 1		* parity	0	0	1		
Octet 4		IMSI digit 3 IMSI digit 2								
Octet 4+x		IMSI d	igit i+1			IMSI	digit i			

#### Figure 18.4.10/3GPP TS 29.018: IMSI IE

Where x = (i-2)/2 and i is always even

- \* The value of the parity bit (bit 4 in octect 3) indicates:
  - 0 Even number of IMSI digits;
  - 1 Odd number of IMSI digits;

If the number of IMSI digits is even then bits 5 to 8 of the last octet shall be filled with an end mark coded as 1111.

## 18.4.11 IMSI detach from GPRS service type

The purpose of the IMSI detach from GPRS service type information element is to indicate to the VLR the type of IMSI detach from GPRS service performed by the MS or the SGSN.

	8	7	6	5	4	3	2	1		
Octet 1		IEI								
Octet 2		Length indicator								
Octet 3		IMS	l detach	from GP	RS servi	ce type v	/alue			

Figure 18.4.11/3GPP TS 29.018: IMSI detach from GPRS service type IE

Table 18.4.11/3GPP TS 29.018: IMSI detach from GPRS service type IE value part

IMSI detach from GPRS	service type value (octet 3)
Bits	
87654321	
0000000000000 Interpreter	d as <i>reserved</i> in this version of the protocol
00000001 Network i	nitiated IMSI detach from GPRS service
00000010 MS initiat	ed IMSI detach from GPRS service
00000011 GPRS ser	vices not allowed
00000100	
to Interpreted	as <i>reserved</i> in this version of the protocol
11111111	

## 18.4.12 IMSI detach from non-GPRS service type

The purpose of the IMSI detach from non-GPRS service type information element is to indicate to the VLR if the type of IMSI detach from non-GPRS service was explicitly performed by the MS or implicitly performed by the SGSN.

	8	7	6	5	4	3	2	1			
Octet 1		IEI									
Octet 2		Length indicator									
Octet 3		IMSI detach from non-GPRS service type value									

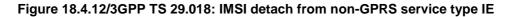


Table 18.4.12/3GPP TS 29.018: IMSI detach from non-GPRS service type IE value part

Bits	m non-GPRS service type value (octet 3)
87654321	
000000000	Interpreted as <i>reserved</i> in this version of the protocol
00000001	Explicit MS initiated IMSI detach from non-GPRS service
0000010	Combined explicit MS initiated IMSI detach from GPRS and non-GPRS services
0000011	Implicit SGSN initiated IMSI detach from GPRS and non-GPRS services
00000100	
to	Interpreted as <i>reserved</i> in this version of the protocol
11111111	•

## 18.4.13 Information requested

The Information requested IE is a TLV IE that indicates to the SGSN the type of information requested by the VLR. The coding of the V field is as follows.

	8	7	6	5	4	3	2	1		
Octet 1		IEI								
Octet 2		Length indicator								
Octet 3		Information requested value								

Figure 18.4.13/3GPP TS 29.018: Information requested IE

Information rad	uppeted value (potet 2)
1	uested value (octet 3)
Bits	
87654321	
000000000	Interpreted as Not supported in this version of the protocol.
$0\ 0\ 0\ 0\ 0\ 0\ 1$	PTMSI
$0\ 0\ 0\ 0\ 0\ 0\ 1\ 0$	IMEI
$0\ 0\ 0\ 0\ 0\ 0\ 1\ 1$	IMEISV
$0\ 0\ 0\ 0\ 0\ 1\ 0\ 0$	PTMSI and IMEI
$0\ 0\ 0\ 0\ 0\ 1\ 0\ 1$	PTMSI and IMEISV
00000110	IMEI and IMEISV
$0\ 0\ 0\ 0\ 0\ 1\ 1\ 1$	PTMSI, IMEI, and IMEISV
$0\ 0\ 0\ 0\ 1\ 0\ 0\ 0$	Mobile location information
$0\ 0\ 0\ 0\ 1\ 0\ 0\ 1$	TMSI
$0\ 0\ 0\ 0\ 1\ 0\ 1\ 0$	Interpreted as Not supported in this version of the protocol.
to	
11111111	

Table 18.4.13/3GPP TS 29.018: Information requested IE value part

NOTE: The behaviour of the receiver in the case of a *Not supported* value is described in clause 14.3, *Procedures in the SGSN*.

# 18.4.14 Location area identifier

This element uniquely identifies one Location Area.

	8	7	6	5	4	3	2	1		
Octet 1		IÉI								
Octet 2		Length Indicator								
Octet 3		The rest of the information element is coded as the value part of								
-	the loca	ation are	a identifi	er IE defi	ned in 3	GPP TS	48.018 [	15] (not		
Octer 7	inclu	including 3GPP TS 48.018 IEI and 3GPP TS 48.018 length								
		-		indica	ator).					

Figure 18.4.14/3GPP TS 29.018: Location area identifier IE

## 18.4.15 Location information age

The Location information age IE is a TLV IE that indicates the elapsed time in minutes since the last network contact of the mobile station.

	8	7	6	5	4	3	2	1	
Octet 1		IEI							
Octet 2		Length indicator							
Octet 3		The rest of the IE is coded as the value part of the							
Octet 4	AgeOf	Location	Informat	ion as sp	ecified i	n 3GPP	TS 29.00	2 [17].	

Figure 18.4.15/3GPP TS 29.018: Location information age IE

# 18.4.16 MM information

The MM information IE is a TLV IE that encapsulates the user information that the SGSN forwards to the MS.

	8	7	6	5	4	3	2	1		
Octet 1		IEI								
Octet 2		Length Indicator								
Octet 3	User	User information: This field is composed of one or more of the								
-	informa	tion elen	nents of t	the MM in	nformatio	on messa	age as de	efined in		
Octet n	3GPP	TS 24.0	08 [11], e	excluding	the Pro	tocol dise	criminato	r, Skip		
	indicat	indicator and Message type. This field includes the IEI and length								
		indic	atior of t	he other	informat	ion elem	ents.	-		

### Figure 18.4.16/3GPP TS 29.018: MM information IE

## 18.4.17 Mobile identity

The purpose of the *Mobile identity* information element is to provide either:

- The International Mobile Subscriber Identity (IMSI);
- The Temporary Mobile Subscriber Identity (TMSI);
- The International Mobile Equipment Identity (IMEI); or
- The International Mobile Equipment Identity together with the Software Version number (IMEISV).

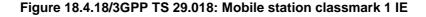
	8	7	6	5	4	3	2	1
Octet 1					ΞI			
Octet 2		Length Indicator						
Octet 3			e informa					
-	the mot	the mobile identity IE defined in 3GPP TS 24.008 [11] (not including						
Octet n	3GF	PP TS 2	4.008 IEI	and 3GF	P TS 24	.008 leng	gth indica	ator).

Figure 18.4.17/3GPP TS 29.018: Mobile identity IE

## 18.4.18 Mobile station classmark 1

The purpose of the *Mobile Station Classmark 1* information element is to provide the network with information concerning aspects of high priority of the mobile station equipment.

	8	7	6	5	4	3	2	1		
Octet 1		IÉI								
Octet 2		Length indicator								
Octet 3	The re	est of the	informat	tion elem	ent is co	ded as th	ne value	part of		
	the mol	the mobile station classmark 1 IE defined in 3GPP TS 24.008 [11]								
			(not inclu	iding 3GI	PP TS 24	4.008 IEI	)			



## 18.4.19 Mobile station state

The Mobile station state IE is a TLV IE that indicates to the VLR the GMM and GSM states of the MS in the SGSN. The coding of the V field is as follows.

	8	7	6	5	4	3	2	1
Octet 1		IEI						
Octet 2		Length indicator						
Octet 3	Mobile station state value							

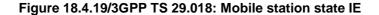


Table 18.4.19/3GPP TS 29.018: Mobile station state IE value part

Bits	
87654321	
00000000	IDLE or PMM-DETACHED
00000001	STANDBY or PMM-IDLE, 0 PDP contexts active
00000010	STANDBY or PMM-IDLE, 1 or more PDP
	contexts active
00000011	SUSPENDED, 0 PDP contexts active
00000100	SUSPENDED, 1 or more PDP contexts active
00000101	READY or PMM-CONNECTED, 0 PDP contexts
	active
00000110	READY or PMM-CONNECTED, 1 or more PDP
	contexts active
00000111	IMSI unknown
00001000	Information requested not supported
00001001	Shall not be sent in this version of the protocol.
to	If received, shall be treated as '00001000'.
11111111	

# 18.4.20 PTMSI

The PTMSI consists of 4 octets. It can be coded using a full hexadecimal representation (see 3GPP TS 23.003 [5]).

	8	7	6	5	4	3	2	1		
octet 1		IEI								
octet 2		length indicator								
octet 3	PTMSI octet 1									
octet 4				PTMSI	octet 2					
octet 5	PTMSI octet 3									
octet 6		PTMSI octet 4								

Figure 18.4.20/3GPP TS 29.018: PTMSI IE

## 18.4.21 Reject cause

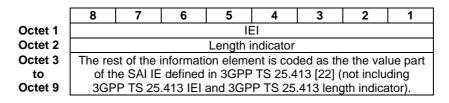
The purpose of the *Reject Cause* information element is to indicate the reason why a request from the mobile station is rejected by the network.

	8	7	6	5	4	3	2	1	
Octet 1		IÉI							
Octet 2		Length Indicator							
Octet 3		The rest of the information element is coded as the value part of the reject cause IE defined in 3GPP TS 24.008 [11], not including 3GPP TS 24.008 IEL							

### Figure 18.4.21/3GPP TS 29.018: Reject cause IE

## 18.4.21b Service Area Identification

This information element uniquely identifies one service area.



### Figure 18.4.27/3GPP TS 29.018: Service Area Identification IE

## 18.4.22 SGSN number

The SGSN number is coded as a sequence of TBCD digits (as specified in 3GPP TS 29.002 [17]), compressed two into each octet. The Number is in international E.164 format as indicated by Octet 3 which coding is specified in 3GPP TS 29.002 [17]. This is a variable length information element, and includes a length indicator. The value part of the SGSN number information element (not including IEI, Length indicator and Octet 3) shall not exceed 15 digits.

	8	7	6	5	4	3	2	1	
Octet 1		IEI							
Octet 2	Length indicator								
Octet 3	1	0	0	1	0	0	0	1	
Octet 4	digit 2 digit 1								
Octet n		digit	t i+1			dig	git i		

Figure 18.4.22/3GPP TS 29.018: SGSN number IE

## 18.4.23 TMSI


The TMSI consists of 4 octets. It can be coded using a full hexadecimal representation (see 3GPP TS 23.003 [5]).

	8	7	6	5	4	3	2	1	
octet 1		IÉI							
octet 2		length indicator							
octet 3	TMSI octet 1								
octet 4		TMSI octet 2							
octet 5	TMSI octet 3								
octet 6	TMSI octet 4								

#### Figure 18.4.23/3GPP TS 29.018: TMSI IE

## 18.4.24 TMSI status

The purpose of the TMSI status information element is to indicate to the VLR whether a valid TMSI is available in the MS.



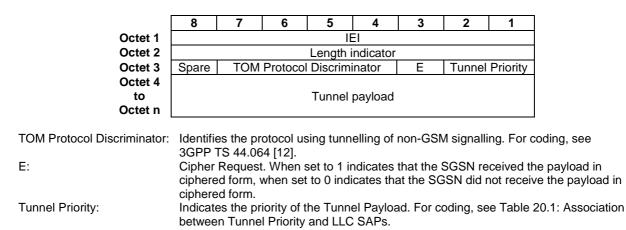
### Figure 18.4.24/3GPP TS 29.018: TMSI status IE

### Table 18.4.24/3GPP TS 29.018: TMSI status IE value part

TMSI flag (octet 3) Bit 1 0 no valid TMSI available 1 valid TMSI available Bits 2-8 in octet 3 are spare and shall be coded all equal to 0.

# 18.4.25 Uplink Tunnel Payload Control and Info

This information element is used to convey the payload of octets received from the mobile to the appropriate non-GSM MSC/VLR.



### Figure 18.4.25/3GPP TS 29.018: Upnlink Tunnel Payload Control and Info IE

## 18.4.26 VLR number

The VLR number is coded as a sequence of TBCD digits (as specified in 3GPP TS 29.002 [17]), compressed two into each octet. The Number is in international E.164 format as indicated by Octet 3 which coding is specified in 3GPP TS 29.002 [17]. This is a variable length information element, and includes a length indicator. The value part of the VLR number information element (not including IEI, length indicator and Octet 3), shall not exceed 15 digits.

	8	7	6	5	4	3	2	1	
Octet 1		IEI							
Octet 2		Length indicator							
Octet 3	1	0	0	1	0	0	0	1	
Octet 4		dig	jit 2		digit 1				
Octet n		digit i+1 digit i							

Table 18.4.26/3GPP TS 29.018: VLR number IE

## 18.4.27 Global CN-Id

The Global CN-Id consists of a PLMN-Id and a CN-Id, see 3GPP TS 23.003 [5]. The PLMN-Id consists of MCC and MNC coded according to Location Area Identification in 3GPP TS 24.008 [11]. The CN-Id is an integer defined by O&M. The least significant bit of the CN-Id field is bit 1 of octet 7 and the most significant bit is bit 8 of octet 6. If the CN-Id does not fill the field reserved for it, the rest of the bits are set to '0'.

### Table 18.4.27/3GPP TS 29.018: Global CN-Id IE

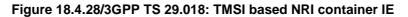
	8	7	6	5	4	3	2	1		
Octet 1										
Octet 2				Length	indicato	r				
Octet 3		¥								
Octet 4		PLMN-Id								
Octet 5		Coded as octets 2 to 4 of the Location Area Identification IE,								
	defined	in 3GPF	P TS 24.0	008 [11]	(not inclu	uding 3GF	PP TS 24	4.008 IE		
		and LAC).								
Octet 6										
Octet 7			CN-	Id (INTE	GER 0	4095)				

# 18.4.28 TMSI based NRI container

The purpose of the TMSI based NRI container information element is to allow the VLR to determine whether the MS has performed inter VLR mobility or intra VLR mobility when the VLR holds a current registration of the UE that could also exists at another VLR.

The TMSI based NRI container value value consists of 10 bits which correspond to bits 23 to 14 of the valid TMSI (3GPP TS 23.236 [26]).

	8	7	6	5	4	3	2	1		
Octet 1		IÈI								
Octet 2	Length Indicator									
Octet 3	The re	The rest of the information element is coded as the value part of								
-	the Network resource identifier container IE defined in 3GPP TS							PP TS		
Octet 4	24.008.									



# 18.4.29 Selected CN operator

The selected CN operator information element indicates the selected core network operator by the SGSN for the nonsupporting UE when CS domain is configured for gateway core network (GWCN). The selected CN operator information element is coded as shown in figure 18.4.29.

	8	7	6	5	4	3	2	1		
Octet 1		IEI								
Octet 2		Length indicator								
Octet 3	Code	Coded as octets 2 to 4 of the Location Area Identification IE,								
-	defined	defined in 3GPP TS 24.008 [11] (not including 3GPP TS 24.008 IEI								
Octet 5				and L	_AC).	-				

Figure 18.4.29/3GPP TS 29.018: Selected CN operator information element

# 19 List of system variables

# 19.1 Timers

This clause lists the management timers specified for the operation of the BSSAP+ protocol. All the implementation shall support the range of values specified below. The specific value of the timers shall be under the control of the operator.

Timer	Default	Timer	Granularity	Notes	Relation to other timers
name	value	range			
Τ5	-	2 s to 20 s	100 ms	Guards the Paging procedure at the VLR.	Value is correlated to DRX parameter Split PG CYCLE (max possible = 16 s) Default should be set acc. to max split cycle supported by the SGSN (operator choice)
T6-1	-	10 s to 90 s	1 s	Guards the Location Update procedure.	It should be higher than 2 times the maximum transmission time in the Gs interface, plus the supervision timer of the Update Location procedure [3GPP TS 29.002 [17]]
T6-2	40 s	5 s to 60 s	1 s	Guards the TMSI reallocation procedure.	It should be higher than 2 times the maximum transmission time in the Gs interface, plus 4 times T3350 [3GPP TS 24.008 [11]]
Τ7	4 s	1 s to 30 s	1 s	Guards the Non-GPRS alert procedure.	None.
T8	4 s	1s to 30 s	1 s	Guards the Explicit IMSI detach from GPRS services procedure.	None.
T9	4 s	1-30 s	1 s	Guards the Explicit IMSI detach from non-GPRS services procedure.	None.
T10	4 s	1-30 s	1 s	Guards the Implicit IMSI detach from non-GPRS services procedure.	None.
T11	4 s	1-120 s	1 s	Guards the VLR reset procedure.	None.
T12-1	-	8 - 60x384+8 s	1 min	Controls the resetting of the 'SGSN-Reset' variable.	It should be longer than the longest Periodic RAU timer running on the SGSN, plus the transmission delay on the radio interface.
T12-2	4 s	1-120 s	1 sec	Guards the SGSN reset procedure.	None.
T14	-	4-36 s	1 s	Guards the MS Information procedure.	None
NOTE:	The De	fault value is	the recommer	nded value.	

Table 19.1/3GPP TS 29.018: Management Timers

# 19.2 Retry counters

This clause lists the management retry counters specified for the operation of the BSSAP+ protocol. The values indicated are recommended values.

Retry mnemonic	Retry value	Notes
N7	2	Recommended value
N8	2	Recommended value
N9	2	Recommended value
N10	2	Recommended value
N11	2	Recommended value
N12	2	Recommended value

### Table 19.2/3GPP TS 29.018: Management Retry counters

# 20 Procedures for Tunnelling Non-GSM Signalling

This procedure is used to tunnel non-GSM signalling messages between an MS and a non-GSM MSC/VLR.

# 20.1 Procedures in the non-GSM MSC/VLR

When the non-GSM MSC/VLR has a message to be tunnelled to an MS, whose Gs state is not Gs-NULL, it shall send a BSSAP+-DOWNLINK-TUNNEL-REQUEST message to the SGSN associated with the MS. If LLC ciphering is required, the cipher request field E shall be set to 1. The Tunnel Priority field for the payload shall be set as required. On receiving a BSSAP+-UPLINK-TUNNEL-REQUEST message from an SGSN, the action taken by the non-GSM MSC/VLR is technology dependent.

# 20.2 Procedures in the SGSN

A message received by the SGSN from an MS or sent by the SGSN to an MS on one of the Tunneling of Messages (TOM) LLC SAPs is called a *TOM Protocol Envelope* (see 3GPP TS 44.064 [12]). The *TOM Protocol Envelope* is composed of the *TOM Protocol Header* immediately followed by a *Message Capsule*.

Upon receipt of a *TOM Protocol Envelope* with a *TOM Protocol Header* indicating the presence of one or more non-GSM signalling messages, the SGSN shall determine the non-GSM MSC/VLR to which the *Message Capsule* in the *TOM Protocol Envelope* shall be forwarded. The SGSN shall make this determination based upon the RAI of the MS, the *TOM Protocol Discriminator* field in the *TOM Protocol Header*, and *TOM Protocol Discriminator* specific information in the remaining octets (if any) in the *TOM Protocol Header*. The SGSN shall then forward a BSSAP+-UPLINK-TUNNEL-REQUEST message to the selected non-GSM MSC/VLR with the received *Message Capsule* in the *Tunnel Payload* field. The *Protocol Discriminator* field in the BSSAP+-UPLINK-TUNNEL-REQUEST message shall be set based on the *TOM Protocol Discriminator* in the *TOM Protocol Envelope*. *Tunnel Priority* field in the BSSAP+-UPLINK-TUNNEL-REQUEST message shall be set based on the *TOM Protocol Discriminator* in the *TOM Protocol Envelope*. *Tunnel Priority* field in the BSSAP+-UPLINK-TUNNEL-REQUEST message shall be set based on the *TOM Protocol Discriminator* in the *TOM Protocol Envelope*. *Tunnel Priority* field in the BSSAP+-UPLINK-TUNNEL-REQUEST message shall be set based on the LLC SAP on which the *TOM Protocol Envelope* was received. The *E* field shall be set to 1 if the *TOM Protocol Envelope* was received by the LLC in ciphered form, otherwise it shall be set to 0.

Upon receipt of a BSSAP+-DOWNLINK-TUNNEL-REQUEST message from a non-GSM MSC/VLR, the SGSN shall construct a *TOM Protocol Envelope* by mapping the *Tunnel Payload* field to the *Message Capsule* portion of the *TOM Protocol Envelope*. The *TOM Protocol Header* shall be constructed based on the *Protocol Discriminator* in the BSSAP+-DOWNLINK-TUNNEL-REQUEST message. The SGSN shall then send the *TOM Protocol Envelope* to the MS on a specific LLC SAP. That LLC SAP shall be determined by the *Tunnel Priority* field in the BSSAP+-DOWNLINK-TUNNEL-REQUEST message. LLC ciphering shall be enabled or disabled based upon the value of the *E* field in this message. If the SGSN is unable to send the *TOM Protocol Envelope* to the indicated MS for any reason, including the inability to accommodate the ciphering request as indicated in the BSSAP+-DOWNLINK-TUNNEL-REQUEST message, then it shall send a BSSAP+-MOBILE-STATUS message to the non-GSM MSC/VLR with an appropriate *Gs Cause* code.

The association between the LLC SAPs and the *Tunnel Priority* shall be as in the following table, where 00 is top-most priority and 11 is lowest priority.

Tunnel Priority	LLC SAP
00	TOM2
01	Not defined
10	TOM8
11	Not defined

# Annex A (informative): Change history

TSG CN#	Spec	Version	CR	New Version	Subject	Comment/TSG doc#/Date
Apr 1999	GSM 29.018	6.3.0				Transferred to 3GPP CN1
CN#03	29.018			3.0.0		Approved at CN#03
CN#4	29.018	3.0.0	001	3.1.0		Approved CN#4
CN#5	29.018	3.1.0	001	3.2.0	Gs Interface Changes to Support Tunnelling of non-GSM Messages	CR 001 were not implemented correctly in v 3.1.0,
CN#5	29.018	3.1.0	002	3.2.0	Clarification of the null RA and other corrections.	CR 002 were not implemented correctly in v 3.1.0,
CN#5	29.018	3.1.0	003	3.2.0	TMSI requested by the MSC trough the Gs interface	CR 003 were not implemented correctly in v 3.1.0,
CN#5	29.018	3.1.0	005	3.2.0	TMSI status indication	Approved in CN#5 as CR001r1, NP-99268
CN#5	29.018	3.1.0	006	3.2.0	Explicit IMSI detach, abnormal case SGSN side	Approved in CN#5 as CR002, NP-99268
CN#5	29.018	3.1.0	004	3.2.0	Clarify that no acknowledgement is made for TMSI deallocation	
CN#7	29.018	3.2.0	003r2	3.3.0	SGSN reaction upon a RAU request after VLR failure	NP-000091
CN#7	29.018	3.2.0	007r3	3.3.0	Introduction of the Service Area Identification	NP-000101
CN#7	29.018	3.2.0	009	3.3.0	Encoding of MS classmark in LUP Request	NP-000091
CN#9	29.018	3.3.0	010	3.4.0	Reject cause in case of expiry of T6-1	NP- 000441/ N1-000911
	29.018	3.4.0		3.4.1		editorial correction of misimplementation of CR010. A single quote is missing in the cause value in clause 6.2.4
CN#10	29.018	3.4.1	011	3.5.0	Terminology corrections	Cat F, WI=TEI, NP-000674/N1-001267 Also the specification refrence name is changed to 3GPP TS.
CN#11	29.018	3.5.0	012r1	3.6.0	Correction of length indication for Uplink and Downlink Tunnel Request message	NP-010126 03-2001
CN#11	29.018	3.6.0		4.0.0		Decision made in TSG CN#11 plenary to issue Rel- 4 version of the present document 03-2001
CN#13	29.018	4.0.0	014	4.1.0	Clarify that no acknowledgement is made for TMSI deallocation	Cat A, WI=GPRS, NP-010491 / N1-011170 09-2001
CN#13	29.018	4.0.0	016	4.1.0	Explicit IMSI detach, abnormal case SGSN side	Cat A, WI=GPRS, NP-010491 / N1-011172 09-2001
CN#13	29.018	4.0.0	018	4.1.0	Correction of the length of the Service Area Identification	Cat A, WI=GSM/UMTS Interworking, NP-010494 / N1-011174 09-2001
CN#14	29.018	4.1.0	020	4.2.0	Clarification of the periodic routing area update procedure	Cat A, WI=GPRS, NP-010646/ N1-011452 12-2001

CN#14 2 CN#14 2 CN#15 2	29.018 29.018 29.018 29.018 29.018 29.018 29.018	<ul> <li>4.1.0</li> <li>4.2.0</li> <li>4.2.0</li> <li>5.0.0</li> <li>5.1.0</li> <li>5.2.0</li> </ul>	023 024r1 025r1 028 031	4.2.0 5.0.0 5.1.0	Correction of the Location Update for non-GPRS service procedure Introduction of Global CN-ID definition Intra-Domain Connection of RAN Nodes to Multiple CN Nodes Addition of Mobile Station States for UMTS	Cat A, WI=TEI, NP-010653/ N1-011809 12-2001 Cat C, WI=IUFLEX, NP-010659/ N1-011992 12-2001 Cat C, WI=IUFLEX, NP-010659/ N1-011981 12-2001 Cat A, WI=GSM/UMTS interverking
CN#14 2 CN#15 2	29.018 29.018 29.018	4.2.0 5.0.0 5.1.0	025r1 028	5.0.0	definition Intra-Domain Connection of RAN Nodes to Multiple CN Nodes Addition of Mobile Station States for	NP-010659/ N1-011992 12-2001 Cat C, WI=IUFLEX, NP-010659/ N1-011981 12-2001 Cat A, WI=GSM/UMTS
CN#15 2	29.018 29.018	5.0.0	028	5.1.0	Nodes to Multiple CN Nodes Addition of Mobile Station States for	NP-010659/ N1-011981 12-2001 Cat A, WI=GSM/UMTS
	29.018	5.1.0				
CN#16 2			031			interworking, NP-020037/ N1-020201 03-2002
	29.018	520	1	5.2.0	Various clean-up of wrong references, as eg 24.008 instead of 44.018	Cat A, WI=TEI4, NP-020224/ N1-020855 06-2002
CN#18 2		0.2.0	032	5.3.0	Clarification of the coding of the Global CN-Id	Cat F, WI=IUFLEX, NP-020571/ N1-021978 12-2002
CN#20 2	29.018	5.3.0	033	5.4.0	Addition of IMEISV to BSSAP+- LOCATION-UPDATE-REQUEST message	Cat F, WI= LATE_UE, NP-030283/ N1-030709 06-2003
CN#21 2	29.018	5.4.0	038	5.5.0	Aligning IMEI in 29.018 with 23.003	Cat A, WI= TEI NP-030405 / N1-031041 09-2003
CN#21 2	29.018	5.4.0	039	5.5.0	Aligning IMEI in 29.018 with 23.003	Cat F, WI= LATE_UE NP-030417 / N1-031120 09-2003
CN#24 2	29.018	5.5.0	041r2	6.0.0	Addition of IMEISV to Update Location Procedure for ADD function	Cat B, WI= TEI6, NP-040203 / N1-040920 06-2004
CN#25 2	29.018	6.0.0	042r2	6.1.0	Transfer of selected core network operator identity across Gs interface	Cat B, WI= NTShar, NP- 040375/N1-041615 09-2004
CN#27 2	29.018	6.1.0	043r2	6.2.0	Management Based Activation Impacts	NP-050084/N1-050396, WI= OEM-Trace, Cat B 03-2005
CP-29 2	29.018	6.2.0	044r3	7.0.0	SGSN Gs behaviour in VLR reset situations	CP-050366/C1-051202, WI=TEI7, Cat F 09-2005
CP-30 2	29.018	7.0.0	046r3	7.1.0	Introduction of load re-distribution on the Gs interface	CP-050557, WI=IUFLEX, Cat A, 12-2005
CP-31 2	29.018	7.1.0	048	7.2.0	Paging during PS domain specific access control	CP-060114, WI=ACBOP, Cat A, 03-2006
CP-34 2	29.018	7.2.0	050	7.3.0	Correction of paging during PS Domain Specific Access Control (DSAC)	CP-0602121, WI=ACBOP, Cat A, 11-2006
	29.018	7.3.0		8.0.0	Upgrade to Rel-8	09-2008
CP-41 2	29.018	7.3.0		8.0.0	Correction of IE references in BSSAP+ messages for IMSI DETACH and GPRS DETACH	CP-080536, WI=TEI8, Cat F, 09-2008
CP-42 2	29.018	8.0.0	052	8.1.0	Interactions between Gs and SGs	CP-080867, WI=SAES- CSFB, Cat B, 12-2008
CP-43 2	29.018	8.1.0	0053r2	8.2.0	Clarifications of CSFB paging procedure in SGSN	CP-080159, WI=TEI8, Cat F, 03-2009
CP-46 2	29.018	8.2.0	0055r1	9.0.0	Paging signalling optimization after SGSN failure	CP-090922, WI=TEI9, Cat B, 12-2009
CP-46 2	29.018	8.2.0	0056r1	9.0.0	Paging clarifications	CP-090922, WI=TEI9, Cat F, 12-2009
CP-49 2	29.018	9.0.0	0058r2	10.0.0	SGSN State Diagram Correction	CP-100518, WI=TEI10, CAT F, 09-2010
CP-49 2	29.018	9.0.0	0060r1	10.0.0	Length of erroneous message	CP-100518, WI=TEI10, CAT F, 09-2010
CP-49 2	29.018	9.0.0	0061r2	10.0.0	Data Restoration and Gs Association Recovery	CP-100518, WI=TEI10, CAT F, 09-2010

TSG CN#	Spec	Version	CR	New Version	Subject	Comment/TSG doc#/Date
CP-49	29.018	9.0.0	0065	10.0.0	Behavior of the recipient upon receipt of an erroneous BSSAP+-Mobile- Status message	CP-100518, WI=TEI10, CAT F, 09-2010
CP-49	29.018	9.0.0	0063r6	10.0.0	Add Timezone IE in Location Update Request	CP-100575, WI=TEI10, CAT F, 09-2010
CP-50	29.018	10.0.0	0059r2	10.1.0	SGSN Failure Handling	CP-100763, WI=TEI10, CAT F, 12-2010
CP-50	29.018	10.0.0	0064r2	10.1.0	VLR Failure Handling	CP-100763, WI=TEI10, CAT F, 12-2010
CP-50	29.018	10.0.0	0066r3	10.1.0	Adding location area identity to Gs BSSAP+location update reject message	CP-100763, WI=TEI10, CAT F, 12-2010
CP-50	29.018	10.0.0	0069r1	10.1.0	Update of SGSN conditions for sending Location Update to VLR	CP-100763, WI=SAES- CSFB, CAT A, 12-2010
CP-50	29.018	10.0.0	0070r3	10.1.0	DST, Universal time and local time zone handling at the SGSN	CP-100763, WI=TEI10, CAT F, 12-2010
CP-50	29.018	10.0.0	0071	10.1.0	Paging or signaling via lu interface	CP-100763, WI=TEI10, CAT F, 12-2010
CP-51	29.018	10.1.0	0073r1	10.2.0	Explicit IMSI detach from GPRS services triggered by PRAU reject	CP-110197, WI=TEI10, CAT F, 03-2011
CP-51	29.018	10.1.0	0074r2	10.2.0	Implicit detach handling for GPRS and non-GPRS services	CP-110197, WI=TEI10, CAT F, 03-2011
CP-51	29.018	10.1.0	0075	10.2.0	Timer handling in detach response	CP-110197, WI=TEI10, CAT F, 03-2011
CP-51	29.018	10.1.0	0076	10.2.0	Correction on GPRS detach cause	CP-110197, WI=TEI10, CAT F, 03-2011
CP-51	29.018	10.1.0	0077	10.2.0	VLR behavior in Gs NULL state	CP-110197, WI=TEI10, CAT F, 03-2011
CP-52	29.018	10.2.0	0079r1	10.3.0	Detach handling for Implicit IMSI detach from non-GPRS services	CP-110464, WI=TEI10, CAT F, 06-2011
CP-52	29.018	10.2.0	0081r1	10.3.0	Updating IMSI detach flag during explicit IMSI detach for non-GPRS services	CP-110464, WI=TEI10, CAT F, 06-2011
CP-52	29.018	10.2.0	0084	10.3.0	SGSN states corrections	CP-110466, WI=TEI10, CAT F, 06-2011
CP-53	29.018	10.3.0	0080r3	10.4.0	New Location Update Request during TMSI reallocation procedure	
CP-53	29.018	10.3.0	0086r1	10.4.0	Correction on detach in SGs-NULL state for non-GPRS service	CP-110682, WI=TEI10, CAT F, 09-2011
CP-53	29.018	10.4.0	0082r3	11.0.0	Abnormal case for Gs location update procedure	
CP-53	29.018	10.4.0	0088	11.0.0	References update	CP-110695, WI=TEI11, CAT F, 09-2011
CP-54	29.018	11.0.0	0092r4	11.1.0	Old LAI in Gs interface	CP-110915, WI=SAES- CSFB, CAT A, 12-2011
CP-55	29.018	11.1.0	0094r1	11.2.0	Correct the behaviors of the VLR during the implicit IMSI detach procedure	CP-120125, WI=TEI11, CAT F, 03-2012
CP-56	29.018	11.2.0	0100r1	11.3.0	Gs update SGSN receiving Detach Notification from MME	CP-120293, WI=SAES- CSFB, CAT A, 06-2012
CP-56	29.018	11.2.0	0101r3	11.3.0	Gs Support for MSC in Pool to avoid dual VLR registration	CP-120309, WI=TEI11, CAT F, 06-2012
CP-56	29.018	11.2.0	0105r3	11.3.0	Check of NAM to avoid unnecessary signalling and misalignment with stage 2	CP-120309, WI=TEI11, CAT F, 06-2012
CP-57	29.018	11.3.0	0107r2	11.4.0	Avoiding dual VLR registration for legacy UEs	CP-120584, WI=TEI11, Cat F, 09-2012
CP-57	29.018	11.3.0	0112r1	11.4.0		CP-120572, WI=SAES-
CP-57	29.018	11.3.0	0095r7	11.4.0	SMS-only Support for PS-only Subscription	CP-120650, WI=SIMTC- PS_Only, Cat B, 09-2012
CP-58	29.018	11.4.0	0113r3	11.5.0	Handling of VLR failure without restart	CP-120807, WI=SAES2- CSFB, Cat B, 12-2012

TSG CN#	Spec	Version	CR	New Version	Subject	Comment/TSG doc#/Date
CP-59	29.018	11.5.0	0115	11.6.0	Gs Interface applicability in case of SMS in SGSN	CP-130108, WI=SIMTC- PS_Only, Cat F, 03-2013
CP-59	29.018	11.5.0	0116r1	11.6.0	CS domain operator selection in GWCN	CP-130123, WI=Full_MOCN-GERAN, Cat F, 03-2013
CP-59	29.018	11.6.0		12.0.0	SGSN handling of VLR Failure without restart	CP-130133, WI=TEI12, Cat F, 03-2013
CP-60	29.018	12.0.0	0117r2	12.1.0	Non-combined request received from a UE with an active Gs association	F, 06-2013
CP-60	29.018	12.0.0	0121r3	12.1.0	detach	CP-130385, WI=TEI12, Cat F, 06-2013
CP-60	29.018	12.0.0		12.1.0	during RAU/TAU	CP-130264, WI=TEI12, Cat F, 06-2013
CP-61	29.018	12.1.0	0123	12.2.0	signaling to new dedicated subclause	
CP-61	29.018	12.1.0		12.2.0		CP-130510, WI=TEI12, Cat F, 09-2013
CP-62	29.018	12.2.0	0131r3	12.3.0		CP-130745, WI=TEI11, Cat A, 12-2013
CP-62	29.018	12.2.0	0133	12.3.0	Paging on Iu interface for processing Gs paging	CP-130762, WI=TEI12, Cat F, 12-2013
CP-62	29.018	12.2.0	0134	12.3.0	Update of informative references	CP-130762, WI=TEI12, Cat F, 12-2013
CP-63	29.018	12.3.0	0132r2	12.4.0	Collision of routing area update and the SGSN initiated IMSI detach procedures	CP-140144, WI=TEI12, Cat F, 03-2014
CP-64	29.018	12.4.0	0141r1	12.5.0	Available old TMSI	CP-140331, WI=TEI12, Cat F, 06-2014
CP-64	29.018	12.4.0	0142r1	12.5.0	Terminology usage alignment and editorials	CP-140331, WI=TEI12, Cat D, 06-2014
CP-67	29.018	12.5.0	0143r2	13.0.0	Repaging on A/lu interface for MT CS services at VLR	CP-150077, WI=SAES4- CSFB, TEI13, Cat F, 03- 2015
CP-68	29.018	13.0.0	0144	13.1.0	Correction on background color of text	CP-150329, WI=TEI13, cat D, 06-2015
CP-69	29.018	13.1.0	0145r3	13.2.0	Gs state change without BSSAP+ signalling at the SGSN during PS HO	CP-150529; WI=TEI13, cat F, 09-2015

# History

Document history				
V13.2.0	March 2016	Publication		