ETSI TS 129 521 V16.9.0 (2022-01)



5G; 5G System; Binding Support Management Service; Stage 3 (3GPP TS 29.521 version 16.9.0 Release 16)



Reference RTS/TSGC-0329521vg90 Keywords 5G

ETSI

650 Route des Lucioles F-06921 Sophia Antipolis Cedex - FRANCE

Tel.: +33 4 92 94 42 00 Fax: +33 4 93 65 47 16

Siret N° 348 623 562 00017 - APE 7112B Association à but non lucratif enregistrée à la Sous-Préfecture de Grasse (06) N° w061004871

Important notice

The present document can be downloaded from: http://www.etsi.org/standards-search

The present document may be made available in electronic versions and/or in print. The content of any electronic and/or print versions of the present document shall not be modified without the prior written authorization of ETSI. In case of any existing or perceived difference in contents between such versions and/or in print, the prevailing version of an ETSI deliverable is the one made publicly available in PDF format at www.etsi.org/deliver.

Users of the present document should be aware that the document may be subject to revision or change of status.

Information on the current status of this and other ETSI documents is available at

https://portal.etsi.org/TB/ETSIDeliverableStatus.aspx

If you find errors in the present document, please send your comment to one of the following services: https://portal.etsi.org/People/CommiteeSupportStaff.aspx

Notice of disclaimer & limitation of liability

The information provided in the present deliverable is directed solely to professionals who have the appropriate degree of experience to understand and interpret its content in accordance with generally accepted engineering or other professional standard and applicable regulations.

No recommendation as to products and services or vendors is made or should be implied.

No representation or warranty is made that this deliverable is technically accurate or sufficient or conforms to any law and/or governmental rule and/or regulation and further, no representation or warranty is made of merchantability or fitness for any particular purpose or against infringement of intellectual property rights.

In no event shall ETSI be held liable for loss of profits or any other incidental or consequential damages.

Any software contained in this deliverable is provided "AS IS" with no warranties, express or implied, including but not limited to, the warranties of merchantability, fitness for a particular purpose and non-infringement of intellectual property rights and ETSI shall not be held liable in any event for any damages whatsoever (including, without limitation, damages for loss of profits, business interruption, loss of information, or any other pecuniary loss) arising out of or related to the use of or inability to use the software.

Copyright Notification

No part may be reproduced or utilized in any form or by any means, electronic or mechanical, including photocopying and microfilm except as authorized by written permission of ETSI.

The content of the PDF version shall not be modified without the written authorization of ETSI.

The copyright and the foregoing restriction extend to reproduction in all media.

© ETSI 2022. All rights reserved.

Intellectual Property Rights

Essential patents

IPRs essential or potentially essential to normative deliverables may have been declared to ETSI. The declarations pertaining to these essential IPRs, if any, are publicly available for **ETSI members and non-members**, and can be found in ETSI SR 000 314: "Intellectual Property Rights (IPRs); Essential, or potentially Essential, IPRs notified to ETSI in respect of ETSI standards", which is available from the ETSI Secretariat. Latest updates are available on the ETSI Web server (https://ipr.etsi.org/).

Pursuant to the ETSI Directives including the ETSI IPR Policy, no investigation regarding the essentiality of IPRs, including IPR searches, has been carried out by ETSI. No guarantee can be given as to the existence of other IPRs not referenced in ETSI SR 000 314 (or the updates on the ETSI Web server) which are, or may be, or may become, essential to the present document.

Trademarks

The present document may include trademarks and/or tradenames which are asserted and/or registered by their owners. ETSI claims no ownership of these except for any which are indicated as being the property of ETSI, and conveys no right to use or reproduce any trademark and/or tradename. Mention of those trademarks in the present document does not constitute an endorsement by ETSI of products, services or organizations associated with those trademarks.

DECTTM, **PLUGTESTS**TM, **UMTS**TM and the ETSI logo are trademarks of ETSI registered for the benefit of its Members. **3GPP**TM and **LTE**TM are trademarks of ETSI registered for the benefit of its Members and of the 3GPP Organizational Partners. **oneM2M**TM logo is a trademark of ETSI registered for the benefit of its Members and of the oneM2M Partners. **GSM**[®] and the GSM logo are trademarks registered and owned by the GSM Association.

Legal Notice

This Technical Specification (TS) has been produced by ETSI 3rd Generation Partnership Project (3GPP).

The present document may refer to technical specifications or reports using their 3GPP identities. These shall be interpreted as being references to the corresponding ETSI deliverables.

The cross reference between 3GPP and ETSI identities can be found under http://webapp.etsi.org/key/queryform.asp.

Modal verbs terminology

In the present document "shall", "shall not", "should", "should not", "may", "need not", "will", "will not", "can" and "cannot" are to be interpreted as described in clause 3.2 of the <u>ETSI Drafting Rules</u> (Verbal forms for the expression of provisions).

"must" and "must not" are NOT allowed in ETSI deliverables except when used in direct citation.

Contents

Intelle	ectual Property Rights	2
Legal	Notice	2
Modal	l verbs terminology	2
Forew	ord	5
1	Scope	6
2	References	6
3	Definitions and abbreviations	7
3.1	Definitions	
3.2	Abbreviations	7
4	Binding Support Management Service	7
4.1	Service Description	7
4.1.1	Overview	
4.1.2	Service Architecture	8
4.1.3	Network Functions	
4.1.3.1		
4.1.3.2		
4.2	Service Operations	
4.2.1	Introduction	
4.2.2	Nbsf_Management_Register Service Operation	
4.2.2.1		
4.2.2.2	\mathcal{E}	
4.2.3	Nbsf_Management_Deregister Service Operation	
4.2.3.1		
4.2.3.2		
4.2.4	Nbsf_Management_Discovery Service Operation	
4.2.4.1		
4.2.4.2	6 - 1 - 1 - 1 - 1 - 1 - 1 - 1 - 1 - 1 -	
4.2.5	Nbsf_Management_Update Service Operation	
4.2.5.1		
4.2.5.2	Update an existing PCF Session binding information	14
5	Nbsf_Management Service API	15
5.1	Introduction	15
5.2	Usage of HTTP	16
5.2.1	General	16
5.2.2	HTTP standard headers	16
5.2.2.1	General	16
5.2.2.2	Content type	16
5.2.3	HTTP custom headers	16
5.2.3.1	General	16
5.3	Resources	16
5.3.1	Resource Structure	16
5.3.2	Resource: PCF Session Bindings	17
5.3.2.1	Description	17
5.3.2.2	Resource definition	17
5.3.2.3	Resource Standard Methods	18
5.3.2.3		18
5.3.2.3	5.2 GET	18
5.3.3	Resource: Individual PCF Session Binding	19
5.3.3.1		
5.3.3.2	Resource definition	19
5.3.3.3	Resource Standard Methods	20
5.3.3.3	.1 DELETE	20
5.3.3.3		21

5.4	Custom Operations v	without associated resources	22
5.5			
5.6	Data Model		22
5.6.1	General		22
5.6.2	Structured data ty	/pes	23
5.6.2.1		-	
5.6.2.2	Type PcfBind	ling	24
5.6.2.3		lingPatch	
5.6.2.4		terCombination	
5.6.2.5		olemDetails	
5.6.2.6	• •	Resp	
5.6.3	• • • • • •	s and enumerations	
5.6.3.1			
5.6.3.2	Simple data to	ypes	27
5.6.3.3		BindingLevel	
5.7			
5.7.1			
5.7.2			
5.7.3		rs	
5.8			
5.9			
Annex .	A (normative):	OpenAPI specification	30
A.1 G	eneral		30
A.2 N	[bsf_Management Al	PI	30
Annex 1	B (informative):	Deployment option to support BSF and DRA coexistence due to network migration	36
Annex	C (informative):	Change history	37
History			40
i ii stoi y	• • • • • • • • • • • • • • • • • • • •		40

Foreword

This Technical Specification has been produced by the 3rd Generation Partnership Project (3GPP).

The contents of the present document are subject to continuing work within the TSG and may change following formal TSG approval. Should the TSG modify the contents of the present document, it will be re-released by the TSG with an identifying change of release date and an increase in version number as follows:

Version x.y.z

where:

- x the first digit:
 - 1 presented to TSG for information;
 - 2 presented to TSG for approval;
 - 3 or greater indicates TSG approved document under change control.
- y the second digit is incremented for all changes of substance, i.e. technical enhancements, corrections, updates, etc.
- z the third digit is incremented when editorial only changes have been incorporated in the document.

1 Scope

The present specification provides the stage 3 definition of the Binding Support Management Service of the 5G System.

The 5G System Architecture is defined in 3GPP TS 23.501 [2]. The stage 2 definition and related procedures for Binding Support Management Service is specified in 3GPP TS 23.502 [3] and 3GPP TS 23.503 [4].

The 5G System stage 3 call flows are provided in 3GPP TS 29.513 [5].

The Technical Realization of the Service Based Architecture and the Principles and Guidelines for Services Definition are specified in 3GPP TS 29.500 [6] and 3GPP TS 29.501 [7].

The Binding Support Management Service is provided by the Binding Support Function (BSF).

2 References

[17]

The following documents contain provisions which, through reference in this text, constitute provisions of the present document.

- References are either specific (identified by date of publication, edition number, version number, etc.) or non-specific.
- For a specific reference, subsequent revisions do not apply.
- For a non-specific reference, the latest version applies. In the case of a reference to a 3GPP document (including a GSM document), a non-specific reference implicitly refers to the latest version of that document *in the same Release as the present document*.

[1]	3GPP TR 21.905: "Vocabulary for 3GPP Specifications".
[2]	3GPP TS 23.501: "System Architecture for the 5G System; Stage 2".
[3]	3GPP TS 23.502: "Procedures for the 5G System; Stage 2".
[4]	3GPP TS 23.503: "Policy and Charging Control Framework for the 5G System; Stage 2".
[5]	3GPP TS 29.513: "5G System; Policy and Charging Control signalling flows and QoS parameter mapping; Stage 3".
[6]	3GPP TS 29.500: "5G System; Technical Realization of Service Based Architecture; Stage 3".
[7]	3GPP TS 29.501: "5G System; Principles and Guidelines for Services Definition; Stage 3".
[8]	IETF RFC 7540: "Hypertext Transfer Protocol Version 2 (HTTP/2)".
[9]	IETF RFC 8259: "The JavaScript Object Notation (JSON) Data Interchange Format".
[10]	3GPP TS 29.571: "5G System; Common Data Types for Service Based Interfaces Stage 3".
[11]	OpenAPI: "OpenAPI 3.0.0 Specification", https://github.com/OAI/OpenAPI-Specification/blob/master/versions/3.0.0.md .
[12]	3GPP TS 29.510: "5G System; Network Function Repository Services; Stage 3".
[13]	IETF RFC 7807: "Problem Details for HTTP APIs".
[14]	3GPP TS 29.213: " Policy and Charging Control signalling flows and Quality of Service (QoS) parameter mapping".
[15]	3GPP TS 33.501: "Security architecture and procedures for 5G system".
[16]	IETF RFC 6749: "The OAuth 2.0 Authorization Framework".

3GPP TS 23.527: "5G System; Restoration Procedures".

[18]	3GPP TR 21.900: "Technical Specification Group working methods".
[19]	3GPP TS 23.316: "Wireless and wireline convergence access support for the 5G System (5GS)".
[20]	IETF RFC 7396: "JSON Merge Patch".
[21]	3GPP TS 29.512: "5G System; Session Management Policy Control Service; Stage 3".

3 Definitions and abbreviations

3.1 Definitions

For the purposes of the present document, the terms and definitions given in 3GPP TR 21.905 [1] and the following apply. A term defined in the present document takes precedence over the definition of the same term, if any, in 3GPP TR 21.905 [1].

3.2 Abbreviations

For the purposes of the present document, the abbreviations given in 3GPP TR 21.905 [1] and the following apply. An abbreviation defined in the present document takes precedence over the definition of the same abbreviation, if any, in 3GPP TR 21.905 [1].

5G-RG	5G Residential Gateway
AF	Application Function
BSF	Binding Support Function
DNN	Data Network Name
DRA	Diameter Routing Agent
HTTP	Hypertext Transfer Protocol
FN-RG	Fixed Network Residential Gateway
FQDN	Fully Qualified Domain Name
GPSI	Generic Public Subscription Identifier
JSON	JavaScript Object Notation HTTP Hypertext Transfer Protocol
MAC	Media Access Control
NEF	Network Exposure Function
NRF	Network Repository Function
NWDAF	Network Data Analytics Function
PCF	Policy Control Function
SMF	Session Management Function
S-NSSAI	Single Network Slice Selection Assistance Information
SUPI	Subscription Permanent Identifier
UDR	Unified Data Repository

4 Binding Support Management Service

4.1 Service Description

4.1.1 Overview

The Binding Support Management Service as defined in 3GPP TS 23.502 [3] and 3GPP TS 23.503 [4], is provided by the Binding Support Function (BSF).

The Nbsf_Management service is used to provide a PDU session binding functionality, which ensures that an AF request for a certain PDU Session reaches the relevant PCF holding that PDU Session information, or ensures that the same PCF is selected for multiple PDU sessions.

This service:

- allows NF service consumers to register, update and remove binding information; and
- allows NF service consumers to retrieve binding information.

4.1.2 Service Architecture

The 5G System Architecture is defined in 3GPP TS 23.501 [2]. The Policy and Charging related 5G architecture is also described in 3GPP TS 23.503 [4] and 3GPP TS 29.513 [5].

The Binding Support Management Service (Nbsf_Management) is exhibited by the Binding Support Function (BSF).

The known consumers of the Nbsf_Management service are:

- Policy Control Function (PCF)
- Network Exposure Function (NEF)
- Application Function (AF); and
- Network Data Analytics Function (NWDAF)

As described in 3GPP TS 23.503 [4], the BSF is a function that can be deployed standalone or as a functionality provided by other network functions, such as PCF, UDR, NRF, SMF.

- NOTE 1: The PCF accesses the Nbsf_Management service at the BSF via an internal interface when it is collocated with BSF.
- NOTE 2: The DRA decides to select a BSF based on user IP address range when the DRA has no binding information for the subscriber to get the relevant PCF address. DRA and BSF coexistence is described in 3GPP TS 29.513 [5], Annex A.

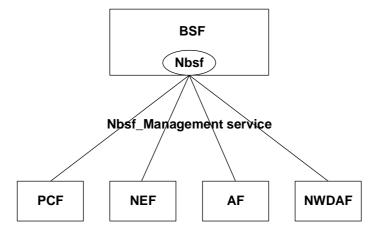


Figure 4.1.2-1: Reference Architecture for the Nbsf_Management service; SBI representation

4.1.3 Network Functions

4.1.3.1 Binding Support Function (BSF)

The BSF:

- stores the binding information for a certain PDU Session; and
- enables the discovery of binding information (e.g. the address information of the selected PCF).

The BSF allows NF service consumers (e.g. PCF) to register, update and remove a binding information, and allows NF service consumers (e.g. AF, NEF, NWDAF) to discover a binding information (e.g. the address information of the selected PCF).

The BSF can be deployed standalone or collocated with other network functions, such as PCF, UDR, NRF and SMF.

4.1.3.2 NF Service Consumers

The Policy Control Function (PCF):

- registers binding information in the BSF for a UE when an IPv4 address and/or IPv6 prefix is allocated, or a MAC address is used for the PDU session;
- updates binding information in the BSF when a UE address information is changed for the PDU Session; and
- removes binding information in the BSF when an IPv4 address and/or IPv6 prefix is released, or a MAC address is not used for the PDU Session.

The Network Exposure Function (NEF):

- provides means for the Application Functions to securely interact with the Policy framework for policy control to 3GPP network. During the procedure, it needs to discover the selected PCF by using the Nbsf_Management_Discovery service operation.

The Application Function (AF):

- discovers the selected PCF by using the Nbsf_Management_Discovery service operation when it is allowed to interact directly with the policy framework for policy control.

The Network Data Analytics Function (NWDAF):

- discovers the selected PCF by using the Nbsf_Management_Discovery service operation.

4.2 Service Operations

4.2.1 Introduction

Table 4.2.1-1: Operations of the Nbsf_Management Service

Service operation name	Description	Initiated by
Nbsf_Management_Register	This service operation is used to register the binding information for a UE.	NF service consumer (PCF)
Nbsf_Management_Deregister	This service operation is used to deregister the binding information for a UE.	NF service consumer (PCF)
Nbsf_Management_Discovery	This service operation is used by an NEF or AF or NWDAF to discover a selected PCF.	NF service consumer (NEF, AF, NWDAF)
Nbsf_Management_Update	This service operation is used to update an existing session binding information for a UE.	NF service consumer (PCF)

4.2.2 Nbsf_Management_Register Service Operation

4.2.2.1 General

This service operation allows a NF service consumer (e.g. PCF) to register the session binding information for a UE in the BSF by providing the user identity, the DNN, the UE address(es) and the selected PCF address for a certain PDU Session to the BSF, and BSF stores the information.

If the BindingUpdate feature is not supported and the NF service consumer (e.g. PCF) receives a new UE address (e.g. IPv6 prefix) and has already registered session binding information for this PDU session, the NF service consumer (e.g. PCF) shall register a new session binding information in the BSF.

If the SamePcf feature or the ExtendedSamePcf feature is supported, this service operation allows the PCF to check whether PCF addressing information for Npcf_SMPolicyControl service is already registered in the BSF by another PCF for a combination of the UE ID, DNN and S-NSSAI parameters of the PDU session.

4.2.2.2 Register a new PCF Session binding information

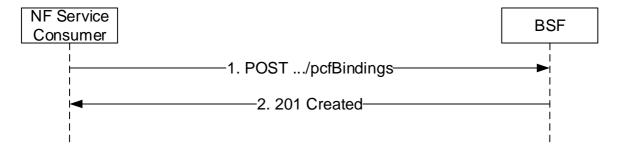


Figure 4.2.2.2-1: NF service consumer register a new PCF Session binding information

The NF service consumer shall invoke the Nbsf_Management_Register service operation to register the session binding information for a UE in the BSF. The NF service consumer shall send for this an HTTP POST request with "{apiRoot}/nbsf-management/v1/pcfBindings" as Resource URI representing the "PCF Session Bindings", as shown in figure 4.2.2.2-1, step 1, to create a binding information for an "Individual PCF Session Binding" according to the information (e.g. UE address(es), SUPI, GPSI, DNN, S-NSSAI) in the message body. When the "ExtendedSamePcf" feature is not supported, the "PcfBinding" data structure provided in the request body shall include:

- if the "MultiUeAddr" feature is not supported or not yet known, address information of the served UE consisting of:
 - (i) either IP address information consisting of:
 - + the IPv4 address encoded as "ipv4Addr" attribute; and/or
 - + the /128 IPv6 address, the IPv6 address prefix or an IPv6 prefix shorter than /64 encoded as "ipv6Prefix" attribute; or
 - (ii) the MAC address encoded as "macAddr48" attribute;

Otherwise, address information of the served UE consisting of:

- (i) any IP address information consisting of:
 - + the IPv4 address encoded as "ipv4Addr" attribute;
 - + the /128 IPv6 address, the IPv6 address prefix or an IPv6 prefix shorter than /64 encoded as "ipv6Prefix" attribute; and/or
 - + the additional /128 IPv6 addresses, the IPv6 address prefixes or IPv6 prefixes shorter than /64 encoded as "addIpv6Prefixes" attribute; or
- (ii) the MAC address encoded as "macAddr48" attribute and/or the additional MAC addresses encoded as "addMacAddrs" attribute;
- PCF address information consisting of:
 - (i) if the PCF supports the Npcf_PolicyAuthorization service:
 - + the FQDN of the PCF encoded as "pcfFqdn" attribute; and/or
 - + a description of IP endpoints at the PCF hosting the Npcf_PolicyAuthorization service encoded as "pcfIpEndPoints" attribute; and
 - (ii) if the PCF supports the Rx interface:
 - + the Diameter host id of the PCF encoded as "pcfDiamHost"; and
 - + the Diameter realm of the PCF encoded as "pcfDiamRealm" attributes;
- DNN encoded as "dnn" attribute;
- S-NSSAI encoded as "snssai" attribute; and

- if the "SamePcf" feature defined in subclause 5.8 is supported and the PCF determines based on operator policies that the same PCF shall be selected for the SM Policy associations:
 - (i) PCF address information for Npcf_SMPolicyControl service consisting of:
 - + the FQDN of the PCF encoded as "pcfSmFqdn" attribute; or
 - + a description of IP endpoints at the PCF hosting the Npcf_SMPolicyControl service encoded as "pcfSmIpEndPoints" attribute; and
 - (ii) the parameters combination for selecting the same PCF encoded within the "paraCom" attribute if the PCF registers the binding information for the indicated parameter combination for the first time.
- NOTE 1: When the "SamePcf" feature is supported, the PCF omits the "paraCom" attribute when creates the corresponding binding information related to the subsequent PDU sessions for the same parameter combination.

and may include:

- SUPI encoded as "supi" attribute;
- GPSI encoded as "gpsi" attribute;
- IPv4 address domain encoded as "ipDomain" attribute; and
- framed routes consisting of:
 - (i) one or more framed routes within the "ipv4FrameRouteList" attribute for IPv4; and/or
 - (ii) one or more framed routes within the "ipv6FrameRouteList" attribute for IPv6.

When the "TimeSensitiveNetworking" feature is supported by the PCF as defined in subclause 5.8 of 3GPP TS 29.512 [21], the address information of the served UE contains the MAC address of the DS-TT encoded in the "macAddr48" attribute as received by the PCF when reporting the bridge information attribute.

When the "ExtendedSamePcf" feature is supported the address information of the served UE may be provided if available, i.e., the "ipv4Addr", the "ipv6Prefix" and/or "addIpv6Prefixes" attributes or the "macAddr48" and/or "addMacAddrs" attributes may be provided if available.

When the "ExtendedSamePcf" feature is supported the PCF address for the Npcf_PolicyAuthorization and/or Rx interface may be provided if available, i.e., the "pcfFqdn" and/or the "pcfIpEndPoints" attributes, and/or the "pcfDiamHost" and/or the "pcfDiamRealm" attributes may be provided if available.

NOTE 2: Before requesting the BSF to check if there is an existing PCF binding information for the same UE ID, S-NSSAI and DNN combination registered by other PCF(s), the PCF determines whether the BSF supports the "SamePcf" and/or "ExtendedSamePcf" features either via local configuration or by checking the BSF profile retrieved from the NRF as specified in 3GPP TS 29.510 [12].

Upon the reception of an HTTP POST request with: "{apiRoot}/nbsf-management/v1/pcfBindings" as Resource URI and "PcfBinding" data structure as request body, the BSF shall:

- create new binding information;
- assign a bindingId; and
- store the binding information.

The PCF as NF service consumer may provide PCF Id in "pcfId" attribute and recovery timestamp in "recoveryTime" attribute. The BSF may use the "pcfId" attribute to supervise the status of the PCF as described in subclause 5.2 of 3GPP TS 29.510 [12] and perform necessary clean up upon status change of the PCF later, and/or both the "pcfId" attribute and the "recoveryTime" attribute in clean up procedure as described in subclause 6.4 of 3GPP TS 23.527 [17].

The PCF as a NF service consumer may provide PCF Set Id within the "pcfSetId" attribute and "bindLevel" attribute set to NF_SET or provide PCF Set Id within the "pcfSetId" attribute, PCF instance Id within the "pcfId" attribute and "bindLevel" attribute set to NF_INSTANCE.

If the BSF created an "Individual PCF Session Binding" resource, the BSF shall respond with "201 Created" status code with the message body containing a representation of the created binding information, as shown in figure 4.2.2.2-1, step 2. The BSF shall include a Location HTTP header field containing the URI of the created binding information, i.e. "{apiRoot}/nbsf-management/v1/pcfBindings/{bindingId}".

If errors occur when processing the HTTP POST request, the PCF shall apply error handling procedures as specified in subclause 5.7.

If the "SamePcf" feature defined in subclause 5.8 is supported and the "paraCom" attribute is included in the HTTP POST message, the BSF shall check the received "paraCom" attribute. If the BSF detects that there is an existing PCF binding information including the same "dnn", "snssai" and "supi" attribute values as each of the corresponding attribute values within the "paraCom" attribute, the BSF shall reject the request with an HTTP "403 Forbidden" status code and shall include in the response the "ExtProblemDetails" data structure including the FQDN of the existing PCF hosting the Npcf_SMPolicyControl service within the "pcfSmFqdn" attribute or the description of IP endpoints at the existing PCF hosting the Npcf_SMPolicyControl service within the "pcfSmIpEndPoints" attribute of "BindingResp" data structure, and the "cause" attribute of the "ProblemDetails" data structure set to "EXISTING_BINDING_INFO_FOUND".

4.2.3 Nbsf_Management_Deregister Service Operation

4.2.3.1 General

This service operation allows the service consumer to remove the session binding information for a UE in the BSF. It is executed by deleting a given resource identified by an "Individual PCF Session Binding" resource identifier. The operation is invoked by issuing an HTTP DELETE request on the URI representing the specific session binding information.

4.2.3.2 Deregister an individual PCF Session binding information

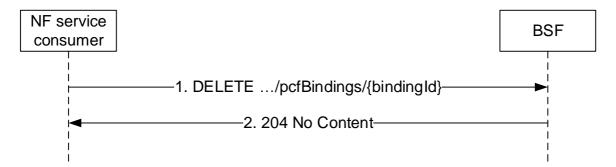


Figure 4.2.3.2-1: Session Binding Information Deregistration

The NF service consumer shall invoke the Nbsf_Management_Deregister service operation to deregister the session binding information for a UE in the BSF. The NF service consumer shall send an HTTP DELETE request with "{apiRoot}/nbsf-management/v1/pcfBindings/{bindingId}" as Resource URI, where "{bindingId}" is the "Individual PCF Session Binding" resource identifier that is to be deleted, as shown in figure 4.2.3.2-1, step 1.

Upon the reception of an HTTP DELETE request with: "{apiRoot}/nbsf-management/v1/pcfBindings/{bindingId}" as Resource URI, the BSF shall:

- remove the corresponding binding information.

If the HTTP DELETE request message from the NF service consumer is accepted, the BSF shall respond with "204 No Content" status code, as shown in figure 4.2.3.2-1, step 2.

If errors occur when processing the HTTP DELETE request, the BSF shall send an HTTP error response as specified in subclause 5.7.

If the Individual PCF Session Binding resource does not exist, the BSF shall respond with "404 Not Found" error code.

If the feature "ES3XX" is supported, and the BSF determines the received HTTP DELETE request needs to be redirected, the BSF shall send an HTTP redirect response as specified in subclause 6.10.9 of 3GPP TS 29.500 [6].

4.2.4 Nbsf_Management_Discovery Service Operation

4.2.4.1 General

This service operation allows the service consumer to use the HTTP GET method to obtain the address information of the selected PCF.

4.2.4.2 Retrieve the PCF Session binding information for a given tuple

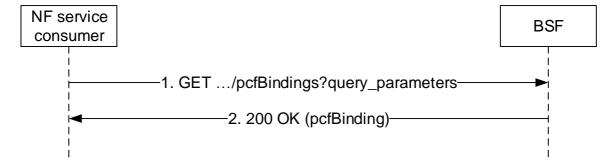


Figure 4.2.4.2-1: NF service consumer retrieve the PCF Session binding information for a given tuple

The NF service consumer shall invoke the Nbsf_Management_Discovery service operation to obtain address information of the selected PCF for a PDU session in the BSF. The NF service consumer shall send an HTTP GET request with "{apiRoot}/nbsf-management/v1/pcfBindings" as Resource URI, and "query parameters" that shall include:

- UE address;

and may include:

- SUPI or GPSI;
- DNN and optionally S-NSSAI; and
- IPv4 address domain.

NOTE: The query parameters S-NSSAI and/or IPv4 address domain are helpful in the scenario of IPv4 address overlapping where the same IPv4 address may be allocated to UE PDU sessions.

Upon the reception of an HTTP GET request with: "{apiRoot}/nbsf-management/v1/pcfBindings" as Resource URI, the BSF shall search the corresponding binding information. If "ipv6Prefix" is used as an UE IPv6 address in the query parameters, the BSF shall use the longest prefix match to find a matching IPv6 prefix so that the IPv6 address in the query parameters is within the address range covered by that matching IPv6 prefix. The IPv6 address in the query parameters shall be formatted as an IPv6 prefix value including the trailing prefix length "/128". If the framed routes exist in the binding information, the BSF shall use framed routes to match the UE address in the query parameters.

If the HTTP request message from the NF service consumer is accepted and a session binding resource matching the query parameters exists, the BSF shall reply with an HTTP "200 OK" response, as shown in figure 4.2.4.2-1, step 2, containing the corresponding "PcfBinding" data structure, as provided by the PCF during the Nbsf_Management_Register Service Operation, in the response body containing PCF addressing information, and if available, the related PCF Set Id and PCF instance Id. If there is no PCF session binding information matching the query parameters, the BSF shall respond with an HTTP "204 No Content".

NOTE 2: If the NF service consumer (such as the AF or NEF) is not able to reach the received PCF address(es), the NF service consumer can use the PCF Set Id and the PCF instance Id as specified in 3GPP TS 29.513 [5] subclause 6.2.

If the "PCF Session Bindings" resource does not exist, the BSF shall respond with "404 Not Found" HTTP error code. If an invalid combination of query parameters (i.e. a combination without UE address) is contained in the request URI, the BSF shall respond with an HTTP "400 Bad Request" error code containing

"MANDATORY_QUERY_PARAM_MISSING" as application error within the ProblemDetails IE. If more than one

PCF Session Binding resources are found, the BSF shall respond with an HTTP "400 Bad Request" error code containing "MULTIPLE_BINDING_INFO_FOUND" as application error within the ProblemDetails IE.

4.2.5 Nbsf_Management_Update Service Operation

4.2.5.1 General

This service operation allows the NF service consumer to update an existing session binding information for a UE in the BSF by providing information to be updated (e.g. the UE address(es)) for a PDU Session, and BSF updates the session binding information.

4.2.5.2 Update an existing PCF Session binding information

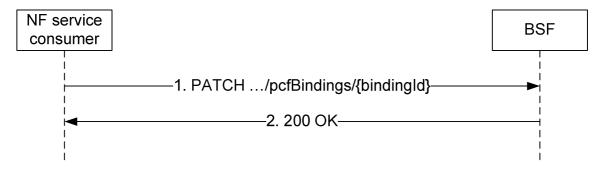


Figure 4.2.5.2-1: NF service consumer update an existing PCF Session binding information

If the feature "BindingUpdate" is supported, the NF service consumer shall invoke the Nbsf_Management_Update service operation to update the session binding information for a UE in the BSF. The NF service consumer shall send an HTTP PATCH request with "{apiRoot}/nbsf-management/v1/pcfBindings/{bindingId}" as Resource URI, where "{bindingId}" is the "Individual PCF Session Binding" resource identifier that is to be updated, as shown in figure 4.2.5.2-1, step 1. The "PcfBindingPatch" data structure provided in the request body shall contain the information to be updated as follows.

The "PcfBindingPatch" data structure:

- for the IP address information of the served UE:
 - a) shall contain the "ipv4Addr" attribute if the IPv4 address is modified, or if the "ExtendedSamePcf" feature is supported, if the IPv4 address was not previously provided, and may contain the "ipDomain" attribute if the IPv4 address domain is modified or if the "ExtendedSamePcf" feature is supported, if the IPv4 address domain was not previously provided and applies. To remove the IPv4 address the "ipv4Addr" attribute shall be set to "null" and if applicable, the "ipDomain" attribute shall be set to "null"; and/or
 - b) shall contain the "ipv6Prefix" attribute if the IPv6 address information is modified, or if the "ExtendedSamePcf" feature is supported, if the IPv6 address information was not previously provided. The "ipv6Prefix" attribute shall be set to "null" if the IPv6 address information is removed; and/or
 - c) if the "MultiUeAddr" feature is supported, shall contain:
 - 1) the "addIpv6Prefixes" attribute containing the new complete list of additional IPv6 Address Prefixes if the additional IPv6 address information is modified, or if the "ExtendedSamePcf" feature is supported, the current list of IPv6 address prefixes if it was not previously provided; or
 - 2) the "addIpv6Prefixes" attribute set to "null" if all additional IPv6 Address Prefixes are removed; or
- for the MAC address information of the served UE:
 - a) shall contain the "macAddr48" attribute if the MAC address is modified, or if the "ExtendedSamePcf" feature
 is supported, if the MAC address was not previously provided. The "macAddr48" attribute shall be set to
 "null" if the MAC address is removed; and/or
 - b) if the "MultiUeAddr" feature is supported, shall contain:

- 1) the "addMacAddrs" attribute containing the new complete list of additional MAC addresses if the additional MAC address information is modified, or if the "ExtendedSamePcf" feature is supported, the current list of MAC address(es) if it was not previously provided; or
- 2) the "addMacAddrs" attribute set to "null" if all additional MAC addresses are removed; or
- for the PCF instance and the associated PCF address information of the PCF holding the SM policy association, should contain if a new PCF instance is selected:
 - a) the PCF instance ID encoded as "pcfId" attribute;
 - b) if the PCF supports the Npcf_PolicyAuthorization service:
 - 1) the FQDN of the PCF encoded as "pcfFqdn" attribute; and/or
 - 2) a description of IP endpoints at the PCF hosting the Npcf_PolicyAuthorization service encoded as "pcfIpEndPoints" attribute; and/or
 - c) if the PCF supports the Rx interface:
 - 1) the Diameter host id of the PCF encoded as "pcfDiamHost"; and
 - 2) the Diameter realm of the PCF and "pcfDiamRealm" attributes.

If the BSF cannot successfully fulfil the received HTTP PATCH request due to the internal BSF error or due to the error in the HTTP PATCH request, the BSF shall send the HTTP error response as specified in subclause 5.7.

Otherwise, upon the reception of the HTTP PATCH request with: "{apiRoot}/nbsf-management/v1/pcfBindings/{bindingId}" as Resource URI and the "PcfBindingPatch" data structure as request body, the BSF shall update the binding information.

If the BSF successfully updated an "Individual PCF Session Binding" resource, the BSF shall respond with "200 OK" status code with the message body containing the resource representation with the updated session binding information in the "PcfBinding" data structure, as shown in figure 4.2.5.2-1, step 2.

If errors occur when processing the HTTP PATCH request, the BSF shall send an HTTP error response as specified in subclause 5.7.

If the feature "ES3XX" is supported, and the BSF determines the received HTTP PATCH request needs to be redirected, the BSF shall send an HTTP redirect response as specified in subclause 6.10.9 of 3GPP TS 29.500 [6].

5 Nbsf_Management Service API

5.1 Introduction

The Nbsf_Management Service shall use the Nbsf_Management API.

The API URI of the Nbsf_Management API shall be:

{apiRoot}/<apiName>/<apiVersion>/

The request URIs used in HTTP requests from the NF service consumer towards the BSF shall have the Resource URI structure defined in subclause 4.4.1 of 3GPP TS 29.501 [7], i.e.:

{apiRoot}/<apiName>/<apiVersion>/<apiSpecificResourceUriPart>

with the following components:

- The {apiRoot} shall be set as described in 3GPP TS 29.501 [7].
- The <apiName> shall be "nbsf-management".
- The <apiVersion> shall be "v1".

- The <apiSpecificResourceUriPart> shall be set as described in subclause 5.3.

5.2 Usage of HTTP

5.2.1 General

HTTP/2, IETF RFC 7540 [8], shall be used as specified in clause 5 of 3GPP TS 29.500 [6].

HTTP/2 shall be transported as specified in subclause 5.3 of 3GPP TS 29.500 [6].

The OpenAPI [11] specification of HTTP messages and content bodies for the Nbsf_Management is contained in Annex A.

5.2.2 HTTP standard headers

5.2.2.1 General

See subclause 5.2.2 of 3GPP TS 29.500 [6] for the usage of HTTP standard headers.

5.2.2.2 Content type

JSON, IETF RFC 8259 [9], shall be used as content type of the HTTP bodies specified in the present specification as specified in subclause 5.4 of 3GPP TS 29.500 [6]. The use of the JSON format shall be signalled by the content type "application/json".

"Problem Details" JSON object shall be used to indicate additional details of the error in a HTTP response body and shall be signalled by the content type "application/problem+json", as defined in IETF RFC 7807 [13].

JSON object used in the HTTP PATCH request shall be encoded according to "JSON Merge Patch" and shall be signalled by the content type "application/merge-patch+json", as defined in IETF RFC 7396 [20].

5.2.3 HTTP custom headers

5.2.3.1 General

The Nbsf_Management Service API shall support HTTP custom header fields specified in subclause 5.2.3.2 of 3GPP TS 29.500 [6].

In this release of the specification, no specific custom headers are defined for the Nbsf_Management Service API.

5.3 Resources

5.3.1 Resource Structure

The structure of the Resource URI of the Nbsf_Management service is shown in figure 5.3.1-1.

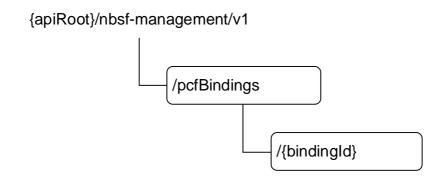


Figure 5.3.1-1: Resource URI structure of the Nbsf_Management API

Table 5.3.1-1 provides an overview of the resources and applicable HTTP methods.

Table 5.3.1-1: Resources and methods overview

Resource name	Resource URI	HTTP method or custom operation	Description
		POST	Register a new PCF Session binding information of a given UE address in the BSF.
PCF Session Bindings	/pcfBindings	GET	Retrieve the Session binding information i.e. PCF address information of a given tuple (UE address, SUPI; GPSI, DNN, S-NSSAI).
Individual PCF Session Binding	/pcfBindings /{bindingId}	DELETE	Deregister an existing PCF Session binding information from the BSF.
		PATCH	Update an existing PCF Session binding information in the BSF.

5.3.2 Resource: PCF Session Bindings

5.3.2.1 Description

This resource represents a collection of the different PCF Session binding information of given UE address(es) registered in the BSF.

5.3.2.2 Resource definition

Resource URI: {apiRoot}/nbsf-management/v1/pcfBindings

This resource shall support the resource URI variables defined in table 5.3.2.2-1.

Table 5.3.2.2-1: Resource URI variables for this resource

Name	Data type	Definition
apiRoot	string	See subclause 5.1

5.3.2.3 Resource Standard Methods

5.3.2.3.1 POST

This method shall support the URI query parameters specified in table 5.3.2.3.1-1.

Table 5.3.2.3.1-1: URI query parameters supported by the POST method on this resource

Name	Data type	Р	Cardinality	Description
n/a				

This method shall support the request data structures specified in table 5.3.2.3.1-2 and the response data structures and response codes specified in table 5.3.2.3.1-3.

Table 5.3.2.3.1-2: Data structures supported by the POST Request Body on this resource

Data type	Р	Cardinality	Description
PcfBinding	М	1	Register a new Individual PCF binding information.

Table 5.3.2.3.1-3: Data structures supported by the POST Response Body on this resource

Data type	Р	Cardinality	Response codes	Description	
PcfBinding	М	1	201 Created	The creation of an individual PCF session biding.	
ExtProblemDetails	0	01	403 Forbidden	The existing PCF binding information stored in the BSF for the indicated combination is returned.	
NOTE: The mandatory HTTP error status codes for the POST method listed in table 5.2.7.1-1 of 3GPP TS 29.500 [6] shall also apply.					

Table 5.3.2.3.1-4: Headers supported by the 201 Response Code on this resource

Name	Data type	Р	Cardinality	Description
Location	string	M		Contains the URI of the newly created resource, according to the structure: {apiRoot}/nbsf-management/v1/pcfBindings/{bindingId}

5.3.2.3.2 GET

This method shall support the URI query parameters specified in table 5.3.2.3.2-1.

Table 5.3.2.3.2-1: URI query parameters supported by the GET method on this resource

Name	Data type	Р	Cardinality	Description
ipv4Addr	lpv4Addr	С	01	The IPv4 Address of the served UE. (NOTE 1) (NOTE 3)
ipv6Prefix	Ipv6Prefix	С	01	The IPv6 Address of the served UE. (NOTE 1) (NOTE 3)
				The NF service consumer shall append '/128' to the IPv6
				address in the attribute value. E.g.
				'2001:db8:85a3::8a2e:370:7334/128'.
macAddr48	MacAddr48	С	01	The MAC Address of the served UE. (NOTE 1)
dnn	Dnn	0	01	DNN
supi	Supi	0	01	Subscription Permanent Identifier
gpsi	Gpsi	0	01	Generic Public Subscription Identifier
snssai	Snssai	0	01	The identification of slice. (NOTE 2)
ipDomain	string	0	01	The IPv4 address domain identifier. (NOTE 2)
supp-feat	SupportedFeatures	0	01	To filter irrelevant responses related to unsupported
				features.

- NOTE 1: One and only one of query parameter ipv4Addr, ipv6Prefix or macAddr48 shall be present.
- NOTE 2: The query parameters snssai and/or ipDomain, if applicable (IPv4 address overlapping), shall be present with query parameter ipv4Addr.
- NOTE 3: 5G-RG and FN-RG replaces UE for wireline access support. See 3GPP TS 23.316 [19].
- NOTE 4: The ipv4Addr and ipv6Prefix query parameters may include the IP address of devices in networks behind the UE (see subclause 5.6.14 of 3GPP TS 23.501 [2]).

This method shall support the request data structures specified in table 5.3.2.3.2-2 and the response data structures and response codes specified in table 5.3.2.3.2-3.

Table 5.3.2.3.2-2: Data structures supported by the GET Request Body on this resource

Data type	Р	Cardinality	Description
n/a			

Table 5.3.2.3.2-3: Data structures supported by the GET Response Body on this resource

Data type	P	Cardinality	Response codes	Description	
PcfBinding	М	1	200 OK	The individual PCF session binding information resource matching the query parameter(s) is returned.	
n/a			204 No Content	There is no PCF session binding information matching the query parameter(s).	
ProblemDetails	0	01	400 Bad Request	More than one binding information is found. (NOTE 2)	
NOTE 1: The mandatory HTTP error status codes for the GET method listed in table 5.2.7.1-1 of 3GPP TS 29.500 [6] shall also apply. NOTE 2: Failure cases are described in subclause 5.7.					

5.3.3 Resource: Individual PCF Session Binding

5.3.3.1 Description

This resource represents a collection of the different PCF Session binding information of given UE address(es) registered in the BSF.

5.3.3.2 Resource definition

Resource URI: {apiRoot}/nbsf-management/v1/pcfBindings/{bindingId}

This resource shall support the resource URI variables defined in table 5.3.3.2-1.

Table 5.3.3.2-1: Resource URI variables for this resource

Name	Data type	Definition
apiRoot	string	See subclause 5.1
bindingId	string	Represents the individual PCF Session Binding.
		To enable that the value is used as part of a URI, the string shall only contain
		characters allowed according to the "lower-with-hyphen" naming convention
		defined in 3GPP TS 29.501 [7].

5.3.3.3 Resource Standard Methods

5.3.3.3.1 DELETE

This method shall support the URI query parameters specified in table 5.3.3.3.2-1.

Table 5.3.3.3.1-1: URI query parameters supported by the DELETE method on this resource

Name	Data type	Р	Cardinality	Description
n/a				

This method shall support the request data structures specified in table 5.3.3.3.1-2 and the response data structures and response codes specified in table 5.3.3.3.1-3.

Table 5.3.3.3.1-2: Data structures supported by the DELETE Request Body on this resource

Data type	Р	Cardinality	Description
n/a			

Table 5.3.3.3.1-3: Data structures supported by the DELETE Response Body on this resource

Data type	Р	Cardinality	Response codes	Description				
n/a			204 No Content	Successful case: The Individual PCF session binding				
				information resource is deleted.				
RedirectRespons	0	01	307 Temporary	Temporary redirection, during Individual PCF Session				
е			Redirect	Binding deletion. The response shall include a Location				
				header field containing an alternative URI of the resource				
				located in an alternative BSF (service) instance.				
				Applicable if the feature "ES3XX" is supported.				
RedirectRespons	0	01	308 Permanent	Permanent redirection, during Individual PCF Session				
е			Redirect	Binding deletion. The response shall include a Location				
				header field containing an alternative URI of the resource				
				located in an alternative BSF (service) instance.				
				Applicable if the feature "ES3XX" is supported.				
NOTE: The mandatory HTTP error status codes for the POST method listed in table 5.2.7.1-1 of								
3GPP TS	S 29.5	3GPP TS 29.500 [6] shall also apply.						

Table 5.3.3.3.1-4: Headers supported by the 307 Response Code on this resource

Name	Data type	Р	Cardinality	Description
Location	string	М		An alternative URI of the resource located in an alternative BSF (service) instance.
3gpp-Sbi-Target- Nf-Id	string	0	01	Identifier of the target NF (service) instance towards which the request is redirected.

Table 5.3.3.3.1-5: Headers supported by the 308 Response Code on this resource

Name	Data type	Р	Cardinality	Description
Location	string	М		An alternative URI of the resource located in an alternative BSF (service) instance.
3gpp-Sbi-Target- Nf-Id	string	0		Identifier of the target NF (service) instance towards which the request is redirected.

5.3.3.3.2 PATCH

This method shall support the URI query parameters specified in table 5.3.3.3.2-1.

Table 5.3.3.3.2-1: URI query parameters supported by the PATCH method on this resource

Name	Data type	Р	Cardinality	Description
n/a				

This method shall support the request data structures specified in table 5.3.3.3.2-2 and the response data structures and response codes specified in table 5.3.3.3.2-3.

Table 5.3.3.3.2-2: Data structures supported by the PATCH Request Body on this resource

Data type	Р	Cardinality	Description
PcfBindingPatch	М	1	Update an individual PCF binding information.

Table 5.3.3.3.2-3: Data structures supported by the PATCH Response Body on this resource

Data type	Р	Cardinality	Response codes	Description			
PcfBinding	M	1	200 OK	Successful case: The Individual PCF session binding			
				information resource is updated.			
RedirectRespons	0	01	307 Temporary	Temporary redirection, during Individual PCF Session			
е			Redirect	Binding modification. The response shall include a			
				Location header field containing an alternative URI of the			
				resource located in an alternative BSF (service) instance.			
				Applicable if the feature "ES3XX" is supported.			
RedirectRespons	0	01	308 Permanent	Permanent redirection, during Individual PCF Session			
е			Redirect	Binding modification. The response shall include a			
				Location header field containing an alternative URI of the			
				resource located in an alternative BSF (service) instance.			
				Applicable if the feature "ES3XX" is supported.			
NOTE: The man	NOTE: The mandatory HTTP error status codes for the PATCH method listed in table 5.2.7.1-1 of						
3GPP TS	3GPP TS 29.500 [6] shall also apply.						

Table 5.3.3.3.2-4: Headers supported by the 307 Response Code on this resource

Name	Data type	Р	Cardinality	Description
Location	string	М	1	An alternative URI of the resource located in an alternative
				BSF (service) instance.
51 1	string	0		Identifier of the target NF (service) instance towards which the
Nf-Id				request is redirected.

Table 5.3.3.3.2-5: Headers supported by the 308 Response Code on this resource

Name	Data type	Р	Cardinality	Description
Location	string	М		An alternative URI of the resource located in an alternative BSF (service) instance.
3gpp-Sbi-Target- Nf-Id	string	0	01	Identifier of the target NF (service) instance towards which the request is redirected.

5.4 Custom Operations without associated resources

None in this release of this specification.

5.5 Notifications

None in this release of this specification.

5.6 Data Model

5.6.1 General

This subclause specifies the application data model supported by the API.

Table 5.6.1-1 specifies the data types defined for the Nbsf_Management service based interface protocol.

Table 5.6.1-1: Nbsf_Management specific Data Types

Data type	Section defined	Description	Applicability
BindingResp	5.6.2.6	Contains the binding information.	SamePcf
BindingLevel	5.6.3.3	Contains the binding level.	
ParameterCombination	5.6.2.4	The combination used by the BSF to check whether there is an existing PCF binding information.	SamePcf
ExtProblemDetails	5.6.2.5	Contains the FQDN or IP endpoints of the existing PCF and cause value if there is an existing PCF binding information for the indicated combination.	SamePcf
PcfBinding	5.6.2.2	Identifies an Individual PCF binding.	
PcfBindingPatch	5.6.2.3	Identifies an Individual PCF binding used for Patch method.	BindingUpdate

Table 5.6.1-2 specifies data types re-used by the Nbsf_Management service based interface protocol from other specifications, including a reference to their respective specifications and when needed, a short description of their use within the Nbsf_Management service based interface.

Table 5.6.1-2: Nbsf_Management re-used Data Types

Data type	Reference	Comments	Applicability
DateTime	3GPP TS 29.571 [10]		
DiameterIdentity	3GPP TS 29.571 [10]		
Dnn	3GPP TS 29.571 [10]		
Fqdn	3GPP TS 29.510 [12]		
Gpsi	3GPP TS 29.571 [10]		
IpEndPoint	3GPP TS 29.510 [12]		
lpv4Addr	3GPP TS 29.571 [10]		
Ipv4AddrMask	3GPP TS 29.571 [11]	String identifying an IPv4 address mask.	
Ipv4AddrRm	3GPP TS 29.571 [10]		
Ipv6Prefix	3GPP TS 29.571 [10]		
Ipv6PrefixRm	3GPP TS 29.571 [10]		
MacAddr48	3GPP TS 29.571 [10]		
MacAddr48Rm	3GPP TS 29.571 [10]		
NfInstanceId	3GPP TS 29.571 [10]		
NfSetId	3GPP TS 29.571 [10]		
ProblemDetails	3GPP TS 29.571 [10]	Used in error responses to provide more	
		detailed information about an error.	
RedirectResponse	3GPP TS 29.571 [10]	Contains redirection related information.	ES3XX
Snssai	3GPP TS 29.571 [10]		
Supi	3GPP TS 29.571 [10]		
SupportedFeatures	3GPP TS 29.571 [10]	Used to negotiate the applicability of the	
		optional features defined in table 5.8-1.	

5.6.2 Structured data types

5.6.2.1 Introduction

This subclause defines the structures to be used in resource representations.

5.6.2.2 Type PcfBinding

Table 5.6.2.2-1: Definition of type PcfBinding

Attribute name	Data type	Р	Cardinality	Description	Applicability
supi	Supi	0	01	Subscription Permanent Identifier	
gpsi	Gpsi	0	01	Generic Public Subscription Identifier	
ipv4Addr	lpv4Addr	С	01	The IPv4 Address of the served UE. (NOTE 4) (NOTE 8)	
ipv6Prefix	Ipv6Prefix	С	01	The IPv6 Address Prefix of the served UE. (NOTE 4) (NOTE 5) (NOTE 8)	
addlpv6Prefixes	array(Ipv6Prefix)	0	1N	The additional IPv6 Address Prefixes of the served UE. (NOTE 4) (NOTE 5) (NOTE 8)	MultiUeAddr
ipDomain	string	0	01	IPv4 address domain identifier. (NOTE 1) (NOTE 8)	
macAddr48	MacAddr48	С	01	The MAC Address of the served UE. (NOTE 8)	
addMacAddrs	array(MacAddr48	0	1N	The additional MAC Addresses of the served UE. (NOTE 8)	MultiUeAddr
dnn	Dnn	М	1	DNN, a full DNN with both the Network Identifier and Operator Identifier, or a DNN with the Network Identifier only.	
pcfFqdn	Fqdn	С	01	FQDN of the PCF hosting the Npcf_PolicyAuthorization service. (NOTE 2) (NOTE 9)	
pcflpEndPoints	array(IpEndPoint)	С	1N	IP end points of the PCF hosting the Npcf_PolicyAuthorization service. (NOTE 2) (NOTE 9)	
pcfDiamHost	DiameterIdentity	С	01	The diameter host for an individual PCF. (NOTE 3) (NOTE 9)	
pcfDiamRealm	DiameterIdentity	С	01	The diameter realm for an individual PCF. (NOTE 3) (NOTE 9)	
pcfSmFqdn	Fqdn	0	01	FQDN of the PCF hosting the Npcf_SMPolicyControl service. (NOTE 7)	SamePcf
pcfSmlpEndPoint s	array(IpEndPoint)	0	1N	IP end points of the PCF hosting the Npcf_SMPolicyControl service. (NOTE 7)	SamePcf
snssai	Snssai	М	1	The identification of slice.	
suppFeat	SupportedFeatur es	С	01	Used to negotiate the supported optional features as described in subclause 5.8. Shall be present in the HTTP POST request/response; or in the HTTP GET response if the "suppfeat" attribute query parameter is included in the HTTP GET request.	
pcfld	NfInstanceId	0	01	PCF instance identifier	
pcfSetId	NfSetId	0	01	The PCF set Id	
recoveryTime paraCom	DateTime ParameterCombi nation	0	01	Recovery time of the PCF If it is included, the BSF shall check whether there is an existing PCF binding information for the indicated combination. (NOTE 6)	SamePcf
bindLevel	BindingLevel	0	01	Contains the level of binding.	
ipv4FrameRoute List	array(Ipv4AddrM ask)	0	1N	List of Framed Route information of IPv4.	
ipv6FrameRoute List	array(Ipv6Prefix)	0	1N	List of Framed Route information of IPv6.	

- NOTE 1: The ipDomain attribute may only be provided if the ipv4Addr attribute is present.
- NOTE 2: When the "ExtendedSamePcf" feature is not supported, at least one of "pcfFqdn" or "pcflpEndPoints" shall be included if the PCF supports the Npcf_PolicyAuthorization service. When the "ExtendedSamePcf" feature is supported these attributes may be provided if available.
- NOTE 3: When the "ExtendedSamePcf" feature is not supported, both pcfDiamHost and pcfDiamRealm are provided if the PCF supports Rx interface. When the "ExtendedSamePcf" feature is supported these attributes may provided if available.
- NOTE 4: 5G-RG and FN-RG replaces UE for wireline access support. See 3GPP TS 23.316 [19].
- NOTE 5: IPv6 prefix(es) shorter than /64 or full IPv6 address(es_ with a /128 prefix may be encoded as the "ipv6Prefix" and "addlpv6Prefixes" attributes, according to 3GPP TS 23.316 [19], subclause 8.3.1.
- NOTE 6: If the BSF finds that there is an existing Individual PCF Session binding resource for the indicated combination containing Npcf_SMPolicyControl service addressing information, the BSF shall not check other Individual PCF Session binding resources and shall reject the ongoing registration, and return the FQDN or IP endpoints of the Npcf_SMPolicyControl service of the matching Individual PCF Session binding resource to the requesting PCF.
- NOTE 7: At least one of the "pcfSmFqdn" attribute or the "pcfSmlpEndPoints" attribute shall be included in the binding information, if the binding refers to an SM Policy association and if the "SamePcf" feature is supported and the PCF determines that the same PCF shall be selected for the SM Policy associations with the same SUPI/DNN/S-NSSAI parameter combination in the non-roaming or home-routed scenario based on operator's policies and configuration.
- NOTE 8: When the "ExtendedSamePcf" feature is not supported the address information of the served UE shall be provided, i.e., either the "ipv4Addr", the "ipv6Prefix" and/or "addlpv6Prefixes" attributes or the "macAddr48" and/or "addMacAddrs" attributes shall be provided as specified in subclause 4.2.2.2.
- NOTE 9: When the "ExtendedSamePcf" feature is not supported the address information of the Npcf_PolicyAuthorization service and/or Rx interface shall be provided, i.e., both "pcfDiamHost" and "pcfDiamRealm" and/or at least one of the "pcfFqdn" or "pcfEndPoints" shall be provided as specified in subclause 4.2.2.2.

5.6.2.3 Type PcfBindingPatch

Table 5.6.2.3-1: Definition of type PcfBindingPatch

Attribute name	Data type	Р	Cardinality	Description	Applicability
ipv4Addr	lpv4AddrRm	0	01	The IPv4 Address of the served UE. (NOTE 2)	
ipDomain	string	0	01	IPv4 address domain identifier. (NOTE 1)	
ipv6Prefix	lpv6PrefixRm	0	01	The IPv6 Address Prefix of the served UE. (NOTE 2) (NOTE 3)	
addlpv6Prefixes	array(Ipv6Prefix)	0	1N	The additional IPv6 Address Prefixes of the served UE. (NOTE 2) (NOTE 3)	MultiUeAddr
macAddr48	MacAddr48Rm	0	01	The MAC Address of the served UE.	
addMacAddrs	array(MacAddr48	0	1N	The additional MAC Addresses of the served UE.	MultiUeAddr
pcfld	NfInstanceId	0	01	PCF instance identifier	
pcfFqdn	Fqdn	0	01	FQDN of the PCF hosting the Npcf_PolicyAuthorization service.	
pcflpEndPoints	array(IpEndPoint)	0	1N	IP end points of the PCF hosting the Npcf_PolicyAuthorization service.	
pcfDiamHost	DiameterIdentity	0	01	The diameter host for an individual PCF.	
pcfDiamRealm	DiameterIdentity	0	01	The diameter realm for an individual PCF.	

- NOTE 1: If applicable, the consumer (e.g. PCF) shall also request to remove the ipDomain attribute if the ipv4Addr attribute is requested to be removed.
- NOTE 2: 5G-RG and FN-RG replaces UE for wireline access support. See 3GPP TS 23.316 [19].
- NOTE 3: IPv6 prefix(es) shorter than /64 or full IPv6 address(es) with a /128 prefix can be encoded as the "ipv6Prefix" and "addlpv6Prefixes" attributes, according to 3GPP TS 23.316 [19], subclause 8.3.1.

5.6.2.4 Type ParameterCombination

Table 5.6.2.4-1: Definition of type ParameterCombination

Attribute name	Data type	Р	Cardinality	Description	Applicability
supi	Supi	0	01	Subscription Permanent Identifier	
dnn	Dnn	0		DNN, a full DNN with both the Network Identifier and Operator Identifier, or a DNN with the Network Identifier only.	
snssai	Snssai	0	01	The identification of slice.	

NOTE 1: At least one of the attributes in this table shall be included.

NOTE 2: The applicable parameter combinations in a given deployment shall be disjoint combinations. E.g., if a deployment requires a parameter combination that includes a SUPI value for a DNN/S-NSSAI combination, subsequent parameter combinations of that DNN/S-NSSAI combination shall also include the corresponding SUPI attribute.

5.6.2.5 Type ExtProblemDetails

Table 5.6.2.5-1: Definition of type ExtProblemDetails as a list of to be combined data types

Data Type	Р	Cardinality	Description	Applicability
ProblemDetails	0	01	Problem Details	
BindingResp	0	01	PCF Binding Information	

5.6.2.6 Type BindingResp

Table 5.6.2.6-1: Definition of type BindingResp

Attribute name	Data type	Р	Cardinality	Description	Applicability
pcfSmFqdn	Fqdn	0		FQDN of the PCF hosting the	
				Npcf_SMPolicyControl service.	
				(NOTE)	
pcfSmlpEndPoint	array(IpEndPoint)	0	1N	IP end points of the PCF hosting	
s				the Npcf_SMPolicyControl	
				service. (NOTE)	
NOTE: Either the "	NOTE: Either the "pcfSmFqdn" attribute or the "pcfSmlpEndPoints" attribute shall be included.				

5.6.3 Simple data types and enumerations

5.6.3.1 Introduction

This subclause defines simple data types and enumerations that can be referenced from data structures defined in the previous subclauses.

5.6.3.2 Simple data types

The simple data types defined in table 5.6.3.2-1 shall be supported.

Table 5.6.3.2-1: Simple data types

Type Name	Type Definition	Description	Applicability
n/a			

5.6.3.3 Enumeration: BindingLevel

Table 5.6.3.3-1: Enumeration BindingLevel

Enumeration value	Description	Applicability
NF_SET	Indicates the NF set level of binding.	
NF_INSTANCE	Indicates the NF instance level of binding.	

5.7 Error handling

5.7.1 General

HTTP error handling shall be supported as specified in subclause 5.2.4 of 3GPP TS 29.500 [6].

For the Nbsf_Management Service API, HTTP error responses shall be supported as specified in subclause 4.8 of 3GPP TS 29.501 [7]. Protocol errors and application errors specified in table 5.2.7.2-1 of 3GPP TS 29.500 [6] shall be supported for an HTTP method if the corresponding HTTP status codes are specified as mandatory for that HTTP method in table 5.2.7.1-1 of 3GPP TS 29.500 [6].

In addition, the requirements in the following subclauses shall apply.

5.7.2 Protocol Errors

In this Release of the specification, there are no additional protocol errors applicable for the Nbsf_Management Service API.

5.7.3 Application Errors

The application errors defined for the Nbsf_Management Service API are listed in table 5.7.3-1. The PCF shall include in the HTTP status code a "ProblemDetails" data structure with the "cause" attribute indicating the application error as listed in table 5.7.3-1.

Table 5.7.3-1: Application errors

Application Error	HTTP status code	Description				
MULTIPLE_BINDING_INFO_FOUND	400 Bad Request	Indicates that the BSF found more than one				
		binding resource so it cannot provide the				
		selected PCF to the consumer. (NOTE 1)				
EXISTING_BINDING_INFO_FOUND	403 Forbidden	Indicates that the BSF found an existing PCF				
		binding information for the indicated				
		combination. (NOTE 2)				
NOTE 1: This application error is included in the responses to the GET request.						
NOTE 2: This application error is included in	NOTE 2: This application error is included in the responses to the POST request.					

5.8 Feature negotiation

The optional features in table 5.8-1 are defined for the Nbsf_Management Service API. They shall be negotiated using the extensibility mechanism defined in subclause 6.6 of 3GPP TS 29.500 [6].

Table 5.8-1: Supported Features

Feature number	Feature Name	Description	
1	MultiUeAddr	This feature indicates the support of multiple UE addresses (IPv6 prefixes or MAC addresses) in the same binding information.	
2	BindingUpdate	The consumer can use this feature for updating the session binding information.	
3	SamePcf	This feature indicates the support of same PCF selection for the indicated combination. (NOTE)	
4	ES3XX	Extended Support for 3xx redirections. This feature indicates the support of redirection for any service operation, according to Stateless NF procedures as specified in subclauses 6.5.3.2 and 6.5.3.3 of 3GPP TS 29.500 [6] and according to HTTP redirection principles for indirect communication, as specified in subclause 6.10.9 of 3GPP TS 29.500 [6].	
5	ExtendedSamePcf	This feature extends the support of same PCF selection for the indicated combination. This feature requires the support of SamePcf feature. (NOTE)	
UE addr feature is	ess is available in the PCF a	to the deployments where the N5 and/or Rx interface apply and the at the creation of the SM Policy Association. The "ExtendedSamePcf" ployment, regardless of UE address availability at the creation of SM Rx applicability.	

5.9 Security

As indicated in 3GPP TS 33.501 [15] and 3GPP TS 29.500 [6], the access to the Nbsf_Management API may be authorized by means of the OAuth2 protocol (see IETF RFC 6749 [16]), based on local configuration, using the "Client Credentials" authorization grant, where the NRF (see 3GPP TS 29.510 [12]) plays the role of the authorization server.

If OAuth2 is used, a n NF Service Consumer, prior to consuming services offered by the Nbsf_Management API, shall obtain a "token" from the authorization server, by invoking the Access Token Request service, as described in 3GPP TS 29.510 [12], subclause 5.4.2.2.

NOTE: When multiple NRFs are deployed in a network, the NRF used as authorization server is the same NRF that the NF Service Consumer used for discovering the Nbsf_Management service.

The Nbsf_Management API defines a single scope "nbsf-management" for the entire service, and it does not define any additional scopes at resource or operation level.

Annex A (normative): OpenAPI specification

A.1 General

The present Annex contains an OpenAPI [11] specification of HTTP messages and content bodies used by the Nbsf Management API.

This Annex shall take precedence when being discrepant to other parts of the specification with respect to the encoding of information elements and methods within the API.

NOTE: The semantics and procedures, as well as conditions, e.g. for the applicability and allowed combinations of attributes or values, not expressed in the OpenAPI definitions but defined in other parts of the specification also apply.

Informative copies of the OpenAPI specification file contained in this 3GPP Technical Specification are available on a Git-based repository, that uses the GitLab software version control system (see clause 5B of the 3GPP TR 21.900 [18] and subclause 5.3.1 of the 3GPP TS 29.501 [7] for further information).

A.2 Nbsf_Management API

```
openapi: 3.0.0
info:
  version: 1.1.2
  title: Nbsf Management
  description: |
    Binding Support Management Service API.
    © 2021, 3GPP Organizational Partners (ARIB, ATIS, CCSA, ETSI, TSDSI, TTA, TTC).
    All rights reserved.
externalDocs:
  description: 3GPP TS 29.521 V16.8.0; 5G System; Binding Support Management Service.
  url: 'http://www.3gpp.org/ftp/Specs/archive/29_series/29.521/
servers:
  - url: '{apiRoot}/nbsf-management/v1'
    variables:
      apiRoot:
        default: https://example.com
        description: apiRoot as defined in subclause 4.4 of 3GPP TS 29.501.
security:
  - {}
  - oAuth2ClientCredentials:
    - nbsf-management
paths:
  /pcfBindings:
      summary: Create a new Individual PCF binding information
      operationId: CreatePCFBinding
      tags:
        - PCF Bindings (Collection)
      requestBody:
        required: true
        content:
          application/json:
            schema:
              $ref: '#/components/schemas/PcfBinding'
      responses:
        '201':
          description: The creation of an individual PCF session binding.
            application/json:
              schema:
                $ref: '#/components/schemas/PcfBinding'
          headers:
            Location:
              description: 'Contains the URI of the newly created resource, according to the
structure: {apiRoot}/nbsf-management/v1/pcfBindings/{bindingId}'
              required: true
```

```
schema:
               type: string
         $ref: 'TS29571_CommonData.yaml#/components/responses/400'
        401:
          $ref: 'TS29571_CommonData.yaml#/components/responses/401'
         description: The existing PCF binding information stored in the BSF for the indicated
combination is returned.
         content:
           application/problem+json:
              schema:
                $ref: '#/components/schemas/ExtProblemDetails'
        '404':
         $ref: 'TS29571_CommonData.yaml#/components/responses/404'
        '411':
         $ref: 'TS29571_CommonData.yaml#/components/responses/411'
        '413':
         $ref: 'TS29571_CommonData.yaml#/components/responses/413'
        '415':
         $ref: 'TS29571_CommonData.yaml#/components/responses/415'
        '429':
          $ref: 'TS29571_CommonData.yaml#/components/responses/429'
         $ref: 'TS29571 CommonData.vaml#/components/responses/500'
        '503':
          $ref: 'TS29571_CommonData.yaml#/components/responses/503'
          $ref: 'TS29571_CommonData.yaml#/components/responses/default'
   get:
      summary: Read PCF Bindings information
      operationId: GetPCFBindings
      tags:
        - PCF Bindings (Collection)
      parameters:
        - name: ipv4Addr
         in: query
         description: The IPv4 Address of the served UE.
         required: false
         schema:
           $ref: 'TS29571_CommonData.yaml#/components/schemas/Ipv4Addr'
        - name: ipv6Prefix
         in: query
          description: The IPv6 Address of the served UE. The NF service consumer shall append
'/128' to the IPv6 address in the attribute value. E.g. '2001:db8:85a3::8a2e:370:7334/128'.
         required: false
         schema:
            $ref: 'TS29571_CommonData.yaml#/components/schemas/Ipv6Prefix'
        - name: macAddr48
         in: query
         description: The MAC Address of the served UE.
         required: false
         schema:
            $ref: 'TS29571_CommonData.yaml#/components/schemas/MacAddr48'
        - name: dnn
         in: query
         description: DNN.
         required: false
         schema:
           $ref: 'TS29571 CommonData.yaml#/components/schemas/Dnn'
        - name: supi
          in: query
         description: Subscription Permanent Identifier.
         required: false
         schema:
            $ref: 'TS29571_CommonData.yaml#/components/schemas/Supi'
        - name: gpsi
         in: query
         description: Generic Public Subscription Identifier
         required: false
           $ref: 'TS29571_CommonData.yaml#/components/schemas/Gpsi'
        - name: snssai
         in: query
          description: The identification of slice.
         required: false
         content:
           application/json:
```

```
$ref: 'TS29571_CommonData.yaml#/components/schemas/Snssai'
        - name: ipDomain
          in: query
          description: The IPv4 address domain identifier.
          required: false
          schema:
           type: string
        - name: supp-feat
          in: query
          description: To filter irrelevant responses related to unsupported features
          schema:
            \verb| fref: 'TS29571_CommonData.yaml#/components/schemas/SupportedFeatures'| \\
      responses:
        '200':
         description: The individual PCF session binding session binding information resource
matching the query parameter(s) is returned.
          content:
           application/json:
             schema:
               $ref: '#/components/schemas/PcfBinding'
        12041:
          description: There is no PCF session binding information matching the query parameter(s).
          $ref: 'TS29571 CommonData.vaml#/components/responses/400'
        '401':
          $ref: 'TS29571_CommonData.yaml#/components/responses/401'
          $ref: 'TS29571 CommonData.vaml#/components/responses/403'
        '404':
          $ref: 'TS29571_CommonData.yaml#/components/responses/404'
          $ref: 'TS29571 CommonData.yaml#/components/responses/406'
        '414':
          $ref: 'TS29571_CommonData.yaml#/components/responses/414'
        '429':
          $ref: 'TS29571_CommonData.yaml#/components/responses/429'
        '500':
          $ref: 'TS29571_CommonData.yaml#/components/responses/500'
        '503':
          $ref: 'TS29571_CommonData.yaml#/components/responses/503'
        default:
          $ref: 'TS29571_CommonData.yaml#/components/responses/default'
  /pcfBindings/{bindingId}:
      summary: Delete an existing Individual PCF Binding information
      operationId: DeleteIndPCFBinding
        - Individual PCF Binding (Document)
      parameters:
        - name: bindingId
          in: path
          description: Represents the individual PCF Session Binding.
          required: true
         schema:
           type: string
      responses:
        '204':
          description: No Content. The Individual PCF session binding information resource is
deleted.
        '307':
          $ref: 'TS29571_CommonData.yaml#/components/responses/307'
        '308':
          $ref: 'TS29571 CommonData.vaml#/components/responses/308'
        '400':
          $ref: 'TS29571_CommonData.yaml#/components/responses/400'
        '401':
          $ref: 'TS29571_CommonData.yaml#/components/responses/401'
        '403':
          $ref: 'TS29571_CommonData.yaml#/components/responses/403'
        '404':
          $ref: 'TS29571_CommonData.yaml#/components/responses/404'
          $ref: 'TS29571_CommonData.yaml#/components/responses/429'
        500:
          $ref: 'TS29571_CommonData.yaml#/components/responses/500'
          $ref: 'TS29571_CommonData.yaml#/components/responses/503'
```

```
default:
         $ref: 'TS29571_CommonData.yaml#/components/responses/default'
   patch:
      summary: Update an existing Individual PCF Binding information
      operationId: UpdateIndPCFBinding
      tags:
        - Individual PCF Binding (Document)
     parameters:
        - name: bindingId
          in: path
         description: Represents the individual PCF Session Binding.
         required: true
         schema:
           type: string
      requestBody:
       description: Parameters to update the existing session binding
       required: true
       content:
         application/merge-patch+json:
           schema:
             $ref: '#/components/schemas/PcfBindingPatch'
      responses:
        '200':
         description: OK (Successful update of the session binding)
         content:
           application/json:
             schema:
               $ref: '#/components/schemas/PcfBinding'
         $ref: 'TS29571_CommonData.yaml#/components/responses/307'
        '308':
         $ref: 'TS29571_CommonData.yaml#/components/responses/308'
        '400':
         $ref: 'TS29571_CommonData.yaml#/components/responses/400'
        '401':
          $ref: 'TS29571_CommonData.yaml#/components/responses/401'
         $ref: 'TS29571 CommonData.vaml#/components/responses/403'
        '404':
         $ref: 'TS29571_CommonData.yaml#/components/responses/404'
        '411':
         $ref: 'TS29571_CommonData.yaml#/components/responses/411'
        '413':
         $ref: 'TS29571_CommonData.yaml#/components/responses/413'
         $ref: 'TS29571_CommonData.yaml#/components/responses/415'
        '429':
          $ref: 'TS29571_CommonData.yaml#/components/responses/429'
        '500':
         $ref: 'TS29571_CommonData.yaml#/components/responses/500'
        '503':
         $ref: 'TS29571_CommonData.yaml#/components/responses/503'
        default:
          $ref: 'TS29571_CommonData.yaml#/components/responses/default'
components:
 securitySchemes:
   oAuth2ClientCredentials:
      type: oauth2
       clientCredentials:
         tokenUrl: '{nrfApiRoot}/oauth2/token'
           nbsf-management: Access to the Nbsf_Management API
 schemas:
   PcfBinding:
      type: object
     properties:
       supi:
          $ref: 'TS29571 CommonData.yaml#/components/schemas/Supi'
        gpsi:
         $ref: 'TS29571_CommonData.yaml#/components/schemas/Gpsi'
        ipv4Addr:
         $ref: 'TS29571_CommonData.yaml#/components/schemas/Ipv4Addr'
        ipv6Prefix:
          $ref: 'TS29571_CommonData.yaml#/components/schemas/Ipv6Prefix'
        addIpv6Prefixes:
         type: array
          items:
```

```
$ref: 'TS29571_CommonData.yaml#/components/schemas/Ipv6Prefix'
     minItems: 1
     description: The additional IPv6 Address Prefixes of the served UE.
    ipDomain:
     type: string
    macAddr48:
     $ref: 'TS29571_CommonData.yaml#/components/schemas/MacAddr48'
    addMacAddrs:
      type: array
      items:
       $ref: 'TS29571_CommonData.yaml#/components/schemas/MacAddr48'
     minItems: 1
     description: The additional MAC Addresses of the served UE.
    dnn:
     $ref: 'TS29571_CommonData.yaml#/components/schemas/Dnn'
   pcfFqdn:
     $ref: 'TS29510_Nnrf_NFManagement.yaml#/components/schemas/Fqdn'
   pcfIpEndPoints:
     type: array
     items:
       $ref: 'TS29510_Nnrf_NFManagement.yaml#/components/schemas/IpEndPoint'
     minItems: 1
      description: IP end points of the PCF hosting the Npcf_PolicyAuthorization service.
   pcfDiamHost:
     $ref: 'TS29571 CommonData.vaml#/components/schemas/DiameterIdentity'
   pcfDiamRealm:
     $ref: 'TS29571_CommonData.yaml#/components/schemas/DiameterIdentity'
     $ref: 'TS29510_Nnrf_NFManagement.yaml#/components/schemas/Fgdn'
   pcfSmIpEndPoints:
      type: array
      items:
        $ref: 'TS29510_Nnrf_NFManagement.yaml#/components/schemas/IpEndPoint'
     minItems: 1
     description: IP end points of the PCF hosting the Npcf_SMPolicyControl service.
    snssai:
     $ref: 'TS29571_CommonData.yaml#/components/schemas/Snssai'
    suppFeat:
     $ref: 'TS29571_CommonData.yaml#/components/schemas/SupportedFeatures'
   pcfId:
     $ref: 'TS29571_CommonData.yaml#/components/schemas/NfInstanceId'
   pcfSetId:
     $ref: 'TS29571_CommonData.yaml#/components/schemas/NfSetId'
   recoveryTime:
     $ref: 'TS29571_CommonData.yaml#/components/schemas/DateTime'
   paraCom:
     $ref: '#/components/schemas/ParameterCombination'
   bindLevel:
      $ref: '#/components/schemas/BindingLevel'
    ipv4FrameRouteList:
     type: array
      items:
        $ref: 'TS29571_CommonData.yaml#/components/schemas/Ipv4AddrMask'
     minItems: 1
    ipv6FrameRouteList:
      type: array
      items:
        $ref: 'TS29571_CommonData.yaml#/components/schemas/Ipv6Prefix'
     minItems: 1
 required:
    - dnn
    - snssai
PcfBindingPatch:
  type: object
  properties:
   ipv4Addr:
      $ref: 'TS29571_CommonData.yaml#/components/schemas/Ipv4AddrRm'
    ipDomain:
     type: string
     nullable: true
    ipv6Prefix:
      $ref: 'TS29571_CommonData.yaml#/components/schemas/Ipv6PrefixRm'
    addIpv6Prefixes:
     type: array
      items:
        $ref: 'TS29571_CommonData.yaml#/components/schemas/Ipv6Prefix'
     minItems: 1
     description: The additional IPv6 Address Prefixes of the served UE.
```

```
nullable: true
   macAddr48:
      $ref: 'TS29571_CommonData.yaml#/components/schemas/MacAddr48Rm'
    addMacAddrs:
      type: array
      items:
        $ref: 'TS29571_CommonData.yaml#/components/schemas/MacAddr48'
     minItems: 1
     description: The additional MAC Addresses of the served UE.
     nullable: true
    pcfId:
      $ref: 'TS29571_CommonData.yaml#/components/schemas/NfInstanceId'
    pcfFqdn:
      $ref: 'TS29510_Nnrf_NFManagement.yaml#/components/schemas/Fqdn'
   pcfIpEndPoints:
     type: array
      items:
        $ref: 'TS29510_Nnrf_NFManagement.yaml#/components/schemas/IpEndPoint'
      minItems: 1
     description: IP end points of the PCF hosting the Npcf_PolicyAuthorization service.
   pcfDiamHost:
      $ref: 'TS29571_CommonData.yaml#/components/schemas/DiameterIdentity'
     $ref: 'TS29571_CommonData.yaml#/components/schemas/DiameterIdentity'
ParameterCombination:
  type: object
  properties:
   supi:
     $ref: 'TS29571_CommonData.yaml#/components/schemas/Supi'
    dnn:
     $ref: 'TS29571_CommonData.yaml#/components/schemas/Dnn'
    snssai:
     $ref: 'TS29571_CommonData.yaml#/components/schemas/Snssai'
ExtProblemDetails:
  allOf:
    - $ref: 'TS29571_CommonData.yaml#/components/schemas/ProblemDetails'
    - $ref: '#/components/schemas/BindingResp'
BindingResp:
  type: object
 properties:
   pcfSmFqdn:
     $ref: 'TS29510_Nnrf_NFManagement.yaml#/components/schemas/Fgdn'
   pcfSmIpEndPoints:
      type: array
      items:
       $ref: 'TS29510_Nnrf_NFManagement.yaml#/components/schemas/IpEndPoint'
     minItems: 1
     description: IP end points of the PCF hosting the Npcf_SMPolicyControl service.
BindingLevel:
 anyOf:
  - type: string
   enum:
     - NF_SET
      - NF_INSTANCE
  - type: string
   description: >
     This string provides forward-compatibility with future
      extensions to the enumeration but is not used to encode
     content defined in the present version of this API.
  description: >
   Possible values are
    - "NF_SET"
    - "NF_INSTANCE"
```

Annex B (informative): Deployment option to support BSF and DRA coexistence due to network migration

As described in Annex B of 3GPP TS 23.503 [4], the Diameter Routing Agent (DRA) and the BSF can coexist in an operator's network during the network migration to 5GC. The DRA is described in 3GPP TS 29.213 [14] and can be a service consumer of the Nbsf_Management service.

During the Rx session establishment, the DRA can discover the selected PCF for the related subscriber by using the Nbsf_Management_Discovery service operation to obtain the related PCF address if it has no stored binding information derived from an ongoing Gx session for that subscriber.

- NOTE 1: For a UE in the EPC there is a Gx session and the DRA stores the binding information. For a UE in the 5GC the Npcf_SmPolicyControl service is used and the BSF stores the binding information.
- NOTE 2: If the DRA has no stored binding information derived from an ongoing Gx session for a subscriber, the DRA needs to request new binding information for each Rx session establishment because the information in the BSF could have changed compared to any previous binding information the DRA requested.

Annex C (informative): Change history

				С	hang	e history	
Date	TSG #	TSG Doc.	CR	Rev	Cat	Subject/Comment	New
2018-01						TS skeleton of Binding Support Management	0.0.0
						Service specification	
2018-01						Inclusion of documents agreed in CT3#94 C3-	0.1.0
						180301, C3-180191, C3-180192 and C3-180193.	
2019 02						Inclusion of documents agreed in CT2#05 C2	0.2.0
2018-03						Inclusion of documents agreed in CT3#95 C3-181350 and C3-181352.	0.2.0
2018-04						Inclusion of documents agreed in CT3#96 C3-	0.3.0
2010 04						182424 and C3-182510.	0.0.0
2018-05						Inclusion of documents agreed in CT3#97 C3-	0.4.0
						183287, C3-183500, C3-183881, C3-183502 and	
						C3-183733.	
2018-06	CT#80	CP-181031				TS sent to plenary for approval.	1.0.0
2018-06	CT#80	CP-181031				TS approved by plenary	15.0.0
2018-09	CT#81	CP-182015	0001	2	F	PCF id correction for BSF	15.1.0
2018-09	CT#81	CP-182015	0002		F	Reference update: OpenAPI specification	15.1.0
2018-09	CT#81	CP-182015	0004	2	F	Clarification on mandatory HTTP error status	15.1.0
0040.00	OT#04	OD 400045	0005	0	_	codes	45.4.0
2018-09	CT#81	CP-182015 CP-182015	0005		В	OpenAPI for TS 29.521	15.1.0
2018-09 2018-09	CT#81 CT#81	CP-182015 CP-182015	0006	1	F B	Description of Structured data types Support of IPv4 overlapping	15.1.0 15.1.0
2018-09	CT#81	CP-182015	0007	I	F	Correction of the service name	15.1.0
2018-09	CT#81	CP-182015	0009	1	F	Resource structure presentation	15.1.0
2018-09	CT#81	CP-183205	0009	1	F	Default value for apiRoot Default value for	15.1.0
2010-12	C1#62	CF-103203	0011			apiRoot	13.2.0
2018-12	CT#82	CP-183205	0012		F	Correction to DELETE Method for	15.2.0
2010 12	01,702	0. 100200	00.2		ľ	Nbsf_Management Service API	10.2.0
2018-12	CT#82	CP-183205	0013		F	Correction to Typos in URI Paths	15.2.0
2018-12	CT#82	CP-183205	0015		F	API version	15.2.0
2018-12	CT#82	CP-183205	0016		F	ExternalDocs OpenAPI field	15.2.0
2018-12	CT#82	CP-183205	0017		F	Location header field in OpenAPI	15.2.0
2018-12	CT#82	CP-183205	0018	1	F	Security	15.2.0
2018-12	CT#82	CP-183205	0019	1	F	supported content types	15.2.0
2018-12	CT#82	CP-183205	0020	2	F	HTTP Error responses	15.2.0
2018-12	CT#82	CP-183205	0021	2	F	DRA as service consumer	15.2.0
2018-12	CT#82	CP-183205	0023		F	Change presence in BSF binding	15.2.0
2018-12	CT#82	CP-183205	0024	1	F	Presence conditions in yaml file	15.2.0
2018-12	CT#82	CP-183205	0025	1	F	Missing 201 response body for POST to	15.2.0
0040.00	OT#80	00.400440	0000	_	_	/pcfBindings	45.0.0
2019-03	CT#83	CP-190113	0028	2	F	Handling of unsupported query parameter combinations	15.3.0
2019-03	CT#83	CP-190113	0029	1	F	Correction of description of the	15.3.0
2019-03	01#03	Cr - 190113	0029	'	'	Nbsf_Management_Register Service and	13.3.0
						Nbsf_Management_Discovery service operations	
2019-03	CT#83	CP-190113	0030		F	BSF resource cleanup	15.3.0
2019-03	CT#83	CP-190113	0031	1	F	Formatting of structured data types in query	15.3.0
						parameters	
2019-03	CT#83	CP-190113	0032	1	F	Correction on the handling of UE addresses	15.3.0
2019-03	CT#83	CP-190110	0033		F	Miscellaneous BSF correction	15.3.0
2019-03	CT#83	CP-190140	0034	1	F	OpenAPI Version number update	15.3.0
2019-06	CT#84	CP-191079	0036		F	Remove NSI ID	15.4.0
2019-06	CT#84	CP-191106		5	В	Support multiple UE addresses in one binding	16.0.0
2019-06	CT#84	CP-191106	0038	5	В	Binding update support	16.0.0
2019-06	CT#84	CP-191079	0039	1	F	Precedence of OpenAPI file	15.4.0
2019-06	CT#84	CP-191079	0040	1	F	Copyright Note in YAML files	15.4.0
2019-06	CT#84	CP-191089	0041	1	F	Correction of Location header in	16.0.0
2040.00	CT#0.4	OD 404404	0040	2	_	Nbsf_Management OpenAPI	16.0.0
2019-06	CT#84	CP-191101	0043		F	OpenAPI version number update	16.0.0
2019-09	CT#85	CP-192199	0045		F	Session binding for IPv6 addresses	16.1.0
2019-09	CT#85	CP-192156	0046	1	F	Support multiple UE addresses in BSF IP address handling in wireline access	16.1.0
2019-09 2019-09	CT#85 CT#85	CP-192152 CP-192234	0047 0050	2	B F	OpenAPI version update TS 29.521 Rel-16	16.1.0 16.1.0
2019-09	C1#03	06-192234	0030		ļ F	OpenAri version upuale 10 29.021 Kel-10	10.1.0

2019-12	CT#86	CP-193197	0053	3	В	Same PCF selection for the same UE ID, S-	16.2.0
						NSSAI and DNN combination	
2019-12	CT#86	CP-193197	0054		F	Update of API version and TS version in OpenAPI file	16.2.0
2020-03	CT#87e	CP-200207	0055	1	В	Update of the same PCF selection	16.3.0
2020-03	CT#87e	CP-200207	0056		В	DNN Clarification	16.3.0
2020-03	CT#87e	CP-200208	0058	2	В	Adding NWDAF as Nbsf_management service consumer	16.3.0
2020-03	CT#87e	CP-200207	0059		F	Resolve editor note for PATCH	16.3.0
2020-03	CT#87e	CP-200207		1	F	Miscellaneous errors	16.3.0
2020-03	CT#87e	CP-200253	0061	1	F	Support of the Update service operation	16.3.0
2020-03	CT#87e	CP-200214	0062	<u> </u>	F	OpenAPI: usage of the "tags" keyword	16.3.0
2020-03	CT#87e	CP-200260		1	В	PCF set Id/PCF Id in	16.3.0
			0003	'		Nbsf_Management_Register/Update	
2020-03	CT#87e	CP-200215	0064		F	Correction on PcfBinding	16.3.0
2020-03	CT#87e	CP-200216	0065		F	Update of OpenAPI version and TS version in externalDocs field	16.3.0
2020-06	CT#88e	CP-201233	0066	1	F	Corrections on SamePcf	16.4.0
2020-06	CT#88e	CP-201246	0067	1	F	Corrections related to UEaddr	16.4.0
2020-06	CT#88e	CP-201259	0068	3	В	Update of PCF address(es)	16.4.0
2020-06	CT#88e	CP-201275	0069	2	В	Clarification of the DS-TT MAC address	16.4.0
2020-06	CT#88e	CP-201228		3	В	Support of full Frame Routing feature	16.4.0
2020-06	CT#88e	CP-201212	0071	1	F	Binding information retrieval: PCF set ID and PCF instance ID	
2020-06	CT#88e	CP-201296	0073	2	F	Correct use of application error	16.4.0
2020-06	CT#88e	CP-201228	0074	1	F	Correct IPv6 prefix	16.4.0
2020-06	CT#88e	CP-201244		1	F	Storage of YAML files in ETSI Forge	16.4.0
2020-06	CT#88e	CP-201246	_	1	F	Adding DRA as Nbsf_management service consumer	16.4.0
2020-06	CT#88e	CP-201258	0081	1	В	Update of PCF address(es)	16.4.0
2020-06	CT#88e	CP-201256	_	1	F	URI of the Nbsf_Management service	16.4.0
2020-06	CT#88e	CP-201222		1	Α	Correction to the condition of BSF service	16.4.0
						operations	
2020-06	CT#88e	CP-201244	0086	1	F	Optionality of ProblemDetails	16.4.0
2020-06	CT#88e	CP-201233	0087	1	F	suppFeat attribute within PcfBinding data	16.4.0
2020-06	CT#88e	CP-201244	0088	1	F	Supported headers, Resource Data type and yaml mapping	16.4.0
2020-06	CT#88e	CP-201255	0090		F	Update of OpenAPI version and TS version in externalDocs field	16.4.0
2020-09	CT#89e	CP-202077	0092		F	Data type corrections	16.5.0
2020-09	CT#90e	CP-203139	0092	1	F	Essential Corrections and alignments	16.6.0
2020-12	CT#90e CT#91e	CP-210191	_	1	F	Support of stateless NFs	16.7.0
2021-03	CT#91e	CP-210191	0094	+	F	Correction to Framed Routing feature	16.7.0
2021-03	CT#91e	CP-210202	0095		F	Storage of YAML files in ETSI Forge	16.7.0
2021-03	CT#91e	CP-210217 CP-210205		1	F	Correction to SamePcf feature	16.7.0
				-	F	Update of OpenAPI version and TS version in	
2021-03	CT#91e	CP-210239	0101			externalDocs field	16.7.0
2021-06	CT#92e	CP-211219	0104		F	Correction to Overview and Introduction	16.8.0
2021-06	CT#92e	CP-211200	0106	1	F	Redirect responses with "application/json" media type	16.8.0
2021-06	CT#92e	CP-211219	0108	1	F	Correction to ExtendedSamePcf feature	16.8.0
2021-06	CT#92e	CP-211264	0110		F	Update of OpenAPI version and TS version in externalDocs field	16.8.0
2021-12	CT#94e	CP-213224	0131		F	Correction to PCF Session binding update	16.9.0

History

Document history					
V16.4.0	August 2020	Publication			
V16.5.0	November 2020	Publication			
V16.6.0	January 2021	Publication			
V16.7.0	April 2021	Publication			
V16.8.0	August 2021	Publication			
V16.9.0	January 2022	Publication			