# ETSI TS 132 111-2 V15.1.0 (2019-06)



Digital cellular telecommunications system (Phase 2+) (GSM); Universal Mobile Telecommunications System (UMTS);

LTE;

Telecommunication management; Fault Management;

Part 2: Alarm Integration Reference Point (IRP): Information Service (IS)

(3GPP TS 32.111-2 version 15.1.0 Release 15)



### Reference RTS/TSGS-0532111-2vf10

Keywords GSM,LTE,UMTS

#### **ETSI**

650 Route des Lucioles F-06921 Sophia Antipolis Cedex - FRANCE

Tel.: +33 4 92 94 42 00 Fax: +33 4 93 65 47 16

Siret N° 348 623 562 00017 - NAF 742 C Association à but non lucratif enregistrée à la Sous-Préfecture de Grasse (06) N° 7803/88

#### Important notice

The present document can be downloaded from: http://www.etsi.org/standards-search

The present document may be made available in electronic versions and/or in print. The content of any electronic and/or print versions of the present document shall not be modified without the prior written authorization of ETSI. In case of any existing or perceived difference in contents between such versions and/or in print, the prevailing version of an ETSI deliverable is the one made publicly available in PDF format at <a href="https://www.etsi.org/deliver">www.etsi.org/deliver</a>.

Users of the present document should be aware that the document may be subject to revision or change of status.

Information on the current status of this and other ETSI documents is available at <a href="https://portal.etsi.org/TB/ETSIDeliverableStatus.aspx">https://portal.etsi.org/TB/ETSIDeliverableStatus.aspx</a>

If you find errors in the present document, please send your comment to one of the following services: https://portal.etsi.org/People/CommitteeSupportStaff.aspx

#### **Copyright Notification**

No part may be reproduced or utilized in any form or by any means, electronic or mechanical, including photocopying and microfilm except as authorized by written permission of ETSI.

The content of the PDF version shall not be modified without the written authorization of ETSI.

The copyright and the foregoing restriction extend to reproduction in all media.

© ETSI 2019. All rights reserved.

**DECT™**, **PLUGTESTS™**, **UMTS™** and the ETSI logo are trademarks of ETSI registered for the benefit of its Members. **3GPP™** and **LTE™** are trademarks of ETSI registered for the benefit of its Members and of the 3GPP Organizational Partners.

oneM2M<sup>™</sup> logo is a trademark of ETSI registered for the benefit of its Members and of the oneM2M Partners.

GSM® and the GSM logo are trademarks registered and owned by the GSM Association.

# Intellectual Property Rights

#### **Essential patents**

IPRs essential or potentially essential to normative deliverables may have been declared to ETSI. The information pertaining to these essential IPRs, if any, is publicly available for **ETSI members and non-members**, and can be found in ETSI SR 000 314: "Intellectual Property Rights (IPRs); Essential, or potentially Essential, IPRs notified to ETSI in respect of ETSI standards", which is available from the ETSI Secretariat. Latest updates are available on the ETSI Web server (https://ipr.etsi.org/).

Pursuant to the ETSI IPR Policy, no investigation, including IPR searches, has been carried out by ETSI. No guarantee can be given as to the existence of other IPRs not referenced in ETSI SR 000 314 (or the updates on the ETSI Web server) which are, or may be, or may become, essential to the present document.

#### **Trademarks**

The present document may include trademarks and/or tradenames which are asserted and/or registered by their owners. ETSI claims no ownership of these except for any which are indicated as being the property of ETSI, and conveys no right to use or reproduce any trademark and/or tradename. Mention of those trademarks in the present document does not constitute an endorsement by ETSI of products, services or organizations associated with those trademarks.

# **Legal Notice**

This Technical Specification (TS) has been produced by ETSI 3rd Generation Partnership Project (3GPP).

The present document may refer to technical specifications or reports using their 3GPP identities. These shall be interpreted as being references to the corresponding ETSI deliverables.

The cross reference between 3GPP and ETSI identities can be found under http://webapp.etsi.org/key/queryform.asp.

# Modal verbs terminology

In the present document "shall", "shall not", "should", "should not", "may", "need not", "will", "will not", "can" and "cannot" are to be interpreted as described in clause 3.2 of the <u>ETSI Drafting Rules</u> (Verbal forms for the expression of provisions).

"must" and "must not" are NOT allowed in ETSI deliverables except when used in direct citation.

# Contents

Intelle	ectual Property Rights	2
Legal	1 Notice	2
Moda	al verbs terminology	2
Forev	word	7
Introd	duction	7
1	Scope	9
2	References	9
3	Definitions and abbreviations	10
3.1	Definitions	
3.2	Abbreviations	10
4	Basic aspects	11
4.1	Void	
4.2	System Context	
5	Information Object Classes	12
5.1	Imported information entities and local labels	
5.2	Class diagram	
5.2.0	Introduction	
5.2.1	Attributes and relationships	
5.2.2	Inheritance	13
5.3	Information Object Class Definitions	13
5.3.1	AlarmInformation	13
5.3.1.1	1 Definition	13
5.3.1.2	2 Attribute	14
5.3.1.3	3 State diagram	14
5.3.2	AlarmList	16
5.3.2.1		
5.3.2.2		
5.3.3	AlarmIRP	
5.3.3.1		
5.3.3.2		
5.3.3.3		
5.3.4	Comment	
5.3.4.1		
5.3.4.2		
5.3.5	CorrelatedNotification	
5.3.5.1		
5.3.5.2		
5.3.6	MonitoredEntity	
5.3.6.1		
5.3.6.2 5.4	2 Attribute	
5.4 5.4.1	relation-AlarmIRP-AlarmList (M)	
5.4.1.1	· /	
5.4.1.2		
5.4.1.3		
5.4.2	relation-AlarmList-AlarmInformation (M)	
5.4.2.1	· · ·	
5.4.2.2		
5.4.2.3		
5.4.3	relation-AlarmInformation-Comment (M)	
5.4.3.1		
5432	2 Role	20

5.4.3.3	3 Constraint	20
5.4.4	relation-AlarmInformation-CorrelatedNotification (M)	20
5.4.4.1	Definition	20
5.4.4.2	2 Role	20
5.4.4.3		
5.4.5	relation-AlarmedObject-AlarmInformation (M)	
5.4.5.1	· · · · · · · · · · · · · · · · · · ·	
5.4.5.2		
5.4.5.3		
5.4.6	relation-backUpObject-AlarmInformation (O)	
5.4.6.1		
5.4.6.2		
5.4.6.3		
5.5	Information attribute definition	
5.5.1	Definition and legal values	
5.5.2	Constraints	25
6	Interface Definition	26
6.1	Class diagram	
6.2	Generic rules	
6.3	Interface AlarmIRPOperations_1 (M)	
6.3.1	acknowledgeAlarms (M)	
6.3.1.1		
6.3.1.2	r	
6.3.1.3	1	
6.3.1.4		
6.3.1.5		
6.3.1.6	5 Exceptions	30
6.3.2	getAlarmList (M)	30
6.3.2.1	Definition	30
6.3.2.2	2 Input Parameters	31
6.3.2.3	•	
6.3.2.4	•	
6.3.2.5		
6.3.2.6		
6.4	Interface AlarmIRPOperation_2 (O)	
6.4.1	getAlarmCount (M)	
6.4.1.1		
6.4.1.2		
6.4.1.3		
6.4.1.3	<u>*</u>	
6.4.1.5		
6.4.1.6	±	
6.5	Interface AlarmIRPOperation_3 (O)	
6.5.1	unacknowledgeAlarms (M)	
6.5.1.1		
6.5.1.2		
6.5.1.3	1	
6.5.1.4	Pre-condition	39
6.5.1.5		
6.5.1.6	5 Exceptions	39
6.6	Interface AlarmIRPOperation_4 (O)	39
6.6.1	setComment (M)	
6.6.1.1		
6.6.1.2		
6.6.1.3	1	
6.6.1.4	1	
6.6.1.5		
6.6.1.6		
6.7	Interface AlarmIRPOperation_5 (O)	
6.7.1	clearAlarms (M)	
6.7.1 6.7.1.1	· ·	41 41
/	DEHIIIOH	41

6.7.1.2	Input Parameter	42
6.7.1.3	Output Parameter	42
6.7.1.4	Pre-condition	42
6.7.1.5	Post-condition	42
6.7.1.6	Exceptions	43
6.8	Notification AlarmIRPNotifications_1 (M)	43
6.8.0	Introduction	43
6.8.1	notifyNewAlarm (M)	43
6.8.1.1	Definition	43
6.8.1.2	Input Parameters	44
6.8.1.3	Input Parameters for notification related to security alarm	45
6.8.1.4	Triggering Event	45
6.8.1.4.1	From-state	45
6.8.1.4.2	To-state	46
6.8.2	notifyAckStateChanged (M)	46
6.8.2.1	Definition	
6.8.2.2	Input Parameters	
6.8.2.3	Triggering Event	
6.8.2.3.1	From-state	
6.8.2.3.2	To-state	
6.8.3	notifyClearedAlarm (M)	48
6.8.3.1	Definition	
6.8.3.2	Input Parameters	
6.8.3.3	Triggering Event	
6.8.3.3.1	From-state	
6.8.3.3.2	To-state	
6.8.4	notifyAlarmListRebuilt (M)	
6.8.4.1	Definition	
6.8.4.2	Input Parameters	
6.8.4.3	Triggering Event	
6.8.4.3.1	From-state	
6.8.4.3.2	To-state	
6.9	Notification AlarmIRPNotification_2 (O)	
6.9.1	notifyChangedAlarm (M)	
6.9.1.1	Definition	
6.9.1.2	Input Parameters	
6.9.1.3	Triggering Event	
6.9.1.3.1	From-state	
6.9.1.3.2	To-state	
6.10	Notification AlarmIRPNotification_3 (O)	
6.10.1	notifyComments (M)	
6.10.1.1	Definition	
6.10.1.2	Input Parameters	
6.10.1.3 6.10.1.3.1	Triggering EventsFrom-state	
6.10.1.3.1		
6.10.1.3.2	To-state Notification AlarmIRPNotification_4 (O)	
6.11.1	notifyPotentialFaultyAlarmList (M)	
6.11.1.1	Definition Definition	
6.11.1.2	Input Parameters	
6.11.1.3	Triggering Event	
6.11.1.3.1	From-state	
6.11.1.3.1		
6.12	Notification AlarmIRPNotification_5 (O)	
6.12.1	notifyCorrelatedNotificationChanged (M)	
6.12.1.1	Definition	
6.12.1.2	Input Parameters	
6.12.1.3	Triggering Events	
6.12.1.3.1	From-state	
6.12.1.3.2		
6.13	Notification AlarmIRPNotification_6 (O)	
6.13.1	notifyChangedAlarmGeneral (M)	

6.13.1.1	Definition		57
6.13.1.2	Input Parame	eters	58
6.13.1.3	Input Parame	eters for notification related to security alarm	59
6.13.1.4		Event	
6.13.1.4.1	From-sta	te	60
6.13.1.4.2	To-state.		60
Annex A (no	ormative):	Event Types	61
Annex B (no	ormative):	Probable Causes	62
Annex C (in	formative):	Examples of using notifyChangedAlarm	71
Annex D (in	formative):	Examples of using correlatedNotification	73
Annex E (in	formative):	AcknowledgeAlarms operation scenario	74
Annex F (in	formative):	Change history	75
History			76

### **Foreword**

This Technical Specification has been produced by the 3<sup>rd</sup> Generation Partnership Project (3GPP).

The contents of the present document are subject to continuing work within the TSG and may change following formal TSG approval. Should the TSG modify the contents of the present document, it will be re-released by the TSG with an identifying change of release date and an increase in version number as follows:

Version x.y.z

where:

- x the first digit:
  - 1 presented to TSG for information;
  - 2 presented to TSG for approval;
  - 3 or greater indicates TSG approved document under change control.
- y the second digit is incremented for all changes of substance, i.e. technical enhancements, corrections, updates, etc.
- z the third digit is incremented when editorial only changes have been incorporated in the document.

### Introduction

The present document is part of a TS-family covering the 3<sup>rd</sup> Generation Partnership Project: Technical Specification Group Services and System Aspects; Telecommunication management; as identified below:

- 32.111-1 "Fault Management; Part 1: 3G fault management requirements".
- 32.111-2 "Fault Management; Part 2: Alarm Integration Reference Point (IRP): Information Service (IS)".
- 32.111-6 "Fault Management; Part 6: Alarm Integration Reference Point (IRP): Solution Set (SS) definitions.

The present document is part of a set of TSs which describes the requirements and information model necessary for the Telecommunication Management (TM) of 3GPP systems. The TM principles and TM architecture are specified in 3GPP TS 32.101 [6] and 3GPP TS 32.102 [7].

A 3GPP system is composed of a multitude of Network Elements (NE) of various types and, typically, different vendors inter-operate in a co-ordinated manner in order to satisfy the network users' communication requirements. The occurrence of failures in a NE may cause a deterioration of this NE's function and/or service quality and will, in severe cases, lead to the complete unavailability of the NE. In order to minimize the effects of such failures on the Quality of Service (QoS) as perceived by the network users it is necessary to:

- detect failures in the network as soon as they occur and alert the operating personnel as fast as possible;

isolate the failures (autonomously or through operator intervention), i.e. switch off faulty units and, if applicable, limit the effect of the failure as much as possible by reconfiguration of the faulty NE/adjacent NEs;

- if necessary, determine the cause of the failure using diagnosis and test routines; and,
- repair/eliminate failures in due time through the application of maintenance procedures.

This aspect of the management environment is termed "Fault Management" (FM). The purpose of FM is to detect failures as soon as they occur and to limit their effects on the network QoS as far as possible. The latter is achieved by bringing additional/redundant equipment into operation, reconfiguring existing equipment/NEs, or by repairing/eliminating the cause of the failure.

Fault Management (FM) encompasses all of the above functionalities except commissioning/decommissioning of NEs and potential operator triggered reconfiguration (these are a matter of Configuration Management).

FM also includes associated features in the Operations System (OS), such as the administration of alarm list, the presentation of operational state information of physical and logical devices/resources/functions, and the provision and analysis of the alarm and state history of the network.

# 1 Scope

The present document defines the Alarm Integration Reference Point (IRP) Information Service (IS), which addresses the alarm surveillance aspects of Fault Management (FM), applied to the Itf-N.

The purpose of the AlarmIRP is to define an interface through which a "system" (typically a Network Element Manager or a Network Element) can communicate alarm information for its managed objects to one or several Manager Systems (typically Network Management Systems).

The Alarm IRP IS defines the semantics of alarms and the interactions visible across the reference point in a protocol neutral way. It defines the semantics of the operations and notifications visible in the IRP. It does not define the syntax or encoding of the operations, notifications and their parameters.

# 2 References

[14]

The following documents contain provisions which, through reference in this text, constitute provisions of the present document.

- References are either specific (identified by date of publication, edition number, version number, etc.) or non-specific.
- For a specific reference, subsequent revisions do not apply.
- For a non-specific reference, the latest version applies. In the case of a reference to a 3GPP document (including a GSM document), a non-specific reference implicitly refers to the latest version of that document *in the same Release as the present document*.

[1]	3GPP TS 32.150: "Telecommunication management; Integration Reference Point (IRP) Concept and definitions".
[2]	ITU-T Recommendation X.733 (02/92): "Information technology - Open Systems Interconnection - Systems Management: Alarm reporting function".
[3]	$ITU-T\ Recommendation\ X.721\ (02/92): "Information\ Technology\ -\ Open\ Systems\ Interconnection\ -Structure\ of\ management\ information:\ Definition\ of\ management\ information".$
[4]	3GPP TS 32.401: "Telecommunication management; Performance Management (PM); Concept and requirements".
[5]	3GPP TS 32.302: "Telecommunication management; Configuration Management (CM); Notification Integration Reference Point (IRP): Information Service (IS)".
[6]	3GPP TS 32.101: "Telecommunication management; Principles and high level requirements".
[7]	3GPP TS 32.102: "Telecommunication management; Architecture".
[8]	Void.
[9]	3GPP TS 32.111-1: "Telecommunication management; Fault Management; Part 1: 3G fault management requirements".
[10]	Void.
[11]	ITU-T Recommendation M.3100 (04/05): "Generic network information model".
[12]	Void.
[13]	Void.

management; Information Service (IS)".

3GPP TS 32.312: "Telecommunication management; Generic Integration Reference Point (IRP)

[15]	ITU-T Recommendation X.736 (01/92): "Information technology - Open Systems Interconnection - Systems Management: Security alarm reporting function".
[16]	3GPP TS 21.905: "Vocabulary for 3GPP Specifications".
[17]	3GPP TS 28.622: "Telecommunication management; Generic Network Resource Model (NRM) Integration Reference Point (IRP); Information Service (IS)".
[18]	ETSI TS 101 251 V6.3.0 (1999-07): "Digital cellular telecommunications system (Phase 2+); Fault management of the Base Station System (BSS) (GSM 12.11 version 6.3.0 Release 1997) "

### 3 Definitions and abbreviations

#### 3.1 Definitions

For the purposes of the present document, the terms and definitions given in 3GPP TS 32.101 [6], 3GPP TS 32.102 [7], 3GPP TS 32.111-1 [9], 3GPP TS 21.905 [16] and the following apply:

active alarm: an alarm that has not been cleared (i.e. an alarm whose perceivedSeverity is not Cleared).

Event: Network occurrence which has significance for the management of an NE. Events do not have state.

**IRPAgent:** See 3GPP TS 32.150 [1].

**IRPManager:** See 3GPP TS 32.150 [1].

**IRP document version number string (IRPVersion):** See 3GPP TS 32.312 [14].

**Itf-N:** Management interface defined in 3GPP TS 32.101 [6] subclause 5.1.2.2 and 3GPP TS 32.102 [7] subclause 7.3.2.

Matching-Criteria-Attributes: which identifies a set of ITU-T Recommendation X.733 [2] defined attributes. Notifications carrying identical values for these attributes are considered to be carrying alarm information related to (a) the same network resource and (b) the same alarmed condition. The matching-criteria-attributes are: objectInstance, eventType, probableCause and specificProblem, if present.

**Notification:** Information message originated below Itf-N..

### 3.2 Abbreviations

TM

**UML** 

For the purposes of the present document, the abbreviations given in 3GPP TS 32.101 [6], 3GPP TS 32.102 [7], 3GPP TS 32.111-1 [9], 3GPP TS 21.905 [16] and the following apply. An abbreviation defined in the present document takes precedence over the definition of the same abbreviation, if any, in 3GPP TS 32.101 [6], 3GPP TS 32.102 [7], 3GPP TS 32.111-1 [9] and 3GPP TS 21.905 [16], in that order.

DN Distinguished Name EM Element Manager FM Fault Management IOC **Information Object Class IRP Integration Reference Point** Information Service IS Network Element NE NM Network Manager Operations System OS QoS Quality of Service SS Solution Set SupportIOC Support Information Object Class

Telecommunication Management

# 4 Basic aspects

### 4.1 Void

# 4.2 System Context

The general definition of the System Context for the present IRP is found in 3GPP TS 32.150 [1] subclause 4.7. In addition, the set of related IRP(s) relevant to the present IRP is shown in the two diagrams below.

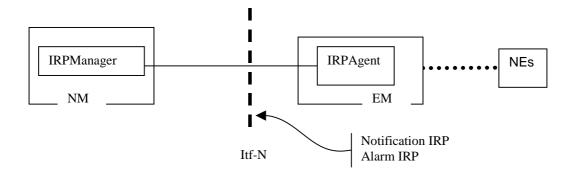


Figure 1: System Context A

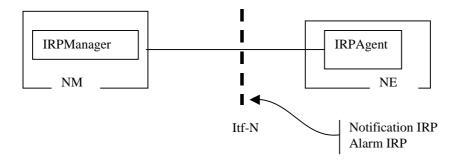


Figure 2: System Context B

# 5 Information Object Classes

# 5.1 Imported information entities and local labels

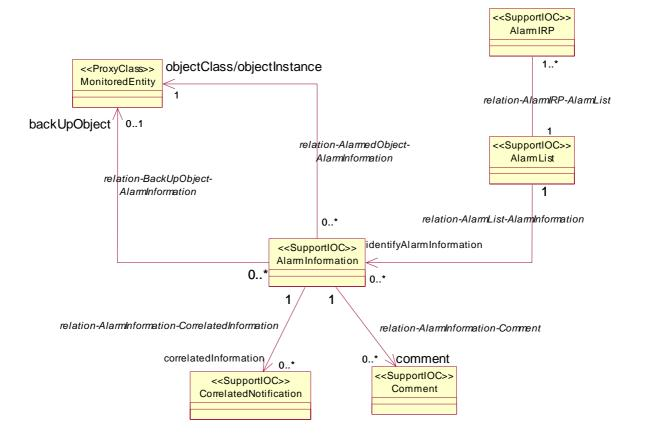
Label reference	Local label
32.302 [5], SupportIOC, NotificationIRP	NotificationIRP
32.302 [5], interface, notificationIRPNotification	NotificationIRPNotification
32.312 [14], SupportIOC, ManagedGenericIRP	ManagedGenericIRP

### 5.2 Class diagram

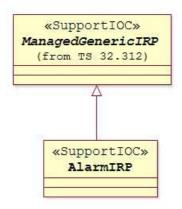
#### 5.2.0 Introduction

This clause introduces the set of classes (i.e. IOCs, SupportIOCs) that encapsulate information within the AlarmIRP. The intent is to identify the information required for the AlarmIRP implementation of its operations and notification emission. This clause provides the overview of all support object classes in UML. Subsequent clauses provide more detailed specification of various aspects of these support object classes.

### 5.2.1 Attributes and relationships



#### 5.2.2 Inheritance



# 5.3 Information Object Class Definitions

#### 5.3.1 AlarmInformation

#### 5.3.1.1 Definition

AlarmInformation contains information about alarm condition of an alarmed MonitoredEntity.

One AlarmIRP is related to at most one AlarmList. The IRPAgent or its related AlarmIRP or the related AlarmList assigns an identifier, called alarmId, to each AlarmInformation in the AlarmList. An alarmId unambiguously identifies one AlarmInformation in the AlarmList.

#### 5.3.1.2 Attribute

Attribute name	Support Qualifier
alarmId	M
notificationId	M
alarmRaisedTime	M
alarmClearedTime	M
alarmChangedTime	0
eventType	M
probableCause	M
perceivedSeverity	M
rootCauseIndicator	0
specificProblem	0
backedUpStatus	0
trendIndication	0
thresholdInfo	0
stateChangeDefinition	0
monitoredAttributes	0
proposedRepairActions	0
additionalText	0
additionalInformation	O(see note 4)
ackTime	M
ackUserId	M
ackSystemId	0
ackState	M
clearUserId	O (see note 2)
clearSystemId	O (see note 2)
serviceUser	O (see note 3)
serviceProvider	O (see note 3)
securityAlarmDetector	O (see note 3)
NOTE 4: Void	· · · · · · · · · · · · · · · · · · ·

NOTE 1: Void.

- NOTE 2: These attributes and qualifiers are applicable only if the IRPAgent supports clearAlarms() (they are absent if clearAlarms() is not supported).
- NOTE 3: These attributes must be supported if the IRPAgent emits notifyNewAlarm that carries security alarm information.
- NOTE 4: This attribute is optionally populated whenever vendor specific attributes are needed.

  A specific condition for this optional population is when an alarm presented by the EM (e.g. EM user interface) has different values of perceived severity, and / or alarm type, compared with the values presented to the Itf-N.

#### 5.3.1.3 State diagram

Alarms have states. The alarm state information is captured in AlarmInformation in AlarmList.

The solid circle icon represents the Start State. The double circle icon represents the End State. In this state, the alarm is Cleared and acknowledged. The AlarmInformation shall not be accessible via the IRP and is removed from the AlarmList.

Note the state diagram uses " X / Y ^ Z " to label the arc that indicates state transition. The meanings of X, Y and Z are:

- X identifies the triggering event
- Y identifies the action of AlarmIRP because of the triggering event
- Z is the notification to be emitted by AlarmIRP because of the triggering event

Note that acknowledgeAlarm^notifyAckStateChanged and the unacknowledgeAlarm^notifyAckStateChange refer to cases when the request of the IRPManager is successful for the AlarmInformation concerned. They do not refer to the cases when the request is a failure since in the failure cases, no state transition would occur.

Note that, to reduce cluttering to the diagram, the setComment^notifyComment is not included in the figure. One transition should be applied from unack&unclear to itself. Similarly, another transition should be applied from ack&unclear to itself. Another one is from unack&clear to itself.

"PS" used in the state diagram stands for "perceived severity".

Figure A is used if it supports 'notifyChangedAlarm and Figure B is used if it does not support 'notifyChangedAlarm.

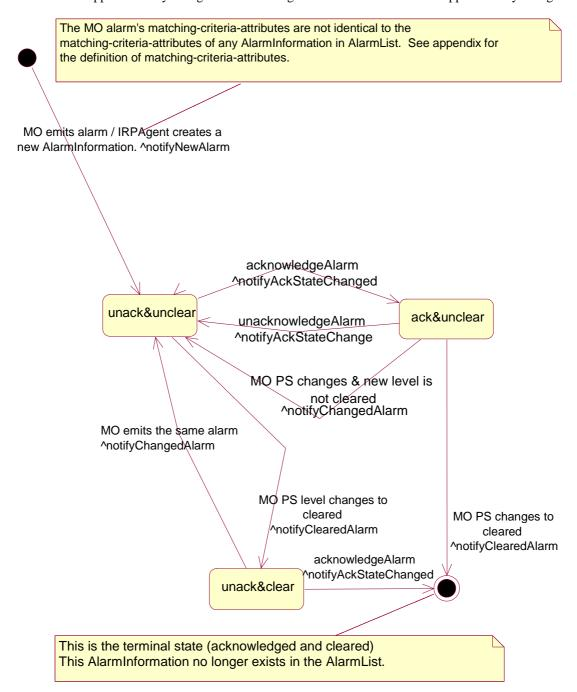


Figure A. ^notifyChangedAlarm supported

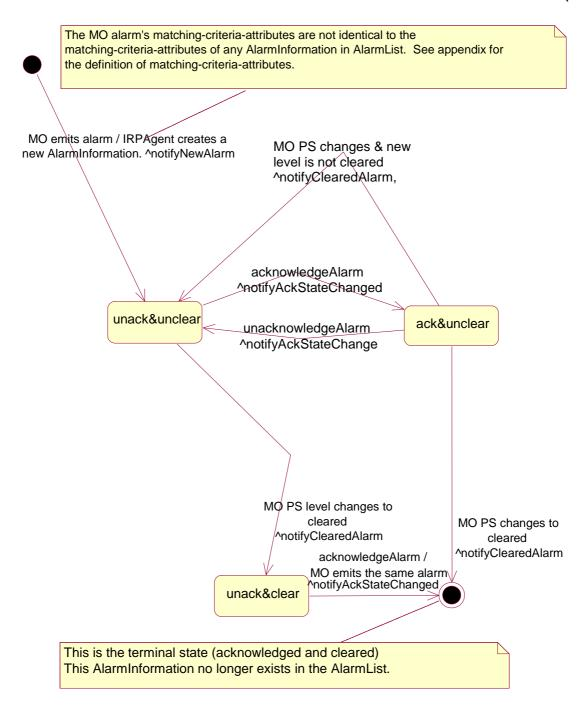


Figure B. ^notifyChangedAlarm not supported

#### 5.3.2 AlarmList

#### 5.3.2.1 Definition

AlarmIRP maintains an AlarmList that contains currently active alarms (i.e. AlarmInformation whose perceivedSeverity is not Cleared) and alarms that are Cleared but not yet acknowledged.

#### 5.3.2.2 Attribute

There is no additional attribute defined for this class besides those inherited.

#### 5.3.3 AlarmIRP

#### 5.3.3.1 Definition

AlarmIRP is the representation of the alarm management capabilities specified by the present document. This class inherits from ManagedGenericIRP class specified in 3GPP TS 32.312 [14].

#### 5.3.3.2 Attribute

There is no additional attribute defined for this class besides those inherited.

#### 5.3.3.3 Notification Table

Name	Qualifier	Notes
notifyAlarmListRebuilt	М	See 6.8.4.
notifyPotentialFaultyAlarmList	0	See 6.11.1.

#### 5.3.4 Comment

#### 5.3.4.1 Definition

Comment contains commentary and associated information such as the time when the commentary is made.

#### 5.3.4.2 Attribute

Attribute Name	Support Qualifier
commentTime	M
commentText	M
commentUserId	M
commentSystemId	0

#### 5.3.5 CorrelatedNotification

#### 5.3.5.1 Definition

It identifies one MonitoredEntity. For that MonitoredEntity identified, a set of notification identifiers is also identified. One or more CorrelatedNotification instances can be related to an AlarmInformation. In this case, the information of the AlarmInformation is said to be correlated to information carried in the notifications identified by the CorrelatedNotification instances. See further definition of correlated notification in ITU-T Recommendation X.733 [2], clause 8.1.2.9.

The notification identified by the CorrelatedNotification, as defined in ITU-T and used here, can carry all types of information and not restricted to carrying alarm information only (see TS 32.302 [5]). For example, a notification, identified by the CorrelatedNotification, can indicate a managed instance attribute value change. In this case, the information of the AlarmInformation is said to be correlated to the managed instance attribute value change event.

The meaning of correlation is dependent on the type of notification itself. See the comment column of the correlatedNotification input parameter for each type of notification, such as notifyNewAlarm.

Notification carries AlarmInformation. The AlarmInformation instances referred to by the correlatedNotification may or may not exist in the AlarmList. For example, the AlarmInformation carried by the identified notification may have been acknowledged and Cleared and therefore, no longer exist in the AlarmList.

#### 5.3.5.2 Attribute

Attribute Name	Support Qualifier
source	M
notificationIdSet	M

### 5.3.6 MonitoredEntity

#### 5.3.6.1 Definition

It represents classes that can have an alarmed state. The types of classes that can have alarmed state are:

- a) All classes whose Notification Tables include alarm notifications.
- b) VSE subclass of 3GPP defined classes and VSE defined classes that can have alarmed state.

The objectClass and objectInstance of this class identifies an instance of this class. The AlarmInformation uses this information in two places. In one place, the information is used to identify the instance that is in alarmed state. In another place, the information is used to identify an instance that can be used as the back up network resource for the instance that is in alarmed state.

#### 5.3.6.2 Attribute

There is no attribute for this class.

# 5.4 Information relationships definition

### 5.4.1 relation-AlarmIRP-AlarmList (M)

#### 5.4.1.1 Definition

This represents the relationship between AlarmIRP and AlarmList.

#### 5.4.1.2 Role

There is no role defined for this relationship.

#### 5.4.1.3 Constraint

There is no constraint for this relationship.

# 5.4.2 relation-AlarmList-AlarmInformation (M)

#### 5.4.2.1 Definition

This represents the relationship between AlarmList and AlarmInformation.

### 5.4.2.2 Role

Name	Definition
identifyAlarmInformation	It represents a capability to obtain the information contained in AlarmInformation.

#### 5.4.2.3 Constraint

Name	Definition		
inv_ hasAlarmInformation1	No AlarmInformation playing the role of theAlarmInformation shall have its perceivedSeverity = "cleared" and its ackState = "acknowledged".		
inv_ hasAlarmInformation2	The alarmId of all AlarmInformation instances playing the role of theAlarmInformation are distinct.		

### 5.4.3 relation-AlarmInformation-Comment (M)

#### 5.4.3.1 Definition

This represents the relationship between AlarmInformation and Comment.

#### 5.4.3.2 Role

Name	Definition	
comment	It represents a capability to obtain the information contained in Comment.	

#### 5.4.3.3 Constraint

There is no constraint.

### 5.4.4 relation-AlarmInformation-CorrelatedNotification (M)

#### 5.4.4.1 Definition

This represents the relationship between AlarmInformation and CorrelatedNotification.

#### 5.4.4.2 Role

Name	Definition	
correlatedNotification	It represents a capability to obtain the information contained in CorrelatedNotification.	

#### 5.4.4.3 Constraint

There is no constraint.

### 5.4.5 relation-AlarmedObject-AlarmInformation (M)

#### 5.4.5.1 Definition

This represents the relationship between MonitoredEntity and AlarmInformation.

#### 5.4.5.2 Role

Name	Definition	
objectClass/objectInstance	It represents the capability to obtain the identification, in terms of objectClass and objectInstance, of alarmed network resource.	

#### 5.4.5.3 Constraint

Name	Definition
inv_relation-AI-	All AlarmInformation involved in this relationship with the same MonitoredEntity shall have at least one different value in the following attributes: eventType,
ME	probableCause and specificProblem.

# 5.4.6 relation-backUpObject-AlarmInformation (O)

#### 5.4.6.1 Definition

The relationship represents the relationship between AlarmInformation and the backUpObject.

#### 5.4.6.2 Role

Name	Definition	
backUpObject	It represents a capability to obtain the identification, in terms of objectClass and objectInstance, of the backUpObject.	

### 5.4.6.3 Constraint

Name	Definition	
inv_identifyBackUpObject	This relationship is present if and only if the AlarmInformation.backedUpStatus attribute is present and is indicating true.	

- 5.5 Information attribute definition
- 5.5.1 Definition and legal values

Name	Definition	Legal Values	
alarmId	It identifies one AlarmInformation in the AlarmList.		
notificationId	It identifies the notification that carries the AlarmInformation.		
alarmRaisedTime	It indicates the date and time when the alarm is first raised by the alarmed resource.	All values indicating valid time.	
alarmChangedTime	It indicates the last date and time when the AlarmInformation is changed by the alarmed resource. Changes to AlarmInformation caused by invocations of the IRPManager would not change this date and time.	All values indicating valid time.	
alarmClearedTime	It indicates the date and time when the alarm is Cleared.	All values indicating valid time.	
eventType	It indicates the type of event. See Annex A for information on event type.	See Annex A.	
probableCause	It qualifies alarm and provides further information than eventType. See Annex B for a complete listing.	See Annex B.	
perceivedSeverity	It indicates the relative level of urgency for operator attention.	Critical, Major, Minor, Warning, Indeterminate, Cleared: see ITU-T Recommendation X.733 [2]. This IRP does not recommend the use of indeterminate.	
specificProblem	It provides further qualification on the alarm than probableCause. This attribute value shall be single-value and of simple type such as integer or string. See definition in ITU-T Recommendation X.733 [2] clause 8.1.2.2.	Provided by vendor.	
backedUpStatus	It indicates if an object (the MonitoredEntity) has a back up. See definition in ITU-T Recommendation X.733 [2] clause 8.1.2.4.	All values that carry the semantics of backedUpStatus defined by ITU-T X.733 [2] clause 8.1.2.4.	
trendIndication	It indicates if some observed condition is getting better, worse, or not changing.	"Less severe", "no change", "more severe": see definition in ITU-T Recommendation X.733 [2] clause 8.1.2.6.	
thresholdInfo	<ul> <li>It indicates the crossed threshold information such as:</li> <li>The identifier of the monitored attribute whose value has crossed a threshold,</li> <li>The threshold settings,</li> <li>The observed value that have crossed a threshold, etc.</li> <li>See definition in ITU-T Recommendation X.733 [2] clause 8.1.2.7. See also for information in TS 32.401 [4] subclause 5.6.</li> </ul>		
stateChangeDefinition	It indicates MO attribute value changes. See definition in ITU-T Recommendation X.733 [2] clause 8.1.2.10.		
monitoredAttributes	It indicates MO attributes whose value changes are being monitored. See definition in ITU-T Recommendation X.733 [2] clause 8.1.2.11.		
proposedRepairActions	It indicates proposed repair actions. See definition in ITU-T Recommendation X.733 [2] clause 8.1.2.12.		
additionalText	It carries semantics that is outside the scope of this IRP specification. It may provide the identity of the NE (e.g. RNC, Node-B) from which the alarm has been originated. It corresponds to the "user label" attribute of the object class representing the NE in the Generic Network Resource Model [17].  It can contain further information on the alarm.	N/A	

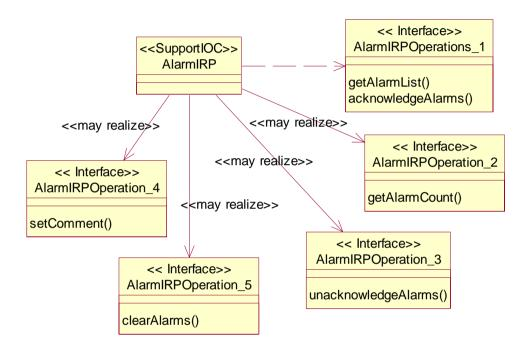
Name	Definition	Legal Values
additionalInformation		The additional information field is a list of one or more
	This attribute when present allows the inclusion of a set of vendor specific alarm information in the alarm.	information parts.
		This specification allows the support of two such
	A specific condition for this optional population is when an alarm presented by the EM (e.g. EM	information parts to carry
	user interface) has different values of perceived severity, and / or alarm type, compared with the	vendor defined perceived severity
	values presented to the Itf-N.	vendor defined alarm type
		using defined identification.
	Any other uses of additional information on the alarm and its semantics is outside the scope of this	
	IRP.	Other vendor specific information parts are allowed by using vendor specific identifications.
ackTime	It identifies the time when the alarm has been acknowledged or unacknowledged the last time, i.e.	All values that indicate valid time that are later than
	it registers the time when ackState changes.	that carried in alarmRaisedTime.
ackUserId	It identifies the last user who has changed the Acknowledgement State.	It can be used to identify the human operator such as "John Smith" or it can identify a group, such as "Team Six", or it can contain no information such as "".
ackSystemId	It identifies the system (EM or NM) that last changed the ackState of an alarm, i.e. acknowledged or unacknowledged the alarm.	It can be used to identify the system, such as "system 6" or it can contain no information such as "".
ackState	It identifies the Acknowledgement State of the alarm.	Acknowledged: the alarm has been acknowledged.
		Unacknowledged: the alarm has been unacknowledged or the alarm has never been acknowledged.
commentTime	It carries the time when the comment has been added to the alarm.	
commentText	It carries the textual comment.	
commentUserId	It carries the identification of the user who made the comment.	
commentSystemId	It carries the identification of the system (EM or NM) from which the comment is made. That system supports the user that made the comment.	
rootCauseIndicator	It indicates that this AlarmInformation is the root cause of the events captured by the	"Yes", "No"
	notifications whose identifiers are in the related CorrelatedNotification instances.	
source	It identifies one MonitoredEntity.	All values that carry the semantics of DN.
notificationIdSet	It carries one or more notification identifiers.	
clearUserId	It carries the identity of the user who invokes the clearAlarms operation.	It can be used to identify the human operator such as "John Smith" or it can identify a group, such as "Team Six", or it can contain no information such as "".
clearSystemId	It carries the identity of the system in which the IRPManager runs. That IRPManager supports the user who invokes the clearAlarms().	It can be used to identify the system, such as "system 6" or it can contain no information such as "".
serviceUser	It identifies the service-user whose request for service provided by the serviceProvider led to the	This attribute may carry no information if the server
	generation of the security alarm.	user is not identifiable.
serviceProvider	It identifies the service-provider whose service is requested by the serviceUser and the service request provokes the generation of the security alarm.	
securityAlarmDetector	It carries the identity of the detector of the security alarm.	This attribute may carry no information if the security alarm detector is not identifiable.

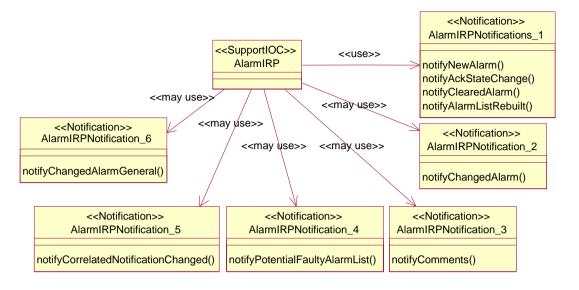
### 5.5.2 Constraints

Name	Definition	
inv_alarmChangedTime	Time indicated shall be later than that carried in alarmRaisedTime.	
inv_alarmClearedTime	Time indicated shall be later than that carried in alarmRaisedTime.	
inv_ackTime	Time indicated shall be later than that carried in alarmRaisedTime.	
inv_notificationId	NotificationIds shall be chosen to be unique across all notifications of a particular Managed Object (representing the NE) throughout the time that	
	alarm correlation is significant. The algorithm by which alarm correlation is accomplished is outside the scope of this IRP.	

# 6 Interface Definition

# 6.1 Class diagram





### 6.2 Generic rules

Rule 1: each operation with at least one input parameter supports a pre-condition valid\_input\_parameter which indicates that all input parameters shall be valid with regards to their information type. Additionally, each such operation supports an exception operation\_failed\_invalid\_input\_parameter which is raised when pre-condition valid input parameter is false. The exception has the same entry and exit state.

Rule 2: Each operation with at least one optional input parameter supports a set of pre-conditions supported\_optional\_input\_parameter\_xxx where "xxx" is the name of the optional input parameter and the pre-condition indicates that the operation supports the named optional input parameter. Additionally, each such operation supports an exception

operation\_failed\_unsupported\_optional\_input\_parameter\_xxx which is raised when (a) the pre-condition supported\_optional\_input\_parameter\_xxx is false and (b) the named optional input parameter is carrying information. The exception has the same entry and exit state.

Rule 3: each operation shall support a generic exception operation\_failed\_internal\_problem that is raised when an internal problem occurs and that the operation cannot be completed. The exception has the same entry and exit state.

# 6.3 Interface AlarmIRPOperations\_1 (M)

### 6.3.1 acknowledgeAlarms (M)

#### 6.3.1.1 Definition

The IRPManager invokes this operation to acknowledge one or more alarms.

The IRPManager may supply the identifier of the alarm and its perceivedSeverity. The reason for supplying the perceivedSeverity, in addition to the identifier of the alarm, is given in Annex E.

#### 6.3.1.2 Input Parameters

Name	Qualifier	Information Type	Comment
alarmInformationAndSeverityReferenceList	M	List of AlarmInformation.alarmId and	It carries one or more identifiers identifying AlarmInformation
			instances in AlarmList, including optionally the
			perceivedSeverity of the AlarmInformation
			instance that is going to be acknowledged.
			alarm InformationAndSeverity ReferenceList
			{alarmId - Mandatory;
			perceivedSeverity - Optional
			}
ackUserId	M	AlarmInformation.ackUserId	It identities the user acknowledging the alarm.
ackSystemId	0	AlarmInformation.ackSystemId	It identifies the processing system on which the subject
			IRPManager runs. It may be absent implying that IRPManager
			does not wish this information be kept in AlarmInformation in
			AlarmList.

### 6.3.1.3 Output Parameters

Name	Qualifier	Matching Information	Comment
badAlarm	М	List of pair of AlarmInformation.alarmId, ENUM	If allAlarmsAcknowledged is true, it contains no information.
Information			If someAlarmAcknowledged is true, then it contains identifications of
ReferenceList		WrongPerceivedSeverity) and additional failure reason.	AlarmInformation that are (a) present in input parameter
			AlarmInformationReferenceList but are absent in the AlarmList = UnknownAlarmId; or
			(b) present in input parameter AlarmInformationReferenceList and are present in the AlarmList but the Acknowledgement Information (see note below table) has not
			changed, in contrast to IRPManager's request = AcknowledgmentFailed; or
			(c) present in input parameter AlarmInformationReferenceList and are present in
			the AlarmList but the perceivedSeverity to be acknowledged has changed and/or is
			different within the Alarm List = WrongPerceivedSeverity (applicable only if
			perceivedSeverity was provided).
status	M		If someAlarmAcknowledged is true, status = OperationPartiallySuceeded.
		OperationPartiallySucceeded)	If allAlarmsAcknowledged is true, status = OperationSucceeded.
			If operation_failed is true, status = OperationFailed.

NOTE: Acknowledgement Information is defined as the information contained in AlarmInformation.ackTime, AlarmInformation.ackUserId, AlarmInformation.ackSystemId, AlarmInformation.ackState.

#### 6.3.1.4 Pre-condition

atLeastOneValidId.

<b>Assertion Name</b>	Definition
atLeastOneValidId	The AlarmInformationReferenceList contains at least one identifier that identifies one AlarmInformation in AlarmList and that this identified AlarmInformation
	shall have its ackState indicating "unacknowledged" and, if provided, an equal perceivedSeverity.

#### 6.3.1.5 Post-condition

 $\verb|someAlarmAcknowledged| OR allAlarmsAcknowledged.$ 

Assertion Name	Definition
	At least one but not all AlarmInformation identified in input parameter AlarmInformationReferenceList has been acknowledged. Acknowledgement of an AlarmInformation means that the ackState attribute has been set to "acknowledged", that ackUserId, ackSystemId attributes of this AlarmInformation have been set to the values provided as input parameter and that the time of acknowledgeAlarms operation has been registered in ackTime attribute.
	All AlarmInformation identified in input parameter have been acknowledged. Acknowledgement of an AlarmInformation means that the ackState attribute has been set to "acknowledged", that ackUserId, ackSystemId attributes of this AlarmInformation have been set to the values provided as input parameter and that the time of acknowledgeAlarms operation has been registered in ackTime attribute.

#### 6.3.1.6 Exceptions

Name	Definition
operation_failed	Condition: Pre-condition is false or post-condition is false.
	Returned Information: The output parameter status.
	Exit state: Entry state.

### 6.3.2 getAlarmList (M)

#### 6.3.2.1 Definition

The IRPManager invokes this operation to request the AlarmIRP to provide either the complete list of AlarmInformation instances in the AlarmList or only a part of this list (partial alarm alignment).

The parameters baseObjectClass and baseObjectInstance are used to identify the part of the alarm list to be returned. If they are absent, then the complete alarm list shall be provided (full alarm alignment). If they identify a particular class instance, then only a) the AlarmInformation instances related to this class instance and b) the AlarmInformation instances related to the subordinate class instances of this class instance shall be provided (partial alarm alignment). An instance-a is said to be subordinate to instance-b if the DN of the latter is part of the DN of the former.

There are two modes of operation. One mode is synchronous. In this mode, the list of AlarmInformation instances in AlarmList is returned synchronously with the operation. The other mode is asynchronous. In this mode, the list of AlarmInformation instances is returned via notifications. In asynchronous mode of operation, the only information returned synchronously is the status of the operation. A method allowing to abort an ongoing alarm alignment process shall be available in the asynchronous mode. The mode of operation to be used is determined by means outside the scope of specification. To use asynchronous mode, the IRPManager must have established a subscription with the NotificationIRP via the subscribe operation specified in 3GPP TS 32.302 [5].

### 6.3.2.2 Input Parameters

Name	Qualifier	Information Type	Comment
alarmAckState		ENUM (all alarms, all active alarms, all active and acknowledged	It carries a constraint. The AlarmIRP shall apply it on AlarmInformation
		alarms, all active and unacknowledged, all Cleared and	instances in AlarmList when constructing its output parameter
		unacknowledged alarms, all unacknowledged)	AlarmInformationList.
baseObjectClass	O, see	This parameter is either absent or carries the object class of a	See how this attribute is used to support full alarm alignment and partial
	note 1	certain class.	alarm alignment in 6.3.2.1.
			See note 2.
baseObjectInstance	O, see	This parameter is either absent or carries the DN of a certain class	See how this attribute is used to support full alarm alignment and partial
	note 1	instance.	alarm alignment in 6.3.2.1.
			See note 2.
filter	0	N/A	It carries a filter constraint.
			If the filter is present, the AlarmIRP shall apply it on
			AlarmInformation instances in AlarmList when constructing its output
			parameter AlarmInformationList.
			If the filter is not present, all of the AlarmInformation instances
			included by the scope are selected.

NOTE 1: If the notification notifyAlarmListRebuilt supports indicating that only a part of the alarm list has been rebuilt then the operation getAlarmList shall support partial alarm alignment.

NOTE 2: The legal values of the parameters baseObjectClass and baseObjectInstance are restricted to those carried by the parameters baseObjectClass and baseObjectInstance in the recent notifyAlarmListRebuilt notifications. The timeline for "recent" is vendor-specific.

### 6.3.2.3 Output Parameters

Name	Qualifier	Matching Information	Comment
alarmInformationList	M	List of AlarmInformation.	It carries the requested AlarmInformation instances.
	For the Qualifier of the parameters in each list		Case when synchronous mode of operation is used:  (a) The AlarmIRP shall apply the constraints expressed in alarmAckState and filter to
	entry see the following table		AlarmInformation instances when constructing this output parameter.
			Case when asynchronous mode of operation is used (i.e. this output parameter is conveyed via notifications):
			(a) If the filter parameter is present, the IRPAgent shall apply the constraint when constructing this output parameter. Furthermore, if the alarmAckState constraint is present, the IRPAgent shall apply that constraint as well. The filter constraint, if any, that is currently active in the notification channel is not used for the construction of this output parameter.
			(b) If the filter parameter is absent, the IRPAgent shall apply the filter constraint currently active in the notification channel when constructing this output parameter. If the alarmAckState constraint is present, the IRPAgent shall apply that constraint as well.
status	М	ENUM (OperationSucceeded, OperationFailed)	If allAlarmInformationReturned is true, status = OperationSucceeded.  If operation_failed is true, status = OperationFailed.

The following table lists the set of sub-elements of the alarmInformationList attribute, and alarmInformationList forms a list of such sets.

Name	Qualifier		Comment
notificationType	M	"notifyNewAlarm" or "notifyChangedAlarm" or "notifyClearedAlarm"	notifyNewAlarm in case the alarm has not yet changed and has not yet been cleared.     notifyChangedAlarm in case the alarm has changed but has not yet been cleared.     notifyClearedAlarm in case the alarm has been cleared but not yet acknowledged.
alarmType	М	AlarmInformation.eventType	This parameter indicates "Communications Alarm", "Processing Error Alarm", "Environmental Alarm". "Quality Of Service Alarm" or "Equipment Alarm" for non-security-related alarms. It indicates "Integrity Violation", "Operational Violation", "Physical Violation", "Security Service or Mechanism Violation" or "Time Domain Violation" for security alarms.
objectClass, objectInstance		MonitoredEntity.objectClass where the MonitoredEntity is identified by the relation-AlarmedObject-AlarmInformation of the new AlarmInformation.  MonitoredEntity.objectInstance where the MonitoredEntity is identified by the relation-AlarmedObject-AlarmInformation of the new AlarmInformation.	
notificationId	М	This carries the semantics of notification identifier.	
eventTime		AlarmInformation.alarmRaisedTime or AlarmInformation.alarmChangedTime or AlarmInformation.alarmClearedTime	The parameter carries the  alarmRaisedTime in case notificationType carries notifyNewAlarm alarmChangedTime in case notificationType carries notifyChangedAlarm alarmClearedTime in case notificationType carries notifyClearedAlarm  The availability and accuracy of time carried by the time parameters in individual entries of the list (i.e. eventTime, alarmRaisedTime, alarmClearedTime and ackTime) shall be "best effort".  Reason: An EMS is not required to persistently store these times or other alarm information (as in case of synchronization information may be provided by the NE), while also some NE's do not keep these times (and a later attempt to retrieve the alarm data from the NEs will not deliver these time data).
systemDN	С	See usage of this attribute in Notification header - see [5].	Presence dependent on solution set. See usage of this attribute in Notification header - see [5].
alarmId	M	AlarmInformation.alarmId	
alarmRaisedTime	M	AlarmInformation.alarmRaisedTime	The availability and accuracy of time carried by the time parameters in individual entries of the list (i.e. eventTime, alarmRaisedTime, alarmClearedTime and ackTime) shall be "best effort". Reason: An EMS is not required to persistently store these times or other alarm information (as in case of synchronization information may be provided by the NE), while also some NE's do not keep these times (and a later attempt to retrieve the alarm data from the NEs will not deliver these time data).

alarmChangedTime	0	AlarmInformation.alarmChangedTime	not applicable if the severity of related alarm was not changed
			The availability and accuracy of time carried by the time parameters in individual entries of the list (i.e. eventTime, alarmRaisedTime, alarmChangedTime, alarmClearedTime and ackTime) shall be "best effort". Reason: An EMS is not required to persistently store these times or other alarm information (as in case of synchronization information may be provided by the NE), while also some NE's do not keep these times (and a later attempt to retrieve the alarm data from the NEs will not deliver these time data).
alarmClearedTime	М	AlarmInformation.alarmClearedTime	not applicable if related alarm was not cleared
			The availability and accuracy of time carried by the time parameters in individual entries of the list (i.e. eventTime, alarmRaisedTime, alarmClearedTime and ackTime) shall be "best effort". Reason: An EMS is not required to persistently store these times or other alarm information (as in case of synchronization information may be provided by the NE), while also some NE's do not keep these times (and a later attempt to retrieve the alarm data from the NEs will not deliver these time data).
probableCause	М	AlarmInformation.probableCause	
perceivedSeverity	М	AlarmInformation.perceivedSeverity	
rootCauseIndicator	0	AlarmInformation.rootCauseIndicator	
specificProblem	0	AlarmInformation.specificProblem	
backedUpStatus	0	AlarmInformation.backedUpStatus	not applicable if related alarm is a security alarm
trendIndication	0	AlarmInformation.trendIndication	not applicable if related alarm is a security alarm
thresholdInfo	0	AlarmInformation.thresholdInfo	not applicable if related alarm is a security alarm
stateChangeDefinition	0	AlarmInformation.stateChange	not applicable if related alarm is a security alarm
monitoredAttributes	0	AlarmInformation.monitoredAttributes	not applicable if related alarm is a security alarm
proposedRepairActions	0		not applicable if related alarm is a security alarm
additionalText	0	AlarmInformation.additionalText	
additionalInformation	0	AlarmInformation.additionalInformation	
ackTime	М	AlarmInformation.ackTime	not applicable if related alarm was not acknowledged nor unacknowledged
			The availability and accuracy of time carried by the time parameters in individual entries of the list (i.e. eventTime, alarmRaisedTime, alarmClearedTime and ackTime) shall be "best effort". Reason: An EMS is not required to persistently store these times or other alarm information (as in case of synchronization information may be provided by the NE), while also some NE's do not keep these times (and a later attempt to retrieve the alarm data from the NEs will not deliver these time data).
ackUserId	М	AlarmInformation.ackUserId	not applicable if related alarm was not acknowledged nor unacknowledged
ackSystemId	0	AlarmInformation.ackSystemId	not applicable if related alarm was not acknowledged nor unacknowledged
ackState	М	AlarmInformation.ackState	not applicable if related alarm was not acknowledged nor unacknowledged
clearUserId	0	AlarmInformation.clearUserId	not applicable if related alarm was not cleared
clearSystemId	0	AlarmInformation.clearSystemId	not applicable if related alarm was not cleared
backUpObject	0	MonitoredEntity.objectInstance where the MonitoredEntity is identified by relation-BackUpObject-AlarmInformation of the new AlarmInformation.	not applicable if related alarm is a security alarm
correlatedNotifications	0	The set of CorrelatedNotification related to this AlarmInformation.	

comments	М	The set of Comment instances involved	not applicable if the related alarm has no appended comments
		in a relationship with this	
		AlarmInformation.	
serviceUser	М	AlarmInformation.serviceUser	not applicable if related alarm is not a security alarm
serviceProvider	М	AlarmInformation.serviceProvider	not applicable if related alarm is not a security alarm
securityAlarmDetector	М	AlarmInformation.securityAlarmDetector	not applicable if related alarm is not a security alarm

#### 6.3.2.4 Pre-condition

baseObjectExists

Assertion Name	Definition
baseObjectExists	If the parameters baseObjectClass and baseObjectInstance are provided the object identified by them has to exist.
	If they are not provided this pre-condition is not applicable.

### 6.3.2.5 Post-condition

allAlarmInformationReturned.

Assertion Name	Definition
allAlarmInformationReturned	All AlarmInformation that satisfy the constraints expressed in input parameters filter and alarmAckState and are present in the AlarmList at the
	moment of this operation invocation are returned. All AlarmInformation in AlarmList remains unchanged as the result of this operation.

### 6.3.2.6 Exceptions

Assertion Name	Definition
operation_failed	<b>Condition:</b> At least one input parameter is invalid or the pre-condition is false or the post-condition is not true.
	Returned Information: The output parameter status.
	Exit state: Entry state.
filter_complexity_limit	Condition: Operation not performed because the filter parameter was too complex.
	Returned Information: The output parameter status.
	Exit state: Entry state.
	-

# 6.4 Interface AlarmIRPOperation\_2 (O)

## 6.4.1 getAlarmCount (M)

#### 6.4.1.1 Definition

An IRPManager wishes to know the amount of AlarmInformation kept in the AlarmList. The IRPManager requests the counts via this operation. Possible usage is for IRPManager to find out the number of AlarmInformation in AlarmList before invoking getAlarmList operation.

#### 6.4.1.2 Input Parameters

Name	Qualifier	Information Type	Comment
filter	0		It carries a filter constraint. The operation shall apply it when counting the AlarmInformation instances in AlarmList.  Case when synchronous mode of operation is used for getAlarmList:  (a) If this parameter is present, the operation shall count the AlarmInformation instances which satisfy both (a) this filter constraint and (b) the condition set by input parameter alarmAckState.  (b) If this parameter is absent, the operation shall count all AlarmInformation instances that satisfy the condition set by input parameter alarmAckState.
			Case when asynchronous mode of operation is used for getAlarmList:  (a) If this parameter is present, the operation shall count all AlarmInformation instances that satisfy this filter constraint and the condition set by input parameter alarmAckState.  (b) If this parameter is absent, the operation shall count AlarmInformation instances that satisfy (a) the filter constraint currently active in the notification channel established between the IRPManager and the IRPAgent that is equipped with NotificationIRP capabilities and (b) the condition set by input parameter alarmAckState.
alarmAckState		ENUM (all alarms, all active alarms, all active and acknowledged alarms, all active and unacknowledged, all cleared and unacknowledged alarms, all unacknowledged)	It carries a constraint. The operation shall apply it on AlarmInformation instances in AlarmList when counting.

## 6.4.1.3 Output Parameters

Name	Qualifier	Matching Information	Comment
criticalCount, majorCount, minorCount, warningCount,	М	N/A	They carry the number of AlarmInformation in AlarmList that has the following properties.  Case when synchronous mode of operation is used:
indeterminateCount, clearedCount			(a) The operation shall apply the constraints expressed in alarmAckState and filter to AlarmInformation instances when counting.
			Case when asynchronous mode of operation is used (i.e. this output parameter is conveyed via notifications):  (a) If the filter parameter is present, the operation shall apply the constraint when counting. Furthermore, if the alarmAckState constraint is present, the operation shall apply that constraint as well. The filter constraint, if any, that is currently active in the notification channel is not used for the counting.
			(b) If the filter parameter is absent, the operation shall apply the filter constraint currently active in the notification channel when counting. If the alarmAckState constraint is present, the operation shall apply that constraint as well.
status		ENUM (OperationSucceeded, OperationFailed)	If allAlarmInformationCounted is true, status = OperationSucceeded.  If operation_failed is true, status = OperationFailed.

#### 6.4.1.4 Pre-condition

There are no pre-conditions.

## 6.4.1.5 Post-condition

allAlarmInformationCounted.

Assertion Name	Definition
allAlarmInformationCounted	All AlarmInformation that satisfy the constraints expressed in input parameters filter and alarmAckState and are present in the AlarmList at the
	moment of this operation invocation are counted and the result returned.
	All AlarmInformation in AlarmList remains unchanged as the result of this operation.

## 6.4.1.6 Exceptions

Name	Definition
operation_failed	Condition: the pre-condition is false or the post-condition is true.
	Returned Information: The output parameter status.
	Exit state: Entry state.
filter_complexity_limit	Condition: Operation not performed because the filter parameter is too complex.
	Returned Information: The output parameter status.
	Exit state: Entry state.

# 6.5 Interface AlarmIRPOperation\_3 (O)

## 6.5.1 unacknowledgeAlarms (M)

#### 6.5.1.1 Definition

IRPManager invokes this operation to remove acknowledgement information kept in one or more AlarmInformation instances.

## 6.5.1.2 Input Parameters

Name	Qualifier	Information Type	Comment
alarmInformationReferenceList	M	List of AlarmInformation.alarmId	It carries one or more identifiers identifying AlarmInformation in AlarmList.
ackUserId	М	AlarmInformation.ackUserId	It identities the user that invokes this operation.
ackSystemId	0	AlarmInformation.ackSystemId	It identifies the processing system on which the subject IRPManager runs.

## 6.5.1.3 Output Parameters

Name	Qualifier	Matching Information	Comment
badAlarmInformationReferenceList	М	List of pair of AlarmInformation.alarmId and	If allAlarmsUnacknowledged is true, it contains no information.
		the failure reason.	If someAlarmUnacknowledged is true, then it contains identifications of
			AlarmInformation that are
			(a) present in input parameter AlarmInformationReferenceList but are absent in the
			AlarmList; or
			(b) present in input parameter AlarmInformationReferenceList and are present in the
			AlarmList but the Acknowledgement Information (see note below table) has not
			changed, in contrast to IRPManager's request.
status	М		If someAlarmUnacknowledged is true, status = OperationPartiallySucceeded.
		OperationFailed,	If allAlarmsUnacknowledged is true, status = OperationSucceeded.
		OperationPartiallySucceeded)	If operation_failed is true, status = OperationFailed.

NOTE: Acknowledgement Information is defined as the information contained in AlarmInformation.ackTime, AlarmInformation.ackUserId, AlarmInformation.ackSystemId and AlarmInformation.ackState.

#### 6.5.1.4 Pre-condition

atLeastOneValidId AND validUserId&SystemId.

Assertion Name	Definition
atLeastOneValidId	The AlarmInformationReferenceList contains at least one identifier that identifies one AlarmInformation in AlarmList and that this identified
	AlarmInformation shall have its ackState indicating "acknowledged".
validUserId&SystemId	The values of ackUserId and ackSystemId attributes of the AlarmInformation must be the same as the ones provided as input parameters. The
	AlarmInformation is identified by the input parameter AlarmInformationReferenceList.

#### 6.5.1.5 Post-condition

someAlarmUnacknowledged OR allAlarmsUnacknowledged.

Assertion Name	Definition
	At least one but not all AlarmInformation identified in input parameter alarmListReferenceList has been unacknowledged. This means that the
	ackState attribute has been set to "unacknowledged", that ackTime, ackUserId, ackSystemId attributes of this AlarmInformation have been set to
	containing no information.
allAlarmsUnacknowledged	All AlarmInformation identified in input parameter have been unacknowledged. This means that the ackState attribute has been set to
	"unacknowledged", that ackTime, ackUserId, ackSystemId attributes of this AlarmInformation have been set to contain no information.

#### 6.5.1.6 Exceptions

Name	Definition
operation_failed	Condition: Pre-condition is false or post-condition is false.
	Returned Information: The output parameter status.
	Exit state: Entry state.

## 6.6 Interface AlarmIRPOperation\_4 (O)

## 6.6.1 setComment (M)

#### 6.6.1.1 Definition

The IRPManager invokes this operation to record a comment in one or more AlarmInformation instances in AlarmList.

## 6.6.1.2 Input Parameters

Name	Qualifier	Information Type	Comment
alarmInformation ReferenceList	М		It carries one or more identifiers identifying AlarmInformation instances in the AlarmList.
commentUserId		The Comment.commentUserId where Comment is involved in relation- AlarmInformation-Comment with an AlarmInformation.	
commentSystemId		The Comment.commentSystemId where Comment is involved in relation-AlarmInformation-Comment with an AlarmInformation.	
commentText	M	The comment.commentText where Comment is involved in relation-AlarmInformation-Comment with an AlarmInformation.	

## 6.6.1.3 Output Parameter

Name	Qualifier	Matching Information	Comment
badAlarm Information	M	List of pair of AlarmInformation.alarmId	If allUpdated is true, it contains no information.
ReferenceList		and the failure reason.	If someUpdated is true, then it contains identifications of AlarmInformation that are not present in
			AlarmList or that they are present, but AlarmInformation.comments has not changed, in contrast to
			IRPManager's request.
Status	M	ENUM(	If allUpdated is true, then status = OperationSucceeded.
		Operation succeeded,	If someUpdated is true, then status = OperationPartiallyFailed.
		Operation failed,	If exception operationFailed is raised, then status = OperationFailed.
		Operation partially failed)	

## 6.6.1.4 Pre-condition

atLeastOneValidId.

<b>Assertion Name</b>	Properties
atLeastOneValidId	The AlarmInformationReferenceList contains at least one identifier that identifies one AlarmInformation in AlarmList.

#### 6.6.1.5 Post-condition

allUpdated OR someUpdated.

Assertion	Properties
Name	
allUpdated	The AlarmInformation.comment of all alarms identified by the input parameter AlarmInformationReferenceList has been updated.
	The input parameter commentText, commentUserId and commentSystemId are added to the AlarmInformation.comment. The time of the operation invocation
	is captured in the AlarmInformation.comment as well.
	To make it possible to add the new comment, the IRPAgent may remove one or more old comment previously held by AlarmInformation.comments.
someUpdated	The AlarmInformation.comment attribute of at least one but not all alarms identified by the input parameter AlarmInformationReferenceList has been updated.
	The input parameter commentText, commentUserId and commentSystemId are added to the AlarmInformation.comment. The time of the operation invocation
	is captured in the AlarmInformation.comment as well.
	To add a new Comment, it may be necessary to remove one or more old Comment instances being held. The commentTime of the removed Comment
	instances shall be older than that of the remaining Comment instances.

## 6.6.1.6 Exceptions

Name	Properties	
operation_failed	Condition: the pre-condition is false or the post-condition is false.	
	Returned Information: The output parameter status.	
	Exit state: Entry state.	

# 6.7 Interface AlarmIRPOperation\_5 (O)

## 6.7.1 clearAlarms (M)

#### 6.7.1.1 Definition

The IRPManager invokes this operation to clear one or more AlarmInformation instances in AlarmList. For example, this operation can be used to support the manual clearing of the ADMC (automatic detection and manual clearing, see also 3GPP TS 32.111-1 [9]) alarms.

## 6.7.1.2 Input Parameter

Name	Qualifier	Information Type	Comment	
alarmInformation	M	List of AlarmInformation.alarmId	It carries one or more identifiers identifying AlarmInformation instances in the AlarmList.	
ReferenceList				
clearUserId	M	AlarmInformation.clearUserId It identities the user clearing the alarm.		
clearSystemId	0	AlarmInformation.clearSystemId It identifies the processing system on which the subject IRPManager runs. It may be absent		
			implying that IRPManager does not wish this information be known to the IRPAgent.	

## 6.7.1.3 Output Parameter

Name	Qualifier	Matching Information	Comment
badAlarmInformation ReferenceList	M	List of pair of AlarmInformation.alarmId and the failure reason.	If allCleared is true, it contains no information.
ReferenceList		and the failule reason.	If someCleared is true, then it contains identifications of AlarmInformation that are not present in AlarmList or that are present in AlarmList but remain unchanged, in contrast to IRPManager's request.
status	M	ENUM( OperationSucceeded, OperationFailed, OperationPartiallySucceeded)	If allCleared is true, then status = OperationSucceeded. If someCleared is true, then status = OperationPartiallySucceeded. If exception operationFailed is raised, then status = OperationFailed.

## 6.7.1.4 Pre-condition

atLeastOneValidId.

<b>Assertion Name</b>	Properties
atLeastOneValidId	The input parameter alarmInformationReferenceList contains at least one identifier that identifies one AlarmInformation in AlarmList.

## 6.7.1.5 Post-condition

allCleared OR someCleared.

Assertion Name	Properties
	The AlarmInformation.perceivedSeverity of all instances identified by the input parameter alarmInformationReferenceList are set to 'cleared'. The AlarmInformation.clearUserId and AlarmInformation.clearSystemId of all instances identified are set with values carried by input parameters clearUserId and clearSystemId respectively.
	It has the same properties as allCleared except that it is applicable to one or more but not all instances identified by the input parameter alarmInformationReferenceList.

#### 6.7.1.6 Exceptions

Name	Properties	
operation_failed	Condition: the pre-condition is false or the post-condition is false.	
	Returned Information: The output parameter status.	
	Exit state: Entry state.	

## 6.8 Notification AlarmIRPNotifications\_1 (M)

#### 6.8.0 Introduction

The present document does not specify methods for IRPManager to detect alarm loss. The use of alarmId to detect alarm loss is an arrangement made between IRPAgent and IRPManager. The use of such arrangement is outside the scope of the present document. For example, IRPAgent may use integer sequence (e.g. 1, 2, 3, 4, 5, ...) as alarmId instances for its alarms. Based on this knowledge, IRPManager can detect alarm loss. This kind of arrangement may not be possible for all SS.

The present document does not specify how IRPAgent can determine if IRPManager has received alarms correctly. Not all SSs provide such capability.

The present document does not specify methods for IRPManager and IRPAgent to recover alarm loss. The only mechanism recommended to deal with alarm loss is the use of getAlarmList operation. The present document does not specify conditions under which IRPManager should invoke this operation.

The filter qualifiers in tables listing input parameters of notifications only refer to applying a filter constraint to that notification. In other words: The filter qualifiers Y(es)/N(o) specify if the input parameter can be used or not when constructing the input parameter filter of operations subscribe or changeSubscriptionFilter defined in 3GPP TS 32.302 [5].

## 6.8.1 notifyNewAlarm (M)

#### 6.8.1.1 Definition

A new AlarmInformation has been added in the AlarmList. The subscribed IRPManager instances are notified of this fact if the added AlarmInformation satisfies the current filter constraint of their subscription.

There are two tables for Input Parameters. If alarmType parameter indicates "Communications Alarm", "Processing Error Alarm", "Environmental Alarm". "Quality Of Service Alarm" or "Equipment Alarm", the first table (see clause 6.8.1.2) shall be applicable for this notifyNewAlarm. If alarmType parameter indicates "Integrity Violation", "Operational Violation", "Physical Violation", "Security Service or Mechanism Violation" or "Time Domain Violation", the second table (see clause 6.8.1.3) shall be applicable.

## 6.8.1.2 Input Parameters

Parameter Name	Qualifier	Matching Information	Comment
objectClass	M,Y	MonitoredEntity.objectClass	Notification header - see [5]. It shall carry the MonitoredEntity class name. The MonitoredEntity is identified by the relation-AlarmedObject-AlarmInformation of the new AlarmInformation.
objectInstance M,Y MonitoredEntity.objectInstance		MonitoredEntity.objectInstance	Notification header - see [5]. It shall carry the DN of the MonitoredEntity. The MonitoredEntity is identified by the relation-AlarmedObject-AlarmInformation of the new AlarmInformation.
notificationId	M,N		Notification header - see [5].
eventTime	M,Y	AlarmInformation.alarmRaisedTime	Notification header - see [5].
systemDN	C,Y		Notification header - see [5].
notificationType	M,Y	"notifyNewAlarm".	
probableCause	M,Y	AlarmInformation.probableCause	
perceivedSeverity	M,Y	AlarmInformation.perceivedSeverity	
rootCauseIndicator			"Yes", "No"
alarmType	M,Y	AlarmInformation.eventType	The notification structure defined by this table is applicable if this parameter indicates "Communications Alarm", "Processing Error Alarm", "Environmental Alarm". "Quality Of Service Alarm" or "Equipment Alarm".
specificProblem	O,N	AlarmInformation.specificProblem	
correlatedNotifications	O,N	The set of CorrelatedNotification related to this AlarmInformation.	
backedUpStatus	O,N	AlarmInformation.backedUpStatus	
backUpObject	O,N	MonitoredEntity.objectInstance	It carries the DN of the back up object. The object is identified by relation-BackUpObject-AlarmInformation of the new AlarmInformation.
trendIndication	O,N	AlarmInformation.trendIndication	
thresholdInfo	thresholdInfo O,N AlarmInformation.thresholdInfo		
stateChangeDefinition	stateChangeDefinition O,N AlarmInformation.stateChangeDefinition		
monitoredAttributes	O,N	AlarmInformation.monitoredAttributes	
proposedRepairActions	O,N	AlarmInformation.proposedRepairActions	
additionalText	O,N	AlarmInformation.additionalText	
additionalInformation O,N AlarmInformation.additionalInformation		AlarmInformation.additionalInformation	
alarmId	M,N	AlarmInformation.alarmId	

## 6.8.1.3 Input Parameters for notification related to security alarm

Parameter Name	Qualifier	Matching Information	Comment
objectClass	M,Y	MonitoredEntity.objectClass	See Table 6.8.1.2.
objectInstance	M,Y	MonitoredEntity.objectInstance	See Table 6.8.1.2.
notificationId	M,N		See Table 6.8.1.2.
eventTime	M,Y	AlarmInformation.alarmRaisedTime	See Table 6.8.1.2.
systemDN	C,Y		See Table 6.8.1.2.
notificationType	M,Y	"notifyNewAlarm".	
probableCause	M,Y	AlarmInformation.probableCause	
perceivedSeverity	M,Y	AlarmInformation.perceivedSeverity	
rootCauseIndicator	O,N	It indicates that this AlarmInformation is the root cause of the events	"Yes", "No"
		captured by the notifications whose identifiers are in the related	
		CorrelatedNotification instances.	
alarmType	M,Y	AlarmInformation.eventType	The notification structure of this table is applicable if this parameter indicates "Integrity Violation", "Operational Violation", "Physical Violation", "Security Service or Mechanism Violation", "Time Domain Violation".
correlatedNotifications	O,N	The set of CorrelatedNotification related to this AlarmInformation.	
additionalText	O,N	AlarmInformation.additionalText	
additionalInformation	O,N	AlarmInformation.additionalInformation	
serviceUser	M,N	AlarmInformation.serviceUser	This may contain no information if the identify of the service-user (requesting the service) is not known.
serviceProvider	M,N	AlarmInformation.serviceProvider  This shall always identify the service-provider request, from serviceUser, that provokes the security	
securityAlarmDetector	M,N	AlarmInformation.securityAlarmDetector  This may contain no information if the detector of the s alarm is the serviceProvider.	
alarmId	M,N	AlarmInformation.alarmId	

## 6.8.1.4 Triggering Event

#### 6.8.1.4.1 From-state

noMatchedAlarm.

Assertion	Definition
Name	
noMatchedAlarm	AlarmList does not contain an AlarmInformation that has the following properties:
	Its matching-criteria-attributes values are identical to that of the newly generated network alarm and it is involved in relation-AlarmObject-AlarmInformation
	with the same MonitoredEntity as the one identified by the newly generated network alarm.

#### 6.8.1.4.2 To-state

newAlarmInAlarmList.

Assertion Name	Definition
newAlarmInAlarmList	AlarmList contains an AlarmInformation holding information conveyed by the newly generated network alarm. This AlarmInformation is involved in
	relation-AlarmObject-AlarmInformation with the same MonitoredEntity as the one identified by the newly generated network alarm.
	The following attributes of the AlarmInformation shall be populated with information in the newly generated alarm.
	alarmId, notificationId, alarmRaisedTime, eventType, probableCause, perceivedSeverity.
	The following attributes of the same AlarmInformation shall be populated with information in the newly generated alarm if the information is present (in
	the newly generated alarm) and if the attribute is supported:
	specificProblem, backedUpStatus, trendIndication, thresholdInfo, stateChangeDefinition, monitoredAttributes, proposedRepairActions, additionalText,
	additionalInformation.

## 6.8.2 notifyAckStateChanged (M)

#### 6.8.2.1 Definition

The subscribed IRPManager instances are notified regarding changes in alarm Acknowledgement State. The AlarmInformation carried in the notification shall satisfy the current filter constraint of the subscription.

The notification shall contain all parameters that are filterable and are present in the original (related) notifyNewAlarm notification.

The IRPManager and the EM can acknowledge and unacknowledge alarms as defined by 3GPP TS 32.111-1 [9]. Specifically, the AlarmIRP itself can acknowledge alarms.

The capability that IRPAgent itself acknowledges alarms is optional. The trigger, of such capability, is vendor defined. For example, it runs once a day, once every 4 hours, or always. The algorithm for determining which cleared alarm should be acknowledged is vendor specific. For example: acknowledge alarm records that have been cleared more than 24 hours or acknowledge alarm records whose highest perceived severity level has been MINOR. When acknowledged, the alarm ackState changes and the AlarmIRP shall emit the corresponding notifyAckStateChanged.

## 6.8.2.2 Input Parameters

Parameter	Qualifier	Matching Information	Comment
Name		-	
objectClass	M,Y	MonitoredEntity.objectClass	See Table 6.8.1.2.
objectInstance	M,Y	MonitoredEntity.objectInstance	See Table 6.8.1.2.
notificationId	M,N	-	See Table 6.8.1.2.
eventTime	M,Y	AlarmInformation.ackTime	See Table 6.8.1.2.
systemDN	C,Y	-	See Table 6.8.1.2.
notificationType	M,Y	"notifyAckStateChanged"	
probableCause	M,Y	AlarmInformation.probableCause	
perceived	M,Y	AlarmInformation.perceivedSeverity	
Severity			
alarmType	M,Y	AlarmInformation.eventType	
alarmId	M,N	AlarmInformation.alarmId	
ackState	M,N	AlarmInformation.ackState	
ackUserId	M,N	AlarmInformation.ackUserId	If this AlarmInformation has been acknowledged by a human operator, than this parameter contains the operator
			identifier. If it has been acknowledged by a System (EM or NM), than this parameter contains the identifier of the
			System.
ackSystemId	O,N	AlarmInformation.ackSystemId	This parameter always contains the identifier of the System (EM or NM) where the acknowledgement request
			was originated.

## 6.8.2.3 Triggering Event

#### 6.8.2.3.1 From-state

ackedByIRPManager OR ackedByIRPAgent AND alarmInformationExists.

Assertion Name	Definition
ackedByIRPManager	Reception of a acknowledgeAlarms operation and a subsequent operation success return.
ackedByIRPAgent	Reception of a local (non-standard) acknowlegeAlarms equivalent operation and a subsequent operation success return.
alarmInformationExists	The AlarmInformation exists in AlarmList.

#### 6.8.2.3.2 To-state

alarmAckStateHasChanged.

Assertion Name	Definition
alarmAckStateHasChanged	The AlarmInformation.ackState of the AlarmInformation identified by from-state assertion alarmInformationExists have been updated. Specifically,
	the following attributes of the subject AlarmInformation are updated:
	notificationId, ackTime, ackUserId, ackState, ackSystemId.

## 6.8.3 notifyClearedAlarm (M)

#### 6.8.3.1 Definition

IRPAgent notifies the subscribed IRPManager of alarm clearing if the subject AlarmInformation satisfies the optional filter constraint expressed in the subscribe operation.

The notification shall contain all parameters that are filterable and are present in the original (related) notifyNewAlarm notification.

## 6.8.3.2 Input Parameters

Parameter Name	Qualifier	Matching Information	Comment
objectClass	M,Y	MonitoredEntity.objectClass	See Table 6.8.1.2.
objectInstance	M,Y	MonitoredEntity.objectInstance	See Table 6.8.1.2.
notificationId	M,Y		See Table 6.8.1.2.
eventTime	M,Y	AlarmInformation.alarmClearedTime	See Table 6.8.1.2.
systemDN	C,Y		See Table 6.8.1.2.
notificationType	M,Y	"notifyClearedAlarm"	
probableCause	M,Y	AlarmInformation.probableCause	
perceivedSeverity	M,Y	AlarmInformation.perceivedSeverity	Its value shall indicate Cleared.
alarmType	M,Y	AlarmInformation.eventType	
correlated	O,N		It contains references to other AlarmInformation instances whose perceivedSeverity levels are
Notifications			Cleared as well. In this way, perceivedSeverity level of multiple AlarmInformation instances can be
			Cleared by one notification.
clearUserId	O,N	AlarmInformation.clearUserId	It is present if the AlarmInformation is cleared by the IRPManager using clearAlarms.
clearSystemId	O,N	AlarmInformation.clearSystemId	It is present if clearUserId is present and if AlarmInformation.clearSystemId contains information.
alarmId	M,N	AlarmInformation.alarmId	

## 6.8.3.3 Triggering Event

#### 6.8.3.3.1 From-state

alarmMatchedAndCleared OR clearedByIRPManager.

Assertion Name	Definition	
	The matching-criteria-attributes of the newly generated network alarm have values that are identical (matched) with ones in one AlarmInformation in	
	AlarmList and the perceivedSeverity of the matched AlarmInformation is not Cleared	
	AND	
	The perceivedSeverity of the newly generated network alarm is cleared.	
clearedByIRPManager	Reception of a valid clearAlarms operation that identifies the subject AlarmInformation instances. This triggering event shall occur regardless of the	
	perceivedSeverity state of the identified AlarmInformation instances.	

#### 6.8.3.3.2 To-state

alarmInformationCleared\_1 OR alarmInformationCleared\_2.

Assertion Name	Definition		
alarmInformationCleared_1	Case if From-state is alarmMatchedAndCleared:		
	The following attributes of the subject AlarmInformation are updated:		
	notificationId, perceivedSeverity (updated to Cleared), alarmClearedTime.		
alarmInformationCleared_2	Case if From-state is clearedByIRPManager:		
	The following attributes of the subject AlarmInformation are updated:		
	notificationId, perceivedSeverity (updated to Cleared), alarmClearedTime, alarmClearedUserId, alarmClearedSystemId.		

## 6.8.4 notifyAlarmListRebuilt (M)

#### 6.8.4.1 Definition

The IRPAgent or its related AlarmIRP maintains an AlarmList. They can lose confidence in the integrity of its AlarmList. Under this condition, IRPAgent or its related AlarmIRP shall invoke notifyAlarmListRebuilt notification after the AlarmList has been rebuilt.

The AlarmIRP can also invoke notifyAlarmListRebuilt notification indicating that part of the AlarmList has been rebuilt. In this case, the notification carries the class instance indicating that the AlarmList only have been rebuilt for alarms concerning this class instance and its subordinate class instances. Furthermore, this notification indicates that there is no rebuilt going on for superior class instances of this class instance.

#### 6.8.4.2 Input Parameters

Parameter Name	Qualifier	Matching Information	Comment
objectClass	M,Y	It identifies	Notification header - see [5].
_		<ul> <li>a) the class of the instance</li> </ul>	
		identified by systemDN or	If it identifies the class of the instance identified in systemDN, then all AlarmInformation
		b) the class of MonitoredEntity.	instances in the AlarmList may have been rebuilt.
			If it identifies the class of MonitoredEntity, then some or all AlarmInformation
			instances in the AlarmList may have been rebuilt. See next parameter for the identification
			of the set of AlarmInformation that have been rebuilt.
objectInstance	M,Y	It identifies	Notification header - see [5].
_		<ul> <li>a) the instance identified by</li> </ul>	,
		systemDN or	If it identifies the instance identified by systemDN, then all AlarmInformation instances in
		b) an instance of	the AlarmList may have been rebuilt.
		MonitoredEntity.	
			If it identifies an instance of MonitoredENtity, then the AlarmList only have been rebuilt
			for AlarmInformation of this instance and AlarmInformation of its subordinate
			instances.
notificationId	M,N	<del></del>	See Table 6.8.1.2.
eventTime	M,Y	<del></del>	Notification header - see [5]. It carries the time when the AlarmList is rebuilt.
systemDN	C,Y	<del></del>	See Table 6.8.1.2.
notificationType	M,Y	"notifyAlarmListRebuilt".	
reason	M,N	"Agent-NE communication error",	It carries the reason why the IRPAgent has rebuilt the AlarmList. This may carry different
		"Agent restarts", "indeterminate".	reasons than that carried by the immediate previous notifyPotentialFaultyAlarmList.
		Other values can be added.	
alarmListAlignmentRequirement	O(note),N	ENUM (alignmentRequired,	It carries an enumeration of "alignmentRequired" and "alignmentNotRequired".
		alignmentNotRequired)	IRPAgent uses alignmentRequired to indicate that IRPAgent current AL is not identical to the
			one that could have been built using (a) IRPAgent AL information at the time it emits the
			immediate previous notifyPotentialFaultyAlarmList() and (b) the notifications (carrying alarm
			information) emitted after the previously identified notification and before the subject
			notification.
			Otherwise, the IRPAgent uses alignmentNotRequired.
			When this parameter is absent, it implies alignmentRequired.

NOTE: If IRPAgent supports notifyPotentialFaultyAlarmList() notification, it shall support this parameter. If IRPAgent does not support notifyPotentialFaultyAlarmList() notification, it shall not support this parameter.

#### 6.8.4.3 Triggering Event

#### 6.8.4.3.1 From-state

alarmListRebuilt\_0 OR alarmListRebuilt\_1.

Assertion Name	Definition		
alarmListRebuilt_0	IRPAgent has cold-started, initialized, re-initialized or rebooted and it has initiated procedure to rebuild its AlarmList.		
alarmListRebuilt_1	IRPAgent loses confidence in part or whole of its AlarmList. IRPAgent has initiated procedure to repair its AlarmList.		

#### 6.8.4.3.2 To-state

alarmListRebuilt 2.

Assertion Name	Definition
alarmListRebuilt_2	IRPAgent rebuilt the whole or part of AlarmList.

## 6.9 Notification AlarmIRPNotification\_2 (O)

## 6.9.1 notifyChangedAlarm (M)

#### 6.9.1.1 Definition

The subscribed IRPManager instances are notified regarding changes in AlarmInformation in AlarmList. This notification is only triggered by a change in perceivedSeverity attribute value (except to the value "Cleared"). The AlarmInformation carried in the notification shall satisfy the current filter constraint of the subscription.

The notification shall contain all parameters that are filterable and are present in the original (related) notifyNewAlarm notification.

## 6.9.1.2 Input Parameters

<b>Parameter Name</b>	Qualifier	Matching Information	Comment
objectClass	M,Y	MonitoredEntity.objectClass	See Table 6.8.1.2.
objectInstance	M,Y	MonitoredEntity.objectInstance	See Table 6.8.1.2.
notificationId	M,N		See Table 6.8.1.2.
eventTime	M,Y	AlarmInformation.alarmChangedTime	See Table 6.8.1.2.
systemDN	C,Y		See Table 6.8.1.2.
notificationType		"notifyChangedAlarm"	
probableCause	M,Y	AlarmInformation.probableCause	
perceivedSeverity	M,Y	AlarmInformation.perceivedSeverity	
alarmType	M,Y	AlarmInformation.eventType	
alarmld	M,N	AlarmInformation.alarmId	

## 6.9.1.3 Triggering Event

#### 6.9.1.3.1 From-state

alarmMatched AND alarmNotCleared AND alarmChanged.

<b>Assertion Name</b>	Definition		
alarmMatched	The matching-criteria-attributes of the newly generated network alarm has values that are identical (matches) with ones in one AlarmInformation in AlarmList.		
alarmNotCleared	The perceivedSeverity of the newly generated network alarm is not Cleared.		
alarmChanged	The perceivedSeverity of the newly generated network alarm and of the matched AlarmInformation are different.		

#### 6.9.1.3.2 To-state

informationUpdate.

<b>Assertion Name</b>	Definition		
informationUpdate	The AlarmInformation identified in alarmMatched in from-state has been updated according to the following rules: perceivedSeverity is updated;		
	notificationId is updated;		
	alarmChangedTime is updated;		
	ackTime, ackUserId and ackSystemId are updated to contain no information;		
	ackState is updated to "unacknowledged";		

## 6.10 Notification AlarmIRPNotification\_3 (O)

## 6.10.1 notifyComments (M)

#### 6.10.1.1 Definition

The subscribed IRPManager instances are notified regarding the addition of a Comment instance to an AlarmInformation instance in the AlarmList. The AlarmInformation carried in the notification shall satisfy the current filter constraint of the subscription.

The notification shall contain all parameters that are filterable and are present in the original (related) notifyNewAlarm notification.

The IRPManager and the IRPAgent can add comments to instances of AlarmInformation as described in 3GPP TS 32.111-1 [9].

IRPAgent shall support this notification if it supports the operation setComment.

#### 6.10.1.2 Input Parameters

Parameter	Qualifier	Matching Information	Comment
Name			
objectClass	M,Y	MonitoredEntity.objectClass	See Table 6.8.1.2.
objectInstance	M,Y	MonitoredEntity.objectInstance	See Table 6.8.1.2.
notificationId	M,N		See Table 6.8.1.2.
eventTime	M,Y	Comment.commentTime	Notification header - see [5]. It carries the time when the last Comment is
			added.
systemDN	C,Y		Notification header - see [5].
notificationType	M,Y	"notifyComments"	
alarmType	M,Y	AlarmInformation.eventType	
probableCause	M,Y	AlarmInformation.probableCause	
perceived	M,Y	AlarmInformation.perceivedSeverity	
Severity		·	
comments	M,N	The set of Comment instances involved in a relationship with this	
		AlarmInformation.	
alarmId	M,N	AlarmInformation.alarmId	

#### 6.10.1.3 Triggering Events

#### 6.10.1.3.1 From-state

commentedByIRPManager OR commentedByIRPAgent AND alarmInformationExists.

Assertion Name	Definition	
commentedByIRPManager	eception of a setComment operation and a subsequent operation success return.	
commentedByIRPAgent	Reception of a local (non-standard) setComment equivalent operation and a subsequent operation success return.	
alarmInformationExists	The AlarmInformation is in AlarmList.	

#### 6.10.1.3.2 To-state

commentInserted.

<b>Assertion Name</b>	Definition
	One Comment has been created and it is involved in a relationship with the AlarmInformation identified by from-state assertion alarmInformationExists. The following attributes of the newly created Comment instance shall be populated:
	commentTime, commentText, commentUserId and commentSystemId.

## 6.11 Notification AlarmIRPNotification\_4 (O)

## 6.11.1 notifyPotentialFaultyAlarmList (M)

#### 6.11.1.1 Definition

The IRPAgent or its related AlarmIRP maintains an AlarmList. They can lose confidence in the integrity of its AlarmList. Under this condition, IRPAgent or its related AlarmIRP or the related AlarmList shall invoke notifyPotentialFaultyAlarmList. They then can begin to rebuild the faulty AlarmList, if found necessary. After the successful rebuilt or the discovery that rebuilt is not necessary, they shall invoke notifyAlarmListRebuilt notification.

This notification can identify a set of AlarmInformation that is potentially faulty or unreliable. This identification is done in the following way. If the MOI of an AlarmInformation is the same or is a subordinate to the MOI carried in the notification, then the AlarmInformation may be faulty or unreliable.

This notification can identify all the AlarmInformation instances of the AlarmList that are potentially faulty or unreliable. In this case, the notification shall carry a MOI identifying the IRPAgent.

The IRPManager behaviour, on reception of this notifyPotentialFaultyAlarmList notification, is not specified. The IRPManager behaviour is considered not essential for the specification of the interface itself. However, the following are recommended actions the IRPManager should take, in case it receives this notification.

- 1) The IRPManager should not perform any task requiring the integrity of the AlarmInformation identified as faulty or unreliable by the subject notification.
- 2) The IRPManager should not invoke operations that require integrity of the AlarmList such as getAlarmList., acknolwedgeAlarms operations.

## 6.11.1.2 Input Parameters

Parameter Name	Qualifier	Matching Information	Comment
objectClass	M,Y	It identifies  a) the class of the instance identified by systemDN or  b) the class of MonitoredEntity.	Notification header - see [5].  If it identifies the class of the instance identified in systemDN, then all AlarmInformation instances in the AlarmList may not be reliable.  If it identifies the class of MonitoredEntity, then some or all AlarmInformation instances in the AlarmList may not be reliable. See next parameter for the identification of the set of AlarmInformation that may not be reliable.
objectInstance	M,Y	It identifies  a) the instance identified by systemDN or  b) an instance of MonitoredEntity.	Notification header - see [5].  If it identifies the instance identified by systemDN, then all AlarmInformation instances in the AlarmList may not be reliable.  If it identifies an instance of MonitoredENtity, then AlarmInformation of this instance and AlarmInformation of its subordinate instances may not be reliable.
notificationId	M,N		Notification header - see [5].
eventTime	M,Y		Notification header - see [5]. It carries the time when the objectInstance has lost confidence of its AlarmList content.
systemDN	C,Y		See Table 6.8.1.2.
notificationType	M,Y	"notifyPotentialFaultyAlarmList".	
reason	M,N	"Agent-NE communication error", "Agent restarts", "indeterminate". Other values can be added.	It carries the reason why the IRPAgent has to rebuild its AlarmList.

## 6.11.1.3 Triggering Event

#### 6.11.1.3.1 From-state

faultyAlarmListDetected.

Assertion Name	Definition
faultyAlarmListDetected	IRPAgent detects faults in part or whole of its AlarmList.

#### 6.11.1.3.2 To-state

faultyAlarmList

Assertion Name	Definition
faultyAlarmList	IRPAgent initiates the AlarmList rebuild process.

## 6.12 Notification AlarmIRPNotification\_5 (O)

## 6.12.1 notifyCorrelatedNotificationChanged (M)

#### 6.12.1.1 Definition

The set of SupportIOC CorrelatedNotification instances has been created, updated or removed. The subscribed IRPManager instances are notified of this fact if the changes satisfy the current filter constraint of their subscription.

#### 6.12.1.2 Input Parameters

Parameter Name	Qualifier	Matching Information	Comment
objectClass	M,Y	MonitoredEntity.objectClass	See Table 6.8.1.2.
objectInstance	M,Y	MonitoredEntity.objectInstance	See Table 6.8.1.2.
notificationId	M,N	-	See Table 6.8.1.2.
eventTime	M,Y		Notification header - see [5]. It carries the time when the CorrelatedNotification is
			added.
systemDN	C,Y	-	Notification header - see [5].
notificationType	M,Y	"notifyCorrelatedNotificationChanged"	
correlatedNotifications	M,N	The set of CorrelatedNotification related to this	
		AlarmInformation.	
alarmId	M,N	AlarmInformation.alarmId	
rootCauseIndicator	O,N	AlarmInformation.rootCauseIndicator	

## 6.12.1.3 Triggering Events

#### 6.12.1.3.1 From-state

newAlarmCorrelationInfoIsAvailable AND alarmInformationExists.

Assertion Name	Definition
newAlarmCorrelationInfoIsAvailable	New alarm correlation information is available but not yet conveyed to any IRPManager.
alarmInformationExists	The AlarmInformation is in AlarmList.

#### 6.12.1.3.2 To-state

 $\verb|alarmCorrelatedInfoUpdated|.$ 

Assertion Name	Definition	Ī
alarmCorrelatedInfoUpdated	The set of SupportIOC CorrelatedNotification instances has been created, updated or removed.	Ī

## 6.13 Notification AlarmIRPNotification\_6 (O)

## 6.13.1 notifyChangedAlarmGeneral (M)

#### 6.13.1.1 Definition

The subscribed IRPManager instances are notified regarding changes in backedUpStatus, backUpObject, trendIndication, thresholdInfo, stateChangeDefinition, monitoredAttributes, proposedRepairActions, additionalText, additionalInformation, serviceUser, serviceProvider or securityAlarmDetector of an AlarmInformation instance in the AlarmList. This notification is triggered by value change in one or some of these attributes. The AlarmInformation carried in the notification shall satisfy the current filter constraint of the subscription.

The notification shall contain all parameters holding a value.

There are two tables for Input Parameters. If alarmType parameter indicates "Communications Alarm", "Processing Error Alarm", "Environmental Alarm". "Quality Of Service Alarm" or "Equipment Alarm", the first table (see clause 6.13.1.2) shall be applicable. If alarmType parameter indicates "Integrity Violation", "Operational Violation", "Physical Violation", "Security Service or Mechanism Violation" or "Time Domain Violation", the second table (see clause 6.13.1.3) shall be applicable.

## 6.13.1.2 Input Parameters

Parameter Name	Qualifier	Matching Information	Comment
objectClass	M,Y	MonitoredEntity.objectClass	Notification header - see [5]. It shall carry the MonitoredEntity class name. The MonitoredEntity is identified by the relation-AlarmedObject-AlarmInformation of the new AlarmInformation.
,	M,Y	MonitoredEntity.objectInstance	Notification header - see [5]. It shall carry the DN of the MonitoredEntity. The MonitoredEntity is identified by the relation-AlarmedObject-AlarmInformation of the new AlarmInformation.
	M,N		Notification header - see [5].
eventTime	M,Y	AlarmInformation.alarmChangedTime	Notification header - see [5].
systemDN	C,Y		Notification header - see [5].
notificationType	M,Y	"notifyChangedAlarmGeneral".	
probableCause	M,Y	AlarmInformation.probableCause	
perceivedSeverity	M,Y	AlarmInformation.perceivedSeverity	
rootCauseIndicator	O,N	It indicates that this AlarmInformation is the root cause of the events captured by the notifications whose identifiers are in the related CorrelatedNotification instances.	"Yes", "No"
alarmType	M,Y	AlarmInformation.eventType	The notification structure defined by this table is applicable if this parameter indicates "Communications Alarm", "Processing Error Alarm", "Environmental Alarm". "Quality Of Service Alarm" or "Equipment Alarm".
specificProblem	O,N	AlarmInformation.specificProblem	
correlatedNotifications	O,N	The set of CorrelatedNotification related to this AlarmInformation.	
backedUpStatus	O,N	AlarmInformation.backedUpStatus	
backUpObject	O,N	MonitoredEntity.objectInstance	It carries the DN of the back up object. The object is identified by relation-BackUpObject-AlarmInformation of the new AlarmInformation.
	O,N	AlarmInformation.trendIndication	
thresholdInfo	O,N	AlarmInformation.thresholdInfo	
stateChangeDefinition	O,N	AlarmInformation.stateChange	
monitoredAttributes	O,N	AlarmInformation.monitoredAttributes	
proposedRepairActions	O,N	AlarmInformaton.proposedRepairActions	
	O,N	AlarmInformation.additionalText	
additionalInformation	O,N	AlarmInformation.additionalInformation	
alarmId	M,N	AlarmInformation.alarmId	
changedAlarmAttributes	M,N	LIST OF SEQUENCE <attributename, oldattributevalue=""></attributename,>	The changed alarm attributes (name/value pairs) (with old values).

## 6.13.1.3 Input Parameters for notification related to security alarm

Parameter Name	Qualifier	Matching Information	Comment
objectClass	M,Y	MonitoredEntity.objectClass	See Table 6.8.1.2.
objectInstance	M,Y	MonitoredEntity.objectInstance	See Table 6.8.1.2.
notificationId	M,N		See Table 6.8.1.2.
eventTime	M,Y	AlarmInformation.alarmChangedTime	See Table 6.8.1.2.
systemDN	C,Y		See Table 6.8.1.2.
	M,Y	"notifyChangedAlarmGeneral".	
probableCause	M,Y	AlarmInformation.probableCause	
perceivedSeverity	M,Y	AlarmInformation.perceivedSeverity	
rootCauseIndicator	O,N	It indicates that this AlarmInformation is the root cause of the events captured by the notifications whose identifiers are in the related CorrelatedNotification instances.	"Yes", "No"
alarmType	M,Y	AlarmInformation.eventType	The notification structure of this table is applicable if this parameter indicates "Integrity Violation", "Operational Violation", "Physical Violation", "Security Service or Mechanism Violation", "Time Domain Violation".
correlatedNotifications	O,N	The set of CorrelatedNotification related to this AlarmInformation.	
additionalText	O,N	AlarmInformation.additionalText	
additionalInformation	O,N	AlarmInformation.additionalInformation	
serviceUser	M,N	AlarmInformation.serviceUser	This may contain no information if the identify of the service-user (requesting the service) is not known.
serviceProvider	M,N	AlarmInformation.serviceProvider	This shall always identify the service-provider receiving a service request, from serviceUser, that provokes the security alarm.
securityAlarmDetector	M,N	AlarmInformation.securityAlarmDetector	This may contain no information if the detector of the security alarm is the serviceProvider.
alarmId	M,N	AlarmInformation.alarmId	
changedAlarmAttributes	M,N	LIST OF SEQUENCE <attributename, oldattributevalue=""></attributename,>	The changed alarm attributes (name/value pairs) (with old values).

## 6.13.1.4 Triggering Event

#### 6.13.1.4.1 From-state

alarmMatched AND alarmNotCleared AND alarmChanged.

Assertion	Definition
Name	
alarmMatched	The matching-criteria-attributes of the newly generated network alarm has values that are identical (matches) with ones in one AlarmInformation in AlarmList.
alarmChanged	The backedUpStatus, backUpObject, trendIndication, thresholdInfo, stateChangeDefinition, monitoredAttributes, proposedRepairActions, additionalText,
	additionalInformation, serviceUser, serviceProvider or securityAlarmDetector of the newly generated network alarm and of the matched AlarmInformation are
	different.

#### 6.13.1.4.2 To-state

informationUpdate.

<b>Assertion Name</b>	Definition
	The AlarmInformation identified in alarmMatched in from-state has been updated according to the following rules: backedUpStatus, backUpObject, trendIndication, thresholdInfo, stateChangeDefinition, monitoredAttributes, proposedRepairActions, additionalText, additionalInformation, serviceUser, serviceProvider or securityAlarmDetector is updated; notificationId is updated; alarmChangedTime is updated; alarmChangedTime is updated; ackTime, ackUserId and ackSystemId are updated to contain no information; ackState is updated to "unacknowledged";

# Annex A (normative): Event Types

This annex lists and explains event types used by the present document.

The table below lists the event types referred to in the present document.

Notification IRP: Information Service in 3GPP TS 32.302 [5] defines a parameter called notificationType that shall be present in all notification. The present document defines a parameter called alarmType that shall be present in all notifications carrying alarm information. Examples of the notificationType are "notification of new alarm", "notification of AlarmList rebuilt", "notification of alarm cleared", etc. Examples of the alarmType are the event types defined in table below.

The present document also defines an attribute of AlarmInformation called eventType. The mapping of this eventType (internal attribute and not visible to IRPManager) to notificationType or alarmType (both visible to IRPManager) is defined in relevant sections of the present document. The choice of using "eventType" is to keep the list of attributes of AlarmList unchanged (compared to Release 99). One can replace this eventType with two attributes, called notificationType and alarmType so that mapping of these two attributes to the externally visible parameters of the same name will be straight-forward.

It is noted that the mapping of the IS notificationType and alarmType to CORBA event\_name or other fields are specified in the respective Solution Set.

**Table A.1: Event Types** 

Event Types	Explanation
Communications Alarm	An alarm of this type is associated with the procedure and/or process required conveying information from one point to another (ITU-T Recommendation X.733 [2]).
Processing Error Alarm	An alarm of this type is associated with a software or processing fault (ITU-T Recommendation X.733 [2]).
Environmental Alarm	An alarm of this type is associated with a condition related to an enclosure in which the equipment resides (ITU-T Recommendation X.733 [2]).
Quality of Service Alarm	An alarm of this type is associated with degradation in the quality of a service (ITU-T Recommendation X.733 [2]).
Equipment Alarm	An alarm of this type is associated with an equipment fault (ITU-T Recommendation X.733 [2]).
Integrity Violation	An indication that information may have been illegally modified, inserted or deleted.
Operational Violation	An indication that the provision of the requested service was not possible due to the unavailability, malfunction or incorrect invocation of the service.
Physical Violation	An indication that a physical resource has been violated in a way that suggests a security attack.
Security Service or Mechanism Violation	An indication that a security attack has been detected by a security service or mechanism.
Time Domain Violation	An indication that an event has occurred at an unexpected or prohibited time.

# Annex B (normative): Probable Causes

This annex lists probable causes and their corresponding event types.

Sources of these probable causes are ITU-T Recommendation M.3100 [11], ITU-T Recommendation X.721 [3], ITU-T Recommendation X.733 [2], and ITU-T Recommendation X.736 [15]. In addition, probable causes for wireless systems are listed in ETSI TS 101 251 V6.3.0 (1999-07) [18].

Table B.1: Probable Causes from ITU-T Recommendation M.3100 [11]

Indeterminate Alarm Indication Signal (AIS) Communications Broadcast Channel Failure Communications Degraded Signal Communications Degraded Signal Communications Demodulation Failure Communications Demodulation Failure Communications Far End Receiver Failure (FERF) Far End Receiver Failure (FERF) Far End Receiver Failure (FERF) Communications Invalid Message Received Communications Losal Node Transmission Error Communications Loss Of Frame (LOF) Communications Communications Remote Alarm Interface Remote Node Transmission Error Communications Remote Node Transmission Error Remote Node Transmission Error Communications Routing Failure Excessive Bit Error Rate (EBER) Communications Routing Failure Excessive Bit Error Rate (EBER) Communications Loss Of Multi Frame Antenna Failure Back Plane Failure Batery Charging Failure Disk Failure Equipment Data Set Problem Equipment Data Set Problem Equipment Data Set Problem Equipment Data Problem Equipment Equipment Data Problem Equipment Equipment External IF Device Problem Equipment Equipment Equipment External IF Device Problem Equipment	M.3100 Probable cause	Event type
Alarm Indication Signal (AIS) Broadcast Channel Failure Communications Call Setup Failure Communications Receive Failure Communications Transmit Failure Communications Connection Establishment Error Degraded Signal Demodulation Failure Framing Error Invalid Message Received Invalid Inval		
Broadcast Channel Failure Call Setup Failure Communications Communications Communications Communications Communications Communications Conmection Establishment Error Communications Degraded Signal Demodulation Failure Communications Far End Receiver Failure (FERF) Framing Error Local Node Transmission Error Local Node Transmission Error Local Node Transmission Error Loss Of Pointer (LOP) Loss Of Signal (LOS) Modulation Failure Communications Loss Of Signal (LOS) Modulation Failure Communications Payload Type Mismatch Transmission Error Remote Node Transmission Error Remote Node Transmission Error Remote Node Transmission Error Romunications Signal Label Mismatch Communications Communications Unavailable Communications Communication		
Call Setup Failure Communications Receive Failure Communications Receive Failure Communications Transmit Failure Connection Establishment Error Degraded Signal Demodulation Failure Far End Receiver Failure (FERF) Far End Receiver Failure (FERF) Communications Far End Receiver Failure (FERF) Communications Framing Error Communications Invalid Message Received Local Node Transmission Error Cosmunications Losa Of Fointer (LOP) Loss Of Fointer (LOP) Communications Loss Of Signal (LOS) Communications Communications Communications Remote Alarm Interface Remote Node Transmission Error Communications Remote Node Transmission Error Routing Failure Communications Excessive Bit Error Rate (EBER) Communications Communications Loss Of Multi Frame Communications Loss Of Multi Frame Communications Antenna Failure Battery Charging Failure Battery Charging Failure Battery Charging Failure Equipment Data Set Problem Equipment Data Set Problem Equipment External IF Device Problem Equipment Frequency Hopping Failure Equipment Loss Of Synchronization Equipment Loss Of Synchronization Requipment Requipment Requipment Requipment Loss Of Synchronization Requipment Requipmen		
Communications Receive Failure Communications Transmit Failure Communications Transmit Failure Communications Degraded Signal Communications Demodulation Failure Far End Receiver Failure (FERF) Framing Error Invalid Message Received Communications Losal Node Transmission Error Losal Node Transmission Error Loss Of Fointer (LOP) Loss Of Signal (LOS) Communications Modulation Failure Payload Type Mismatch Communications Remote Alarm Interface Remote Node Transmission Error Routing Failure Communications Remote Alarm Interface Remote Node Transmission Error Routing Failure Communications Remote Alarm Interface Routing Failure Communications Remote Alarm Interface Routing Failure Communications Remote Node Transmission Error Routing Failure Equipment Bath Trace Mismatch Communications Communications Remote Node Transmission Error Routing Failure Equipment Bathery Charging Failure Equipment Battery Charging Failure Equipment Data Set Problem Equipment External IF Device Problem Equipment Equipment Equipment Data Set Problem Equipment Equipment Equipment Equipment Frequency Hopping Failure Equipment Equipment Protection Path Failure Equipment Equipment Equipment Protection Path Failure Equipment Eq		
Communications Transmit Failure Connection Establishment Error Degraded Signal Communications Demodulation Failure Far End Receiver Failure (FERF) Communications Far End Receiver Failure (FERF) Communications Invalid Message Received Local Node Transmission Error Losal Oxide Transmission Error Loss Of Frame (LOF) Loss Of Signal (LOS) Communications Modulation Failure Communications Communications Coss Of Signal (LOS) Communications Modulation Failure Communications Payload Type Mismatch Transmission Error Remote Alarm Interface Remote Node Transmission Error Routing Failure Communications Communications Resessive Bit Error Rate (EBER) Communications Communications Communications Communications Communications Communications Communications Communications Routing Failure Communications Remote Node Transmission Error Routing Failure Communications Commu	Communications Receive Failure	
Connection Establishment Error Degraded Signal Demodulation Failure Far End Receiver Failure (FERF) Communications Framing Error Communications Framing Error Communications Framing Error Communications Local Node Transmission Error Communications Loss Of Fointer (LOP) Communications Loss Of Fointer (LOP) Communications Loss Of Signal (LOS) Communications Loss Of Signal (LOS) Communications Loss Of Signal (LOS) Communications Communications Communications Communications Communications Remote Alarm Interface Remote Node Transmission Error Routing Failure Communications Remote Alarm Interface Remote Node Transmission Error Routing Failure Communications Remote Alarm Interface Remote Node Transmission Error Routing Failure Communications Remote Alarm Interface Remote Node Transmission Error Routing Failure Communications Communications Remote Alarm Interface Remote Node Transmission Error Routing Failure Communications Communications Remote Alarm Interface Remote Node Transmission Error Routing Failure Communications Communications Remote Alarm Interface Remote Node Transmission Error Routing Failure Equipment Battery Charging Failure Equipment Battery Charging Failure Equipment Loss Of Synchronization Equipment Requipment Requipme		
Degraded Signal Demodulation Failure Far End Receiver Failure (FERF) Far End Receiver Failure (FERF) Communications Framing Error Communications Invalid Message Received Local Node Transmission Error Loss Of Frame (LOF) Loss Of Pointer (LOP) Loss Of Signal (LOS) Modulation Failure Payload Type Mismatch Communications Communications Remote Alarm Interface Remote Node Transmission Error Routing Failure Communications Remote Node Transmission Error Routing Failure Rommunications Remote Node Transmission Error Routing Failure Requipment Requipment Requipment Equipment Requipment Identifier Duplication Requipment Requipment Identifier Duplication Requipment Requip		
Demodulation Failure Far End Receiver Failure (FERF) Framing Error Invalid Message Received Communications Local Node Transmission Error Loss Of Frame (LOF) Loss Of Pointer (LOP) Loss Of Signal (LOS) Modulation Failure Payload Type Mismatch Communications Communications Payload Type Mismatch Communications Payload Type Mismatch Transmission Error Remote Alarm Interface Remote Node Transmission Error Routing Failure Communications Remote Node Transmission Error Routing Failure Communications Excessive Bit Error Rate (EBER) Communications Excessive Bit Error Rate (EBER) Communications Communications Communications Communications Communications Excessive Bit Error Rate (EBER) Communications Communications Communications Communications Excessive Bit Error Rate (EBER) Communications Communications Communications Communications Communications Disable Communications Communications Loss Of Multi Frame Equipment Back Plane Failure Battery Charging Failure Equipment Disk Failure Equipment Equipment Frequency Hopping Failure Io Device Error Line Card Problem Equipment Loss Of Synchronization Equipment Loss Of Synchronization Equipment Frequency Hopping Failure Equipment Loss Of Synchronization Equipment Frequency Hopping Failure Equipment Frequency Hopping Failure Equipment Frequency Hopping Failure Equipment Equipment Equipment Equipment Frequency Failure Equipment Equipment Frequency Hopping Failure		
Framing Error Invalid Message Received Communications Local Node Transmission Error Cosmunications Loss Of Frame (LOF) Cosmunications Loss Of Pointer (LOP) Communications Loss Of Signal (LOS) Communications Payload Type Mismatch Communications Payload Type Mismatch Communications Remote Alarm Interface Remote Alarm Interface Remote Node Transmission Error Routing Failure Communications Remote Node Transmission Error Routing Failure Excessive Bit Error Rate (EBER) Communications Path Trace Mismatch Communications Communication		Communications
Invalid Message Received Local Node Transmission Error Loss Of Frame (LOF) Loss Of Pointer (LOP) Loss Of Signal (LOS) Communications Modulation Failure Payload Type Mismatch Transmission Error Remote Alarm Interface Remote Node Transmission Error Routing Failure Communications Excessive Bit Error Rate (EBER) Communications Communications Communications Excessive Bit Error Rate (EBER) Path Trace Mismatch Communications Communications Communications Signal Label Mismatch Loss Of Multi Frame Communications Loss Of Multi Frame Battery Charging Failure Battery Charging Failure Battery Charging Failure Equipment Disk Failure Equipment Equipment Disk Failure Equipment Disk Failure Equipment Equ	Far End Receiver Failure (FERF)	Communications
Local Node Transmission Error Loss Of Frame (LOF) Loss Of Frame (LOF) Loss Of Pointer (LOP) Loss Of Signal (LOS) Modulation Failure Payload Type Mismatch Communications Remote Alarm Interface Remote Node Transmission Error Routing Failure Communications Excessive Bit Error Rate (EBER) Communications Communications Rath Trace Mismatch Communications Communications Excessive Bit Error Rate (EBER) Communications Excessive Bit Error Rate (EBER) Communications Loss Of Multi Frame Communications Communications Communications Loss Of Multi Frame Equipment Battery Charging Failure Equipment Battery Charging Failure Equipment Battery Charging Failure Equipment Data Set Problem Equipment Equipment Equipment Lota Set Problem Equipment Equipment Equipment Equipment Equipment Equipment Equipment Equipment Equipment Loss Of Redundancy Loss Of Synchronization Equipment Loss Of Synchronization Equipment Multiplexer Problem Equipment Dower Problem Equipment Power Supply Failure Power Supply Failure Power Supply Failure Protection Resource Failure Protection Resource Failure Protection Recource Failure Protection Recource Failure Real Time Clock Failure Equipment Replaceable Unit Missing Replaceable Unit Type Mismatch Signal Quality Evaluation Failure Equipment Transmission Equipment Transmission Error Equipment Equipment Equipment Equipment Equipment Equipment Equipment Equipment Frominal Problem Equipment Equipmen	Framing Error	Communications
Loss Of Frame (LOF) Loss Of Pointer (LOP) Communications Loss Of Signal (LOS) Communications Modulation Failure Payload Type Mismatch Transmission Error Remote Alarm Interface Remote Node Transmission Error Routing Failure Excessive Bit Error Rate (EBER) Path Trace Mismatch Communications Communications Communications Path Trace Mismatch Unavailable Communications Equipment Equipment Equipment Fequipment In Equipment Pover Problem Equipment Protection Path Failure Equipment Protection Path Failure Equipment Protection Mechanism Failure Equipment Protection Path Failure Equipment Protection Resource Failure Equipment Protection Resource Failure Equipment Protection Mechanism Failure Equipment Equipment Protection Path Failure Equipment Equipment Equipment Equipment Protection Mechanism Failure Equipment Eq		Communications
Loss Of Pointer (LOP) Loss Of Signal (LOS) Modulation Failure Payload Type Mismatch Transmission Error Remote Alarm Interface Remote Alarm Interface Remote Node Transmission Error Routing Failure Excessive Bit Error Rate (EBER) Communications Path Trace Mismatch Communications Path Trace Mismatch Unavailable Communications Communication Communications Equipment Equipment Equipment Equipment Fequipment In Equipment Power Problem Communications Equipment Equipment Protection Path Failure Equipment Protection Path Failure Equipment Protection Mechanism Failure Equipment Protection Path Failure Equipment Protection Path Failure Equipment Protection Mechanism Failure Equipment Protection Path Failure Equipment Protection Path Failure Equipment Protection Path Failure Equipment Equipment Protection Path Failure Equipment Equipment Protection Path Failure Equipment Equipment Equipment Equipment Protection Path Failure Equipment E		Communications
Loss Of Signal (LOS) Modulation Failure Payload Type Mismatch Communications Remote Alarm Interface Remote Node Transmission Error Routing Failure Communications Excessive Bit Error Rate (EBER) Communications Communications Communications Excessive Bit Error Rate (EBER) Communications Equipment Equipment Equipment Back Plane Failure Equipment Equipment Battery Charging Failure Equipment Equipment Data Set Problem Equipment Equipment Equipment Equipment Equipment Equipment Equipment Equipment Equipment Io Device Error Equipment Los Of Redundancy Loss Of Redundancy Loss Of Synchronization Equipment Loss Of Synchronization Equipment Multiplexer Problem Equipment Dower Problem Equipment Equipment Power Problem Equipment Power Supply Failure Equipment Protection Path Failure Equipment Protection Path Failure Equipment Protection Mechanism Failure Equipment Real Time Clock Failure Equipment Real Time Clock Failure Equipment Replaceable Unit Missing Equipment Replaceable Unit Missing Equipment		Communications
Modulation Failure Payload Type Mismatch Communications Transmission Error Remote Alarm Interface Remote Node Transmission Error Routing Failure Communications Excessive Bit Error Rate (EBER) Communications Excessive Bit Error Rate (EBER) Path Trace Mismatch Unavailable Communications Unavailable Equipment Equipment Equipment Equipment Equipment Equipment Equipment Battery Charging Failure Equipment Equipment Unate Equipment Equipment Equipment Equipment Equipment Equipment Ine Card Problem Equipment Loss Of Redundancy Equipment Loss Of Synchronization Equipment Unavailable Unit Indentifier Duplication Equipment Equipment Power Problem Equipment Power Supply Failure Equipment Protection Path Failure Equipment Protection Path Failure Equipment Protection Mechanism Failure Equipment Real Time Clock Failure Equipment Replaceable Unit Missing Replaceable Unit Type Mismatch Signal Quality Evaluation Failure Equipment Treminal Problem Equipment Treminal Problem Equipment Treminal Problem Equipment Treminal Problem Equipment Transceiver Failure Equipment Transmitter Failure Equipment Transmitter Failure Equipment Transceiver Failure Equipment Transmitter Failure Equipment Transmitter Failure Equipment Transmitter Failure Equipment Transmitter Failure Equipment Equipment Transceiver Failure Equipment Equipme		
Payload Type Mismatch Transmission Error Remote Alarm Interface Remote Node Transmission Error Routing Failure Excessive Bit Error Rate (EBER) Communications Path Trace Mismatch Communications Path Trace Mismatch Unavailable Communications Equipment Equipment Battery Charging Failure Equipment Equipment Caupinent Caupinent Caupinent Compunication Communication Communication Equipment Equipment Equipment Caupinent Condition Compunication Communication Equipment Equipment Caupinent Caupin		Communications
Transmission Error Remote Alarm Interface Remote Node Transmission Error Routing Failure Excessive Bit Error Rate (EBER) Communications Path Trace Mismatch Unavailable Communications Signal Label Mismatch Loss Of Multi Frame Communications Loss Of Multi Frame Ratery Charging Failure Equipment Battery Charging Failure Data Set Problem Equipment Lost Problem Equipment Equipment Equipment Lost Of Equipment Equipment Lose Of Redundancy Loss Of Redundancy Loss Of Synchronization Equipment NE Identifier Duplication Equipment NE Identifier Duplication Equipment Requipment Requipment Requipment Loss Of Synchronization Equipment NE Identifier Duplication Equipment Power Problem Requipment Power Problem Equipment Protection Path Failure Protection Path Failure Equipment Real Time Clock Failure Replaceable Unit Type Mismatch Signal Quality Evaluation Failure Equipment Transmitter Failure Equipment Transceiver Failure Requipment Transceiver Failure Requipment Transmitter Failure Replaceable Unit Problem Equipment Transmitter Failure Equipment Transmitter Failure Equipment Transmitter Failure Equipment Equipment Fronceiver Failure Equipment Frominal Problem Equipment Frominal Problem Equipment Fransmitter Failure Equipment Fai		
Remote Alarm Interface Remote Node Transmission Error Routing Failure Communications Excessive Bit Error Rate (EBER) Communications Path Trace Mismatch Communications Unavailable Communications Unavailable Signal Label Mismatch Communications Loss Of Multi Frame Communications Antenna Failure Back Plane Failure Battery Charging Failure Battery Charging Failure Equipment Data Set Problem Disk Failure Equipment Identifier Duplication External IF Device Problem Equipment IO Device Error Line Card Problem Loss Of Redundancy Loss Of Synchronization Multiplexer Problem Requipment NE Identifier Duplication Equipment NE Identifier Duplication Equipment NE Identifier Duplication Equipment Power Problem Requipment Protection Pailure Protection Pailure Protection Resource Failure Protection Mechanism Failure Replaceable Unit Type Mismatch Signal Quality Evaluation Equipment Equipment Transceiver Failure Equipment Transceiver Failure Equipment Frailure Fequipment Fransmitter Failure Fequipment Fransceiver Failure Replaceable Unit Type Mismatch Equipment Fransceiver Failure Fequipment Fransceiver Failure Fequipment Fransceiver Failure Fequipment Fransmitter Failure Fequipment Fransceiver Failure Fequipment Fequipment Fransceiver Failure Fequipment Fransceiver Failure Fequipment Fequipment Fransceiver Failure Fequipment Fequipment Fransceiver Failure Fequipment Fequipment Fequipment Fequipment Fequipment Fransceiver Failure Fequipment Fequipment Fequipment Fequipment Fransceiver Failure Fequipment Fequipmen	Payload Type Mismatch	Communications
Remote Node Transmission Error Routing Failure Excessive Bit Error Rate (EBER) Communications Path Trace Mismatch Unavailable Signal Label Mismatch Loss Of Multi Frame Communications Antenna Failure Back Plane Failure Battery Charging Failure Data Set Problem Equipment Disk Failure Equipment Equipment Equipment Equipment Equipment Disk Failure Equipment Ion Device Error Equipment Loss Of Redundancy Equipment Loss Of Synchronization Equipment Multiplexer Problem Equipment NE Identifier Duplication Equipment Power Problem Equipment Power Problem Equipment Processor Problem Equipment Processor Problem Equipment Protection Path Failure Protection Resource Failure Equipment Real Time Clock Failure Receiver Failure Replaceable Unit Type Mismatch Signal Quality Evaluation Failure Equipment Equipment Transceiver Failure Equipment Transceiver Failure Equipment Transmitter Failure Equipment Transmitter Failure Equipment Transmitter Failure Equipment Eq		
Routing Failure Excessive Bit Error Rate (EBER) Communications Path Trace Mismatch Communications Signal Label Mismatch Cosmunications Communications Signal Label Mismatch Communications Communications Communications Communications Communications Communications Antenna Failure Back Plane Failure Back Plane Failure Battery Charging Failure Equipment Equipment Betuipment Equipment Frequency Hopping Failure Bequipment Bequipment Loss Of Redundancy Bequipment Loss Of Redundancy Bequipment Bequipment Loss Of Synchronization Bequipment Multiplexer Problem Bequipment NE Identifier Duplication Bequipment Power Problem Bequipment Power Supply Failure Bequipment Processor Problem Protection Path Failure Bequipment Protection Mechanism Failure Bequipment Real Time Clock Failure Bequipment Receiver Failure Replaceable Unit Missing Bequipment Replaceable Unit Missing Bequipment Synchronization Source Mismatch Bignal Quality Evaluation Failure Bequipment Transmitter Failure Fauipment Transmitter Failure Fauipment Transmitter Failure Fauipment Transmitter Failure Fauipment Fauipment Frommental Air Compressor Failure Benvironmental Air Compressor Failure Benvironmental Air Oroptersaing Benvironmental Battery Discharging Environmental		
Excessive Bit Error Rate (EBER)  Path Trace Mismatch  Unavailable  Signal Label Mismatch  Loss Of Multi Frame  Antenna Failure  Back Plane Failure  Battery Charging Failure  Disk Failure  Equipment  Power Problem  Equipment  Power Problem  Equipment  Power Supply Failure  Equipment  Protection Path Failure  Equipment  Protection Resource Failure  Equipment  Protection Mechanism Failure  Equipment  Real Time Clock Failure  Equipment  Replaceable Unit Missing  Replaceable Unit Type Mismatch  Equipment  Signal Quality Evaluation Failure  Equipment  Equipment		
Path Trace Mismatch Unavailable Communications Signal Label Mismatch Cos Of Multi Frame Communications Antenna Failure Back Plane Failure Battery Charging Failure Data Set Problem Disk Failure Equipment Disk Failure Equipment IO Device Error Equipment Loss Of Redundancy Equipment Loss Of Synchronization Multiplexer Problem Equipment NE Identifier Duplication Equipment Power Supply Failure Equipment Protection Path Failure Equipment Protection Path Failure Equipment Real Time Clock Failure Equipment Replaceable Unit Missing Replaceable Unit Type Mismatch Signal Quality Evaluation Failure Equipment Transceiver Failure Equipment Transceiver Failure Equipment Transceiver Failure Equipment Transmitter Failure Equipment Eq		
Unavailable Communications Signal Label Mismatch Communications Loss Of Multi Frame Communications Antenna Failure Equipment Back Plane Failure Equipment Battery Charging Failure Equipment Data Set Problem Equipment Disk Failure Equipment Equipment Identifier Duplication Equipment External IF Device Problem Equipment Frequency Hopping Failure Equipment IO Device Error Equipment Loss Of Redundancy Equipment Loss Of Synchronization Equipment NE Identifier Duplication Equipment NE Identifier Duplication Equipment NE Identifier Duplication Equipment Power Problem Equipment Processor Problem Equipment Protection Path Failure Equipment Protection Resource Failure Equipment Real Time Clock Failure Equipment Receiver Failure Equipment Replaceable Unit Missing Equipment Synchronization Source Mismatch Equipment Transceiver Failure Equipment Transceiver Failure Equipment Transceiver Failure Equipment Transmitter Failure Equipment Transmitter Failure Equipment Transmitter Failure Equipment Transceiver Failure Equipment Transmitter Failure Equipment Transceiver Failure Equipment Tr		
Signal Label Mismatch Loss Of Multi Frame Antenna Failure Back Plane Failure Battery Charging Failure Bequipment		
Loss Of Multi Frame Antenna Failure Back Plane Failure Battery Charging Failure Battery Charging Failure Data Set Problem Disk Failure Equipment Frequency Hopping Failure IO Device Error Equipment Line Card Problem Loss Of Redundancy Loss Of Synchronization Equipment NE Identifier Duplication Equipment NE Identifier Duplication Power Problem Power Supply Failure Processor Problem Equipment Protection Path Failure Equipment Protection Path Failure Equipment Equipment Protection Mechanism Failure Equipment Real Time Clock Failure Replaceable Unit Missing Replaceable Unit Missing Equipment Eq		
Antenna Failure Equipment Back Plane Failure Equipment Battery Charging Failure Equipment Data Set Problem Equipment Disk Failure Equipment Equipment Identifier Duplication Equipment External IF Device Problem Equipment Frequency Hopping Failure Equipment IO Device Error Equipment Loss Of Redundancy Equipment Loss Of Synchronization Equipment NE Identifier Duplication Equipment NE Identifier Duplication Equipment NE Identifier Duplication Equipment Power Problem Equipment Power Supply Failure Equipment Processor Problem Equipment Protection Path Failure Equipment Protection Path Failure Equipment Protection Mechanism Failure Equipment Real Time Clock Failure Equipment Receiver Failure Equipment Replaceable Unit Missing Equipment Signal Quality Evaluation Failure Equipment Terminal Problem Equipment Transceiver Failure Equipment Transceiver Failure Equipment Transceiver Failure Equipment Transmitter Failure Equipment Trunk Card Problem Equipment Air Compressor Failure Environmental Air Conditioning Failure Environmental Air Conditioning Failure Environmental Air Dryer Failure Environmental		
Back Plane Failure Battery Charging Failure  Battery Charging Failure  Data Set Problem  Disk Failure  Equipment  Frequency Hopping Failure  IO Device Error  Line Card Problem  Loss Of Redundancy  Loss Of Synchronization  Equipment  NE Identifier Duplication  Equipment  NE Identifier Duplication  Power Problem  Power Problem  Processor Problem  Protection Path Failure  Protection Mechanism Failure  Equipment  Protection Mechanism Failure  Equipment  Real Time Clock Failure  Replaceable Unit Missing  Replaceable Unit Type Mismatch  Signal Quality Evaluation Failure  Equipment  Transceiver Failure  Transmitter Failure  Equipment  Transceiver Failure  Equipment  Transceiver Failure  Equipment  Transmitter Failure  Equipment  Equip		
Battery Charging Failure Data Set Problem Disk Failure Equipment Equipment Equipment Identifier Duplication External IF Device Problem Frequency Hopping Failure Line Card Problem Loss Of Redundancy Loss Of Synchronization Equipment Equipment NE Identifier Duplication Equipment Power Problem Equipment Power Supply Failure Equipment Protection Path Failure Equipment Protection Mechanism Failure Equipment Replaceable Unit Missing Equipment Equip		
Data Set Problem       Equipment         Disk Failure       Equipment         Equipment Identifier Duplication       Equipment         External IF Device Problem       Equipment         Frequency Hopping Failure       Equipment         IO Device Error       Equipment         Line Card Problem       Equipment         Loss Of Redundancy       Equipment         Loss Of Synchronization       Equipment         Multiplexer Problem       Equipment         NE Identifier Duplication       Equipment         Power Problem       Equipment         Power Supply Failure       Equipment         Processor Problem       Equipment         Protection Path Failure       Equipment         Protection Path Failure       Equipment         Protection Mechanism Failure       Equipment         Real Time Clock Failure       Equipment         Receiver Failure       Equipment         Replaceable Unit Missing       Equipment         Replaceable Unit Type Mismatch       Equipment         Signal Quality Evaluation Failure       Equipment         Terminal Problem       Equipment         Transmitter Failure       Equipment         Transmitter Failure       Equipment		
Disk Failure Equipment Equipment Identifier Duplication Equipment External IF Device Problem Equipment Frequency Hopping Failure Equipment IO Device Error Equipment Line Card Problem Equipment Loss Of Redundancy Equipment Loss Of Synchronization Equipment Multiplexer Problem Equipment NE Identifier Duplication Equipment Power Problem Equipment Power Supply Failure Equipment Processor Problem Equipment Protection Path Failure Equipment Protection Mechanism Failure Equipment Real Time Clock Failure Equipment Receiver Failure Equipment Replaceable Unit Missing Equipment Synchronization Source Mismatch Equipment Terminal Problem Equipment Transceiver Failure Equipment Transceiver Failure Equipment Transceiver Failure Equipment Transmitter Failure Equipment Air Compressor Failure Environmental Air Conditioning Failure Environmental Battery Discharging Environmental		
Equipment Identifier Duplication External IF Device Problem Frequency Hopping Failure IO Device Error Line Card Problem Loss Of Redundancy Loss Of Synchronization Multiplexer Problem Requipment NE Identifier Duplication Power Problem Power Supply Failure Protection Path Failure Protection Mechanism Failure Real Time Clock Failure Replaceable Unit Type Mismatch Signal Quality Evaluation Faulpment Transmitter Failure Trunk Card Problem Replaceable Unit Problem Tequipment Transmitter Failure Replaceable Unit Problem From Equipment Replaceable Unit Problem From Equipment Requipment		
External IF Device Problem Frequency Hopping Failure IO Device Error Line Card Problem Loss Of Redundancy Loss Of Synchronization Multiplexer Problem NE Identifier Duplication Power Problem Power Supply Failure Protection Path Failure Protection Mechanism Failure Protection Mechanism Failure Real Time Clock Failure Replaceable Unit Type Mismatch Signal Quality Evaluation Failure Synchronization Source Mismatch Transmitter Failure Trunk Card Problem Equipment Equ		
Frequency Hopping Failure  IO Device Error  Line Card Problem  Loss Of Redundancy  Loss Of Synchronization  Multiplexer Problem  NE Identifier Duplication  Power Problem  Power Supply Failure  Processor Problem  Protection Path Failure  Protection Mechanism Failure  Real Time Clock Failure  Replaceable Unit Type Mismatch  Signal Quality Evaluation Failure  Equipment  From Equipment	Equipment Identifier Duplication	
IO Device Error Equipment Line Card Problem Equipment Loss Of Redundancy Equipment Multiplexer Problem Equipment NE Identifier Duplication Equipment Power Problem Equipment Power Supply Failure Equipment Processor Problem Equipment Protection Path Failure Equipment Protection Mechanism Failure Equipment Real Time Clock Failure Equipment Replaceable Unit Missing Equipment Replaceable Unit Type Mismatch Equipment Signal Quality Evaluation Failure Equipment Transceiver Failure Equipment Transceiver Failure Equipment Transmitter Failure Equipment Air Compressor Failure Equipment Air Compressor Failure Environmental Air Dryer Failure Environmental Battery Discharging Environmental	External IF Device Problem	
Line Card Problem  Loss Of Redundancy  Loss Of Synchronization  Multiplexer Problem  NE Identifier Duplication  Power Problem  Power Supply Failure  Processor Problem  Protection Path Failure  Protection Mechanism Failure  Real Time Clock Failure  Replaceable Unit Missing  Replaceable Unit Type Mismatch  Signal Quality Evaluation Failure  Synchronization Source Mismatch  Terminal Problem  Transceiver Failure  Transmitter Failure  Transmitter Failure  Replaceable Unit Problem  Transmitter Failure  Replaceable Unit Problem  Air Compressor Failure  Equipment  Equipment	Frequency Hopping Failure	
Loss Of Redundancy Loss Of Synchronization  Multiplexer Problem  NE Identifier Duplication Power Problem Power Supply Failure Processor Problem Protection Path Failure Protection Mechanism Failure Real Time Clock Failure Replaceable Unit Type Mismatch Signal Quality Evaluation Failure Synchronization Source Mismatch Terminal Problem Transceiver Failure Transmitter Failure Trunk Card Problem Replaceable Unit Problem Replaceable Unit Problem Replaceable Unit Problem Requipment Requ		
Loss Of Synchronization Equipment Multiplexer Problem Equipment NE Identifier Duplication Equipment Power Problem Equipment Power Supply Failure Equipment Processor Problem Equipment Protection Path Failure Equipment Protecting Resource Failure Equipment Protection Mechanism Failure Equipment Real Time Clock Failure Equipment Receiver Failure Equipment Replaceable Unit Missing Equipment Replaceable Unit Type Mismatch Equipment Signal Quality Evaluation Failure Equipment Synchronization Source Mismatch Equipment Terminal Problem Equipment Timing Problem Equipment Transceiver Failure Equipment Transmitter Failure Equipment Transmitter Failure Equipment Air Compressor Failure Environmental Air Conditioning Failure Environmental Battery Discharging Environmental		
Multiplexer Problem  NE Identifier Duplication  Power Problem  Power Supply Failure  Processor Problem  Protection Path Failure  Protection Mechanism Failure  Real Time Clock Failure  Replaceable Unit Missing  Replaceable Unit Type Mismatch  Signal Quality Evaluation Failure  Equipment  Equipment  Equipment  Requipment  Replaceable Unit Missing  Replaceable Unit Type Mismatch  Signal Quality Evaluation Failure  Equipment  Terminal Problem  Transceiver Failure  Transmitter Failure  Trunk Card Problem  Replaceable Unit Problem  Air Compressor Failure  Environmental  Air Dryer Failure  Environmental  Environmental  Environmental  Environmental  Environmental  Environmental	•	
NE Identifier Duplication Equipment Power Problem Equipment Power Supply Failure Equipment Processor Problem Equipment Protection Path Failure Equipment Protecting Resource Failure Equipment Protection Mechanism Failure Equipment Real Time Clock Failure Equipment Receiver Failure Equipment Replaceable Unit Missing Equipment Replaceable Unit Type Mismatch Equipment Signal Quality Evaluation Failure Equipment Synchronization Source Mismatch Equipment Terminal Problem Equipment Transceiver Failure Equipment Transmitter Failure Equipment Trunk Card Problem Equipment Replaceable Unit Problem Equipment Air Compressor Failure Environmental Air Conditioning Failure Environmental Battery Discharging Environmental		
Power Problem Equipment Power Supply Failure Equipment Processor Problem Equipment Protection Path Failure Equipment Protecting Resource Failure Equipment Protection Mechanism Failure Equipment Real Time Clock Failure Equipment Receiver Failure Equipment Replaceable Unit Missing Equipment Replaceable Unit Type Mismatch Equipment Signal Quality Evaluation Failure Equipment Synchronization Source Mismatch Equipment Terminal Problem Equipment Transceiver Failure Equipment Transmitter Failure Equipment Trunk Card Problem Equipment Replaceable Unit Problem Equipment Air Compressor Failure Environmental Air Conditioning Failure Environmental Battery Discharging Environmental		
Power Supply Failure Equipment Processor Problem Equipment Protection Path Failure Equipment Protecting Resource Failure Equipment Protection Mechanism Failure Equipment Real Time Clock Failure Equipment Receiver Failure Equipment Replaceable Unit Missing Equipment Replaceable Unit Type Mismatch Equipment Signal Quality Evaluation Failure Equipment Synchronization Source Mismatch Equipment Terminal Problem Equipment Transceiver Failure Equipment Transmitter Failure Equipment Trunk Card Problem Equipment Replaceable Unit Problem Equipment Air Compressor Failure Environmental Air Conditioning Failure Environmental Battery Discharging Environmental		
Processor Problem Equipment Protection Path Failure Equipment Protecting Resource Failure Equipment Protection Mechanism Failure Equipment Real Time Clock Failure Equipment Receiver Failure Equipment Replaceable Unit Missing Equipment Replaceable Unit Type Mismatch Equipment Signal Quality Evaluation Failure Equipment Synchronization Source Mismatch Equipment Terminal Problem Equipment Timing Problem Equipment Transceiver Failure Equipment Transmitter Failure Equipment Trunk Card Problem Equipment Replaceable Unit Problem Equipment Air Compressor Failure Environmental Air Conditioning Failure Environmental Battery Discharging Environmental		
Protection Path Failure Equipment Protecting Resource Failure Equipment Protection Mechanism Failure Equipment Real Time Clock Failure Equipment Receiver Failure Equipment Replaceable Unit Missing Equipment Replaceable Unit Type Mismatch Equipment Signal Quality Evaluation Failure Equipment Synchronization Source Mismatch Equipment Terminal Problem Equipment Timing Problem Equipment Transceiver Failure Equipment Transmitter Failure Equipment Trunk Card Problem Equipment Replaceable Unit Problem Equipment Air Compressor Failure Environmental Air Conditioning Failure Environmental Battery Discharging Environmental		
Protecting Resource Failure Equipment Protection Mechanism Failure Equipment Real Time Clock Failure Equipment Receiver Failure Equipment Replaceable Unit Missing Equipment Replaceable Unit Type Mismatch Equipment Signal Quality Evaluation Failure Equipment Synchronization Source Mismatch Equipment Terminal Problem Equipment Transceiver Failure Equipment Transmitter Failure Equipment Trunk Card Problem Equipment Replaceable Unit Problem Equipment Air Compressor Failure Environmental Air Conditioning Failure Environmental Battery Discharging Environmental		
Protection Mechanism Failure		
Real Time Clock Failure Equipment Receiver Failure Equipment Replaceable Unit Missing Equipment Replaceable Unit Type Mismatch Equipment Signal Quality Evaluation Failure Equipment Synchronization Source Mismatch Equipment Terminal Problem Equipment Timing Problem Equipment Transceiver Failure Equipment Transmitter Failure Equipment Trunk Card Problem Equipment Replaceable Unit Problem Equipment Air Compressor Failure Environmental Air Conditioning Failure Environmental Battery Discharging Environmental		
Receiver Failure Equipment Replaceable Unit Missing Equipment Replaceable Unit Type Mismatch Equipment Signal Quality Evaluation Failure Equipment Synchronization Source Mismatch Equipment Terminal Problem Equipment Timing Problem Equipment Transceiver Failure Equipment Transmitter Failure Equipment Trunk Card Problem Equipment Replaceable Unit Problem Equipment Air Compressor Failure Environmental Air Conditioning Failure Environmental Battery Discharging Environmental		
Replaceable Unit Missing Equipment Replaceable Unit Type Mismatch Equipment Signal Quality Evaluation Failure Equipment Synchronization Source Mismatch Equipment Terminal Problem Equipment Timing Problem Equipment Transceiver Failure Equipment Transmitter Failure Equipment Trunk Card Problem Equipment Replaceable Unit Problem Equipment Air Compressor Failure Environmental Air Conditioning Failure Environmental Battery Discharging Environmental		
Replaceable Unit Type Mismatch Signal Quality Evaluation Failure Synchronization Source Mismatch Terminal Problem Timing Problem Transceiver Failure Transmitter Failure Trunk Card Problem Equipment Trunk Card Problem Equipment Trunk Card Problem Equipment Trunk Card Problem Equipment Air Compressor Failure Air Conditioning Failure Environmental Air Dryer Failure Environmental Battery Discharging Equipment Environmental		
Signal Quality Evaluation Failure Equipment Synchronization Source Mismatch Equipment Terminal Problem Equipment Timing Problem Equipment Transceiver Failure Equipment Transmitter Failure Equipment Trunk Card Problem Equipment Replaceable Unit Problem Equipment Air Compressor Failure Environmental Air Conditioning Failure Environmental Air Dryer Failure Environmental Battery Discharging Environmental	Replaceable Unit Type Mismatch	
Synchronization Source Mismatch Equipment Terminal Problem Equipment Timing Problem Equipment Transceiver Failure Equipment Transmitter Failure Equipment Trunk Card Problem Equipment Replaceable Unit Problem Equipment Air Compressor Failure Environmental Air Conditioning Failure Environmental Air Dryer Failure Environmental Battery Discharging Environmental	Signal Quality Evaluation Failure	
Terminal Problem Equipment Timing Problem Equipment Transceiver Failure Equipment Transmitter Failure Equipment Trunk Card Problem Equipment Replaceable Unit Problem Equipment Air Compressor Failure Environmental Air Conditioning Failure Environmental Air Dryer Failure Environmental Battery Discharging Environmental		
Timing Problem Equipment Transceiver Failure Equipment Transmitter Failure Equipment Trunk Card Problem Equipment Replaceable Unit Problem Equipment Air Compressor Failure Environmental Air Conditioning Failure Environmental Air Dryer Failure Environmental Battery Discharging Environmental	-	
Transceiver Failure Equipment Transmitter Failure Equipment Trunk Card Problem Equipment Replaceable Unit Problem Equipment Air Compressor Failure Environmental Air Conditioning Failure Environmental Air Dryer Failure Environmental Battery Discharging Environmental		
Transmitter Failure Equipment Trunk Card Problem Equipment Replaceable Unit Problem Equipment Air Compressor Failure Environmental Air Conditioning Failure Environmental Air Dryer Failure Environmental Battery Discharging Environmental		
Trunk Card Problem Equipment Replaceable Unit Problem Equipment Air Compressor Failure Environmental Air Conditioning Failure Environmental Air Dryer Failure Environmental Battery Discharging Environmental	Transmitter Failure	
Air Compressor Failure Environmental Air Conditioning Failure Environmental Air Dryer Failure Environmental Battery Discharging Environmental	Trunk Card Problem	
Air Compressor Failure Environmental Air Conditioning Failure Environmental Air Dryer Failure Environmental Battery Discharging Environmental	Replaceable Unit Problem	
Air Conditioning Failure Environmental Air Dryer Failure Environmental Battery Discharging Environmental	Air Compressor Failure	
Air Dryer Failure Environmental Battery Discharging Environmental	Air Conditioning Failure	
Battery Discharging Environmental	Air Dryer Failure	Environmental
Battery Failure Environmental		
	Battery Failure	Environmental

M.3100 Probable cause	Event type
Commercial Power Failure	Environmental
Cooling Fan Failure	Environmental
Cooling System Failure	Environmental
Engine Failure	Environmental
Fire Detector Failure	Environmental
Fuse Failure	Environmental
Generator Failure	Environmental
Low Battery Threshold	Environmental
Pump Failure	Environmental
Rectifier Failure	Environmental
Rectifier High Voltage	Environmental
Rectifier Low F Voltage	Environmental
Ventilation System Failure	Environmental
Enclosure Door Open	Environmental
Explosive Gas	Environmental
External Equipment Failure	Environmental
External Point Failure	Environmental
Fire	Environmental
Flood	Environmental
High Humidity	Environmental
High Temperature	Environmental
High Wind	Environmental
Ice Build Up	Environmental
Intrusion Detection	Environmental
Low Fuel	Environmental
Low Humidity	Environmental
Low Cable Pressure	Environmental
Low Temperature	Environmental
Low Water	Environmental
Smoke	Environmental
Toxic Gas	Environmental
Application Subsystem Failure	Processing Error
Configuration Or Customisation Error	
Database Inconsistency	Processing Error
File Error	Processing Error
Storage Capacity Problem	Processing Error
Memory Mismatch	Processing Error
Corrupt Data	Processing Error
Loss of Real Time	Processing Error
Out Of CPU Cycles	Processing Error
Out Of Memory	Processing Error
Reinitialized	Processing Error
Software Environment Problem	Processing Error
Software Error	Processing Error
Software Download Failure	Processing Error
Timeout Expired	Processing Error
Underlaying Resources Unavailable	Processing Error
Version Mismatch	Processing Error
Bandwidth Reduced	Quality of service
Congestion	Quality of service
Excessive Error Rate	Quality of service
Excessive Response Time	Quality of service
Excessive Retransmission Rate	Quality of service
Reduced Logging Capability	Quality of service
System Resources Overload	Quality of service

Table B.2: Probable Causes from ITU-T Recommendation X.721 [3], X.733 [2], X.736 [15]

X.721/X.733/X.736 Probable Cause	Event type
Adapter Error	Equipment
Application Subsystem Failure	Processing error
Authentication Failure	Security Service or Mechanism Violation
Bandwidth Reduction	Quality of service
Breach of Confidentiality	Security Service or Mechanism Violation
Cable Tamper	Physical Violation
Call Establishment Error	Communications
Communication Protocol Error	Communications
Communication Subsystem Failure	Communications
Configuration or Customizing Error	Processing error
Congestion	Quality of service
Corrupt Data	Processing error
CPU Cycles Limit Exceeded	Processing error
Data Set or Modem Error	Equipment
Degraded Signal	Communications
Delayed Information	Time Domain Violation
Denial of Service	Operational Violation
DTE-DCE Interface Error	Communications
Duplicate Information	Integrity Violation
Enclosure Door Open	Environmental
Equipment Malfunction	Equipment
Excessive Vibration	Environmental
File Error	Processing error
Fire Detected	Environmental
Flood Detected	Environmental
Framing Error	Communications
Heating or Ventilation or Cooling System Problem	
Humidity Unacceptable	Environmental
Information Missing	Integrity Violation
Information Modification detected	Integrity Violation
Information out of Sequence	Integrity Violation
Input/Output Device Error	Equipment
Input Device Error Intrusion Detection	Equipment Physical Violation
Key Expired	Time Domain Violation
LAN Error	Communications
Leak Detection	Environmental
Local Node Transmission Error	Communications
Loss of Frame	Communications
Loss of Signal	Communications
Material Supply Exhausted	Environmental
Multiplexer Problem	Equipment
Non-Repudiation Failure	Security Service or Mechanism Violation
Out of Hours Activity	Time Domain Violation
Out of Memory	Processing error
Out of Service	Operational Violation
Output Device Error	Equipment
Performance Degraded	Quality of service
Power Problem	Equipment
Pressure Unacceptable	Environmental
Procedural Error	Operational Violation
Processor Problem	Equipment
Pump Failure	Environmental
Queue Size Exceeded	Quality of service
Receive Failure	Equipment
Receiver Failure	Equipment
Remote Node Transmission Error	Communications
Resource at or Nearing Capacity	Quality of service
Response Time Excessive	Quality of service
Re-transmission Rate Excessive	Quality of service
Software Error	Processing error
Software Program Abnormally Terminated	Processing error
Software Program Error	Processing error
Storage Capacity Problem	Processing error
	<del></del>

X.721/X.733/X.736 Probable Cause	Event type
Temperature Unacceptable	Environmental
Threshold Crossed	Quality of service
Timing Problem	Equipment
Toxic Leak Detected	Environmental
Transmit Failure	Equipment
Transmitter Failure	Equipment
Unauthorised Access Attempt	Security Service or Mechanism Violation
Underlying Resource Unavailable	Processing error
Unexpected Information	Integrity Violation
Unspecified Reason	Operational Violation
Unspecified Reason	Physical Violation
Unspecified Reason	Security Service or Mechanism Violation
Version Mismatch	Processing error

Table B.3: Probable Causes for Wireless Systems from ETSI TS 101 251 V6.3.0 (1999-07) [18]

Wireless Systems	Event Type
A-bis to BTS interface failure	Event Type
A-bis to BTS interface failure  A-bis to TRX interface failure	Equipment Equipment
Antenna problem	
Battery breakdown	Equipment Equipment
Battery charging fault	
Clock synchronization problem	Equipment
	Equipment
Combiner problem	Equipment
Disk problem	Equipment
Equipment failure	Equipment
Excessive receiver temperature	Equipment
Excessive transmitter output power	Equipment
Excessive transmitter temperature	Equipment
Frequency hopping degraded	Equipment
Frequency hopping failure	Equipment
Frequency redefinition failed	Equipment
Line interface failure	Equipment
Link failure	Equipment
Loss of synchronization	Equipment
Lost redundancy	Equipment
Mains breakdown with battery back-up	Equipment
Mains breakdown without battery back-up	
Power supply failure	Equipment
Receiver antenna fault	Equipment
Receiver Failure	Equipment
Receiver multicoupler failure	Equipment
Reduced transmitter output power	Equipment
Signal quality evaluation fault	Equipment
Timeslot hardware failure	Equipment
Transceiver problem	Equipment
Transcoder problem	Equipment
Transcoder or rate adapter problem	Equipment
Transmitter antenna failure	Equipment
Transmitter antenna not adjusted	Equipment
Transmitter failure	Equipment
Transmitter low voltage or current	Equipment
Transmitter off frequency	Equipment
Database inconsistency	Processing error
File system call unsuccessful	Processing error
Input parameter out of range	Processing error
Invalid parameter	Processing error
Invalid pointer	Processing error
Message not expected	Processing error
Message not initialized	Processing error
Message out of sequence	Processing error
System call unsuccessful	Processing error
Timeout expired	Processing error
Variable out of range	Processing error
Watch dog timer expired	Processing error
Cooling system failure	
	Environmental Environmental
External equipment failure	
External power supply failure	Environmental
External transmission device failure	Environmental
Fan failure	Environmental
High humidity	Environmental
High temperature	Environmental
Intrusion detected	Environmental
Low humidity	Environmental
Low temperature	Environmental
Smoke detected	Environmental
Excessive Error Rate	Quality of service
Reduced alarm reporting	Quality of service
Reduced event reporting	Quality of service
Reduced logging capability	Quality of service
System resources overload	Quality of service
<del>-</del>	

Wireless Systems	Event Type
Broadcast channel failure	Communications
Connection establishment error	Communications
Invalid message received	Communications
Invalid MSU received	Communications
LAPD link protocol failure	Communications
Local alarm indication	Communications
Remote alarm indication	Communications
Routing failure	Communications
SS7 protocol failure	Communications
Transmission error	Communications

Table B.4 identifies probable causes that are defined by more than one standard. This is for information only.

**Table B.4: Duplicated Probable Causes** 

Duplicated Probable Cause	32.111-2	X.721 X.733	X.736	M.3100	Event Type
Broadcast Channel Failure	Х			Х	Communications
Call Establishment Error (X.721/X.733)		Х		Х	Communications
Call Setup Failure (M.3100)		,		, ,	
Connection Establishment Error	Х			Х	Communications
Degraded Signal		Х		X	Communications
Framing Error		X		X	Communications
	Х	^		X	
Invalid Message Received		V		X	Communications
Local Node Transmission Error		X			Communications
Loss of Frame		X		X	Communications
Loss of Signal		Х		Х	Communications
Remote Node Transmission Error		X		X	Communications
Routing Failure	X			Х	Communications
Antenna Failure (M.3100)	X			Х	Equipment
Antenna Problem (32.111-2)					
Battery Charging Failure (M.3100)	Х			Χ	Equipment
Battery Charging Fault (32.111-2)					
Disk Failure (M.3100)	Х			Х	Equipment
Disk Problem (32.111-2)					
Equipment Failure (32.111-2)	Х	Х			Equipment
Equipment Malfunction (X.721/X.733)					_ 4
Frequency Hopping Failure	Х			Х	Equipment
IO Device Error (M.3100)	<del>                                     </del>	Х		X	Equipment
Input/Output Device Error (X.721/X.733)		^		^	Ечиричен
Loss Of Redundancy (M.3100)	Х			Х	Equipment
Lost Redundancy (32.111-2)	^			^	Equipment
	X			V	Fauinment
Loss Of Synchronization				X	Equipment
Multiplexer Problem	-	X		X	Equipment
Power Problem		Х		Х	Equipment
Power Supply Failure	X			X	Equipment
Processor Problem		X		Х	Equipment
Receiver Failure	X	Х		Χ	Equipment
Signal Quality Evaluation Failure (M.3100)	Х			Х	Equipment
Signal Quality Evaluation Fault (32.111-2)					
Timing Problem		X		Х	Equipment
Transceiver Failure (M.3100)	Х			Х	Equipment
Transceiver Problem (32.111-2)					
Transmitter Failure	Х	Х		Х	Equipment
Cooling System Failure	Х			Х	Environmental
External Equipment Failure	Х			Х	Environmental
Enclosure Door Open		Х		X	Environmental
Fan Failure (32.111-2)	Х			X	Environmental
Cooling Fan Failure (M.3100)	^			^	Livilorinental
Fire Detected (X.721/X.733)	+	Х		Х	Environmental
		^		^	Environmental
Fire (M.3100) Flood Detected (X.721/X.733)		X		Х	Environmental
		^		^	Environmental
Flood (M.3100)					<u> </u>
High Humidity	X			X	Environmental
High Temperature	X			Х	Environmental
Intrusion Detected (32.111-2)	X		X	X	Environmental (32.111-2);
Intrusion Detection (X.736/M.3100)					Physical Violation
					(X.736/M.3100)
Low Humidity	X			Х	Environmental
Low Temperature	Х			Χ	Environmental
Pump Failure		Х		Х	Environmental
Smoke Detected (32.111-2)	Х			Х	Environmental
Smoke (M.3100)	1				
Application Subsystem Failure		Х		Х	Processing Error
Bandwidth Reduced	1	X		X	Quality of Service
Bandwidth Reduction (X.721/X.733)	1				
Configuration or Customization Error (M.3100)		Х		Х	Processing Error
Configuration or Customizing Error	1	_ ^		^	Trocessing Life
(X.721/X.733)	1				
	X			X	Processing Error
Database Inconsistency File Error		V			Processing Error
IFIIE ETIUI		Χ		X	Processing Error

Duplicated Probable Cause	32.111-2	X.721 X.733	X.736	M.3100	Event Type
Storage Capacity Problem		X		Χ	Processing Error
Excessive Bit Error Rate (M.3100)	Χ			Χ	Communications
Excessive Error Rate (32.111-2)					(M.3100)
Excessive Error Rate					Quality of Service (GSM
					12.11/M.3100)
Corrupt Data		X		Х	Processing Error
Out Of Memory		X		X	Processing Error
Software Error		X		Χ	Processing Error
Timeout Expired	X			Χ	Processing Error
Underlaying Resource Unavailable (M.3100)		X		Х	Processing Error
Underlying Resource Unavailable (X.721/X.733)					
Version Mismatch		X		X	Processing Error
Congestion		X		Χ	Quality of Service
Reduced Logging Capability	X			Χ	Quality of Service
System Resources Overload	X			Χ	Quality of Service
Excessive Response Time (M.3100)		X		Х	Quality of Service
Response Time Excessive (X.721/X.733)					
Excessive Retransmission Rate (M.3100)		X		Х	Quality of Service
Re-Transmission Rate Excessive (X.721/X,733)					
Transmission Error	Χ			Χ	Communications

# Annex C (informative): Examples of using notifyChangedAlarm

This annex describes a number of valid and invalid interactions governing the case when IRPAgent is reporting a specific fault of a particular network resource whose alarm severity level changes from, e.g. "Critical" to "Minor" and then to "Cleared".

In the following examples:

```
ni is notificationId,
```

moc is managedObjectClass,

moi is managedObjectInstance,

et is eventType,

pc is probableCause,

sp is specificProblem,

ps is perceived Severity and

ai is alarmId.

#### EXAMPLE 1: Valid sequence of a hypothetical case:

(1) NotifyNewAlarm

```
(ni=1, ai=X, moc=A, moi=B, et=C, pc=D, sp=E, ps=Critical)
```

(2) NotifyChangedAlarm

```
(ni=2, ai=X, moc=A, moi=B, et=C, pc=D, sp=E, ps=Minor)
```

(3) NotifyClearedAlarm

```
(ni=3, ai=X, moc=A, moi=B, et=C, pc=D, sp=E, ps=Cleared)
```

EXAMPLE 2: Valid sequence of a hypothetical case (assuming that the alarm with "ai=X" is acknowledged after either (1) or (2), but before (3)):

(1) NotifyNewAlarm

```
(ni=1, ai=X, moc=A, moi=B, et=C, pc=D, sp=E, ps=Critical)
```

(2) NotifyClearedAlarm

```
(ni=2, ai=X, moc=A, moi=B, et=C, pc=D, sp=E, ps=Cleared)
```

(3) NotifyNewAlarm

```
(ni=3, ai=Y, moc=A, moi=B, et=C, pc=D, sp=E, ps=Minor)
```

(4) NotifyClearedAlarm

```
(ni=4, ai=Y, moc=A, moi=B, et=C, pc=D, sp=E, ps=Cleared)
```

#### EXAMPLE 3: Invalid sequence of a hypothetical case:

(1) NotifyNewAlarm

```
(ni=1, ai=X, moc=A, moi=B, et=C, pc=D, sp=E, ps=Critical)
```

(2) NotifyChangedAlarm

(3) NotifyClearedAlarm

Interaction (2) is illegal since it uses a different ai for the same alarm. It should use ai=X as in interaction (1).

EXAMPLE 4: Invalid sequence of a hypothetical case:

(1) NotifyNewAlarm

```
(ni=1, ai=X, moc=A, moi=B, et=C, pc=D, sp=E, ps=Critical)
```

(2) NotifyNewAlarm

```
(ni=2, ai=X, moc=A, moi=B, et=C, pc=D, sp=E, ps=Minor)
```

Interaction (2) is illegal since it invokes notifyNewAlarm using same ai value. It should use notifyChangedAlarm with the same ai value.

# Annex D (informative): Examples of using correlatedNotification

This annex describes a number of examples of when the IRPAgent is indicating that several alarms are correlated.

EXAMPLE 1: Alarms X and Y are correlated, but the root cause is unknown.

Information of AlarmInformation X has been captured in a notification whose identifier is "x".

source="ABC"

notificationIdSet carries the identifier "y"

X.rootCauseIndicator="No"

Information of AlarmInformation Y has been captured in a notification whose identifier is "y".

Optionally, AlarmInformation Y may hold a relation to a correlatedNotification instance which has the following attribute values

source="DEF"

notificationIdSet carries the identifier "x"

Y.rootCauseIndicator="No"

EXAMPLE 2: Alarms X and Y are correlated, where Alarm X is the root cause of Alarm Y.

Information of AlarmInformation X has been captured in a notification whose identifier is "x".

AlarmInformation X holds a relation to a correlatedNotification instance which has the following attribute values

source="ABC"

notificationIdSet carries the identifier "y"

X.rootCauseIndicator="Yes"

Information of AlarmInformation Y has been captured in a notification whose identifier is "y".

Optionally, AlarmInformation Y may hold a relation to a correlatedNotification instance which has the following attribute values

source="DEF"

notificationIdSet carries the identifier "x"

Y.rootCauseIndicator="No"

# Annex E (informative):

## AcknowledgeAlarms operation scenario

The acknowledgeAlarms operation may optionally include perceivedSeverity as input parameter.

The reason for using perceivedSeverity in the acknowledgeAlarms operation is to avoid an undesirable consequence. An example sequence of events is:

- 1) IRPAgent AlarmList has alarmId=6 with perceivedSeverity=minor
- 2) IRPManager issues getAlarmList
- 3) IRPAgent updates alarmId=6 with perceivedSeverity=critical
- 4) In case IRPAgent have not issued the notifyChangedAlarm in time or in the case IRPManager ignores the notifyChangedAlarm received, for examples...
- 5) IRPManager issues acknowledgeAlarms of alarmId=6 with perceivedSeverity=minor
- 6) IRPAgent rejects acknowledgement, with reason WrongPerceivedSeverity

If the optional perceivedSeverity input parameter was not used in step 5, in step 6 the IRPAgent would have accepted the acknowledgement, with the undesirable consequences:

- IRPManager wrongly concludes that it had acknowledged alarm=6 with perceivedSeverity=minor.
- IRPAgent wrongly concludes that alarmId=6 with perceivedSeverity=critical had been acknowledged.
- Other IRPManagers will see alarmId=6 with perceivedSeverity=critical being acknowledged (and possibly taken care of) by an IRPManager.

# Annex F (informative): Change history

	Change history									
Date	TSG#	TSG Doc.	CR	Rev	Subject/Comment	Old	New			
Sep 2006	SA_33	SP-060527	0057		Add missing Notification Table in Alarm IRP IS	6.8.0	6.9.0			
Dec 2006	SA_34	SP-060722	0058		Add filter complexity limitation parameter	6.9.0	7.0.0			
Mar 2007	SA_35	SP-070046	0059		Correct the references of IRPAgent and IRPManager	7.0.0	7.1.0			
Mar 2007					Deleted reference to CMIP SS, discontinued from R7 onwards	7.0.0	7.1.0			
Dec 2008	SA_42	SP-080846	0060		Spelling and naming corrections	7.1.0	8.0.0			
Mar 2009	SA_43	SP-090207	0061		Include reference to SOAP Solution Set specification	8.0.0	8.1.0			
Dec 2009	SA_46				Upgrade to Release 9	8.1.0	9.0.0			
Mar 2010	SA_47	SP-100035	0062		Correct the description of the alarm list rebuilt handling capabilities. Align spec to follow recommendations of latest Repertoire and Templates.	9.0.0	9.1.0			
Dec 2010	SA_50	SP-100833	0063	2	Add alarmChangedTime to the output parameters of getAlarmList operation.	9.1.0	10.0.0			
Mar 2011	SA 51	SP-110095	0064		Correct the qualifier of clearUserId in AlarmInformation	10.0.0	10.1.0			
May 2011	SA 52	SP-110285	0065	1	Improvements to description of examples	10.1.0	10.2.0			
May 2011	SA 52	SP-110289	0066	1	Add indication for root cause of alarm	10.1.0	10.2.0			
May 2011		SP-110289	0067	1	Add notification for change of alarm correlation data	10.1.0	10.2.0			
Sep 2011	SA_53	SP-110534	0068		Clarify usage of correlated notification	10.2.0	10.3.0			
Sep 2011	SA_53	SP-110534	0069		Add absent rootCauseIndicators	10.2.0	10.3.0			
Dec 2011	SA_54	SP-110707	0070	1	Add acknowledgeAlarms operation scenario	10.3.0	11.0.0			
Dec 2012	SA_58	SP-120783	0072	-	CR 32.111-2 R11 Align usage of SupportIOC with repertoire and TS 32.152	11.0.0	11.1.0			
2014-10	-	-	-	-	Update to Rel-12 version (MCC)	11.1.0	12.0.0			
2014-12	SA_66	SP-140801	0073	1	Alarm quality improvements, notification support for changed alarm attributes	12.0.0	12.1.0			
2015-03	SA_67	SP-150060	0078	1	Replacement of obsolete term "N interface" and apply alarm probable causes also to EPS"	12.1.0	12.2.0			
			0079	-	Remove obsolete class diagram					
2016-01					Update to Rel-13(MCC)	12.2.0	13.0.0			

	Change history								
Date	Meeting	TDoc	CR	Rev	Cat	Subject/Comment	New		
							version		
2017-03	SA#75					Promotion to Release 14 without technical change	14.0.0		
2018-06	-	-	-	-	-	Update to Rel-15 version (MCC)	15.0.0		
2019-06	SA#84	SP-190376	0081	1	Α	Corrections of the document references information	15.1.0		

# History

	Document history							
V15.0.0	July 2018	Publication						
V15.1.0	June 2019	ublication						