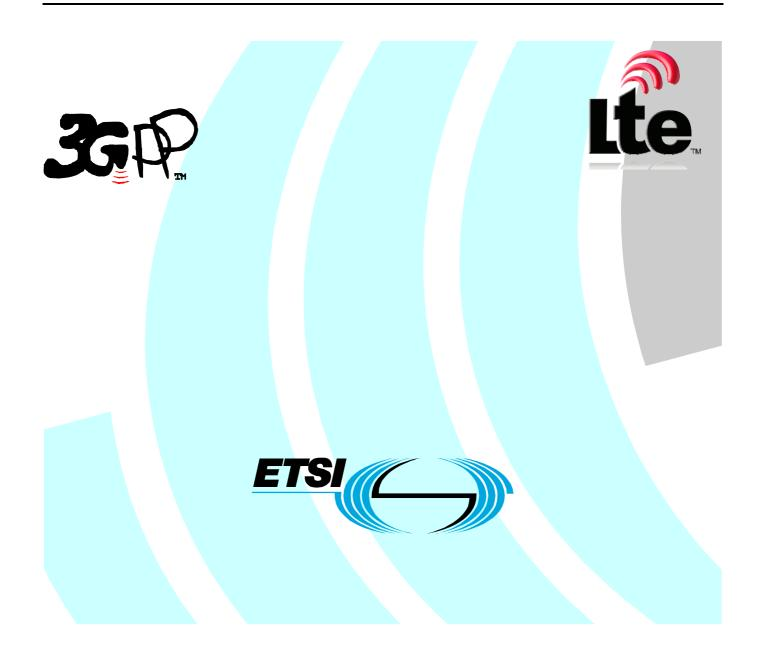
# ETSI TS 132 260 V9.5.0 (2010-10)

**Technical Specification** 

Digital cellular telecommunications system (Phase 2+); Universal Mobile Telecommunications System (UMTS); LTE:

> Telecommunication management; Charging management; IP Multimedia Subsystem (IMS) charging (3GPP TS 32.260 version 9.5.0 Release 9)



1

Reference RTS/TSGS-0532260v950

Keywords

GSM, LTE, UMTS

#### ETSI

#### 650 Route des Lucioles F-06921 Sophia Antipolis Cedex - FRANCE

Tel.: +33 4 92 94 42 00 Fax: +33 4 93 65 47 16

Siret N° 348 623 562 00017 - NAF 742 C Association à but non lucratif enregistrée à la Sous-Préfecture de Grasse (06) N° 7803/88

#### Important notice

Individual copies of the present document can be downloaded from: http://www.etsi.org

The present document may be made available in more than one electronic version or in print. In any case of existing or perceived difference in contents between such versions, the reference version is the Portable Document Format (PDF). In case of dispute, the reference shall be the printing on ETSI printers of the PDF version kept on a specific network drive within ETSI Secretariat.

Users of the present document should be aware that the document may be subject to revision or change of status. Information on the current status of this and other ETSI documents is available at <a href="http://portal.etsi.org/tb/status/status.asp">http://portal.etsi.org/tb/status/status.asp</a>

If you find errors in the present document, please send your comment to one of the following services: http://portal.etsi.org/chaircor/ETSI\_support.asp

#### **Copyright Notification**

No part may be reproduced except as authorized by written permission. The copyright and the foregoing restriction extend to reproduction in all media.

> © European Telecommunications Standards Institute 2010. All rights reserved.

**DECT<sup>TM</sup>**, **PLUGTESTS<sup>TM</sup>**, **UMTS<sup>TM</sup>**, **TIPHON**<sup>TM</sup>, the TIPHON logo and the ETSI logo are Trade Marks of ETSI registered for the benefit of its Members.

**3GPP**<sup>™</sup> is a Trade Mark of ETSI registered for the benefit of its Members and of the 3GPP Organizational Partners.

LTE<sup>™</sup> is a Trade Mark of ETSI currently being registered

for the benefit of its Members and of the 3GPP Organizational Partners.

GSM® and the GSM logo are Trade Marks registered and owned by the GSM Association.

# Intellectual Property Rights

IPRs essential or potentially essential to the present document may have been declared to ETSI. The information pertaining to these essential IPRs, if any, is publicly available for **ETSI members and non-members**, and can be found in ETSI SR 000 314: "Intellectual Property Rights (IPRs); Essential, or potentially Essential, IPRs notified to ETSI in respect of ETSI standards", which is available from the ETSI Secretariat. Latest updates are available on the ETSI Web server (http://webapp.etsi.org/IPR/home.asp).

Pursuant to the ETSI IPR Policy, no investigation, including IPR searches, has been carried out by ETSI. No guarantee can be given as to the existence of other IPRs not referenced in ETSI SR 000 314 (or the updates on the ETSI Web server) which are, or may be, or may become, essential to the present document.

### Foreword

This Technical Specification (TS) has been produced by ETSI 3rd Generation Partnership Project (3GPP).

The present document may refer to technical specifications or reports using their 3GPP identities, UMTS identities or GSM identities. These should be interpreted as being references to the corresponding ETSI deliverables.

The cross reference between GSM, UMTS, 3GPP and ETSI identities can be found under <u>http://webapp.etsi.org/key/queryform.asp</u>.

3

# Contents

Intelle	Intellectual Property Rights		
Forew	ord	2	
Forew	ord	6	
1	Scope	7	
2	References	7	
3	Definitions, symbols and abbreviations	9	
3.1	Definitions		
3.2	Symbols	10	
3.3	Abbreviations	10	
4	Architecture Considerations	11	
4.1	High level IP Multimedia Subsystem (IMS) architecture		
4.2	IMS offline charging architecture		
4.3	IMS online charging architecture	13	
5	Charging Principles	14	
5.1	IMS Charging Principles		
5.1.1	IMS Charging applicability		
5.1.2	IMS Charging Correlation		
5.1.2.1			
5.1.2.2	IMS Charging Identifier (ICID)	14	
5.1.2.3			
5.1.2.4	-1		
5.1.2.5			
5.1.3	SDP handling		
5.1.4 5.1.5	Trigger conditions IMS support of real-time tariff transfer		
5.2	IMS support of real-time tarm transfer		
5.2.1	Basic Principles		
5.2.2	Diameter Message Flows and Types		
5.2.2.1			
5.2.2.1			
5.2.2.1			
5.2.2.1			
5.2.2.1			
5.2.2.1			
5.2.2.1 5.2.2.1			
5.2.2.1			
5.2.2.1			
5.2.2.1			
5.2.2.1			
5.2.2.1	.12 AS Related Procedures - AS Acting as a Voice Mail Server	33	
5.2.2.1	e		
5.2.2.1			
5.2.2.1			
5.2.2.1	e		
5.2.2.1	.17 Session Establishment via IBCF to a third party AS providing tariff information in real time (RTTI)	55	
5.2.2.1			
5.2.2.2			
5.2.2.2	.1 Session Related SIP Procedures- Reception of SIP error messages	57	
5.2.2.2			
5.2.2.2	1		
5.2.2.2	.4 CDF Connection Failure	57	

5.2.2.2		
5.2.2.2	1	
5.2.2.2		
5.2.3	CDR generation	
5.2.4	GTP' record transfer flows	58
5.2.5	Bi CDR file transfer	58
5.3	IMS Online Charging Scenarios	58
5.3.1	Basic Principles	58
5.3.2	Diameter Message Flows and Types	61
5.3.2.1	Immediate Event Charging (IEC)	61
5.3.2.1		
5.3.2.1	· · · · · · · · · · · · · · · · · · ·	
5.3.2.2	Event Charging with Unit Reservation (ECUR) and Session Charging with Unit Reservation	
0.0.2.2	(SCUR)	63
5.3.2.2		
5.3.2.2	6	
5.3.2.2		
5.3.2.3	•	
5.3.2.3	·	
5.3.2.3		
5.5.2.5	.2 Indication to the OE of the reason for this service release	75
6	Definition of charging information	74
6.1	Data description for IMS offline charging	
6.1.1	Rf Message contents	
6.1.1.1	Charging Data-Request Message	
6.1.1.2		
6.1.2	GTP' message contents	
6.1.3	CDR Description on the Bi Interface	
6.1.3.1	CDR Field Types	
6.1.3.2		
6.1.3.2		
6.1.3.2		
6.1.3.3	S-CSCF CDR Content.	
6.1.3.4		
6.1.3.5		
6.1.3.6		
6.1.3.7	MGCF CDR Content	
6.1.3.8	BGCF CDR Content	
6.1.3.9	SIP AS CDR Content	
6.1.3.1		
6.1.3.1		
6.2	Data description for IMS online charging	
6.2.1	Ro message contents	
6.2.1.1		
6.2.1.2	Debit and Reserve Units Response Message	102
6.3	IMS Charging Specific Parameters	103
6.3.1	Definition of IMS charging information	103
6.3.1.1	IMS charging information assignment for Service Information	103
6.3.1.2	Definition of the IMS Information	103
6.3.2	Detailed Message Format for offline charging	
6.3.3	Detailed Message Format for online charging	
6.3.4	Formal IMS charging parameter description	
6.3.4.1	IMS charging information for CDRs	
6.3.4.2		
Annex	A (informative): Bibliography	111
Annex	<b>B (informative):</b> Message Flows for Service Termination by OCS	112
	Scenario 1 - Session Related (SCUR): Service Termination on reception of an initial SIP INVITE	110
	Request	112

Histor	<sup>-</sup> Y	.122
Anne	x C (informative): Change history	.121
B.5	Scenario 5 - Session Unrelated (IEC): Service Termination on reception of an initial SIP non- INVITE Request	.120
B.4	Scenario 4 - Session Unrelated (ECUR): Service Termination on reception of an initial SIP non- INVITE Request	.119
B.3	Scenario 3 - Session Related (SCUR): Service Termination triggered after a confirmed SIP Dialog is established.	.116
B.2	Scenario 2 - Session Related (SCUR): Service Termination triggered after an early SIP Dialog is established	.113

# Foreword

This Technical Specification has been produced by the 3<sup>rd</sup> Generation Partnership Project (3GPP).

The contents of the present document are subject to continuing work within the TSG and may change following formal TSG approval. Should the TSG modify the contents of the present document, it will be re-released by the TSG with an identifying change of release date and an increase in version number as follows:

Version x.y.z

where:

- x the first digit:
  - 1 presented to TSG for information;
  - 2 presented to TSG for approval;
  - 3 or greater indicates TSG approved document under change control.
- y the second digit is incremented for all changes of substance, i.e. technical enhancements, corrections, updates, etc.
- z the third digit is incremented when editorial only changes have been incorporated in the document.

### 1 Scope

The present document is part of a series of documents that specify charging functionality and charging management in GSM/UMTS networks. The GSM/UMTS core network charging architecture and principles are specified in document TS 32.240 [1], which provides an umbrella for other charging management documents that specify:

- the content of the CDRs per domain and subsystem (offline charging),
- the content of real-time charging events per domain / subsystem (online charging);
- the functionality of online and offline charging for those domains and subsystems;
- the interfaces that are used in the charging framework to transfer the charging information (i.e. CDRs or charging events)

The complete document structure for these TSs is defined in TS 32.240 [1].

The present document specifies the Offline and Online Charging description for the IP Multimedia Subsystem (IMS), based on the functional descriptions of the IMS in 3GPP TS 23.228 [200]. This charging description includes the offline and online charging architecture and scenarios specific to IMS, as well as the mapping of common 3GPP charging architecture specified in TS 32.240 [1] onto IMS. It further specifies the structure and content of the CDRs for offline charging, and the charging events for online charging. The present document is related to other 3GPP charging TSs as follows:

- The common 3GPP charging architecture is specified in TS 32.240 [1];
- The parameters, abstract syntax and encoding rules for these CDR types are specified in TS 32.298 [51].
- A transaction based mechanism for the transfer of CDRs within the network is specified in TS 32.295 [54].
- The file based mechanism used to transfer the CDRs from the network to the operator's billing domain (e.g. the billing system or a mediation device) is specified in TS 32.297 [52].
- The 3GPP Diameter application that is used for IMS offline and online charging is specified in TS 32.299 [50].

All terms, definitions and abbreviations used in the present document, that are common across 3GPP TSs, are defined in the 3GPP Vocabulary, TR 21.905 [100]. Those that are common across charging management in GSM/UMTS domains, services or subsystems are provided in the umbrella document TS 32.240 [1] and are copied into clause 3 of the present document for ease of reading. Finally, those items that are specific to the present document are defined exclusively in the present document.

Furthermore, requirements that govern the charging work are specified in 3GPP TS 22.115 [101].

# 2 References

The following documents contain provisions, which, through reference in this text, constitute provisions of the present document.

- References are either specific (identified by date of publication, edition number, version number, etc.) or non-specific.
- For a specific reference, subsequent revisions do not apply.
- For a non-specific reference, the latest version applies. In the case of a reference to a 3GPP document (including a GSM document), a non-specific reference implicitly refers to the latest version of that document *in the same Release as the present document*.
- [1] 3GPP TS 32.240: "Telecommunication management; Charging management; Charging architecture and principles".
- [2] 3GPP TS 32.250: "Telecommunication management; Charging management; Circuit Switched (CS) domain charging".

8

[3] - [10]	Void.
[11]	3GPP TS 32.251: "Telecommunication management; Charging management; Packet Switched (PS) domain charging".
[12] - [34]	Void.
[35]	3GPP TS 32.275: "Telecommunication management; Charging management; MultiMedia Telephony (MMTel) charging".
[36]	3GPP TS 32.280: "Telecommunication management; Charging management; Advice of Charge (AoC) service".
[37] - [49]	Void.
[50]	3GPP TS 32.299: "Telecommunication management; Charging management; Diameter charging application
[51]	3GPP TS 32.298: "Telecommunication management; Charging management; Charging Data Record (CDR) parameter description
[52]	3GPP TS 32.297: "Telecommunication management; Charging management; Charging Data Records (CDR) file format and transfer
[53]	Void.
[54]	3GPP TS 32.295: "Telecommunication management; Charging management; Charging Data Record (CDR) transfer".
[55]- [99]	Void.
[100]	3GPP TR 21.905: "Vocabulary for 3GPP Specifications".
[101]	3GPP TS 22.115: "Service aspects; Charging and billing".
[102]	Void.
[103]	3GPP TS 23.002: "Network Architecture".
[104]- [199]	Void.
[200]	3GPP TS 22.228: "IMS Stage 1".
[201]	3GPP TS 23.228: "Functional stage 2 description of IMS".
[202]	3GPP TS 24.228: "Signalling flows for the IP multimedia call control based on SIP and SDP, Stage 3"
[203]	3GPP TS 23.218: "IP Multimedia (IM) session handling; IM call model; Stage 2".
[204]	3GPP TS 24.229: "Internet Protocol (IP) multimedia call control protocol based on Session Initiation Protocol (SIP) and Session Description Protocol (SDP); Stage 3".
[205]	3GPP TS 29.229: "Cx and Dx Interfaces based on the Diameter protocol; Protocol Details".
[206]	3GPP TS 29.658: "SIP Transfer of IP Multimedia Service Tariff Information".
[207]	3GPP TS 33.203 "3G security; Access security for IP-based services"
[208]	3GPP TS 33.210 "3G security; Network Domain Security (NDS); IP network layer security"
[209]	3GPP TS 33.310" Network Domain Security (NDS); Authentication Framework (AF) "
[210]	3GPP TS 24.292: "IP Multimedia (IM) Core Network (CN) subsystem Centralized Services (ICS); Stage 3".
[211]- [299]	Void.

9

[300]- [399]	Void.
[400]	Void.
[401]	IETF RFC 3588 (2003): "diameter base protocol".
[402]	IETF RFC 4006: "Diameter Credit Control Application".
[403]	IETF RFC 2806: "URLs for Telephone Calls".
[404]	IETF RFC 3261: "SIP: Session Initiation Protocol".
[405]	IETF RFC 2486: "The Network Access Identifier".
[406]	RFC 3455 (January 2003): "Private Header (P-Header) Extensions to the Session Initiation Protocol (SIP) for the 3rd-Generation Partnership Project (3GPP)".
[407]	3GPP TS 23.237: " IP Multimedia Subsystem (IMS) Service Continuity; Stage 2".

# 3 Definitions, symbols and abbreviations

### 3.1 Definitions

For the purposes of the present document, the following terms and definitions given in 3GPP TR 21.905 [50], 3GPP TS 32.240 [1], and the following apply:

billing: function whereby CDRs generated by the charging function are transformed into bills requiring payment.

**Billing Domain:** Part of the operator network, which is outside the core network that receives and processes charging information from the core network charging functions. It includes functions that can provide billing mediation and billing end applications.

**CDR field Categories:** the CDR fields are defined in the present document. They are divided into the following categories:

- Mandatory: field that shall be present in the CDR.
- Conditional: field that shall be present in a CDR if certain conditions are met.
- **Operator Provisionable: Mandatory:** A field that operators have provisioned to be included in the CDR for all conditions.
- **Operator Provisionable: Conditional:** A field that operators have provisioned to be included in the CDR if certain conditions are met.

chargeable event: activity utilizing telecommunications network infrastructure and related services for:

- user to user communication (e.g. a single call, a data communication session or a short message); or
- user to network communication (e.g. service profile administration); or
- inter-network communication (e.g. transferring calls, signalling, or short messages); or
- mobility (e.g. roaming or inter-system handover); and
- that the network operator wants to charge for.

**charged party:** user involved in a chargeable event that has to pay parts or the whole charges of the chargeable event, or a third party paying the charges caused by one or all users involved in the chargeable event, or a network operator.

**charging:** function whereby information related to a chargeable event is formatted and transferred in order to make it possible to determine usage for which the charged party may be billed.

**Charging Data Record (CDR):** record generated by a network element for the purpose of billing a subscriber for the provided service. It includes fields identifying the user, the session and the network elements as well as information on the network resources and services used to support a subscriber session. In the traditional circuit domain, CDR has been used to denote "Call Detail Record", which is subsumed by "Charging Data Record" hereafter.

**charging function:** entity inside the core network domain, subsystem or service that is involved in charging for that domain, subsystem or service.

offline charging: charging mechanism where charging information does not affect, in real-time, the service rendered

**online charging:** charging mechanism where charging information can affect, in real-time, the service rendered and therefore a direct interaction of the charging mechanism with session/service control is required

**partial CDR:** CDR that provides information on part of a subscriber session. A long session may be covered by several partial CDRs. Two formats are considered for Partial CDRs. One that contains all of the necessary fields; the second has a reduced format.

### 3.2 Symbols

For the purposes of the present document, the following symbols apply:

Bi	Reference point for the CDR file transfer from the IMS CGF to the BD.
Ga	Reference point for CDR transfer between a CDF and CGF.
Rf	Offline Charging Reference Point between an IMS Network Entity or an AS and CDF
Ro	Online Charging Reference Point between an AS or MRFC and IMS-GWF and the OCS

### 3.3 Abbreviations

For the purposes of the present document, the following abbreviations apply:

ABNF	Augmented Backus-Naur Form
ACA	Accounting Answer
ACR	Accounting Request
AS	Application Server
AVP	Attribute Value Pair
B2BUA	Back-to-Back User Agent
BGCF	Breakout Gateway Control Function
BS	Billing System
CCA	Credit Control Answer
CCF	Charging Collection Function
CCR	Credit Control Request
CDF	Charging Data Function
CDIV	Communication Diversion
CDR	Charging Data Record
CGF	Charging Gateway Function
CONF	Conference
CPCF	Content Provider Charging Function
ECF	Event Charging Function
ECUR	Event Charging with Unit Reservation
CSCF	Call Session Control Function (I-Interrogating; P-Proxy; and S-Serving)
IBCF	Interconnect Border Control Function
IEC	Immediate Event Charging
IMS	IP Multimedia Subsystem
IMS-GWF	IMS Gateway Function
ISC	IMS Service Control
MGCF	Media Gateway Control Function
MMTel	MultiMedia Telephony
MRFC	Media Resource Function Controller
MRFP	Multimedia Resource Function Processor
OCS	Online Charging System
RTTI	Real-time Transfer of Tariff Information

11

SCCF	Subscriber Content Charging Function
SCUR	Session Charging with Unit Reservation
SDP	Session Description Protocol
SIP	Session Initiation Protocol
TIP	Terminating Identity Presentation
TIR	Terminating Identity Restriction
UA	User Agent
UE	User Equipment
VCC	Voice Call Continuity
VDN	VCC Domain transfer Number

# 4 Architecture Considerations

# 4.1 High level IP Multimedia Subsystem (IMS) architecture

Figure 4.1 depicts the logical IMS architecture, as described in 3GPP TS 23.002 [103]

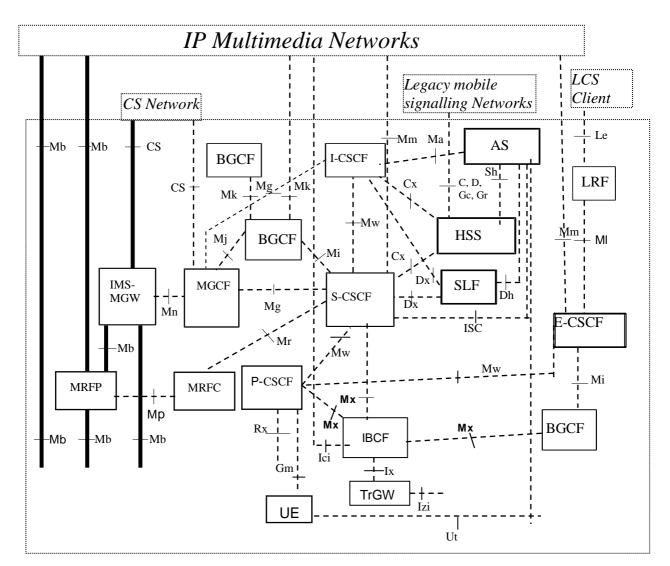


Figure 4.1: IMS logical architecture

# 4.2 IMS offline charging architecture

The architecture for IMS offline charging is described in the following figure. The Rf interface is described in clause 6.1.1 and Bi in clause 6.1.2.

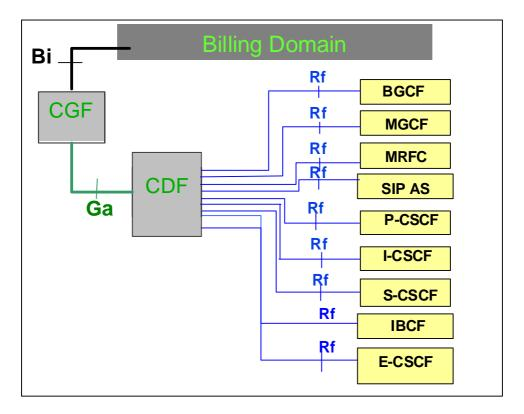


Figure 4.2: IMS offline charging architecture

# 4.3 IMS online charging architecture

The architecture for IMS online charging is described in the following figure. The Ro interface is described in clause 6.2 and ISC in TS 23.228 [201].

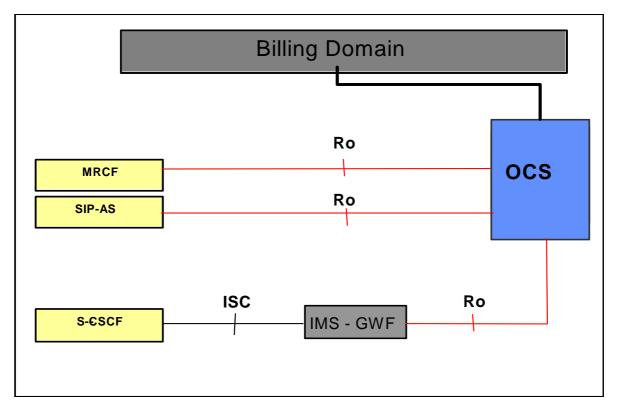


Figure 4.3: IMS online charging Architecture

# 5 Charging Principles

### 5.1 IMS Charging Principles

The IMS network elements shall maintain the integrity of all received or created charging-related information when forwarding the information to the offline and online charging systems, whatever the length of the value of any particular parameter is. For example, the IMS Charging Identifier (ICID) may be generated by one IMS network element (e.g. the P-CSCF) and forwarded to another IMS network element (e.g. the S-CSCF). Both may generate charging information and ensure that the data integrity is maintained, in order to make possible correlation based on the ICID.

### 5.1.1 IMS Charging applicability

The AS and MRFC are able to distinguish whether to apply offline or online charging, i.e. whether to send charging information over the Rf interface to the CDF or over the Ro interface to the OCS, which includes ECF and SCF as described in chapter 4.3 (or to use both). The decision of which interface to use is based on the information (CDF and/or OCS address) the AS/MRFC receives in the SIP signalling and the system configuration as provisioned by the operator. If the AS/MRFC only receive the CDF address and do not receive an OCS address then they use only the Rf interface. If only the OCS address was provided then they use only the Ro interface. In cases where both CDF and OCS addresses are provided it is possible to use both interfaces simultaneously.

However, operators may overrule the addresses received via the SIP signalling and use their own configured rules instead. Operators may configure locally on the AS/MRFC an OCS and/or CDF address. The choice of whether the IMS network elements use locally configured addresses or the addresses received by SIP signalling, and the decision on which interface(s) to use, is left for operator configuration.

All other IMS network elements (S-CSCF, P-CSCF, I-CSCF, BGCF, IBCF, and MGCF) apply offline charging via the Rf interface using the CDF address as received via SIP signalling or the locally configured CDF address in the IMS network element. The S-CSCF supports online charging using:

- the ISC interface, i.e. if the application server addressed over ISC is the IMS Gateway Function, or
- the Ro interface directly instead of the ISC, if the IMS Gateway Function is integrated within the S-CSCF.

The offline and online charging function addresses transferred in SIP signalling are encoded in the P-Charging-Function-Addresses as defined in TS 24.229 [204] and RFC 3455 [406]. The P-Charging-Function-Addresses header contains the following parameters: CCF (i.e. CDF) and ECF (i.e. OCS).

### 5.1.2 IMS Charging Correlation

#### 5.1.2.1 Basic Principles for IMS Domain Correlation

The IMS charging correlation information is encoded in the SIP P-Charging-Vector header as defined in the following sub clauses. The P-Charging-Vector header contains the following parameters: ICID, access network charging identifier and IOI.

General correlation mechanisms are defined in TS 32.240 [1], and further details about the usage of P-Charging-Vector are defined in TS 24.229 [204], TS 24.292 [210], and RFC 3455 [406].

#### 5.1.2.2 IMS Charging Identifier (ICID)

The IMS domain correlation is based on IMS Charging Identifier (ICID) shared between IMS network elements involved with the same session/transaction. With ICID it is possible to correlate session/transaction related charging data generated in different IMS elements (i.e. x-CSCFs, ASs'). The ICID is included in all SIP methods, if the P-Charging-Vector header is present, and transferred through originating and terminating side nodes, except to UE.

The value of the ICID parameter is identical with the 'icid-value' parameter defined in TS 24.229 [204]. The 'icid-value' is a mandatory part of the P-Charging-Vector and coded as a text-based UTF-8 charset (as are all SIP messages). For further information regarding the composition and usage of the P-Charging-Vector refer to [204] and RFC 3455 [406].

The ICID value is globally unique across all 3GPP IMS networks for a time period of at least one month, implying that neither the node that generated this ICID nor any other IMS network element reuse this value before the uniqueness period expires. The one month minimum uniqueness period counts from the time of release of the ICID, i.e. the ICID value no longer being used. This can be achieved by using node specific information, e.g. high-granularity time information and / or topology / location information. The exact method how to achieve the uniqueness requirement is an implementation issue.

At each SIP session unrelated method, both initial and subsequent (e.g., REGISTER, NOTIFY, MESSAGE etc.), a new, session unrelated ICID is generated at the first IMS network element that processes the method. This ICID value is contained in the SIP request and response of that SIP transaction and must be valid for the duration of the transaction.

At each SIP session establishment a new, session specific ICID is generated at the first IMS network element that processes the session-initiating SIP INVITE message. This ICID is then used in all subsequent SIP messages for that session (e.g., 200 OK, (re-)INVITE, BYE etc.) until the session is terminated.

#### 5.1.2.3 Access network charging identifier

The access network charging identifier is the media flow level data shared among the IMS network elements for one side of the session (either the originating or terminating side). This information is used to correlate the access network charging data with the IMS charging data. The access network is identified by bearer specific correlation identifier, e.g. for Packet Switched Access (GGSN address and PDP context Identifier) or Fixed Broadband Access (Multimedia Charging Identifier). The access network charging identifier is populated in the P-Charging-Vector using the access-network-charging-info parameter. For further information regarding the composition and usage of the access-network-charging-info parameter refer to TS 24.229[204] and RFC 3455 [406].

#### 5.1.2.4 Inter Operator Identifier (IOI)

The IOI identifies both originating and terminating networks involved in a session/transaction. The IOI may be generated from each side of session/transaction to identify the home networks associated with each side. The orig-ioi and term-ioi parameters of P-Charging-Vector represent the originating and terminating operator identifiers. For further information regarding the composition and usage of the orig-ioi and term-ioi parameters refer to TS 24.229[204], TS 24.292 [210], and RFC 3455 [406].

#### 5.1.2.5 Void

### 5.1.3 SDP handling

SDP information on SIP can have two different meanings; SDP offer or SDP answer. This is captured in the charging information by a SDP-type parameter that indicates if the SDP media component is an offer or answer. SDP offers can be sent by either the calling or called party and the Media Initiator Flag identifies who sent the first SDP offer in a SDP negotiation. SDP can be negotiated more than once in an INVITE or re-INVITE dialog,

#### 5.1.4 Trigger conditions

This chapter contains the details for trigger conditions listed in table 5.2.1.1 for Offline Charging messages (ACR) and 5.3.1.1 for Online Charging messages (CCR) triggered by SIP Methods or ISUP Messages for all IMS nodes except for MRFC and AS.

The I-CSCF and BGCF, which need not be present in the signalling path for subsequent requests after the first SIP INVITE, do not support session based charging using ACR [Start, Interim, and Stop]. In these (and only in these) IMS network elements, successful session set-up completion triggers ACR [Event]. Use of session based charging when the I-CSCF or the BGCF is call stateful is not described in this release.

The initial registration, user-initiated reregistration, and user-initiated de-registration chargeable events relate to SIP REGISTER to trigger ACR [Event]/CCRs, while network-initiated deregistration event relates to SIP NOTIFY to trigger ACR [Event]/CCRs provided that subscription to registration events has been applied (see TS 24.229 [204]).

If at the time when the SIP 200 OK is received only the SDP offer is available, the CTF may trigger ACR [Start] immediately (subsequent SIP ACK containing the SDP answer triggers ACR [Interim]) or may trigger ACR [Start] once the SIP ACK has been received. The precise behaviour shall depend on operator policy.

### 5.1.5 IMS support of real-time tariff transfer

The TS 29.658 [206] describes the Real-time Transfer of Tariff Information (RTTI) in SIP. The RTTI may be supported for the requested service (e.g. tariff information of a value added service residing in the called network or in a specific Application Server).

According to the procedures described in the TS 29.658 [206], tariff information may be included in the content body of the following SIP messages: 1xx provisional response or 200 OK at session setup, or mid-dialog requests or responses. The following IMS network elements, IBCF, MGCF, S-CSCF and AS may pass tariff information and record the tariff information in the corresponding CDRs for IMS offline charging. For online charging, the AS and the IMS-GWF may send charging information related to the content body of RTTI message over Ro interface to the OCS.

The following security mechanisms shall be used for RTTI:

- IBCF shall accept RTTI information only from trusted IMS networks and filter out RTTI information from non trusted IMS networks.
- If RTTI information has to be sent over unsecure domain networks, the security of the domains interconnection shall rely on Network Domain Security specifications: TS 33.210 [208] and TS 33.310 [209].
- The S-CSCF responsible for the handling of RTTI messages shall follow the common IMS security specification TS 33.203 [207] to protect against malicious UE that try to bypass the P-CSCF.

## 5.2 IMS Offline Charging Principles

### 5.2.1 Basic Principles

The offline charging functionality is based on the IMS network nodes reporting accounting information upon reception of various SIP methods or ISUP messages, as most of the accounting relevant information is contained in these messages. This reporting is achieved by sending Diameter *Accounting Requests* (ACR) [Start, Interim, Stop and Event] from the IMS network elements to the CDF.

The Diameter client uses ACR Start, Interim and Stop in procedures related to successful SIP sessions. It uses ACR Events for unsuccessful SIP sessions and for session unrelated procedures. Further details are specified in the tables below and in clause 5.2.2.

It is operator configurable in the nodes for which SIP method or ISUP messages an *Accounting Request* is sent. Table 5.2.1.1 describes all possible ACRs that might be sent from a P-CSCF, I-CSCF, S-CSCF, IBCF, MGCF or BGCF. A list of node specific ACRs, along with the AVPs to be included are detailed in TS 32.299 [50].

The ACRs to be sent from a MRFC are described in table 5.2.1.2.

It is configurable for the operators to enable or disable the generation of an ACR message by the IMS node in response to a particular "Triggering SIP Method /ISUP Message".

Diameter	Triggering SIP Method /ISUP Message
Message	CID 200 OK colorowind ging on initial CID INIV/ITE
ACR [Start]	SIP 200 OK acknowledging an initial SIP INVITE
	SIP ACK acknowledging an initial SIP INVITE
	ISUP:ANM (applicable for the MGCF)
ACR [Interim]	SIP 200 OK acknowledging a SIP
	RE-INVITE or SIP UPDATE [e.g. change in media components]
	SIP ACK acknowledging an initial SIP INVITE or a SIP RE-INVITE
	Expiration of AVP [Acct-Interim-Interval] (see note 2)
	SIP 1xx provisional response, mid-dialog requests, mid-dialog responses and SIP INFO embedding RTTI XML body (applicable for the S-CSCF and IBCF).
	ISUP charging ASE (applicable for the MGCF).
	SIP Response (4xx, 5xx or 6xx), indicating an unsuccessful SIP RE-INVITE or SIP UPDATE
ACR [Stop]	SIP BYE message (both normal and abnormal session termination cases)
	ISUP:REL (applicable for the MGCF)
ACR [Event]	SIP 200 OK acknowledging non-session related SIP messages, which are:
	SIP NOTIFY
	SIP MESSAGE
	SIP REGISTER
	SIP SUBSCRIBE
	SIP PUBLISH
	SIP 200 OK acknowledging an initial SIP INVITE
	SIP 202 Accepted acknowledging a SIP REFER or any other method
	SIP Final Response 2xx (except SIP 200 OK)
	SIP Final/Redirection Response 3xx
	SIP Final Response (4xx, 5xx or 6xx), indicating an unsuccessful SIP session set-up
	SIP Final Response (4xx, 5xx or 6xx), indicating an unsuccessful session-unrelated procedure
	SIP CANCEL, indicating abortion of a SIP session set-up
	I-CSCF completing a Cx Query that was issued in response to a SIP INVITE

# Table 5.2.1.1: Accounting Request Messages Triggered by SIP Methods or ISUP Messagesfor all IMS nodes except for MRFC and AS

#### Table 5.2.1.2: Accounting Request Messages Triggered by SIP Methods for the MRFC

Diameter Message	Triggering SIP Method
ACR [Start]	SIP 200 OK acknowledging an SIP INVITE for initiating a multimedia ad hoc conferencing session
ACR [Interim]	SIP ACK acknowledging a SIP INVITE to connect an UE to the conferencing session
	SIP REINVITE (see Note 1)
	SIP BYE (see Note 2)
	Expiration of AVP [Acct-Interim-Interval]
ACR [Stop]	SIP BYE message (see Note 3)
	SIP CANCEL (see Note 3)
	SIP Final Response with error codes 4xx, 5xx or 6xx indicating termination of an ongoing session
	(see Note 3)
ACR [Event]	SIP Final/Redirection Response 3xx
	SIP Final Response with error codes 4xx, 5xx or 6xx indicating termination of an ongoing session
	SIP CANCEL, indicating abortion of a SIP session set-up
	SIP REFER
	SIP SUBSCRIBE
	er only applies to a user joining an ongoing conferencing session
	er only applies to a user leaving an ongoing conferencing session
NOTE 3: This trigg	er only applies if this causes the ongoing conferencing session to terminate

### 5.2.2 Diameter Message Flows and Types

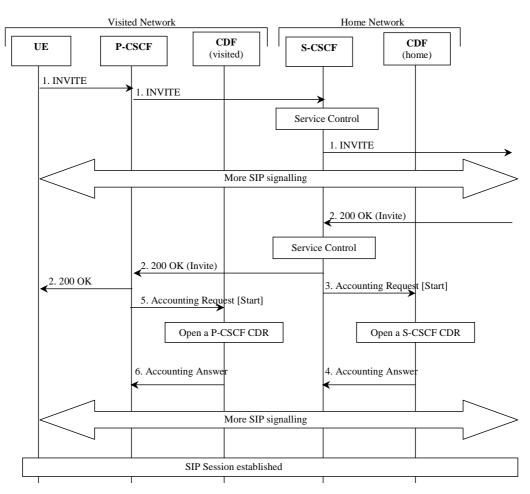
The flows described in the present document specify the charging communications between IMS entities and the charging functions for different charging scenarios. The SIP messages and Diameter transactions associated with these charging scenarios are shown primarily for general information and to illustrate the charging triggers. They are not intended to be exhaustive of all the SIP message flows discussed in TS 24.228 [200] and they depend on the Diameter Accounting Requests triggers configured by the operator.

#### 5.2.2.1 Message Flows - Successful Cases and Scenarios

#### 5.2.2.1.1 Session Establishment - Mobile Origination

The following figure shows the Diameter transactions that are required between CSCF and CDF during session establishment originated by a UE.

#### Scenario 1: Successful Session Establishment

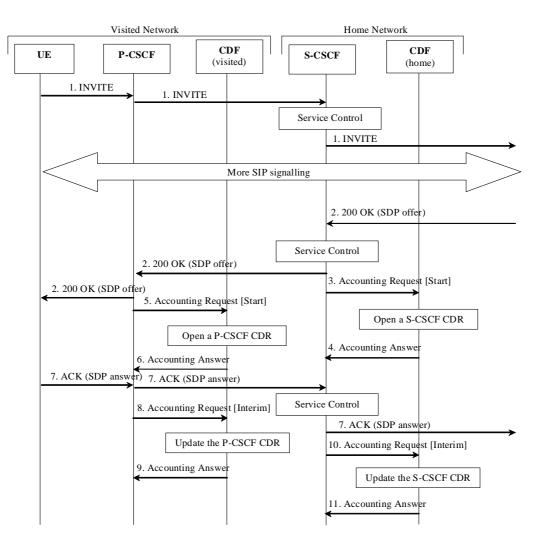


#### Figure 5.2.2.1.1-1: Message Sequence Chart for Session Establishment (Mobile Origination)

- 1. The session is initiated.
- 2. The destination party answers and a final response are received.
- 3. Upon reception of the final response, the S-CSCF sends an *Accounting-Request* with
  - Accounting-Record-Type indicating START\_RECORD to record start of a user session and start of a media component in the S-CSCF CDR.
- 4. The CDF acknowledges the reception of the data and opens an S-CSCF CDR.
- 5. Same as 3, but for P-CSCF.
- 6. Same as 4, but creating a P-CSCF CDR.

Scenario 2: Successful Session Establishment with late SDP Answer (SIP 200 OK triggering ACR)

The following figure shows the Diameter transactions that are required between CSCF and CDF during session establishment originated by a UE.

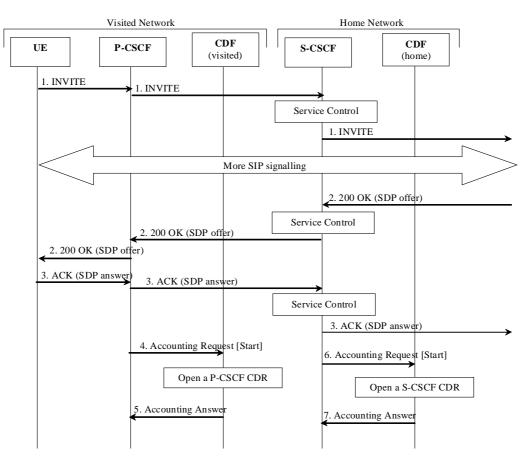


#### Figure 5.2.2.1.1-2: Message Sequence Chart for Session Establishment (SIP 200 OK triggering ACR) - Mobile Origination

- 1. The session is initiated.
- 2. The destination party answers and a response are received.
- 3. Upon reception of the SIP 200 OK, the S-CSCF sends an Accounting-Request with
- Accounting-Record-Type indicating START\_RECORD to record start of a user session and start of a media component in the S-CSCF CDR.
- 4. The CDF acknowledges the reception of the data and opens an S-CSCF CDR.
- 5. Same as 3, but for P-CSCF.
- 6. Same as 4, but creating a P-CSCF CDR.
- 7. 11. These steps are identical to steps 3. -7. of scenario 2 described in clause 5.2.2.1.3.

Scenario 3 : Successful Session Establishment with late SDP Answer (SIP ACK triggering ACR)

The following figure shows the Diameter transactions that are required between CSCF and CDF during session establishment originated by a UE.

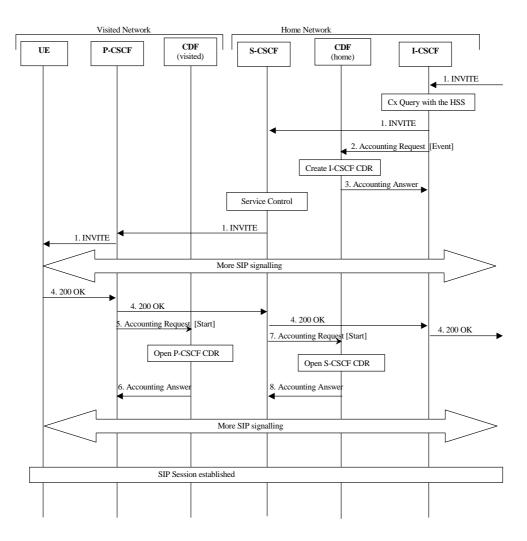


#### Figure 5.2.2.1.1-3: Message Sequence Chart for Session Establishment (SIP ACK triggering ACR) - Mobile Origination

- 1. The session is initiated.
- 2. The destination party answers and a final response are received. If the final response includes a
- SDP offer only, then the CSCF shall wait for the SIP ACK.
- 3. The SIP ACK including the SDP answer is received.
- 4. Upon reception of the SIP ACK, the P-CSCF sends an *Accounting-Request* with *Accounting-Record-Type* indicating START\_RECORD to record start of a user session and start of a media component in the P-CSCF CDR.
- 5. The CDF acknowledges the reception of the data and opens an P-CSCF CDR.
- 6. Same as 4, but for S-CSCF.
- 7. Same as 5, but creating a S-CSCF CDR.

#### 5.2.2.1.2 Session Establishment - Mobile Termination

The following figure shows the Diameter transactions that are required between CSCF and CDF during a session establishment that is terminated to a mobile. The I-CSCF is only involved in the INVITE transaction.



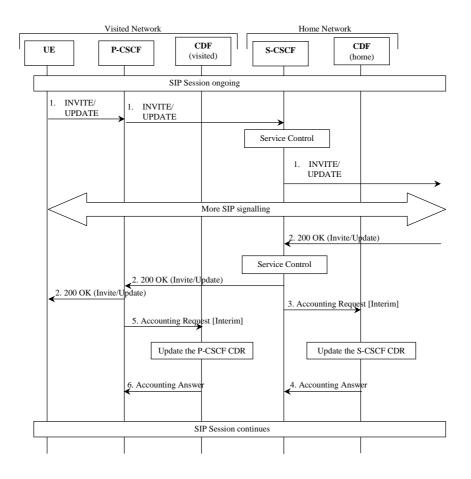
#### Figure 5.2.2.1.2-1: Message Sequence Chart for Session Establishment (Mobile Termination)

- 1. The session is initiated.
- 2. Upon completing a Cx query the I-CSCF sends an *Accounting Request* with the *Accounting-Record-Type* set to EVENT.
- 3. The CDF acknowledges the data received and creates an I-CSCF CDR.
- 4. The destination party answers and a final response are sent.
- 5. 8. These steps are identical to the corresponding steps described in clause 5.2.2.1.1.

#### 5.2.2.1.3 Mid-Session Procedures

The following figure shows the Diameter transactions that are required between CSCF and CDF when a UE generates a SIP (Re-)INVITE or SIP UPDATE in mid-session, e.g. in order to modify media component(s), or when the hold and resume procedure is executed.

#### Scenario 1: Mid-Session Procedures



#### Figure 5.2.2.1.3-1: Message Sequence Chart for Media Modification

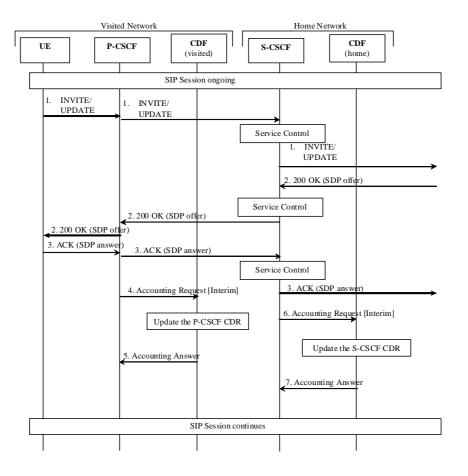
- Modified media information is received from the subscriber.
- 2. The destination party acknowledges the media modification.
- 3. At modification of a media, the S-CSCF sends *Accounting-Request* with *Accounting-Record-Type* indicating INTERIM\_RECORD to record modification of a media component in the S-CSCF CDR.
- 4. The CDF acknowledges the reception of the data and updates the S-CSCF CDR.
- 5. Same as 3, but for P-CSCF.

1.

6. Same as 4, updating the P-CSCF CDR.

Scenario 2 : Mid-Session Procedures with Late SDP Answer (SIP ACK triggering ACR)

The following figure shows the Diameter transactions that are required between CSCF and CDF when a UE generates a SIP (Re-)INVITE or SIP UPDATE in mid-session, e.g. in order to modify media component(s), or when the hold and resume procedure is executed.

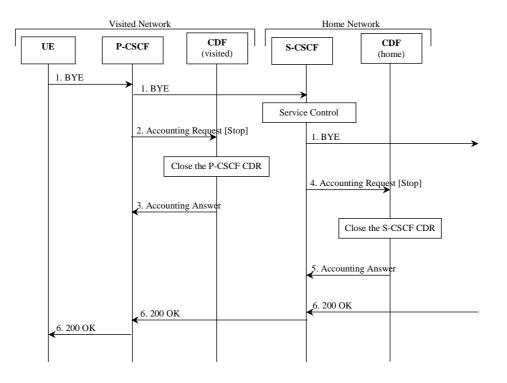


#### Figure 5.2.2.1.3-2: Message Sequence Chart for Media Modification (SIP ACK triggering ACR)

- 1. The UE generates a SIP Re-INVITE or SIP UPDATE in mid-session.
- 2. The destination party replies with a response including a SDP offer. If the final response includes a SDP offer only, then the CSCF shall wait for the SIP ACK.
- 3. The SIP ACK including the SDP answer is received.
- 4. At modification of a media, the P-CSCF sends *Accounting-Request* with *Accounting-Record-Type* indicating INTERIM\_RECORD to record modification of a media component in the P-CSCF CDR.
- 5. The CDF acknowledges the reception of the data and updates the P-CSCF CDR.
- 6. Same as 4, but for S-CSCF.
- 7. Same as 5, updating the S-CSCF CDR.

#### 5.2.2.1.4 Session Release - Mobile Initiated

The following figure shows the Diameter transactions that are required between CSCF and CDF for a session release that is initiated by the UE.

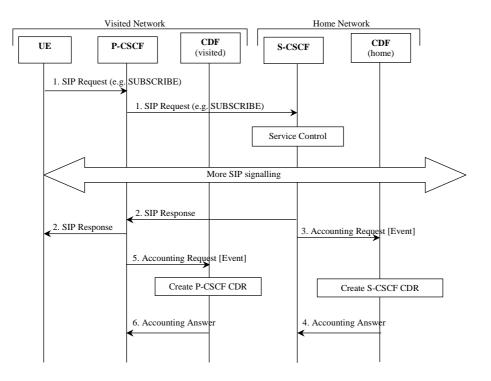


#### Figure 5.2.2.1.4-1: Message Sequence Chart for Session Release

- 1. The session is released.
- 2. At session termination the P-CSCF sends *Accounting-Request* with *Accounting-Record-Type* indicating STOP\_RECORD to record stop of a session and stop of a media component in the P-CSCF CDR.
- 3. The CDF acknowledges the reception of the data and closes the P-CSCF CDR.
- 4. Same as 2, but for S-CSCF.
- 5. Same as 3, closing the S-CSCF CDR.
- 6. The release is acknowledged.

#### 5.2.2.1.5 Session-Unrelated Procedures

The following figure shows the Diameter transactions that are required between CSCF and CDF for session-unrelated IMS procedures, i.e. those that relate to the Diameter ACR [Event], as listed in Table 5.2.1.1.



#### Figure 5.2.2.1.5-1: Message Sequence Chart for Session-Unrelated Procedure

1. The P-CSCF receives a "SIP Request" (e.g. SUBSCRIBE) from the subscribe	1.	The P-CSCF receives a	"SIP Request" (e.g.	SUBSCRIBE)	from the subscribe
--	----	-----------------------	---------------------	------------	--------------------

- The "SIP Request" is acknowledged by the "SIP Response" as follows:
  - in the successful case, a 200 OK message is returned;
  - in case of failure an appropriate SIP error message is returned.

Depending on the used SIP method, there might be additional signalling between steps 1 and 2.

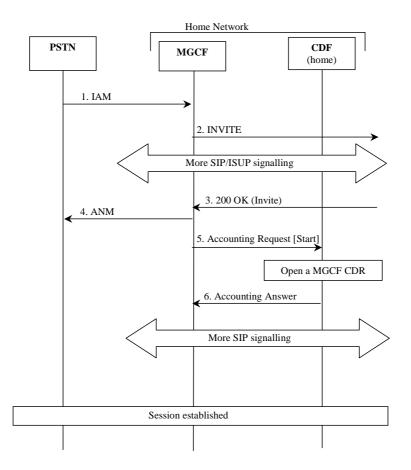
3.	After the completion of the procedure, the S-CSCF sends <i>Accounting-Request</i> with <i>Accounting-Record-Type</i> indicating EVENT_RECORD to record transaction specific information in the
	S-CSCF CDR.
4.	The CDF acknowledges the reception of the data and produces an S-CSCF CDR.
5.	Same as 3, but for P-CSCF.

6. Same as 4, creating a P-CSCF CDR.

2.

#### 5.2.2.1.6 Session Establishment - PSTN Initiated

The following figure shows the Diameter transactions that are required between MGCF and CDF during session establishment initiated from the PSTN side.

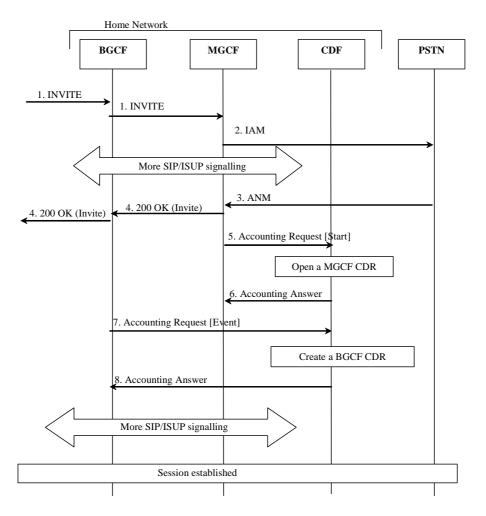


#### Figure 5.2.2.1.6-1: Message Sequence Chart for Session Establishment (PSTN Initiated)

- 1. The session is originated from the PSTN.
- 2. The session setup is triggered in the IMS.
- 3. The destination party answers and a final response are received.
- 4. MGCF forwards an answer message to the PSTN.
- 5. Upon reception of the final response, the MGCF sends an *Accounting-Request* with *Accounting-Record-Type* indicating START\_RECORD to record start of a user session and start of a media component in the MGCF CDR.
- 6. The CDF acknowledges the reception of the data and opens a MGCF CDR.

#### 5.2.2.1.7 Session Establishment - IMS Initiated

The following figure shows the Diameter transactions that are required between BGCF, MGCF and CDF during session establishment initiated from the IMS side.

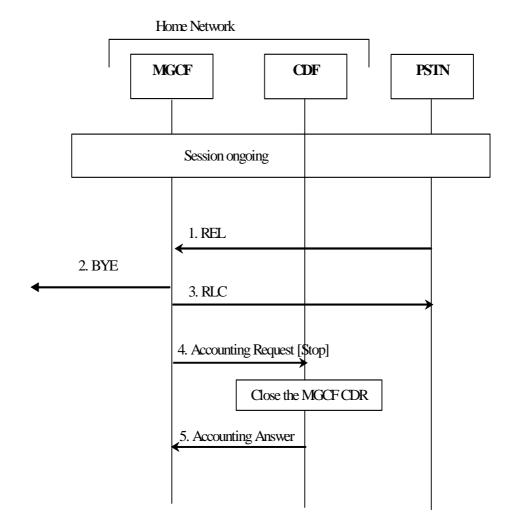


#### Figure 5.2.2.1.7-1: Message Sequence Chart for Session Establishment (IMS Initiated)

- 1. The session is originated from the IMS.
- 2. A session towards PSTN is established.
- 3. The destination party answers and an answer message are received.
- 4. A final response message is sent to the session originator.
- 5. Upon reception of the answer message, the MGCF sends an Accounting-Request with
  - *Accounting-Record-Type* indicating START\_RECORD to record start of a user session and start of a media component in the MGCF CDR.
- 6. The CDF acknowledges the reception of the data and opens a MGCF CDR.
- 7. Upon reception of the 200 OK message, the BGCF sends an *Accounting-Request* with *Accounting-Record-Type* indicating EVENT\_RECORD to record start of a user session and start of a media component in the BGCF CDR.
- 8. The CDF acknowledges the reception of the data and creates a BGCF CDR.

#### 5.2.2.1.8 Session Release - PSTN Initiated

The following figure shows the Diameter transactions that are required between MGCF and CDF during a PSTN initiated session release.

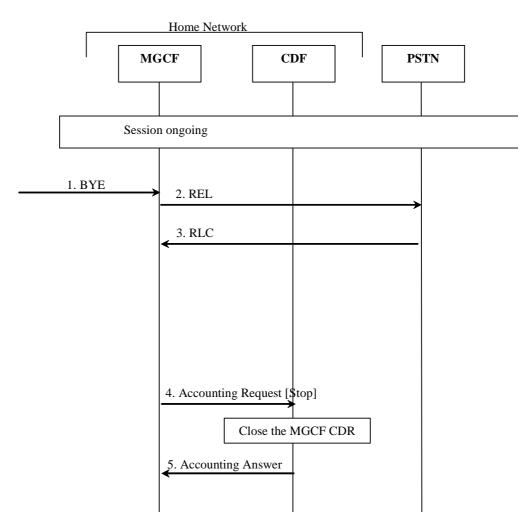


#### Figure 5.2.2.1.8-1: Message Sequence Chart for Session Release (PSTN initiated)

- 1. The session release is initiated from PSTN.
- 2. Session release continues within IMS.
- 3. The reception of the release message is acknowledged.
- 4. Upon reception of the release message, the MGCF sends an *Accounting-Request* with *Accounting-Record-Type* indicating STOP\_RECORD to record stop of a session in the MGCF CDR.
- 5. The CDF acknowledges the reception of the data and closes the MGCF CDR.

#### 5.2.2.1.9 Session Release - IMS Initiated

The following figure shows the Diameter transactions that are required between MGCF and CDF during a IMS initiated session release.



#### Figure 5.2.2.1.9-1: Message Sequence Chart for Session Release (IMS initiated)

- 1. The session release is initiated from the IMS side.
- 2. A release message is sent towards PSTN.
- 3. The acknowledgement of the release message is received from PSTN.
- 4. Upon reception of the BYE message the MGCF sends an *Accounting Request* with *Accounting Record Type* indicating STOP\_RECORD to record stop of a session in the MGCF CDR.
- 5. The CDF acknowledges the reception of the data and closes the MGCF CDR.

#### 5.2.2.1.10 Multi-Party Call

The following figure shows the establishment of an ad hoc conference (multiparty call). An AS (acting as B2BUA) performs third party call control with the MRFC, where the S-CSCF is in the signalling path. The Application Server that is in control of the ad hoc conference is aware of the MRFC capabilities. Note that only accounting information sent from the MRFC is shown in detail in the figure. The SIP messages are for illustrative purpose only.

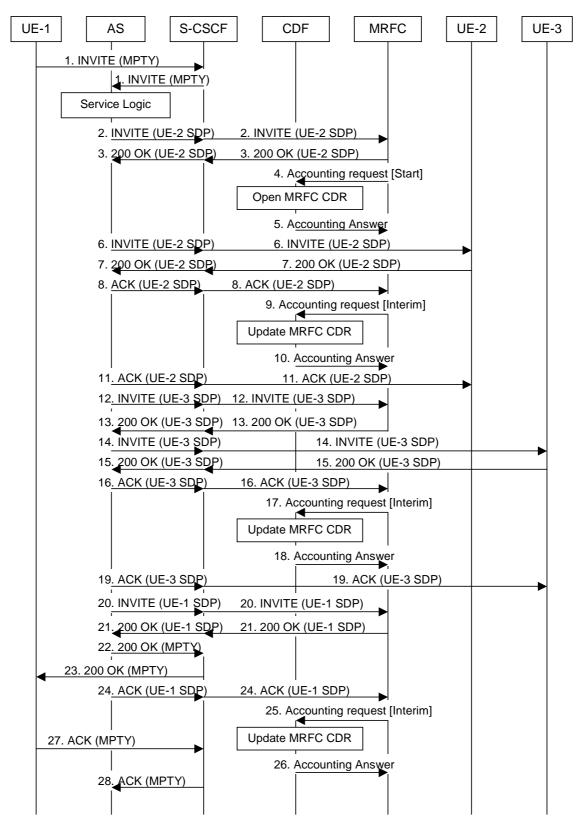


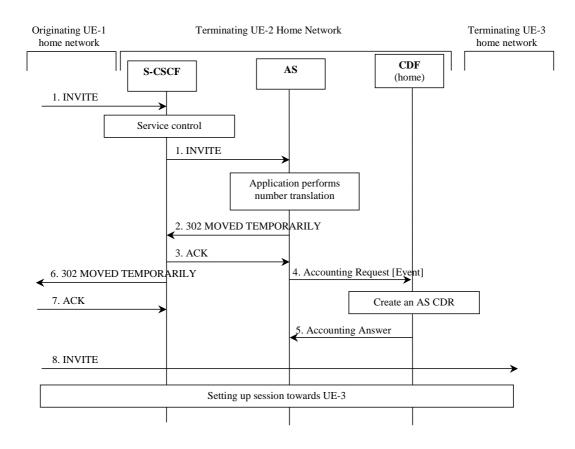
Figure 5.2.2.1.10-1: Message Sequence Chart for Multi-Party Call Establishment in MRFC

- 1. Sessions exist between UE-1 and UE-2, and between UE-1 and UE-3. A request is received from UE-1 for putting all parties together to a multi-party call.
- 2. 3. Request and acknowledgement to initiate multi-party call. MRFC assigns a conference-ID that is used by the AS in subsequent interactions with the MRFC in INVITE messages connecting other endpoints (see TS 23.228 [201]). Path establishment between AS and MRFC for UE-2.
- 4. At start of session establishment the MRFC sends an *Accounting-Request* with *Accounting-Record-Type* indicating START\_RECORD to record start of multi-party call in the MRFC CDR
- 5. The CDF acknowledges the reception of the data and creates the MRFC CDR. 'Calling Party Address', 'Service Request Time Stamp', 'Service ID' (holding the conference-ID) etc. are included in the MRFC CDR
- 6 7. Path establishment between UE-2 and AS. Same ICID is used as for the path between AS and MRFC for UE-2 (step 2. 3.).
- 8 Acknowledgement of path between AS and MRFC for UE-2.
- 9. The MRFC may send an *Accounting-Request* with *Accounting-Record-Type* indicating INTERIM\_RECORD to report that UE-2 has been connected to the multi-party call.
- 10. The CDF acknowledges the reception of the data and includes UE-2 in the field 'Application Provided Called Parties' of the MRFC CDR.
- 11. Acknowledgement of path between AS and UE-2. Now a path between UE-2 and MRFP via AS is established.
- 12–13.. Request and acknowledgement to establish path between AS and MRFC for UE-3.
- 14. -15. Path establishment between UE-3 and AS. Same ICID is used as for the path between AS and MRFC for UE-3 (step 12. 13.).
- 16. Acknowledgement of path between AS and MRFC for UE-3.
- 17. The MRFC may send an *Accounting-Request* with *Accounting-Record-Type* indicating INTERIM\_RECORD to report that UE-3 has been connected to the multi-party call.
- 18. The CDF acknowledges the reception of the data and includes UE-3 in a new field 'Application Provided Called Parties' of the MRFC CDR.
- 19. Acknowledgement of path between AS and UE-3.
- 20 21. Request and acknowledgement to establish path between AS and MRFC for UE-1. Same ICID is used as for the path between UE-1 and AS (step 1.).
- 22 23. Request for multi-party conference with UE-2 and UE-3 is acknowledged to UE 1. Implicit acknowledgement of path UE-1 to AS.
- 24. Acknowledgement of path between AS and MRFC for UE-1.
- 25. The MRFC may send an *Accounting-Request* with *Accounting-Record-Type* indicating INTERIM RECORD to report that UE-1 has been connected to the multi-party call.
- 26. The CDF acknowledges the reception of the data and includes the field 'Service Delivery Start Time Stamp' into the MRFC CDR.
- 27 –28. UE-1 acknowledges the multi-party call session establishment.
- NOTE: It is in the responsibility of the AS to terminate the sessions existing at the beginning of the multi-party call establishment between UE-1 and UE-2 and between UE-1 and UE-3 (see step 1.) in case of successful multi-party call establishment. This is not shown in the diagram above.

#### 5.2.2.1.11 AS Related Procedures - AS Acting as a Redirect Server

Application servers may support a multitude of services which are not specified in 3GPP standards. Therefore it is not possible to standardise charging flows and procedures for those services. However, for all such services, the AS may apply either Event Charging, where ACR [Event] messages are generated, or Session Charging, using ACR [Start, Stop and Interim]. The following clauses depict one example for each of the two scenarios. The first procedure, AS acting as a Redirect Server, depicts the "event" case, while the second procedure, AS acting as a Voice Mail Server, depicts the "session" case.

The following figure shows the case where an Application Server acts as a Redirect Server. In the figure below, UE-1 sets up a session towards UE-2 but due to Call Forwarding functionality located in the AS, a new number (to UE-3) is returned to UE-1. Finally UE-1 sets up the session towards UE-3.

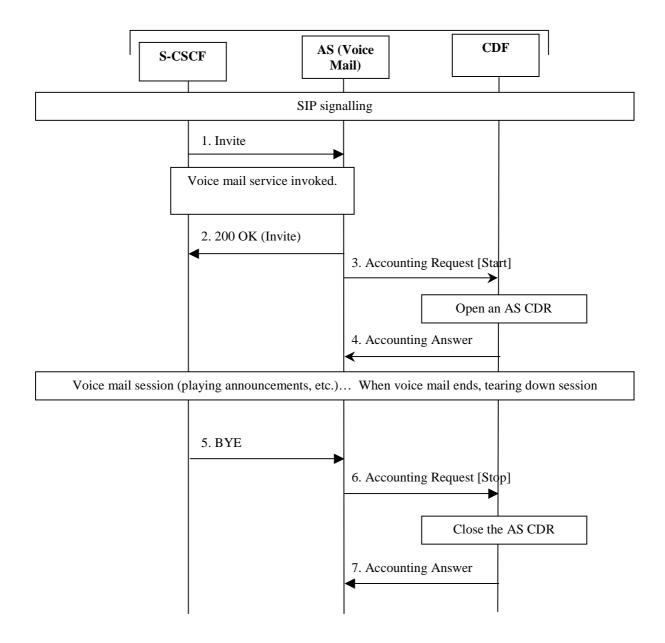


#### Figure 5.2.2.1.11-1: Message Sequence Chart for AS Acting as a Redirect Server

- Sessions initiated by UE-1 towards UE-2.
   3. Response indicating that session should be redirected towards another number (UE-3).
   After successful service execution, the AS sends *Accounting-Request* with *Accounting-Record-Type* indicating EVENT\_RECORD to record service specific information in the AS CDR.
   The CDF acknowledges the reception of the data and creates the AS CDR.
- 6-7. Response indicating that session should be redirected towards another number (UE-3).
- 8. Session is initiated by UE-1 towards UE-3.

#### 5.2.2.1.12 AS Related Procedures - AS Acting as a Voice Mail Server

The following figure shows the case where an Application Server acts as a Voice Mail Server. S-CSCF invokes the AS acting as Voice Mail Server according to procedure as defined in TS 23.218 [203].



#### Figure 5.2.2.1.12-1: Message Sequence Chart for AS Acting as a Mail Server

- 1. AS receives the INVITE from the S-CSCF.
- 2. AS acknowledges the initiated Voice Mail session by issuing a 200 OK in response to the INVITE.
- 3. AS sends *Accounting-Request* with *Accounting-Record-Type* indicating START\_RECORD to record start of a voice mail session.
- 4. The CDF acknowledges the reception of the *Accounting-Request* with *Accounting-Record-Type* indicating START\_RECORD and opens a AS CDR.
- 5. Voice mail session release is initiated.
- 6. Upon reception of release message AS sends an *Accounting-Request* with *Accounting-Record-Type* indicating STOP\_RECORD to record stop of a session in the AS CDR.
- 7. The CDF acknowledges the reception of the data and closes the AS CDR.

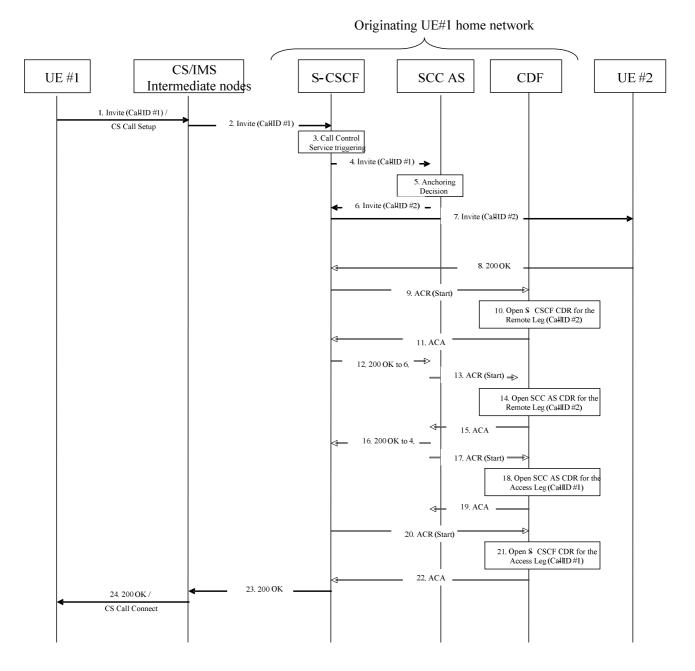
34

#### 5.2.2.1.13 AS Related Procedures - AS Acting as a SCC AS

The charging requirements for IMS service continuity are specified in TS 23.237 [407].

#### 5.2.2.1.13.1 UE originating call (PS only or CS only)

In this flow, Call-ID #1 is for access leg and Call-ID #2 is for remote leg.



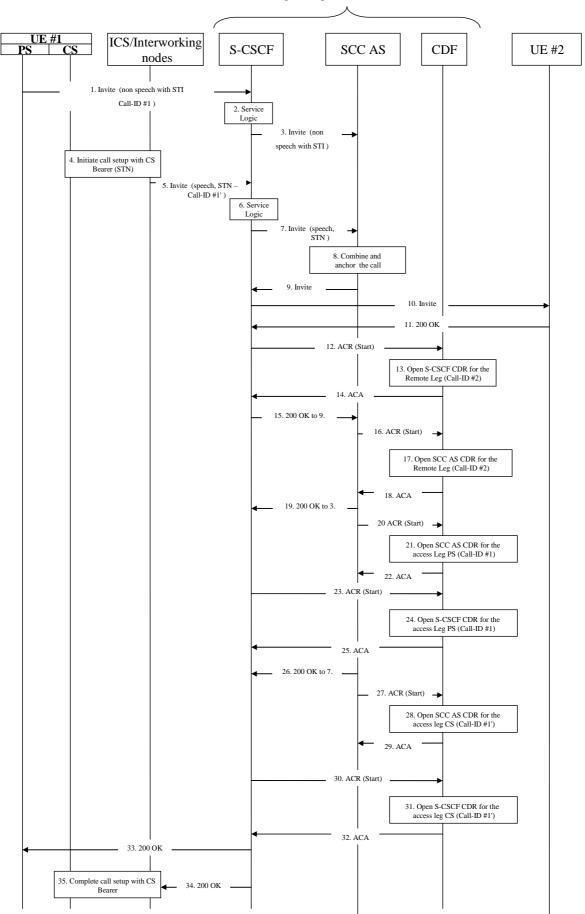
#### Figure 5.2.2.1.13.1-1: Message Sequence Chart UE originating call

- 1. The SCC session is initiated (an INVITE for IMS, a Call Setup for CS).
- 2. After processing at CS/PS intermediate nodes, the resulting INVITE is sent to the S-CSCF
- 3. The S-CSCF validates the service profile, and invokes any appropriate service logic required for this user.
- 4. The S-CSCF forwards the INVITE request message to the SCC AS, according to the service origination logic defined by initial Filter Criteria (iFC) in the subscriber profile of the HSS.
- 5. The SCC call is anchored at the SCC AS in the home IMS Domain upon reception of the SIP Invite (Call-ID# 1).

- 6-7. The S-CSCF forwards the INVITE request message to the terminating network (Call-ID #2).
- 8. The response 200 OK is transmitted to the S-CSCF in the Originating network.
- 9. Upon reception of the final response, the S-CSCF in the originating network sends an *Accounting-Request* with *Accounting-Record-Type* indicating START\_RECORD to record SCC call routing and start of a user session/media component in the S-CSCF CDR.
- 10-11. The CDF from the Originating network opens a S-CSCF CDR related to the Remote leg and acknowledges the reception of the data.
- 12. Same as 8 but for SCC AS (Remote leg)
- 13. Same as 9 but for the SCC AS (Remote leg)
- 14-15. Same as 10-11 but opening a SCC AS CDR related to the Remote leg
- 16. Same as 8 but for S-CSCF AS (Access leg)
- 17. Same as 9 but for the SCC AS (Access leg)
- 18-19. Same as 10-11 but opening a SCC AS CDR (Access leg)
- 20. Same as 9 but for the S-CSCF (Access leg)
- 21-22. Same as 10-11 but opening a S-CSCF CDR (Access leg)
- 23. The final response to SIP Invite (Call ID #1) is transmitted.
- 24. The session is set up with CS or PS media.

5.2.2.1.13.2 UE originating call (PS and CS combined origination)

In this flow, Call-ID #1 is for PS access leg, Call-ID #1' for CS access leg and Call-ID #2 for remote leg.



Originating UE#1 home network

#### Figure 5.2.2.1.13.2-1: Message Sequence Chart UE originating call

- UE-1 wants to initiate a multimedia session with UE-2 with speech components carried on CS bearers and nonspeech components carried on PS bearers. Therefore the multimedia session is split into two parts, each one corresponding to a separate access leg. UE-1 initiates the establishment of the first access leg by sending an INVITE request with non-speech media components. The INVITE contains STI information indicating that a second access leg (with the speech component) will be originated from the CS domain.
- 2. The S-CSCF executes any service logic as appropriate.
- 3. The S-CSCF sends the INVITE to the SCC AS. The SCC AS identifies that this access leg has to be correlated to a subsequent access leg based on the STI information in the INVITE.
- 4. UE-1 request to set up call with CS bearer. The called party number is set to an identifier such as a PSI DN, which is used to indicate to the SCC AS that this access leg is to be combined with a PS leg. The DN is either statically configured on the UE or assigned to the UE by the network upon IMS Registration.
- 5. After processing at ICS/Interworking nodes, the resulting INVITE is sent to the S-CSCF.
- 6. The S-CSCF executes any service logic as appropriate.
- 7. The S-CSCF sends the INVITE to the SCC AS. The SCC AS identifies that this CS leg has to be correlated to a PS leg based on the iFC in the INVITE.
- 8. After the SCC AS receives both the INVITE requests in step 3 and in step 7, the SCC AS identifies that they are part of the same multimedia session and combines the two access legs of the session by checking the caller's identity and anchor the combined session.
- 9-10. The SCC AS sends INVITE to the remote end point for combined session establishment.
- 11. The 200 OK response is transmitted to the S-CSCF in the Originating network.
- 12. Upon reception of the final response, the S-CSCF in the originating network sends an *Accounting-Request* with *Accounting-Record-Type* indicating START\_RECORD to record SCC call routing and start of a user session/media component in the S-CSCF CDR.
- 13-14. The CDF from the Originating network opens an S-CSCF CDR related to the Remote leg and acknowledges the reception of the data.
- 15. Same as 11 but for SCC AS (Remote leg)
- 16. Same as 12 but for the SCC AS (Remote leg)
- 17-18. Same as 13-14 but opening a SCC AS CDR related to the Remote leg
- 19. Same as 11 but for S-CSCF (Access leg)
- 20. Same as 12 but for the SCC AS (Access leg)
- 21-22. Same as 13-14 but opening a SCC AS CDR for the PS access leg.
- 23. Same as 12 but for the S-CSCF (Access leg)
- 24-25. Same as 13-14 but opening a S-CSCF CDR for the PS access leg.
- 26. Same as 11 but for S-CSCF AS (Access leg).
- 27. Same as 12 but for the SCC AS (Access leg).
- 28-29. Same as 13-14 but opening a SCC AS CDR for the CS access leg.
- 29. Same as 12 but for the S-CSCF (Access leg)
- 30-31. Same as 13-14 but opening a S-CSCF CDR for the CS access leg.
- 32. The final 200 OK response is sent to the UE #1

38

33. The 200 OK response is sent to the ICS intermediate nodes.

34. The completion of the CS call bearer is done.

5.2.2.1.13.3 UE terminating call (PS only or CS only)

In this flow, Call-ID #1 is for PS access leg and Call-ID #2 for remote leg.

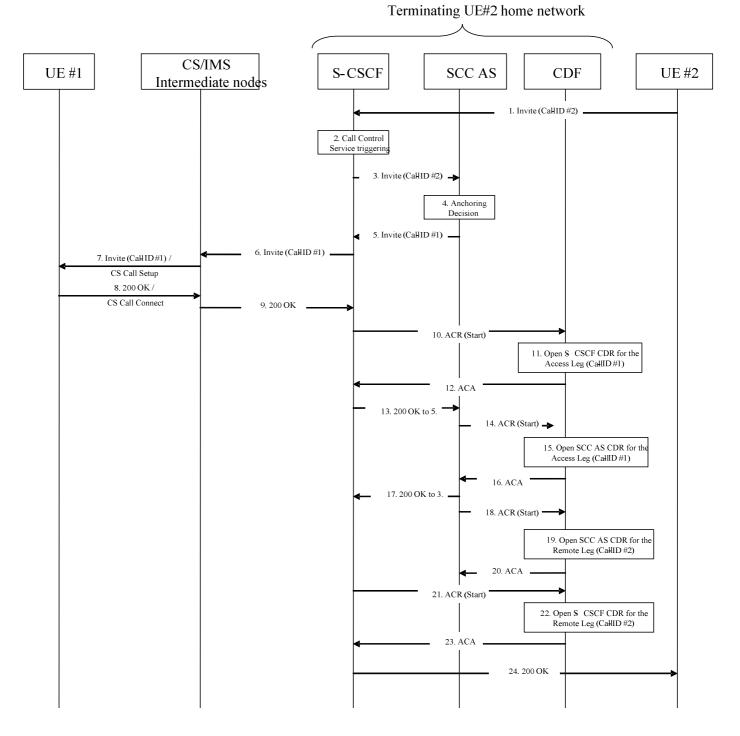


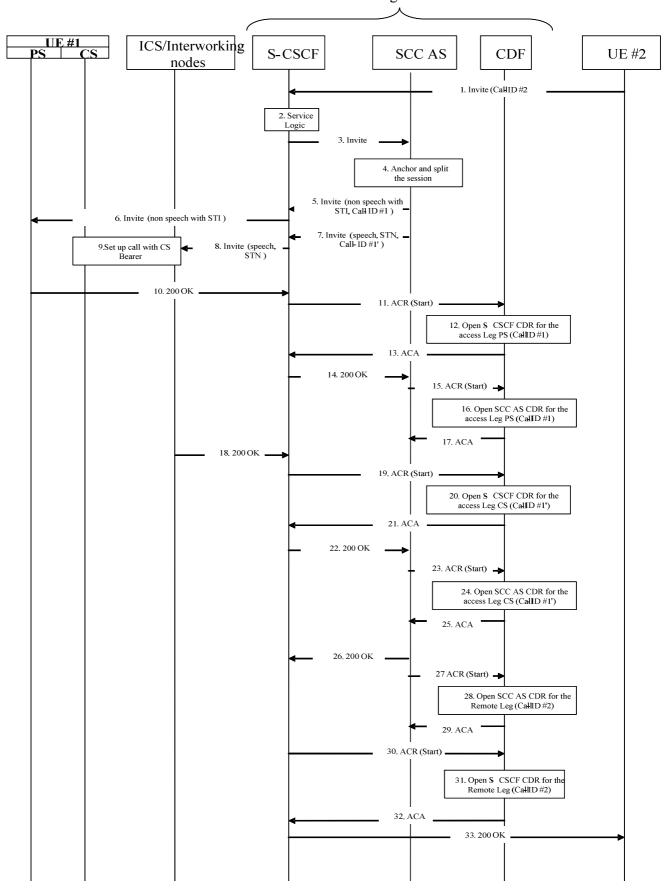
Figure 5.2.2.1.13.3-1: Message Sequence Chart UE terminating call

1. The SCC session is initiated by UE #2 sending an INVITE to S-CSCF.

2. The S-CSCF validates the service profile, and invokes any appropriate service logic required for this user.

- 3. The S-CSCF forwards the INVITE request message to the SCC AS, according to the service origination logic defined by initial Filter Criteria (iFC) in the subscriber profile of the HSS.
- 4. The SCC call is anchored at the SCC AS in the home IMS Domain upon reception of the SIP Invite (Call ID #2).
- 5-6-7. The S-CSCF forwards the INVITE request message to the terminating network (Call ID #1). After processing at CS/PS intermediate nodes, the resulting message is sent to UE #1.
- 8. The response 200 OK is transmitted to CS/PS intermediate nodes.
- 9. After processing at CS/PS intermediate nodes, the 200 OK message is sent to S-CSCF.
- Upon reception of the final response, the S-CSCF in the originating network sends an Accounting-Request with Accounting-Record-Type indicating START\_RECORD to record SCC call routing and start of a user session/media component in the S-CSCF CDR.
- 11-12. The CDF from the Originating network opens an S-CSCF CDR related to the Access leg and acknowledges the reception of the data.
- 13. Same as 9 but for SCC AS (Access leg)
- 14. Same as 10 but for the SCC AS (Access leg)
- 15-16. Same as 11-12 but opening a SCC AS CDR related to the Access leg
- 17. Same as 9 but for SCC AS (Remote leg)
- 18. Same as 10 but for the SCC AS (Remote leg)
- 19-20. Same as 11-12 but opening a SCC AS CDR (Remote leg)
- 21. Same as 10 but for the S-CSCF (Remote leg)
- 22-23. Same as 11-12 but opening a S-CSCF CDR (Remote leg)
- 24. The final response to SIP Invite (Call ID #2) is transmitted.
- 5.2.2.1.13.4 UE terminating call (PS and CS combined origination)

In this flow, Call-ID #1 is for PS access leg, Call-ID #1' for CS access leg and Call-ID #2 for remote leg.



Terminating UE#2 home network

Figure 5.2.2.1.13.4-1: Message Sequence Chart UE terminating call

- 1. UE-2 sends INVITE to UE-1 to establish a session with both speech and non-speech components.
- 2. The S-CSCF executes any service logic as appropriate.
- 3. The S-CSCF sends the INVITE to the SCC AS. The SCC AS identifies that this access leg has to be correlated to a subsequent access leg based on the ST information in the INVITE.
- 4. The session is anchored at the SCC AS. Based on operator policy and on information indicating that UE-1 is accessible over both the PS and CS domains, the SCC AS decides to split the session over PS and CS domains. This behaviour is similar to the behaviour of a CSI AS specified in TS 23.279.
- 5~6. The SCC AS sends INVITE for the non-speech part of the session. The INVITE contains STI information indicating that the speech component will be established from the CS domain.
- 7~8. The SCC AS sends INVITE for the speech part of the session and the S-CSCF forwards the INVITE to the ICS/Interworking nodes.
- 9. The ICS/Interworking nodes set up call to UE-1 with CS bearer.
- 10~18. A 200 OK response is sent to the S-CSCF. The speech and non-speech part of the session is established.
- 11. Upon reception of the response, the S-CSCF in the originating network sends an *Accounting-Request* with *Accounting-Record-Type* indicating START\_RECORD to record SCC call routing and start of a user session/media component in the S-CSCF CDR.
- 12-13. The CDF from the Originating network opens an S-CSCF CDR related to the PS Access leg and acknowledges the reception of the data.
- 14. Same as 10 but for SCC AS (Access leg)
- 15. Same as 11 but for the SCC AS (Access leg)
- 16-17. Same as 12-13 but opening a SCC AS CDR related to the PS Access leg.
- Upon reception of the response, the S-CSCF in the originating network sends an Accounting-Request with Accounting-Record-Type indicating START\_RECORD to record SCC call routing and start of a user session/media component in the S-CSCF CDR.
- 20-21. The CDF from the Originating network opens an S-CSCF CDR related to the CS Access leg and acknowledges the reception of the data.
- 22. Same as 10 but for SCC AS (Access leg)
- 23. Same as 11 but for the SCC AS (Access leg)
- 24-25. Same as 12-13 but opening a SCC AS CDR related to the CS Access leg.
- 26. Same as 10 but for S-CSCF (Remote leg)
- 27. Same as 11 but for the SCC AS (Remote leg)
- 28-29. Same as 12-13 but opening a SCC AS CDR for the Remote leg.
- 30. Same as 11 but for the S-CSCF (Remote leg)
- 31-32. Same as 12-13 but opening a S-CSCF CDR for the Remote leg.
- 33. The 200 OK response is sent to the UE #2.
- 5.2.2.1.13.5 Session transfer from PS to CS

In this flow, Call-ID #1 is for PS access leg, Call-ID #1' for CS access leg and Call-ID #2 for remote leg.

42

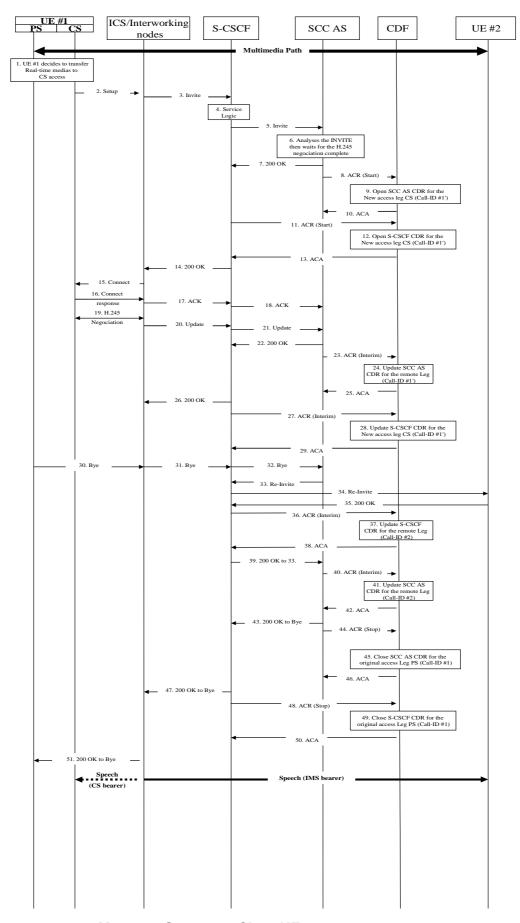


Figure 5.2.2.1.13.5-1: Message Sequence Chart UE Domain Transfer PS access to CS access.

The user is engaged in an active multimedia session with UE-2 viaPS access.

- 1-2. UE-1 originates a multimedia call in the CS domain including the STN information to request the real time media transfer to CS access.
- 3. The ICS intermediate Nodes convert the request into IMS SIP format and then forward the converted request to the S-CSCF.
- 4. The S-CSCF invokes the SCC Application as the first Application Server of any Application Servers that need to remain in the path of the call after session transfer.
- 5. The S-CSCF forwards the INVITE to the SCC Application over the ISC interface.
- 6-7. The SCC Application analyses the INVITE to derive that the INVITE is a request to transfer a multimedia session with video and voice media components to the CS domain. In order to avoid the service interruption of CS multimedia call the SCC Application firstly completes the CS leg establishment by sending 200 OK responses to the transfer request and waits for the H.245 negotiation completion and receives ACK request.
- 8-10. Upon generation of the 200 OK response, the SCC AS in the home IMS of the originating SCC user sends an *Accounting-Request* with Accounting-Record-Type indicating START\_RECORD to record start of a user session in the SCC AS-CDR for Call-ID #1'. The CDF from the originating network opens an AS CDR and acknowledges the reception of the data.
- 11-13. Upon generation of the 200 OK response, the S-CSCF in the home IMS of the originating SCC user sends an *Accounting-Request* with Accounting-Record-Type indicating START\_RECORD to record start of a user session in the S-CSCF-CDR for Call-ID #1'.. The CDF from the originating network opens an S-CSCF CDR and acknowledges the reception of the data.
- 14. The 200 OK response is sent to the S-CSCF.
- 15. The 200 OK response is converted by the ICS/Interworking nodes in CS format.
- 16-18. The UE #1 acknowledges by sending an ACK message to the SCC AS.
- 19. UE and MGCF/MGW starts in band H245 negotiation.
- 20-22,26. After the H245 negotiation is done, MGCF sends Update towards SCC AS and receives 200 OK response.
- 23-25. At Access Leg update the SCC AS in the originating network sends Accounting-Request with Accounting-Record-Type indicating INTERIM\_RECORD to record update of a session in the SCC AS CDR for Call-ID #1'.
- 27-29. At Access Leg update the S-CSCF in the originating network sends Accounting-Request with Accounting-Record-Type indicating INTERIM\_RECORD to record update of a session in the S-CSCF CDR for Call-ID #1'.
- 30-32. The UE-1 initiates to release the old access leg after the completion of the H.245 in-band negotiation procedure. The release request is forwarded to the SCC Application.
- 33-35. The SCC AS sends a re-INVITE to the Remote UE to update the media components of the previous dialog. Remote UE answers by a 200 OK message.
- 36-38. At Access Leg update the S-CSCF in the originating network sends Accounting-Request with Accounting-Record-Type indicating INTERIM\_RECORD to record update of a session in the S-CSCF CDR for Call-ID #2.
- 39. The S-CSCF answers to the INVITE message in 33.
- 40-42. At Access Leg update the SCC AS sends Accounting-Request with Accounting-Record-Type indicating INTERIM\_RECORD to record update of a session in the SCC AS CDR for Call-ID #2.
- 43,47,51. The SCC Application acknowledges the BYE request with a 200 OK response.
- 44-46. At session termination the SCC AS sends *Accounting-Request* with *Accounting-Record-Type* indicating STOP\_RECORD to record stop of a session and stop of a media component in the SCC AS CDR. This CDR may be generated with special handling. One example of special handling is to zero rate the IMS resource usage for the Access leg establishment.

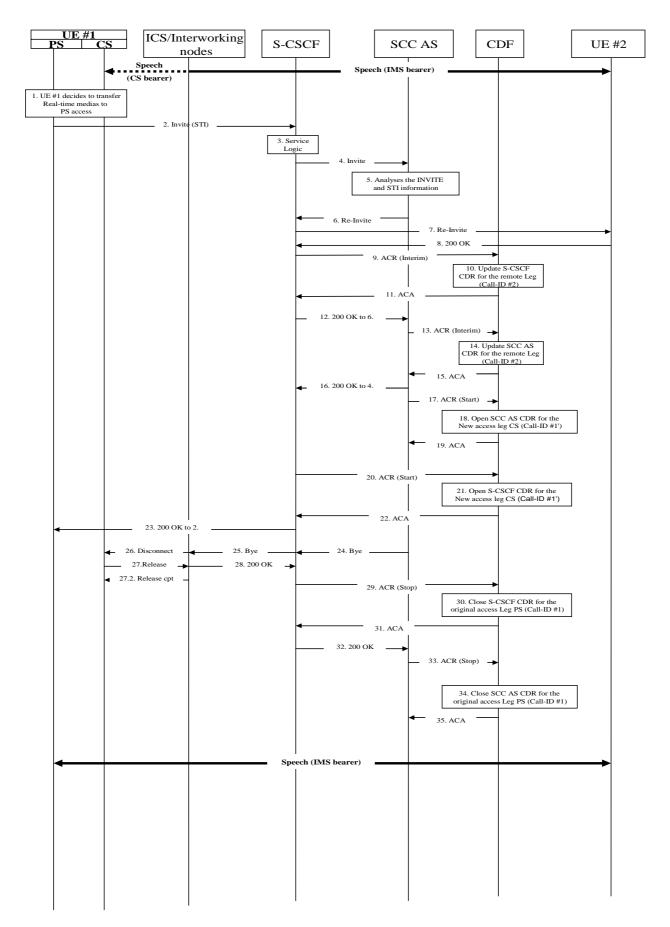
48-50. Same as 38-40, but for closing the S-CSCF CDR related to the initial Access leg. This CDR may be generated with special handling. One example of special handling is to zero rate the IMS resource usage for Access leg establishment. This can be performed using the correlation mechanism with the SCC AS CDR for Access leg.

#### 5.2.2.1.13.6 Session transfer from CS to PS

In this flow, Call-ID #1 is for PS access leg, Call-ID #1' for CS access leg and Call-ID #2 for remote leg.

#### 3GPP TS 32.260 version 9.5.0 Release 9

#### 45





The user is engaged in an active multimedia session with UE-2 via CS access.

- 1. UE-1 originates a call in the PS domain including the STI to request the multimedia session transfer to PS access in conjunction with CS access.
- 2. The session establishment request is routed to the S-CSCF by the P-CSCF.
- 3. The S-CSCF invokes the SCC Application as the first Application Server of any Application Servers that need to remain in the path of the call after session transfer.
- 4. The S-CSCF forwards the INVITE to the SCC Application over the ISC interface.
- 5. The SCC Application analyses the INVITE to derive that the INVITE is a request to transfer a multimedia session with video and voice media components to the PS domain.
- 6-8. The SCC AS sends a re-INVITE to the Remote UE to update the media components of the previous dialog. Remote UE answers by a 200 OK message.
- 9-11. At Access Leg update the S-CSCF in the originating network sends Accounting-Request with Accounting-Record-Type indicating INTERIM\_RECORD to record update of a session in the S-CSCF CDR.
- 12. The S-CSCF answers to the INVITE message in 6.
- 13-15. At Access Leg update the SCC AS sends Accounting-Request with Accounting-Record-Type indicating INTERIM\_RECORD to record update of a session in the SCC AS CDR.
- 16. The SCC AS answers to the INVITE message in 4.
- 17-19. Upon generation of the final response, the SCC AS in the home IMS of the originating SCC user sends an *Accounting-Request* with Accounting-Record-Type indicating START\_RECORD to record start of a user session in the SCC AS-CDR. The CDF from the originating network opens an AS CDR and acknowledges the reception of the data..
- 20-22. Upon generation of the final response, the S-CSCF in the home IMS of the originating SCC user sends an *Accounting-Request* with Accounting-Record-Type indicating START\_RECORD to record start of a user session in the S-CSCF-CDR. The CDF from the originating network opens an S-CSCF CDR and acknowledges the reception of the data.
- 23. The S-CSCF answers to the INVITE message in 2.
- 24-28-32. The UE-1 initiates to release the old access leg. The release request is forwarded to the SCC Application. The SCC Application acknowledges the BYE request with a 200 OK response.
- 29-31.At session termination the S-CSCF sends *Accounting-Request* with *Accounting-Record-Type* indicating STOP\_RECORD to record stop of a session and stop of a media component in the S-CSCF CDR. This CDR may be generated with special handling. One example of special handling is to zero rate the IMS resource usage for the Access leg establishment.
- 33-35. Same as 38-40, but for closing the SCC AS CDR related to the initial Access leg. This CDR may be generated with special handling. One example of special handling is to zero rate the IMS resource usage for Access leg establishment. This can be performed using the correlation mechanism with the SCC AS CDR for Access leg.

#### 5.2.2.1.13.7 Session transfer from PS to (CS+PS)

In this flow, Call-ID #1 is for PS2 access leg, Call-ID #1' for PS1 access leg, Call-ID #1" for CS access leg and Call-ID #2 for remote leg.

47

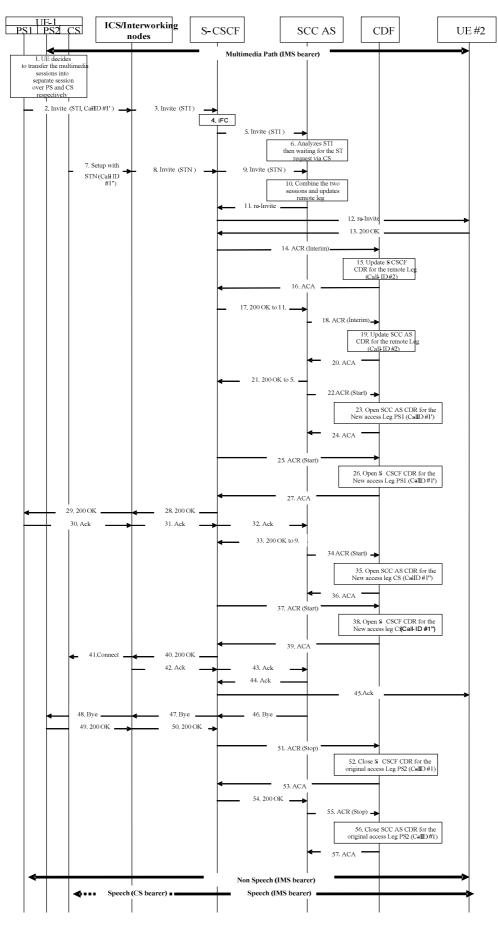


Figure 5.2.2.1.13.7-1: Message Sequence Chart UE Domain Transfer PS2 access to PS1 and CS access.

- 1-2. UE-1 originates a call in the PS1 domain including the STI to request the multimedia session transfer to PS1 access in conjunction with CS access.
- 3. The session establishment request is routed to the S-CSCF by the P-CSCF.
- 4. The S-CSCF invokes the SCC Application as the first Application Server of any Application Servers that need to remain in the path of the call after session transfer.
- 5. The S-CSCF forwards the INVITE to the SCC Application over the ISC interface.
- 6. The SCC Application analyses the STI and decides to wait for the session transfer request in CS access.
- 7. UE-1 origins a CS call including STN to indicate to the network that this is a session transfer request.
- 8. The ICS intermediate Nodes convert the request into IMS SIP format and then forward the converted request to the S-CSCF.
- 9. The S-CSCF forwards the INVITE to the SCC Application over the ISC interface.
- 10. The SCC Application correlates the two requests and decides to update the Remote leg.
- 11-13. The SCC AS sends a re-INVITE to the Remote UE to modify the media components of the existing dialog identified in the REFER request. The re-INVITE proposes new SDP parameters based on the parameters received from UE-2 in step 6 When the Remote UE receives the new media parameters, it returns an answer and starts the reception/transmission of these media components.
- 14-16. At Access Leg update the S-CSCF in the originating network sends Accounting-Request with Accounting-Record-Type indicating INTERIM\_RECORD to record update of a session in the S-CSCF CDR.
- 17. The S-CSCF answers to the INVITE message in 11.
- 18-20. At Access Leg update the SCC AS sends Accounting-Request with Accounting-Record-Type indicating INTERIM\_RECORD to record update of a session in the SCC AS CDR.
- 21. The S-CSCF answers to the INVITE message in 5.
- 22-24. Upon generation of the final response, the SCC AS in the home IMS of the originating SCC user sends an *Accounting-Request* with Accounting-Record-Type indicating START\_RECORD to record start of a user session in the SCC AS-CDR for Call-ID #1'. The CDF from the originating network opens an AS CDR and acknowledges the reception of the data.
- 25-27. Upon generation of the final response, the S-CSCF in the home IMS of the originating SCC user sends an *Accounting-Request* with Accounting-Record-Type indicating START\_RECORD to record start of a user session in the S-CSCF-CDR for Call-ID #1'. The CDF from the originating network opens an S-CSCF CDR and acknowledges the reception of the data.
- 28-29. The S-CSCF accepts session continuity message from the Remote UE by sending a 200 OK response (for the PS1 INVITE message).
- 30-32. UE-1 sends an ACK response to the SCC AS.
- 33. The S-CSCF answers to the INVITE message in 9.
- 34-36. Upon generation of the final response, the SCC AS in the home IMS of the originating SCC user sends an *Accounting-Request* with Accounting-Record-Type indicating START\_RECORD to record start of a user session in the SCC AS-CDR for Call-ID #1". The CDF from the originating network opens an AS CDR and acknowledges the reception of the data.
- 37-39. Upon generation of the final response, the S-CSCF in the home IMS of the originating SCC user sends an *Accounting-Request* with Accounting-Record-Type indicating START\_RECORD to record start of a user session in the S-CSCF-CDR for Call-ID #1". The CDF from the originating network opens an S-CSCF CDR and acknowledges the reception of the data.
- 40-41. The S-CSCF accepts session continuity message from the Remote UE by sending a 200 OK response (for the CS INVITE message).

42-44. UE-1 sends an ACK response to the S-CSCF.

45. Once acknowledgment has been received for the both leg, the ACK message is sent to the remote UE.

46-48. The SCC Application initiates to release the old access leg

- 49-50. The UE answers by a 200 OK message to the S-CSCF.
- 51-53. At session termination the S-CSCF sends *Accounting-Request* with *Accounting-Record-Type* indicating STOP\_RECORD to record stop of a session and stop of a media component in the S-CSCF CDR. This CDR may be generated with special handling. One example of special handling is to zero rate the IMS resource usage for the Access leg establishment.
- 54. The S-CSCF sends a 200 OK message to the SCC AS the releasing of the old access leg.
- 55-57. Same as 51-53, but for closing the SCC AS CDR related to the initial Access leg. This CDR may be generated with special handling. One example of special handling is to zero rate the IMS resource usage for Access leg establishment.
- 5.2.2.1.13.8 Session transfer from (CS+PS) to PS

In this flow, Call-ID #1 is for PS2 access leg, Call-ID #1' for CS access leg, Call-ID #1" for PS1 access leg and Call-ID #2 for remote leg.

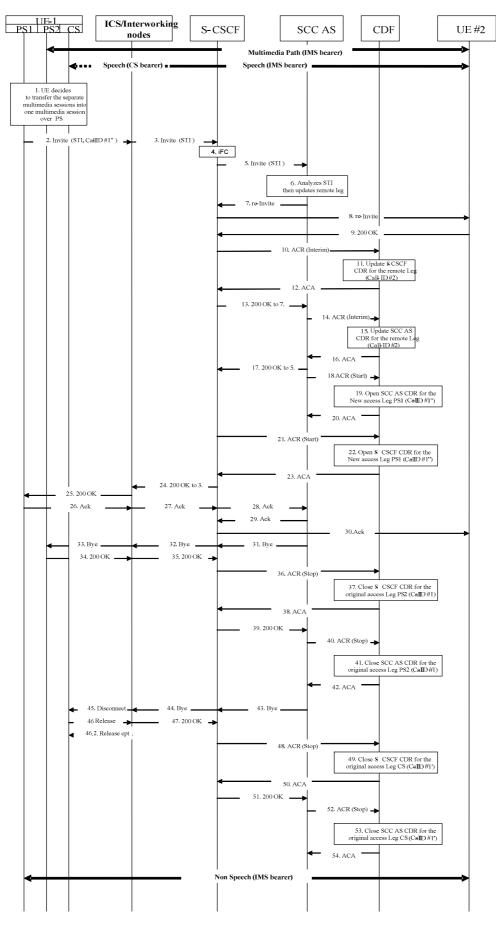


Figure 5.2.2.1.13.8-1: Message Sequence Chart UE Domain Transfer PS2 access and CS access to PS1 access

- 1-2. UE-1 originates a call in the PS1 domain including the STI to request the multimedia session transfer to PS1 access.
- 3. The session establishment request is routed to the S-CSCF by the P-CSCF.
- 4. The S-CSCF invokes the SCC Application as the first Application Server of any Application Servers that need to remain in the path of the call after session transfer.
- 5. The S-CSCF forwards the INVITE to the SCC Application over the ISC interface.
- 6. The SCC Application analyses the STI and decides to update the Remote leg.
- 7-9. The SCC AS sends a re-INVITE to the Remote UE to modify the media components of the existing dialog identified in the REFER request. The re-INVITE proposes new SDP parameters based on the parameters received from UE-2 in step 6 When the Remote UE receives the new media parameters, it returns an answer and starts the reception/transmission of these media components.
- 10-12. At Access Leg update the S-CSCF in the originating network sends Accounting-Request with Accounting-Record-Type indicating INTERIM\_RECORD to record update of a session in the S-CSCF CDR.
- 13. The S-CSCF answers to the INVITE message in 7.
- 14-16. At Access Leg update the SCC AS sends Accounting-Request with Accounting-Record-Type indicating INTERIM\_RECORD to record update of a session in the SCC AS CDR.
- 17. The SCC AS answers to the INVITE message in 5.
- 18-20. Upon generation of the final response, the SCC AS in the home IMS of the originating SCC user sends an *Accounting-Request* with Accounting-Record-Type indicating START\_RECORD to record start of a user session in the SCC AS-CDR. The CDF from the originating network opens an AS CDR and acknowledges the reception of the data
- 21-23. Upon generation of the final response, the S-CSCF in the home IMS of the originating SCC user sends an *Accounting-Request* with Accounting-Record-Type indicating START\_RECORD to record start of a user session in the S-CSCF-CDR. The CDF from the originating network opens an S-CSCF CDR and acknowledges the reception of the data.
- 24. The S-CSCF answers to the INVITE message in 3.
- 25 The 200 OK message is sent to UE #1.
- 26-30. UE-1 sends an ACK response to the S-CSCF. The ACK message is sent to the remote UE.
- 31-35. The source Access Leg 2(which is one of the Access Legs previously established over PS2) is released by the SCC Application in this example, however the UE-1 may initiate to release the source Access Leg 2.
- 36-38. At session termination the S-CSCF sends *Accounting-Request* with *Accounting-Record-Type* indicating STOP\_RECORD to record stop of a session and stop of a media component in the S-CSCF CDR for Call-ID #1. This CDR may be generated with special handling. One example of special handling is to zero rate the IMS resource usage for the Access leg establishment.
- 39. The S-CSCF answers to the BYE message in 31.
- 40-42. At session termination the SCC AS sends *Accounting-Request* with *Accounting-Record-Type* indicating STOP\_RECORD to record stop of a session and stop of a media component in the SCC AS CDR for the Call-ID #1. This CDR may be generated with special handling. One example of special handling is to zero rate the IMS resource usage for the Access leg establishment.
- 43-47. The SCC Application initiates to release the old access leg via CS access in this example, however the UE-1 may initiate to release the source Access Leg.
- 48-50. Same as 36-38, but for closing the S-CSCF CDR related to the Call-ID #1'. This CDR may be generated with special handling. One example of special handling is to zero rate the IMS resource usage for Access leg establishment. This can be performed using the correlation mechanism with the SCC AS CDR for Access leg.
- 51. The S-CSCF answers to the BYE message in 43.

52-54. Same as 40-42, but for closing the SCC AS CDR related to the Call-ID #1'. This CDR may be generated with special handling. One example of special handling is to zero rate the IMS resource usage for Access leg establishment. This can be performed using the correlation mechanism with the SCC AS CDR for Access leg.

### 5.2.2.1.14 Initiating Alternate Charged Party Call

The following figure shows the case where a call with an alternate charged party is successfully initiated.

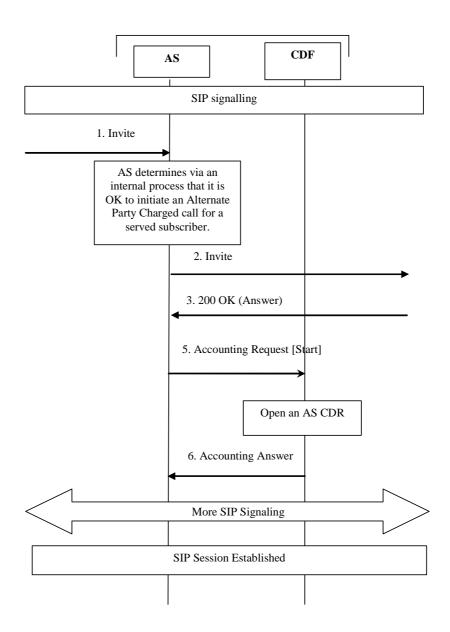
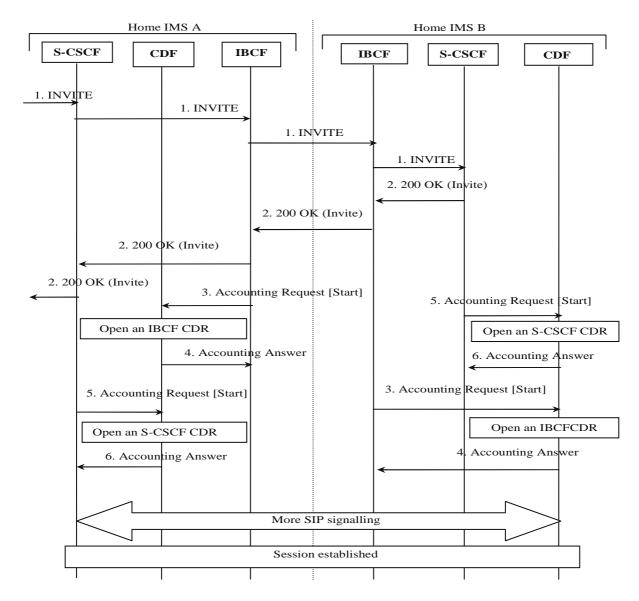


Figure 5.2.2.1.14-1: Successful Initiation of Alternate Party Charging

- 1. The AS receives a SIP Invite.
- 2. After determining that Alternate Charged Party is supported, the AS initiates an Invite with an "Alternate Party Identity" for charging. The method for determination of the alternate charged party includes accessing subscriber data and doing a security assessment.
- 3. The terminating side issues a 200 OK (Answer), to AS.
- 4. The AS sends a 200 OK.
- 5. The AS sends an accounting request to the CDF.
- 6. The CDF opens a CDR with the Subscription-ID for the Alternate Charged Party and sends an accounting answer to the AS.
- 7. The session is established.

#### 5.2.2.1.15 Session Establishment via IBCF to S-CSCF - IMS Initiated

The following figure shows the Diameter transactions that are required between IBCF, S-CSCF and CDF in each IMS network during session establishment.



#### Figure 5.2.2.1.15-1: Message Sequence Chart for IMS Initiated Session Establishment via IBCF

1. The session is originated in Home IMS A, and an INVITE is sent through to Home IMS B via IBCFs.

- 2. All of the IMS network entities respond with successful 200 OK to the Invite.
- 3. Upon reception of the answer message, the IBCFs send an *Accounting-Request* with
- Accounting-Record-Type to the CDF in each IMS indicating START\_RECORD to record start of a user session and start of a media component in the IBCF and CDRs.
- 4 The CDF in each IMS acknowledges the reception of the data and opens an IBCF CDR
- 5. Upon reception of the answer message, the S-CSCFs send an *Accounting-Request* with *Accounting-Record-Type* to the CDF in each IMS indicating START\_RECORD to record start of a user session and start of a media component in the and S-CSCF.
- 6 The CDF in each IMS acknowledges the reception of the data and opens an S-CSCF CDR.
- 7. The session is established.

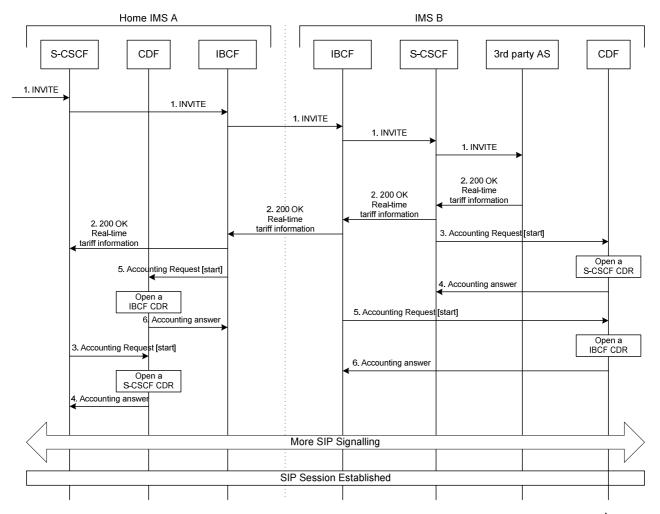
#### 5.2.2.1.16 AS Related Procedures - AS Acting as a MMTel AS.

For details on charging at AS acting as an MMTel server, providing service such as CDIV, CONF and TIP/TIR, see the TS 32.275 [35].

# 5.2.2.1.17 Session Establishment via IBCF to a third party AS providing tariff information in real time (RTTI)

The following figure shows the Diameter transactions that are required between S-CSCF, IBCF and CDF, in each IMS network, during session establishment. It represents a charging interconnect scenario where the third party AS (located in another network) provides e.g. value-added service and real time tariff information according to TS 29.658 [206].

# Editor's Note: The interconnect scenario between IMS network and PSTN (involving MGCF rather than IBCF) is FFS.



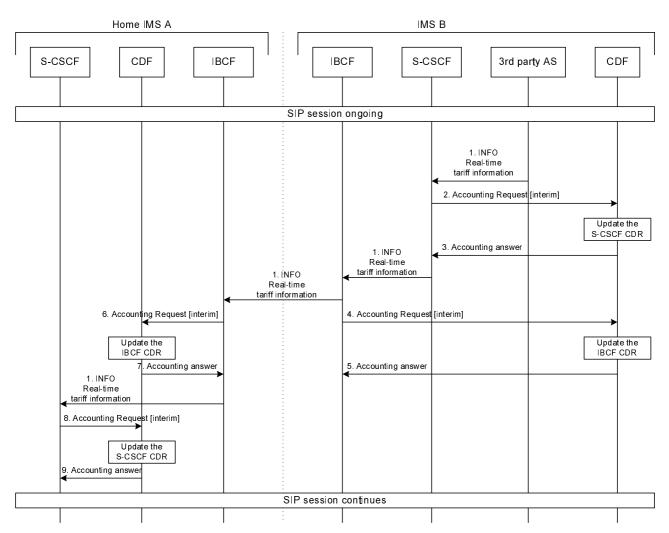
# Figure 5.2.2.1.17-1: Message Sequence Chart for IMS Initiated Session Establishment with a 3<sup>rd</sup> party AS providing real-time tariff information (RTTI)

- 1. The session is initiated.
- 2. The destination (third party AS) answers with successful 2000K to the INVITE. The third party AS includes a real time tariff information within the 2000K response.
- 3. Upon reception of the final response, the S-CSCF sends an *Accounting-Request* with *Accounting-Record-Type* indicating START\_RECORD to record start of a user session and start of a media component in the S-CSCF.
- 4 The CDF in each IMS network acknowledges the reception of the data and opens an S-CSCF CDR.
- 5. Upon reception of the 200 OK message, the IBCFs send an *Accounting-Request* with *Accounting-Record-Type* to the CDF in each IMS indicating START\_RECORD to record start of a user session and start of a media component in the IBCF.

6 The CDF in each IMS acknowledges the reception of the data and opens an IBCF CDR.

5.2.2.1.18 Third party AS providing tariff information in real time (RTTI) during the session

The following figure shows the Diameter transactions that are required between S-CSCF, IBCF and CDF, in each IMS network, when a third party AS (located in another network) involved in the session provides e.g. value-added service and real time tariff information according to TS 29.658 [206] during the session.



# Figure 5.2.2.1.18-1: Message Sequence Chart for third party AS providing tariff information in real time (RTTI) during the session

The third party AS includes an RTTI within a SIP INFO and sends the message to the originating 1. party. 2. Upon reception of the INFO embedding RTTI, the S-CSCF sends an Accounting-Request with Accounting-Record-Type indicating INTERIM\_RECORD to record tariff information in the CDR. 3. The CDF acknowledges the reception of the data and updates the S-CSCF CDR. Upon reception of the INFO embedding RTTI, the IBCF sends an Accounting-Request with 4 Accounting-Record-Type indicating INTERIM\_RECORD to record tariff information in the CDR. The CDF acknowledges the reception of the data and updates the IBCF-CDR. 5. Upon reception of the INFO embedding RTTI, the IBCF sends an Accounting-Request with 6. Accounting-Record-Type indicating INTERIM\_RECORD to record tariff information in the CDR. 7. The CDF acknowledges the reception of the data and updates the IBCF-CDR. Upon reception of the INFO embedding RTTI, the S-CSCF sends an Accounting-Request with 8. Accounting-Record-Type indicating INTERIM\_RECORD to record tariff information in the CDR. 9. The CDF acknowledges the reception of the data and updates the S-CSCF CDR.

### 5.2.2.2 Message Flows - Error Cases and Scenarios

This clause describes various error cases and how these should be handled. The error cases are grouped into the following categories:

- Failure in SIP Related Procedures:
  - Session Related Error Scenarios;
  - Session Unrelated Error Scenarios.
- Errors in Diameter (Accounting) Related Procedures.

#### 5.2.2.2.1 Session Related SIP Procedures- Reception of SIP error messages

A SIP session is closed abnormally by the reception of a BYE message indicating the reason for such termination.

In this case, an ACR [Stop] message that includes an appropriate error indication is sent.

#### 5.2.2.2.2 Session Related SIP Procedures - SIP session failure

All nodes involved in the SIP session are expected to exercise some kind of session supervision. In case a node detects an error in the SIP session, such as a timeout or the occurrence of an invalid SIP message that results in the inability to maintain the session, this IMS node will generate a BYE message towards both ends of the connection.

The node that sent the BYE to trigger session termination identifies the cause of the failure in the ACR [Stop] towards the CDF. All other nodes, i.e. those that receive the BYE, are not aware of an error, and therefore they treat this situation as any normal SIP session termination.

#### 5.2.2.2.3 Session Unrelated SIP procedures

As described in clause 5.1.2.1.2, a session unrelated SIP procedure may either be completed with the reception of a 200OK, or a SIP error message. If the latter occurs, i.e. there is a failure in the procedure, the ACR [Event] sent towards the CDF includes an appropriate error indication.

### 5.2.2.2.4 CDF Connection Failure

When the connection towards the primary CDF is broken, the process of sending accounting information should continue towards a secondary CDF (if such a CDF is configured). For further CDF connection failure functionality, see clause "*Transport Failure Detection*" in IETF RFC 3588 [401].

If no CDF is reachable the network element may buffer the generated accounting data in non-volatile memory. Once the CDF connection is working again, all accounting messages stored in the buffer is sent to the CDF, in the order they were stored in the buffer.

#### 5.2.2.2.5 No Reply from CDF

In case an IMS node does not receive an ACA in reply to an ACR, it may repeat the ACR message. The waiting time until a repetition is sent, and the maximum number of repetitions are both configurable by the operator. When the maximum number of repetitions is reached and still no ACA reply has been received, the IMS node executes the CDF connection failure procedure as specified above.

If retransmitted ACRs are sent, they are marked with the T-flag as described in IETF RFC 3588 [401], in order to allow duplicate detection in the CDF, as specified in the next clause.

#### 5.2.2.2.6 Duplicate Detection

A Diameter client marks possible duplicate request messages (e.g. retransmission due to the link failover process) with the T-flag as described in IETF RFC 3588 [401].

If the CDF receives a message that is marked as retransmitted and this message was already received, then it discards the duplicate message. However, if the original of the re-transmitted message was not yet received, it is the information

in the marked message that is taken into account when generating the CDR. The CDRs are marked if information from duplicated message(s) is used.

#### 5.2.2.2.7 CDF Detected Failure

The CDF closes a CDR when it detects that expected Diameter ACRs for a particular SIP session have not been received for a period of time. The exact behaviour of the CDF is operator configurable.

## 5.2.3 CDR generation

Editor's Note: FFS

# 5.2.4 GTP' record transfer flows

GTP' is not used between CDF and CGF in IP Multimedia subsystem, because CDF and CGF are combined into CCF (see clause 4).

Text should be copied from the middle tear template section.

# 5.2.5 Bi CDR file transfer

The CGF will receive charging events from each AS involved in a SIP dialog. This may result in multiple CDRs, some of these CDRs may be redundant for billing purposes. When preparing these CDRs for the BD, the CGF may elect not to send some CDRs or may perform consolidation before transfer based on the operator's configuration.

# 5.3 IMS Online Charging Scenarios

### 5.3.1 Basic Principles

IMS online charging uses the Credit Control application that is specified in TS 32.299 [50].

Three cases for online charging are distinguished:

- Immediate Event Charging (IEC); and
- Event Charging with Unit Reservation (ECUR), and
- Session Charging with Unit Reservation (SCUR)

Both stage 2 and stage 3 mechanisms for the three cases for online charging are detailed in TS 32.299 [50].

In the case of Immediate Event Charging (IEC), granting units to the IMS network element is performed in a single operation that also includes the deduction of the corresponding monetary units from the subscriber's account. The charging process is controlled by the corresponding credit control request which is sent for a given credit control event.

In contrast, Event Charging with Unit Reservation (ECUR) also includes the process of requesting, reserving, releasing and returning unused units for events. The deduction of the corresponding monetary units then occurs upon conclusion of the ECUR transaction. In this case, the credit control request is used to control the credit control session.

Session Charging with Unit Reservation (SCUR) is used for credit control of sessions. SCUR also includes the process of requesting, reserving, releasing and returning unused units for sessions, and the deduction of the corresponding monetary units. During a SIP session there can be repeated execution of unit reservation and debit operations as specified in TS 32.299 [50].

The IMS network element may apply IEC, where CCR Event messages are generated, or ECUR, using CCR Initial, and Termination or SCUR. The decision whether to apply IEC, ECUR or SCUR is based on the service and/or operator's policy.

The CTF uses CCR Initial, Update, Terminate in procedures related to successful SIP sessions. It uses CCR Events for unsuccessful SIP sessions and for session unrelated procedures. Further details are specified in the tables below.

It is operator configurable in the nodes for which SIP method a *Credit Control Request* is sent. The table below describes all possible CCRs that might be sent from an IMS GWF or an MRFC or an application server.

It is configurable for the operators to enable or disable the generation of a CCR message by the IMS node in response to a particular "Triggering SIP Method".

Table 5.3.1.1: Credit Control Request Messages	Triggered by SIP Methods for IMS-GWF or AS
--	--

Diameter Message	Triggering SIP Method
CCR [Initial]	SIP INVITE (SCUR)
	SIP NOTIFY (ECUR)
	SIP MESSAGE (ECÚR)
	SIP REGISTER (ECUR)
	SIP SUBSCRIBE (ECUR)
	SIP REFER (ECUR)
	SIP PUBLISH (ECUR)
CCR [Update]	SIP 200 OK acknowledging a SIP INVITE, RE-INVITE or SIP UPDATE [e.g. change in media components] (SCUR)
	RE-INVITE or SIP UPDATE [e.g. change in media components] (SCUR)
	Expiration of quota, Validity time expiry or other authorization triggers (quota threshold reached,). (SCUR)
	Any SIP message (except those triggering a CCR INITIAL or those not covered by the above triggers for CCR UPDATE) conveying a SDP offer or its associated SDP answer before SIP session establishment (SCUR)
	SIP 1xx provisional response, mid-dialog requests, mid-dialog responses and SIP INFO embedding RTTI XML body
	SIP Response (4xx, 5xx or 6xx), indicating an unsuccessful SIP RE-INVITE or SIP UPDATE (SCUR)
CCR	SIP BYE message (both normal and abnormal session termination cases) (SCUR)
[Terminate]	SIP 200 OK acknowledging non-session related SIP messages (ECUR)
	Aborting a SIP session set-up procedure, using an internal trigger, or a SIP CANCEL.(SCUR/ECUR)
	Deregistration (see NOTE) (SCUR/ECUR)
	SIP Final Response 2xx (including 202 response to REFER, except SIP 200 OK) (ECUR)
	SIP Final/Redirection Response 3xx (SCUR/ECUR)
	SIP Final Response (4xx, 5xx or 6xx), indicating an unsuccessful SIP session set-up procedure (SCUR)
	SIP Final Response (4xx, 5xx or 6xx), indicating an unsuccessful session-unrelated procedure (ECUR)
CCR [Event]	SIP NOTIFY (IEC)
	SIP MESSAGE (IEC)
	SIP REGISTER (IEC)
	SIP SUBSCRIBE (IEC)
	SIP REFER (IEC)
	SIP PUBLISH (IEC)
	SIP Final Response (4xx, 5xx or 6xx), indicating an unsuccessful session-unrelated procedure (IEC)

#### Table 5.3.1.2: Credit Control Request messages triggered by SIP Methods for MRFC

Diameter	Triggering SIP Method
Message	
CCR [Initial]	SIP INVITE(SCUR) for initiating a multimedia ad hoc conferencing session
CCR [Update]	SIP RE-INVITE or SIP UPDATE[e.g. change in media components](SCUR)
	SIP BYE message
	Expiration of AVP[Acct-Interim-Interval](SCUR)
CCR [Terminate]	SIP BYE message(both normal and abnormal session termination cases)(SCUR)
	SIP Final Response with error codes 4xx, 5xx or 6xx indicating termination of an ongoing
	session(SCUR)
	SIP CANCEL(SCUR)
CCR [Event]	SIP Final/Redirection Response 3xx
	SIP Final Response with error codes 4xx, 5xx or 6xx indicating termination of an ongoing
	session(IEC)
	SIP CANCEL, indicating abortion of a SIP session set-up
	SIP REFER(IEC)
	SIP SUBSCRIBE(IEC)

NOTE: To the extent possible alignment with the IETF RFC 4006 [402] is planned.

# 5.3.2 Diameter Message Flows and Types

This clause describes the message flows for the event charging procedures on the Ro interface. The IMS functions providing online charging *via* the Ro interface are the S-CSCF with IMS GWF, the AS and the MRFC.

NOTE: The following subclauses only show the scenarios of the S-CSCF with IMS-GWF case and the AS case. The scenarios of the MRFC are FFS.

# 5.3.2.1 Immediate Event Charging (IEC)

This clause provides the details of the "Debit Units" operation specified in TS 32.299 [50].

#### 5.3.2.1.1 Message Flows - Successful Cases and Scenarios

#### 5.3.2.1.1.1 IEC – Debit Units Operation

The transactions that are required on the Ro interface in order to perform IEC with Debit Units operations are carried out as described in TS 32.299 [50] where "CTF" refers to IMS network element. The Debit Units operation may alternatively be carried out prior to, concurrently with or after service/content delivery. The IMS network element must ensure that the requested service execution is successful, when this scenario is used.

Editor's Note: Must be aligned with TS 32.299 [50].

62

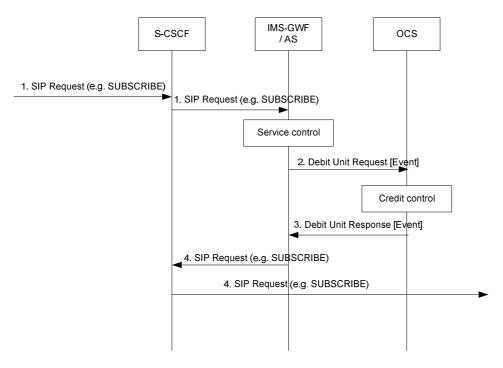
#### 5.3.2.1.1.2 Scenarios

The following figure shows the Diameter credit control transactions that are required between the IMS-GWF/AS and the OCS for session-unrelated IMS procedures, i.e. those that relate to the CCR [Event], as listed in Table 5.3.1.

SIP messages and Diameter transactions associated with these charging scenarios are shown primarily for general information and to illustrate the charging triggers. They are not intended to be exhaustive and depend on the Diameter Credit Control Requests triggers configured by the operator.

#### Scenario 1: Successful session unrelated case

NOTE: The Debit Units operation is carried out prior to service/content delivery.



- 1) A session unrelated SIP Request (e.g. SUBSCRIBE) is received in the S-CSCF. The S-CSCF forwards this request to the IMS-GWF/AS.
- 2) The IMS-GWF/AS sends a Debit Unit Request (CC-Request-Type=EVENT\_REQUEST) to the OCS, requesting units in order to provide the service.
- 3) The OCS sends the Debit Unit Response to acknowledge the Debit Unit Request, granting the requested units.
- 4) The IMS-GWF/AS and the S-CSCF forward the SIP Request.

#### Figure 5.3.2.1.1.2-1 : Message Sequence Chart for Session-Unrelated Procedure

#### 5.3.2.1.2 Message Flows - Error Cases and Scenarios

This clause describes various error cases and how these should be handled.

The failure handling behaviour is locally configurable in the IMS network element. If the *Direct-Debiting-Failure-Handling* AVP is not used, the locally configured values are used instead.

#### 5.3.2.1.2.1 Reception of SIP Error Messages

If SIP errors in SIP response (4xx, 5xx or 6xx) occur during service delivery, as defined in TS 24.228 [202] and TS 23.218 [203], it is up to the IMS network element to determine to what extent the service was delivered before the error

occurred and act appropriately with respect to charging. This may imply that no units at all (or no more units) are debited.

#### 5.3.2.1.2.2 Debit Units Operation Failure

This case comprises situations where either no, or an erroneous response, is received from the OCS. The "no response" case is detected by the IMS network element when the connection supervision timer Tx expires (IETF RFC 4006 [402]) before a response *Credit-Control-Answer* (CCA) is received. The case of receiving an erroneous response implies that the IMS network element receives a *Credit-Control-Answer* (CCA), which it is unable to process, while Tx is running. The failure handling complies with the failure procedures for "Direct Debiting" scenario described in IETF RFC 4006 [402].

#### 5.3.2.1.2.3 Duplicate Detection

The detection of duplicate request is needed and must be enabled. To speed up and simplify as much as possible the duplicate detection, the all-against-all record checking should be avoided and just those records marked as potential duplicates need to be checked against other received requests (within a reasonable time window) by the receiver entity.

The IMS network element marks the request messages that are retransmitted after a link failover as possible duplicates with the T-flag as described in [201]. For optimized performance, uniqueness checking against other received requests is only necessary for those records marked with the T-flag received within a reasonable time window. This focused check is based on the inspection of the *Session-Id* and *CC-Request-Number* AVP pairs.

# 5.3.2.2 Event Charging with Unit Reservation (ECUR) and Session Charging with Unit Reservation (SCUR)

This clause provides the details of the "Reserve Units" and "Debit Units" operation specified in TS 32.299 [50].

#### 5.3.2.2.1 Message Flows - Successful Cases and Scenarios

#### 5.3.2.2.1.1 ECUR and SCUR - Reserve Units and Debit Units Operations

The transactions that are required on the Ro interface in order to perform ECUR/SCUR with Reserve Units and Debit Units operations is carried out as described in TS 32.299 [50] where "CTF" refers to an IMS network element. Multiple replications of both of these operations are possible.

#### 5.3.2.2.1.2 Expiration of Reservation Validity

This clause defines how reserved units are returned, if not used, within a reasonable time. It should be possible that both, reservation and SIP sessions are cancelled or only the reservation is cancelled without removing the SIP session.

#### 5.3.2.2.1.3 Scenarios

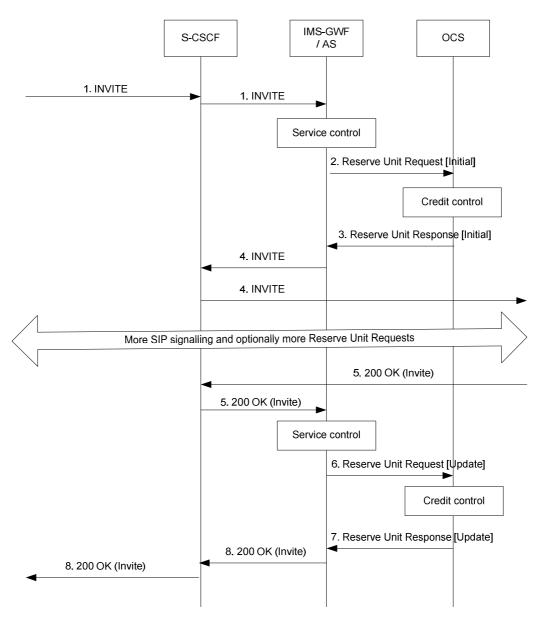
The following figure shows the Diameter credit control transactions that are required between the IMS-GWF/AS and the OCS for session-related and session-unrelated IMS procedures.

The SIP messages and Diameter transactions associated with these charging scenarios are shown primarily for general information and to illustrate the charging triggers. They are not intended to be exhaustive and they depend on the Diameter Credit Control Requests triggers configured by the operator.

### 5.3.2.2.1.3.1 Session Related Procedures (SCUR).

#### Scenario 1: Successful Session Establishment

The following figure shows the Diameter credit control transactions that are required in the IMS-GWF/AS during a SIP session establishment.

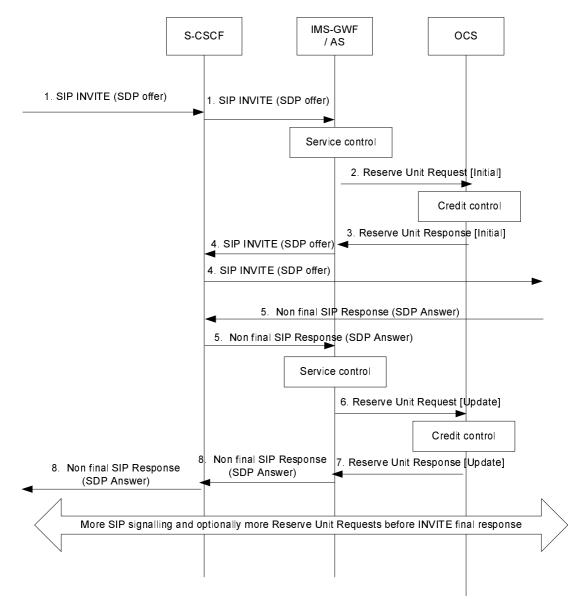


- 1) An initial SIP Invite Request is received in the S-CSCF. This request is forwarded to the IMS-GWF/AS.
- 2) The IMS-GWF/AS sends a Reserve Unit Request (CC-Request-Type =INITIAL\_REQUEST) to the OCS requesting service units. The online credit control session is initiated.
- 3) The OCS grants units in the Reserve Unit Response.
- 4) The IMS-GWF/AS and S-CSCF forward the initial INVITE.
- 5) A final response is received in the IMS-GWF/AS.
- 6) If the trigger is active, the 200 OK answer triggers a Reserve Unit Request (CC-Request-Type =UPDATE\_REQUEST) in the IMS-GWF/AS in order to update the credit control session. New service units are requested. Also the used service units (if any) are reported.
- 7) The OCS sends the Reserve Unit Response to acknowledge the Reserve Unit Request. New service units are granted.
- 8) The final answer is forwarded.

### Figure 5.3.2.2.1.3.1-1: Message Sequence Chart for Successful Session Establishment

#### Scenario 2 : Successful Session Establishment with Early Media Negotiation

The following figure shows the Diameter transactions that are required in the IMS-GWF/AS during a SIP session establishment in which SDP negotiation is completed before a final response to the initial INVITE is exchanged.



- 1) An initial SDP offer is conveyed in a SIP INVITE message. The SIP INVITE message received in the S-CSCF is forwarded to the IMS-GWF/AS.
- In this example, the SDP offer is conveyed in a SIP request which implies the start of the online session towards the OCS. The IMS-GWF/AS sends a Reserve Unit Request (CC-Request-Type =INITIAL\_REQUEST) to the OCS requesting service units. The online credit control session is initiated.
- 3) The OCS grants units in the Reserve Unit Response.
- 4) The IMS-GWF/AS and S-CSCF forward the SIP Request conveying the SDP offer.
- 5) A non-final SIP message (e.g. a provisional reliable response) conveying an SDP answer is received in the IMS-GWF/AS.
- 6) The received SDP answer triggers a Reserve Unit Request (CC-Request-Type =UPDATE\_REQUEST) in order to update the credit control session. New service units are requested. Also the used service units (if any) are reported.
- 7) The OCS sends the Reserve Unit Response to acknowledge the Reserve Unit Request. New service units are granted.
- 8) The SDP answer is forwarded.

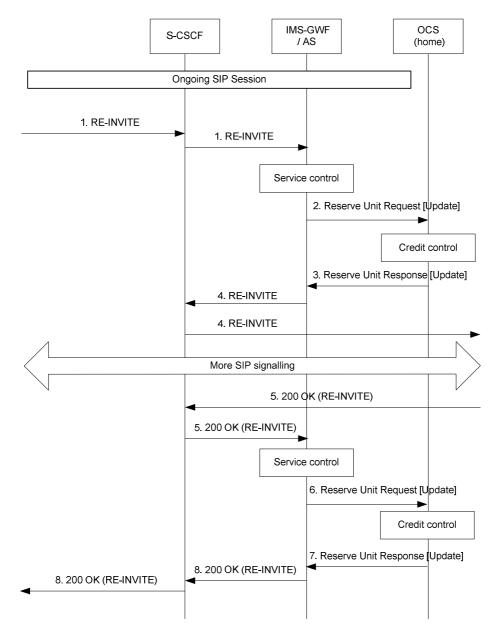
#### Figure 5.3.2.2.1.3.1-2 : Message Sequence Chart for Session Establishment with Early Media Negotiation

**ETSI** 

67

#### Scenario 3 : Mid-Session Procedures

The figure shows the Diameter transactions that are required in the IMS-GWF/AS when receiving a SIP Re-INVITE in mid-session, e.g. in order to modify media component(s), or when the hold and resume procedure is executed.



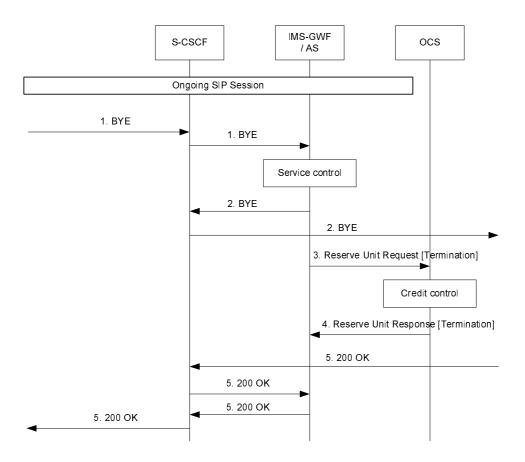
- 1) A SIP RE-INVITE request is received in the S-CSCF. This request is forwarded to the IMS-GWF/AS.
- Upon receiving the SIP RE-INVITE request, the IMS-GWF/AS sends a Reserve Unit Request (CC-Request-Type = UPDATE\_REQUEST) to update the previously initiated credit control session. New service units are requested. The used service units (if any) are also reported.
- 3) The OCS grants new service units in the Reserve Unit Response.
- 4) The RE-INVITE request is forwarded.
- 5) The RE-INVITE request is acknowledged with a 200 OK.
- If the trigger is active, the IMS-GWF/AS sends a Reserve Unit Request (CC-Request-Type =UPDATE\_REQUEST) to the OCS to update the credit control session. New service units are requested. The used service units (if any) are also reported.
- 7) The OCS grants new service units in the Reserve Unit Response.
- 8) The 200 OK message is forwarded.

#### Figure 5.3.2.2.1.3.1-3 : Message Sequence Chart for Mid-Session Procedures

68

#### Scenario 4: Session Release

The following figure shows the Diameter transactions that are required in the IMS-GWF/AS for a session release scenario.

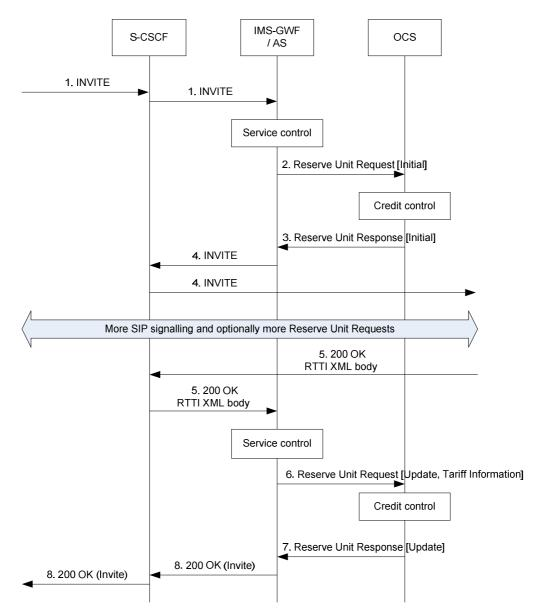


- A SIP session is released by sending a SIP BYE message. The S-CSCF forwards this message to the IMS-GWF/AS.
- 2) Upon receiving the BYE message, the IMS-GWF/AS forwards the SIP BYE request to the UE.
- In case there is an ongoing online control session, the IMS-GWF/AS sends a Reserve Unit Request (CC-Request-Type =TERMINATION\_REQUEST) reporting the used granted units.
- 4) The OCS sends a Reserve Unit Response. The online credit control session is terminated.
- 5) The final answer to the Bye message is forwarded.

#### Figure 5.3.2.2.1.3.1-4 : Message Sequence Chart for Session Release.

#### Scenario 5: Successful Session Establishment with reception of RTTI message

The following figure shows the Diameter credit control transactions that are required in the IMS-GWF/AS during a SIP session establishment when RTTI message is received embedded in the SIP 200 OK.



- 1) An initial SIP Invite Request is received in the S-CSCF. This request is forwarded to the IMS-GWF/AS.
- 2) The IMS-GWF/AS sends a Reserve Unit Request (CC-Request-Type =INITIAL\_REQUEST) to the OCS requesting service units. The online credit control session is initiated.
- 3) The OCS grants units in the Reserve Unit Response.
- 4) The IMS-GWF/AS and S-CSCF forward the initial INVITE.
- 5) A final response is received in the IMS-GWF/AS, which embeds a RTTI XML body.
- 6) If the trigger is active, the 200 OK answer triggers a Reserve Unit Request (CC-Request-Type =UPDATE\_REQUEST) in the IMS-GWF/AS in order to update the credit control session and take into account the RTTI XML body within the SIP 200 OK (see NOTE). New service units are requested. Also the used service units (if any) are reported.
- The OCS sends the Reserve Unit Response to acknowledge the Reserve Unit Request. New service units are granted.
- 8) The final answer is forwarded.

NOTE: The mapping of RTTI XML body on Tariff Information structure is described in TS 32.280 [36].

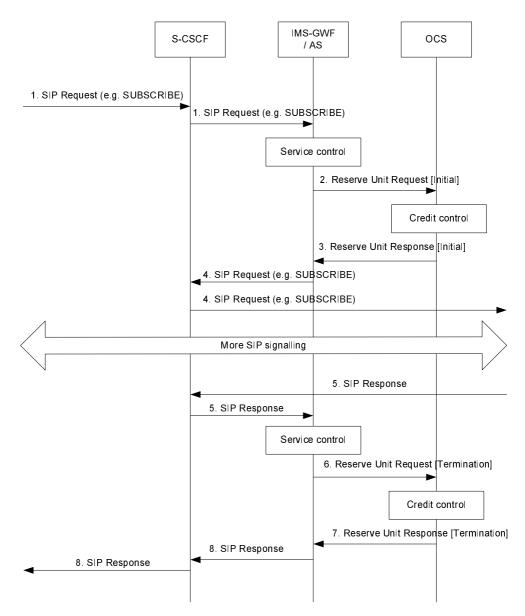
# Figure 5.3.2.2.1.3.1-5: Message Sequence Chart for Successful Session Establishment with reception of RTTI message

**ETSI** 

#### 5.3.2.2.1.3.2 Session Unrelated Procedures (ECUR).

#### Scenario 1: Successful session unrelated procedure

The following figure shows the Diameter transactions that are required in the IMS-GWF/AS for a session unrelated procedure.



- 1) A session unrelated SIP Request (e.g. SUBSCRIBE) is received in the S-CSCF. The S-CSCF forwards this request to the IMS-GWF/AS.
- The IMS-GWF/AS sends a Reserve Unit Request (CC-Request-Type = INITIAL\_REQUEST) to initiate a credit control session. Service units are requested to the OCS.
- 3) The OCS grants service units in the Reserve Unit Response.
- 4) The IMS-GWF/AS and the S-CSCF forward the SIP Request
- 5) Depending on the used SIP method, there might be additional signalling between steps 4 and 5.
- 6) The SIP Request is acknowledged by a SIP Response.
- 7) The IMS-GWF/AS sends a Reserve Unit Request (CC-Request-Type=TERMINATION\_REQUEST) to the OCS. It also reports the used granted units.
- 8) The OCS sends a Reserve Unit Response to acknowledge the Reserve Unit Request. The online credit control session is terminated.
- 9) The IMS-GWF/AS and S-CSCF forward the SIP Response.

Figure 5.3.2.2.1.3.2-1: Message Sequence Chart for Session-Unrelated Procedures

### 5.3.2.2.2 Message Flows - Error Cases and Scenarios

This clause describes various error cases and how these should be handled.

The failure handling behaviour is locally configurable in the IMS network element. If *Credit-Control-Failure-Handling* AVP is not used, the locally configured values are used instead.

#### 5.3.2.2.2.1 Reception of SIP Error Messages

If SIP errors occur during service delivery, as defined in [202] and [203], it is up to the IMS network element to determine to what extent the service was delivered before the error occurred and act appropriately with respect to charging. This may imply that no units at all (or no more units) are reserved or debited.

#### 5.3.2.2.2.2 Reserve Units and Debit Units Operation Failure

This case comprises of OCS connection failure, and/or receiving error responses from the OCS.

The IMS network element detects an OCS connection failure when the timer Tx expires (IETF RFC 4006 [402]) or a transport failure is detected as defined in IETF RFC 3588 [401]. The OCS also has the capability to detect failures when the timer Ts (IETF RFC 3588 [401]) expires. The OCS should indicate the cause of failure by setting the appropriate result code as defined in IETF RFC 3588 [401] and IETF RFC 4006 [402]. In any case, the failure handling of IMS network element and OCS complies with the failure procedures for session based credit control scenario described in IETF RFC 4006 [402].

#### 5.3.2.2.2.3 Duplicate Detection

For credit control duplicate detection is performed only for possible duplicate event requests related to IEC as mentioned in clause 5.3.2.1.2.3, as retransmission of ECUR/SCUR related credit control requests is not allowed.

#### 5.3.2.2.2.4 Aborted Session Setup

If a trigger occurs during session establishment to release a session during the establishment procedure, the IMS Network Element shall initiate procedures to cancel the session establishment as defined in TS 24.229 [204]. On completion of the cancellation procedure, the IMS Network Element shall close the credit-control session (for SCUR and ECUR) indicating an appropriate cause code.

### 5.3.2.3 IMS Service Termination by OCS

Annex B describes several scenarios related to IMS service termination.

NOTE: The annex B only shows the scenario of the S-CSCF with IMS-GWF case.

For IMS session related scenarios charged by means of SCUR in the IMS-GWF, Service Termination shall imply the rejection of a request for IMS session establishment or the release of an established session that is possibly associated to an online Diameter Charging Session.

For IMS session unrelated scenarios charged by means of ECUR in the IMS-GWF, Service Termination shall imply the rejection of the SIP method triggering the Reserve Unit Request as defined in TS 32.299 [50].

For IMS session unrelated scenarios charged by means of IEC prior to service/content delivery in the IMS-GWF, Service Termination shall imply the rejection of the SIP method triggering the Debit Unit Request as defined in TS 32.299 [50].

#### 5.3.2.3.1 Triggers on Ro interface which imply the termination of the IMS service

The procedures in Ro interface which may trigger the IMS Service termination are the following:

 Reception of an unsuccessful Operation Result different from DIAMETER\_CREDIT\_CONTROL\_NOT\_APPLICABLE (TS32.299 [50]) in the Debit and Reserve Unit Response message.

- Reception of an unsuccessful Result Code different from DIAMETER\_CREDIT\_CONTROL\_NOT\_APPLICABLE (TS32.299 [50]) within the Multiple Unit Operation in the Debit and Reserve Unit Response message when only one instance of the Multiple Unit Operation field is used.
- Execution of the Termination Action procedure as defined in TS32.299 [50] when only one instance of the Multiple Unit Operation field is used.
- Execution of the Failure Handling Procedures when the Failure Action is set to 'Terminate' or 'Retry & Terminate'.
- Reception in the IMS-GWF of an Abort-Session-Request Message from OCS.

In case either a Final-Unit-Indication or an erroneous Result-Code at Multiple Unit Operation level trigger the IMS service termination and the charging is based on ECUR or SCUR, the IMS-GWF shall close the Diameter online session by sending a Debit Units and Reserve Units operation of Type 'Termination'.

Refer to TS 32.299 [50] for a detailed description of these procedures.

#### 5.3.2.3.2 Indication to the UE of the reason for IMS service release

As a result of Service Termination triggering in IMS-GWF, the IMS service shall be denied to end-users. The network should provide an indication to UEs of the reason the service has been released or rejected. The procedure shall depend on:

- The charged party.

The network should provide UEs with an indication of the reason the service has been released or rejected. However, this reason shall depend on whether the UE is the charged party or not. The premise is that only the charged party should know that the IMS service is being rejected / released because of OCS interaction.

- IMS specific protocol issues as defined in TS 24.229 [204].
  - A) The IMS-GWF generates a non-2xx final SIP response as a result of the IMS Service Termination procedure:

In this scenario, the Response Code of the SIP response shall indicate the server understood the request but is refusing to fulfil it and that this request should not be repeated. The SIP response may include additional information about the cause to reject/release the IMS service. The presence of this additional error information in the response shall be operator configurable.

The additional information included in the SIP response may contain a SIP URI. The UE may treat the SIP URI as if it were a Contact in a redirect and generate a new INVITE, resulting, for example, in a recorded announcement session being established.

B) The IMS-GWF generates a SIP request (e.g. SIP BYE or SIP CANCEL) as a result of the IMS Service Termination procedure:

In this scenario, the IMS-GWF may include a 'Reason' field in the request which provides additional information about the cause to reject/release the IMS service. The presence of this additional information in the request shall be operator configurable.

In both scenarios, it shall also be operator configurable both per SIP Method and per Originating/Terminating side, the content of the additional error information sent to the UEs. This error information shall also be configurable based on the procedure in Ro interface which has triggered the release/rejection of the IMS service according to clause 5.3.2.3.1. In particular when the Service Termination is triggered by the reception of an unsuccessful Operation Result (different from DIAMETER\_CREDIT\_CONTROL\_NOT\_APPLICABLE as defined in TS 32.299 [50]) in the Debit and Reserve Unit Response message or the reception of an unsuccessful Result Code (different from DIAMETER\_CREDIT\_CONTROL\_NOT\_APPLICABLE as defined in TS 32.299 [50]) within the Multiple Unit Operation in the Debit and Reserve Unit Response message, the additional error information/reason shall also be configurable based on the Result Code received through Ro interface.

#### Definition of charging information 6

#### Data description for IMS offline charging 6.1

#### 6.1.1 Rf Message contents

The IMS nodes generate accounting information that can be transferred from the CTF to the CDF. For this purpose, IMS offline charging utilises the Charging Data Transfer that is specified in the 3GPP accounting application described in TS 32.299 [50].

The Charging Data Transfer operation employs the Charging Data Request and Charging Data Response messages. The following table describes the use of these messages for offline charging.

Table 6.1.1: Offline Charging	Messages Reference Table
-------------------------------	--------------------------

Command-Name	Source	Destination
Charging Data Request	S-CSCF, I-CSCF, P-CSCF, MRFC, MGCF, BGCF, IBCF,	CDF
	AS, E-CSCF	
Charging Data Response	CDF	S-CSCF, I-CSCF, P-CSCF,
		MRFC, MGCF, BGCF, IBCF, AS,
		E-CSCF

#### 6.1.1.1 **Charging Data-Request Message**

The following table illustrates the basic structure of a Diameter Charging Data-Request message as used for IMS offline charging.

Tabl	e 6.1.1.1:	Charging Data Request Message Contents
Field	Category	Description
Session Identifier	М	Described in 32.299 [50]
Originator Host	M	Described in 32.299 [50]
Originator Domain	М	Described in 32.299 [50]
Destination Domain	М	Described in 32.299 [50]
Operation Type	М	Described in 32.299 [50]
Operation Number	М	Described in 32.299 [50]
Operation Identifier	OM	The field corresponds to the unique operation identification.
User Name	Oc	Described in 32.299 [50]
Operation Interval	Oc	TBD
Origination State	Oc	TBD
Origination Timestamp	Oc	This field contains the time when the operation is requested.
Proxy Information	Oc	This field contains the parameter of the proxy.
Route Information	Oc	This field contains the parameter of the route.
Operation Token	O <sub>M</sub>	This field identifies the domain, subsystem, or service and release.
Service Information	OM	This field holds the 3GPP specific IMS parameter, described in 6.3.

C. d. d. Charaina Data Damuast Massara Contonto

### 6.1.1.2 Charging Data Response Message

The following table illustrates the basic structure of a Diameter *Charging Data Response* message as used for IMS offline charging.

Field	Category	Description
Session Identifier	М	This field identifies the operation session.
Operation Result	М	This field identifies the result of the operation.
Originator Host	М	This field contains the identification of the source point of the operation and the realm of the operation originator.
Originator Domain	М	This field contains the realm of the operation originator.
Operation Type	М	This field defines the transfer type: event for event based charging and start, interim, stop for session based charging.
Operation Number	М	This field contains the sequence number of the transferred messages.
Operation Identifier	O <sub>M</sub>	The field corresponds to the unique operation identification.
User Name	Oc	The field contains the Private User Identity [201].
Operation Interval	Oc	TBD
Origination State	Oc	TBD
Origination Timestamp	Oc	This field contains the time when the operation is requested.
Proxy Information	Oc	This field contains the parameter of the proxy.

Table 6.1.1.2: Charging Data Response Message Contents

# 6.1.2 GTP' message contents

GTP' is used between CDF and CGF in IP Multimedia subsystem.

Use text from middle tear template

### 6.1.3 CDR Description on the Bi Interface

### 6.1.3.1 CDR Field Types

The following Standard CDR content and format are considered:

S-CSCF-CDR generated based on information from the S-CSCF

I-CSCF-CDR generated based on information from the I-CSCF

P-CSCF-CDR generated based on information from the P-CSCF

BGCF-CDR generated based on information from the BGCF

IBCF-CDR generated based on information from the IBCF

MGCF-CDR generated based on information from the MGCF

MRFC-CDR generated based on information from the MRFC

AS-CDR generated based on information from the AS

E-CSCF-CDR generated based on information from the E-CSCF

The content of each CDR type is defined in the tables in clauses 6.1.3.3 to 6.1.3.11. For each CDR type the field definition includes the field name, category and description. The detailed field descriptions are provided in TS 32.298 [51].

Editor's Note: Equipment vendors shall be able to provide all of the fields listed in the CDR content table in order to claim compliance with the present document. However, since CDR processing and transport consume network resources, operators may opt to eliminate some of the fields that are not essential for their operation.

Editors note: Rephrase the above paragraph and ref. to 32.240

The CDF provides the CDRs at the Bi interface in the format and encoding described in TS 32.298 [51]. Additional CDR formats and contents may be available at the interface to the billing system to meet the requirements of the billing system, these are outside of the scope of 3GPP standardisation.

### 6.1.3.2 CDR Triggers

### 6.1.3.2.1 Session Related CDRs

Reflecting the usage of multimedia sessions IMS CDRs are generated by the CDF on a per session level. In the scope of the present document the term "session" refers always to a SIP session. The coherent media components are reflected inside the session CDRs with a media component container comprising of all the information necessary for the description of a media component.

Accounting information for SIP sessions is transferred from the CTF involved in the session to the CDF using Charging Data Request Start, Interim and Stop messages. A session CDR is opened in the CDF upon reception of a Charging Data Request [Start] message. Partial CDRs may be generated upon reception of a Charging Data Request [Interim] message, which is sent by the network entity towards the CDF due to a session modification procedure (i.e. change in media). Session CDRs are updated, or partial CDRs are generated upon reception of a Charging Data Request [Interim] message, which is sent by the network entity due to expiration of the Charging Data Interim Interval. The CDF closes the final session CDR upon reception of a Charging Data Request [Stop] message, which indicates that the SIP session is terminated. Further details on triggers for the generation of IMS CDRs are specified in [1].

Accounting information for unsuccessful session set-up attempts may be sent by the CTF to the CDF employing the Charging Data Request [Event] message. The behaviour of the CDF upon receiving Charging Data Request [Event] messages is specified in clause 6.1.3.2.2.

### 6.1.3.2.2 Session Unrelated CDRs

To reflect chargeable events not directly related to a session the CDF may generate CDRs upon the occurrence of session unrelated SIP procedures, such as registration respectively de-registration events. Accounting information for SIP session-unrelated procedures is transferred from the IMS nodes involved in the procedure to the CDF using Charging Data Request [Event] messages. Session unrelated CDRs are created in the CDF in a "one-off" action based on the information contained in the Charging Data Request [Event] message received, whereas the creation of partial CDRs is not applicable for session unrelated CDRs. The cases for which the IMS nodes send Charging Data Request [Event] messages are listed per SIP procedure in table 5.2.1.1 and table 5.2.1.2.

Further details on triggers for the generation of IMS CDRs are specified in clause 5.2.2.

# 6.1.3.3 S-CSCF CDR Content

The detailed description of the field is provided in TS 32.298 [51].

# Table 6.1.3.3: Charging Data of S-CSCF CDR

Field	Category	Description
Record Type	M	Identifies the type of record. The parameter is derived from the Node functionality parameter.
Retransmission	O <sub>C</sub>	This parameter, when present, indicates that information from retransmitted Charging Data Requests has been used in this CDR
SIP Method	O <sub>C</sub>	Specifies the SIP-method for which the CDR is generated. Only available in session unrelated cases.
Event	Oc	This field identifies the SIP event package to which the SIP request is referred.
Expires Information	O <sub>C</sub>	This field indicates the validity time of either the SIP message or its content, depending on the SIP method.
Role of Node	O <sub>M</sub>	This field indicates whether the S-CSCF is serving the Originating or the Terminating party.
Node Address	O <sub>M</sub>	This item holds the address of the node providing the information for the CDR. This may either be the IP address or the FQDN of the IMS node generating the accounting data.
Session ID	Ом	The Session identification. For a SIP session the Session-ID contains the SIP Call ID as defined in the Session Initiation Protocol RFC 3261 [404].
Session Priority	Oc	The field contains the priority of the session.
List Of Calling Party Address	O <sub>M</sub>	The address or addresses (Public User ID or Public Service ID) of the party requesting a service or initiating a session.
List of Associated URI	O <sub>C</sub>	The list of non-barred public user identities (SIP URIs and/or TEL URIs) associated to the public user identity under registration.
Called Party Address	Ом	For SIP transactions, except for registration, this field holds the address of the party (Public User ID or Public Service ID) to whom the SIP transaction is posted. For registration transactions, this field holds the Public User ID under registration.
Requested Party Address	O <sub>C</sub>	For SIP transactions this field holds the address of the party (Public User ID or Public Service ID) to whom the SIP transaction was originally posted. This field is only present if different from the Called Party Address parameter.
Number Portability	Oc	This field includes information on number portability after DNS/ENUM request from S-
routing information	- 0	CSCF in the calling user's home network.
Carrier Select routing information	O <sub>C</sub>	This field includes information on carrier select after DNS/ENUM request from S-CSCF in the calling user's home network.
List of Called Asserted Identity	Oc	The address or addresses of the final asserted identities. Present if the final asserted identities are available in the SIP 2xx response.
Private User ID	O <sub>C</sub>	Holds the used private user identity of the served party according to RFC2486 [405] if available.
List of Subscription	O <sub>M</sub>	Holds the public user identities of the served user
Service Request	O <sub>M</sub>	This field contains the time stamp, which indicates the time at which the service was requested.
Service Delivery Start Time Stamp	Ом	This field holds the time stamp reflecting either: successful session set-up, a delivery unrelated service, an unsuccessful session set-up and an unsuccessful session unrelated request.
Service Delivery End Time Stamp	O <sub>C</sub>	This field records the time at which the service delivery was terminated. It is Present only in SIP session related case.
Record Opening Time	Oc	A time stamp reflecting the time the CDF opened this record. Present only in SIP session related case.
Record Closure Time	OM	A Time stamp reflecting the time the CDF closed the record.
Application Servers	Oc	This a grouped CDR field containing the fields: "Application Server Involved" and "Application Provided Called Parties".
Application Servers Involved	Oc	Holds the ASs (if any) identified by the SIP URIs.
Application Provided Called Parties	Oc	Holds a list of the Called Party Address(es), if the address(es) are determined by an AS (SIP URI, E.164).
List of Inter Operator Identifiers	Oc	Holds the identification of the home network (originating and terminating) if exchanged via SIP signalling, as recorded in the P-Charging-Vector header. This grouped field may occur several times in one CDR.
Originating IOI	O <sub>C</sub>	This parameter corresponds to Orig-IOI header of the P-Charging-Vector defined in TS 24.229 [204].

Field	Category	Description
Terminating IOI	O <sub>C</sub>	This parameter corresponds to Term-IOI header of the P-Charging-Vector defined in TS 24.229 [204].
Local Record Sequence Number	Ом	This field includes a unique record number created by S-CSCF. The number is allocated sequentially for each partial CDR (or whole CDR) including all CDR types. The number is unique within the CDF.
Record Sequence Number	Oc	This field contains a running sequence number employed to link the partial records generated by the CDF for a particular session.
Cause For Record Closing	Ом	This field contains a reason for the close of the CDR.
Incomplete CDR Indication	Oc	This field provides additional diagnostics when the CDF detects missing Charging Data Requests.
IMS Charging Identifier	O <sub>M</sub>	This parameter holds the IMS charging identifier (ICID) as generated by the IMS node for the SIP session.
List of Early SDP Media Components	Oc	This is a grouped field which may occur several times in one CDR. Each occurrence shall describe a change in the state (inactive/active or vice versa) of the media components negotiated during the SIP session establishment previously to the reception of a SIP final response to the initial SIP Invite. This field shall not be present if no media components are set to active before the final SIP session answer to the initial SIP Invite is received. This field can be present in either session or event CDRs.
SDP Session Description	Oc	Holds the Session portion of SDP data exchanged in the above mentioned scenario, if available.
SDP Type	OM	This parameter indicates if the SDP media component is an SDP offer or SDP answer.
SDP Offer Timestamp	OM	This parameter contains the time of the SIP Request which conveys the SDP offer.
SDP Answer Timestamp	O <sub>M</sub>	This parameter contains the time of the response to the SIP Request which conveys the SDP answer.
SDP Media Components	Ом	This is a grouped field comprising several sub-fields associated with one media component. Since several media components may exist for a session in parallel these sub-fields may occur several times.
SDP Media Name	O <sub>M</sub>	This field holds the name of the media as available in the SDP data.
SDP Media Description	O <sub>M</sub>	This field holds the attributes of the media as available in the SDP data.
Access Correlation ID	Oc	This parameter holds the charging identifier from the access network, consisting of either GPRS charging ID (GCID) which is generated by the GGSN for a GPRS PDP context or the Access Network Charging Identifier Value which is generated by another type of access network. It is present only if received from the access network when PCC architecture is implemented.
Media Initiator Flag	Oc	This field indicates if the called party has requested the session modification and it is present only if the initiator was the called party.
List of SDP Media Components	Oc	This is a grouped field which may occur several times in one CDR. The first occurrence describes the initial SIP session negotiation whilst the other would stem from session re-negotiations.
SDP Session Description	Oc	The field is present only in a SIP session related case. Holds the Session portion of the SDP data exchanged between the User Agents if available in the SIP transaction.
SDP Type	Ом	This parameter indicates if the SDP media component is an SDP offer or SDP answer.
SIP Request Timestamp	Oc	This parameter contains the time of the SIP Request (usually a (Re)Invite).
SIP Response Timestamp	O <sub>C</sub>	This parameter contains appropriately the time of 200 OK acknowledging an INVITE or of ACK including an SDP answer.
SIP Request Timestamp Fraction	O <sub>C</sub>	This parameter contains the milliseconds fraction in relation to the SIP Request Timestamp.
SIP Response Timestamp Fraction	Oc	This parameter contains the milliseconds fraction in relation to the SIP Response Timestamp.
SDP Media Components	Ом	This is a grouped field comprising several sub-fields associated with one media component. Since several media components may exist for a session in parallel these sub-fields may occur several times.
SDP Media Name	Ом	This field holds the name of the media as available in the SDP data.

Field	Category	Description
SDP Media Description	O <sub>M</sub>	This field holds the attributes of the media as available in the SDP data.
Access Correlation ID	Oc	This parameter holds the charging identifier from the access network, consisting of either GPRS charging ID (GCID) which is generated by the GGSN for a GPRS PDP context or the Access Network Charging Identifier Value which is generated by another type of access network. It is present only if received from the access network when PCC architecture is implemented.
Media Initiator Flag	O <sub>C</sub>	This field indicates if the called party has requested the session modification and it is present only if the initiator was the called party.
GGSN Address	O <sub>C</sub>	This parameter holds the control plane IP address of the GGSN that handles one or more media component(s) of an IMS session.
Service Reason Return Code	Ом	This parameter provides the returned SIP status code for the service request for the successful and failure case,
List of Message Bodies	Oc	This grouped field comprising several sub-fields describing the data that may be conveyed end-to-end in the body of a SIP message. Since several message bodies may be exchanged via SIP-signalling, this grouped field may occur several times.
Content-Type	Ом	This sub-field of Message Bodies holds the MIME type of the message body, Examples are: application/zip, image/gif, audio/mpeg, etc.
Content- Disposition	Oc	This sub-field of Message Bodies holds the content disposition of the message body inside the SIP signalling, Content-disposition header field equal to "render", indicates that "the body part should be displayed or otherwise rendered to the user". Content disposition values are: session, render, inline, icon, alert, attachment, etc.
Content-Length	O <sub>M</sub>	This sub-field of Message Bodies holds the size of the data of a message body in bytes.
Originator	O <sub>C</sub>	This sub-field of the "List of Message Bodies" indicates the originating party of the message body.
Access Network Information	O <sub>C</sub>	This field contains the content of the SIP P-header "P-Access-Network-Info" if available.
Service Context Id	O <sub>M</sub>	Holds the context information to which the CDR belongs. The information is obtained from the Operation Token of the Charging Data Request message.
IMS Communication Service ID	O <sub>C</sub>	This field contains the IMS communication service identifier if received in the P- Asserted-Service header in the SIP request.
Record Extensions	O <sub>C</sub>	A set of operator/manufacturer specific extensions to the record, conditioned upon existence of an extension.
Online Charging Flag	Oc	This field indicates the Online Charging Request was sent based on the provided ECF address from the SIP P-header "P-Charging-Function-Addresses". NOTE: No proof that online charging action has been taken
Real Time Tariff Information	O <sub>C</sub>	This field holds the tariff/add-on charge received.

# 6.1.3.4 P-CSCF CDR Content

The detailed description of the field is provided in TS 32.298 [51].

## Table 6.1.3.4: Charging Data of P-CSCF CDR

Field	Category	Description
Record Type	M	Identifies the type of record. The parameter is derived from the Node functionality parameter.
Retransmission	O <sub>C</sub>	This parameter, when present, indicates that information from retransmitted Charging Data Requests has been used in this CDR.
SIP Method	Oc	Specifies the SIP-method for which the CDR is generated. Only available in session unrelated cases.
Event	Oc	This field identifies the SIP event package to which the SIP request is referred.
Expires Information	O <sub>C</sub>	This field indicates the validity time of either the SIP message or its content, depending on the SIP method.
Role of Node	O <sub>M</sub>	This field indicates whether the P-CSCF is serving the Originating or the Terminating party.
Node Address	O <sub>M</sub>	This item holds the address of the node providing the information for the CDR. This may either be the IP address or the FQDN of the IMS node generating the accounting data.
Session ID	Ом	The Session identification. For a SIP session the Session-ID contains the SIP Call ID as defined in the Session Initiation Protocol RFC 3261 [404].
Session Priority	Oc	The field contains the priority of the session.
List Of Calling Party Address	O <sub>M</sub>	The address (Public User ID or Public Service ID) of the party requesting a service or initiating a session. Note: For P-CSCF, only one address is present
List of Associated URI	Oc	The list of non-barred public user identities (SIP URIs and/or TEL URIs) associated to the public user identity under registration.
Called Party Address	O <sub>M</sub>	In the context of an end-to-end SIP transaction this field holds the address of the party (Public User ID) to whom the SIP transaction is posted.
Served Party IP Address	O <sub>M</sub>	This field contains the IP address of either the calling or called party, depending on whether the P-CSCF is in touch with the calling or called network.
List of Subscription	Ом	Holds the public user identities of the served user.
Service Request Time Stamp	O <sub>M</sub>	This field contains the time stamp, which indicates the time at which the service was requested.
Service Delivery Start Time Stamp	O <sub>M</sub>	This field holds the time stamp reflecting either: successful session set-up, a delivery unrelated service, an unsuccessful session set-up and an unsuccessful session unrelated request.
Service Delivery End Time Stamp	O <sub>C</sub>	This field records the time at which the service delivery was terminated. It is Present only in SIP session related case. Present with Charging Data Request [Stop].
Record Opening Time	O <sub>C</sub>	A time stamp reflecting the time the CDF opened this record. Present only in SIP session related case.
Record Closure Time	O <sub>M</sub>	A Time stamp reflecting the time the CDF closed the record.
Inter Operator Identifiers	Oc	Holds the identification of the home network (originating and terminating) if exchanged via SIP signalling, as recorded in the <i>P-Charging-Vector header</i> .
Originating IOI	Oc	This parameter corresponds to Orig-IOI header of the P-Charging-Vector defined in TS 24.229 [204].
Terminating IOI	Oc	This parameter corresponds to Term-IOI header of the P-Charging-Vector defined in TS 24.229 [204].
Local Record Sequence Number	O <sub>M</sub>	This field includes a unique record number created by this node. The number is allocated sequentially for each partial CDR (or whole CDR) including all CDR types. The number is unique within the CDF.
Record Sequence Number	Oc	This field contains a running sequence number employed to link the partial records generated by the CDF for a particular session.
Cause For Record Closing	O <sub>M</sub>	This field contains a reason for the close of the CDR.
Incomplete CDR Indication	Oc	This field provides additional diagnostics when the CDF detects missing Charging Data Requests.
IMS Charging Identifier	Ом	This parameter holds the IMS charging identifier (ICID) as generated by the IMS node for the SIP session.

Field	Category	Description
List of Early SDP	O <sub>C</sub>	This is a grouped field which may occur several times in one CDR.
Media Components	Ũ	Each occurrence shall describe a change in the state (inactive/active or vice versa) of
		the media components negotiated during the SIP session establishment previously to
		the reception of a SIP final response to the initial SIP Invite.
		This field shall not be present if no media components are set to active before the final
		SIP session answer to the initial SIP Invite is received.
		This field can be present in either session or event CDRs.
SDP Session	Oc	Holds the Session portion of SDP data exchanged in the above mentioned scenario, if
Description		available.
SDP Type	OM	This parameter indicates if the SDP media component is an SDP offer or SDP answer.
SDP Offer	O <sub>M</sub>	This parameter contains the time of the SIP Request which conveys the SDP offer.
Timestamp	- 101	
SDP Answer	OM	This parameter contains the time of the response to the SIP Request which conveys
Timestamp	- 141	the SDP answer.
SDP Media	O <sub>M</sub>	This is a grouped field comprising several sub-fields associated with one media
Components	- 101	component. Since several media components may exist for a session in parallel these
Componente		sub-fields may occur several times.
SDP Media	OM	This field holds the name of the media as available in the SDP data.
Name	OM	
SDP Media	OM	This field holds the attributes of the media as available in the SDP data.
Description	См	
Access	Oc	This parameter holds the charging identifier from the access network, consisting of
Correlation ID	Uc	either GPRS charging ID (GCID) which is generated by the GGSN for a GPRS PDP
		context or the Access Network Charging Identifier Value which is generated by another
		type of access network.
		It is present only if received from the access network when PCC architecture is
Media Initiator	Oc	implemented. This field indicates if the called party has requested the session modification and it is
Flag	Uc	present only if the initiator was the called party.
List of SDP Media	0	This is a grouped field which may occur several times in one CDR. The first occurrence
	Oc	
Components		describes the initial session negotiation whilst the other would stem from session re-
		negotiations.
		The field is present only in a CID session related sess
		The field is present only in a SIP session related case.
SDP Session	Oc	Holds the Session portion of the SDP data exchanged between the User Agents if
Description		available in the SIP transaction.
SDP Type	O <sub>M</sub>	This parameter indicates if the SDP media component is an SDP offer or SDP answer.
SIP Request	Oc	This parameter contains the time of the SIP Request (usually a (Re)Invite). This
Timestamp	-	parameter corresponds to SIP Request Timestamp in Charging Data Request [Interim].
SIP Response	Oc	This parameter contains appropriately the time of 200 OK acknowledging an INVITE
Timestamp		or of ACK including an SDP answer. This parameter corresponds to SIP Response
	-	Timestamp in Charging Data Request.
SIP Request	Oc	This parameter contains the milliseconds fraction in relation to the SIP Request
Timestamp Fraction		Timestamp.
SIP Response Timestamp Fraction	Oc	This parameter contains the milliseconds fraction in relation to the SIP Response
SDP Media	O <sub>M</sub>	Timestamp. This is a grouped field comprising several sub-fields associated with one media
Components	UM	component. Since several media components may exist for a session in parallel these
Components		sub-fields may occur several times.
SDP Media		This field holds the name of the media as available in the SDP data. This parameter
Name	OM	corresponds to SDP-Media-Name.
SDP Media	OM	This field holds the attributes of the media as available in the SDP data. This parameter
Description		corresponds to SDP-Media-Description.
Access	Oc	This parameter holds the charging identifier from the access network, consisting of
Correlation ID		either GPRS charging ID (GCID) which is generated by the GGSN for a GPRS PDP
		context or the Access Network Charging Identifier Value which is generated by another
		type of access network.
		It is present only if received from the access network when PCC architecture is
		implemented.
· ·	-	
Authorised	Oc	Authorised QoS as defined in TS 23.207 [7] / TS 29.207 [8] and applied via the Go
QoS		Authorised QoS as defined in TS 23.207 [7] / TS 29.207 [8] and applied via the Go interface.
QoS Media Initiator	O <sub>C</sub> O <sub>C</sub>	Authorised QoS as defined in TS 23.207 [7] / TS 29.207 [8] and applied via the Go interface. This field indicates if the called party has requested the session modification and it is
QoS Media Initiator Flag	Oc	Authorised QoS as defined in TS 23.207 [7] / TS 29.207 [8] and applied via the Go interface. This field indicates if the called party has requested the session modification and it is present only if the initiator was the called party.
QoS Media Initiator		Authorised QoS as defined in TS 23.207 [7] / TS 29.207 [8] and applied via the Go interface. This field indicates if the called party has requested the session modification and it is

Field	Category	Description
Service Reason Return Code	O <sub>M</sub>	This parameter provides the returned SIP status code for the service request for the successful and failure case,
List of Message Bodies	Oc	This grouped field comprising several sub-fields describing the data that may be conveyed end-to-end in the body of a SIP message. Since several message bodies may be exchanged via SIP-signalling, this grouped field may occur several times.
Content-Type	Ом	This sub-field of Message Bodies holds the MIME type of the message body, Examples are: application/zip, image/gif, audio/mpeg, etc.
Content- Disposition	Oc	This sub-field of Message Bodies holds the content disposition of the message body inside the SIP signalling, Content-disposition header field equal to "render", indicates that "the body part should be displayed or otherwise rendered to the user". Content disposition values are: session, render, inline, icon, alert, attachment, etc.
Content-Length	O <sub>M</sub>	This sub-field of Message Bodies holds the size of the data of a message body in bytes.
Originator	O <sub>C</sub>	This sub-field of the "List of Message Bodies" indicates the originating party of the message body.
Access Network Information	O <sub>C</sub>	This field contains the content of the SIP P-header "P-Access-Network-Info" if available.
Service Context Id	Ом	Holds the context information to which the CDR belongs. The information is obtained from the Operation Token of the Charging Data Request message.
Record Extensions	O <sub>C</sub>	A set of operator/manufacturer specific extensions to the record, conditioned upon existence of an extension.

# 6.1.3.5 I-CSCF CDR Content

The detailed description of the field is provided in TS 32.298 [51].

## Table 6.1.3.5: Charging Data of I-CSCF CDR

Field	Category	Description
Record Type	M	Identifies the type of record. The parameter is derived from the Node functionality parameter.
Retransmission	O <sub>C</sub>	This parameter, when present, indicates that information from retransmitted Charging Data Requests has been used in this CDR
SIP Method	Oc	Specifies the SIP-method for which the CDR is generated. Only available in session unrelated cases.
Event	Oc	This field identifies the SIP event package to which the SIP request is referred.
Expires Information	Oc	This field indicates the validity time of either the SIP message or its content, depending on the SIP method.
Role of Node	O <sub>M</sub>	This field indicates whether the I-CSCF is serving the Originating or the Terminating party.
Node Address	Ом	This item holds the address of the node providing the information for the CDR. This may either be the IP address or the FQDN of the IMS node generating the accounting data.
Session ID	O <sub>M</sub>	The Session identification. For a SIP session the Session-ID contains the SIP Call ID as defined in the Session Initiation Protocol RFC 3261 [404].
Session Priority	Oc	The field contains the priority of the session.
List Of Calling Party	OM	The address or addresses (Public User ID or Public Service ID) of the party
Address		requesting a service or initiating a session.
List of Associated URI	Oc	The list of non-barred public user identities (SIP URIs and/or TEL URIs) associated to the public user identity under registration.
Called Party Address	O <sub>M</sub>	In the context of an end-to-end SIP transaction this field holds the address of the party (Public User ID) to whom the SIP transaction is posted.
Number Portability	Oc	This field includes information on number portability after DNS/ENUM request from
routing information	-	S-CSCF in the calling user's home network.
Carrier Select routing information	O <sub>C</sub>	This field includes information on carrier select after DNS/ENUM request from S- CSCF in the calling user's home network.
Service Request Time Stamp	O <sub>M</sub>	This field contains the time stamp, which indicates the time at which the service was requested. This parameter corresponds to SIP Request Timestamp. Present with Charging Data Request [Event].
Inter Operator Identifiers	Oc	Holds the identification of the home network (originating and terminating) if exchanged via SIP signalling, as recorded in the <i>P</i> -Charging-Vector header.
Originating IOI	O <sub>C</sub>	This parameter corresponds to Orig-IOI header of the P-Charging-Vector defined in TS 24.229 [204].
Terminating IOI	Oc	This parameter corresponds to Term-IOI header of the P-Charging-Vector defined in TS 24.229 [204].
Local Record Sequence Number	O <sub>M</sub>	This field includes a unique record number created by this node. The number is allocated sequentially for each partial CDR (or whole CDR) including all CDR types. The number is unique within the CDF.
Cause For Record Closing	Ом	This field contains a reason for the close of the CDR.
Incomplete CDR Indication	Oc	This field provides additional diagnostics when the CDF detects missing Charging Data Requests.
S-CSCF Information	Oc	This field contains Information related to the serving CSCF, e.g. the S-CSCF capabilities upon registration event or the S-CSCF address upon the session establishment event.
IMS Charging Identifier	Ом	This parameter holds the IMS charging identifier (ICID) as generated by the IMS node for the SIP session.
Service Reason Return Code	O <sub>M</sub>	This parameter provides the returned SIP status code for the service request for the successful and failure case,
Access Network Information	O <sub>C</sub>	This field contains the content of the SIP P-header "P-Access-Network-Info" if available.
Service Context Id	Ом	Holds the context information to which the CDR belongs. The information is obtained from the Operation Token of the Charging Data Request message.
Record Extensions	O <sub>C</sub>	A set of operator/manufacturer specific extensions to the record, conditioned upon existence of an extension.

# 6.1.3.6 MRFC CDR Content

The detailed description of the field is provided in TS 32.298 [51].

## Table 6.1.3.6: Charging Data of MRFC CDR

Field	Category	Description
Record Type	М	Identifies the type of record. The parameter is derived from the Node functionality parameter.
Retransmission	O <sub>C</sub>	This parameter, when present, indicates that information from retransmitted Charging Data Requests has been used in this CDR.
SIP Method	O <sub>C</sub>	Specifies the SIP-method for which the CDR is generated. Only available in session unrelated cases.
Event	Oc	This field identifies the SIP event package to which the SIP request is referred.
Expires Information	O <sub>C</sub>	This field indicates the validity time of either the SIP message or its content, depending on the SIP method.
Node Address	O <sub>M</sub>	This item holds the address of the node providing the information for the CDR. This may either be the IP address or the FQDN of the IMS node generating the accounting data.
Session ID	O <sub>M</sub>	The Session identification. For a SIP session the Session-ID contains the SIP Call ID as defined in the Session Initiation Protocol RFC 3261 [404].
Service ID	Ом	This field identifies the service the MRFC is hosting. For conferences the conference ID is used here.
Session Priority	Oc	The field contains the priority of the session.
List Of Calling Party Address	O <sub>M</sub>	The address or addresses (Public User ID or Public Service ID) of the party requesting a service or initiating a session.
Called Party Address	Oc	For SIP transactions, except for registration, this field holds the address of the party (Public User ID or Public Service ID) to whom the SIP transaction is posted. For registration transactions, this field holds the Public User ID under registration.
Requested Party Address	O <sub>C</sub>	For SIP transactions this field holds the address of the party (Public User ID or Public Service ID) to whom the SIP transaction was originally posted. This field is only present if different from the Called Party Address parameter.
List of Called Asserted Identity	O <sub>C</sub>	The address or addresses of the final asserted identities. Present if the final asserted identities are available in the SIP 2xx response.
List of Subscription Id	O <sub>M</sub>	Holds the public user identities of the served user
Service Request Time Stamp	O <sub>M</sub>	This field contains the time stamp which indicates the time at which the service was requested. This parameter corresponds to SIP Request Timestamp. Present with Charging Data Request [Start] and Charging Data Request [Event].
Service Delivery Start Time Stamp	O <sub>M</sub>	This field holds the time stamp reflecting either: successful session set-up, a delivery unrelated service, an unsuccessful session set-up and an unsuccessful session unrelated request. This parameter corresponds to SIP Response Timestamp. Present with Charging Data Request [Start] and Charging Data Request [EVENT].
Service Delivery End Time Stamp	Oc	This field records the time at which the service delivery was terminated. It is Present only in SIP session related case. This parameter corresponds to SIP Request Timestamp. Present with Charging Data Request [Stop].
Record Opening Time	O <sub>C</sub>	A time stamp reflecting the time the CDF opened this record. Present only in SIP session related case.
Record Closure Time	OM	A Time stamp reflecting the time the CDF closed the record.
Application Servers Information	O <sub>C</sub>	This is a grouped CDR field containing the fields: "Application Server Involved" and "Application Provided Called Parties".
Application Servers Involved	Oc	Holds the ASs (if any) identified by the SIP URIs.
Application Provided Called Parties	Oc	Holds a list of the Called Party Address(es), if the address(es) are determined by an AS (SIP URI, E.164).
Inter Operator Identifiers	O <sub>C</sub>	Holds the identification of the home network (originating and terminating) if exchanged via SIP signalling, as recorded in the <i>P</i> -Charging-Vector header.
Originating IOI	O <sub>C</sub>	This parameter corresponds to Orig-IOI header of the P-Charging-Vector defined in TS 24.229 [204].
Terminating IOI	O <sub>C</sub>	This parameter corresponds to Term-IOI header of the P-Charging-Vector defined in TS 24.229 [204].
Local Record Sequence Number	Ом	This field includes a unique record number created by this node. The number is allocated sequentially for each partial CDR (or whole CDR) including all CDR types. The number is unique within the CDF.
Record Sequence Number	Oc	This field contains a running sequence number employed to link the partial records generated by the CDF for a particular session.

Cause For Record         Ovd         This field contains a reason for the close of the CDR.           Closing         No         This field provides additional diagnostics when the CDF detects missing Charging Informplete CDR.           Incomplete CDR         Ovd         This field provides additional diagnostics when the CDF detects missing Charging Informplete CDR.           IMS Charging Identifier         Ovd         This is a grouped field which may occur several times in one CDR.           Components         Each occurrence shall describe a change in the state (inscribed-vactive or vice versa) of the media components negoniated during the SIP ession active before the final SIP session active before SDP active active detects.           SDP Type         Ovd         This parameter indicates if the SDP media component is an SDP offer or SDP answer.           SDP Media         Ovd         This if eld comprising several sub-fields associated with one media components. Snoe several media components mess.           SDP Media         Ovd         This if eld holds the name of the media as available in the SDP data.           SDP Media         Ovd         This if eld holds the attributes of the media as available in the SDP data.           SDP Media         Ovd         This if eld holds the attreactive active assor	Field	Category	Description	
Incomplete CDR Indication         Oc.         This field provides additional diagnostics when the CDF detects missing Charging Data Requests.           IMS Charging Identifier         Ov.         This parameter holds the IMS charging Identifier (ICID) as generated by the IMS node for the SIP session.           List of Early SDP Media         Oc.         This is a grouped field which may occur several times in one CDR. Each occurrence shall describe a change in the state (incattive/active or vice versa) of the media components negotiated during the SIP session establishment previously to the reception of a SIP final response to the initial SIP Invite. This field shall not be present in either session or event CDRs.           SDP Session         Oc.         Holds the Sassion portion of SDP data exchanged in the above mentioned scenario, if available.           SDP Offer         Ov.         This parameter indicates if the SDP media component is an SDP offer or SDP answer.           SDP Media         Ov.         This parameter contains the time of the SIP Request which conveys the SDP offer.           SDP Media         Ov.         This parameter contains the time of the response to the SIP Request which component. Since several media component may exist for a session in parallel these sub-fields may occur several times.           SDP Media         Ov.t         This field holds the name of the media as available in the SDP data.           Same         Ov.t         This field holds the attributes of the media as available in the SDP data.           SDP Media         Ov.t         This fiel	Cause For Record		•	
Indication         Data Reguests.           IMS Charging Identifier         Own         This parameter holds the IMS charging identifier (ICID) as generated by the Identifier (ICID) as generated in the IDE of Identifier (ICID) as generated in the IDE of Identifier (ICID) as generated by the Identifier (ICID) as generated by the Identifier (ICID) as generated in the IDE of Identifier (Identifier Identifier Identidentifier Identifier Identifier Identidentifier Identifier Iden	Closing			
INS Charging Identifier         Ont         This parameter holds the IMS charging identifier (ICID) as generated by the IMS node for the SIP session.           List of Early SDP Media         Oc         This is a grouped field which may occur several times in one CDR. Each occurrence shall desoribe a change in the state (incative/active vice vice versa) of the media components negotiated during the SIP session establishment previously to the reception of a SIP infan response to the initial SIP Invite. This field chall not be present in either session or event CDRs.           SDP Session         Oc         This field can be present in either session or event CDRs.           SDP Session         Oc         This parameter indicates if the SDP media components are set to active before the final SIP Invite.           SDP Media         Ow         This parameter indicates if the SDP media component is an SDP offer or SDP answer.           SDP Offer         Ow         This parameter contains the time of the response to the SIP Request which conveys the SDP answer.           SDP Media         Ow         This parameter contains the time of the response to the SDP data.           Components         Ow         This is a grouped field comprising several sub-fields associated with one media component. Since several media components may exist for a session in parallel these sub-fields may occur several media components as available in the SDP data.           Name         Ow         This if eild holds the name of the media as available in the SDP data.           Name         Ow         This if eild		Oc	This field provides additional diagnostics when the CDF detects missing Charging	
Index for the SIP session.         Index for the SIP session.           List of Early SDP Media         Oc         This is a grouped field which may occur several times in one CDR.           Components         Components and the state (inactive/active or vice versa) of the media components are set to active before the finital SIP rovie.           SDP Session         Oc         This is indican be present in o media components are set to active before the finital SIP rovie is received.           SDP Session         Oc         Holds the Session portion of SDP data exchanged in the above mentioned scenario, if available.           SDP Type         Ow         This parameter indicates if the SDP media components is an SDP offer or SDP answer.           SDP Answer         Ow         This parameter contains the time of the SIP Request which conveys the SDP differ.           SDP Media         Ow         This parameter indicates if the components available in the SDP data.           SDP Media         Ow         This is arraneter contains the time of the response to the SIP Request which conveys the SDP answer.           SDP Media         Ow         This is a grouped field comprising several sub-field as available in the SDP data.           SDP Media         Ow         This is parameter holds the charging identifier from the access network, consisting of either GPR charging ID (GCD) which is generated by the GRSN for a GPRS PDP context or the Access Network. Charging Identifier Value which as occur several itmes in one CDR. The first concurence describes the initilal				
List of Early SDP Media         Oc         This is a grouped field which may occur several times in one CDR.           Components         Each occurrence shall describe a change in the state (inactive/active or vice versa) of the media components negotiated during the SIP session establishment previously to the reception of a SIP final response to the initial SIP Invite.           SDP Session         Oc         Holds the Session protein of a SIP final response to a citive before the final SIP envise.           SDP Session         Oc         Holds the Session protein of SDP data exchanged in the above mentioned scenario, if available.           SDP Offer         Owd         This parameter indicates if the SDP media component is an SDP offer or SDP answer.           SDP Offer         Owd         This parameter contains the time of the response to the SIP Request which conveys the SDP answer.           SDP Media         Owd         This is a grouped field comprising several sub-fields associated with one media components may exist for a session in parallel these sub-fields may occur several times.           SDP Media         Owd         This field holds the name of the media as available in the SDP data.           Correlation ID         Owd         This field holds the charging identifier from the acces network, consisting of either CPRS charging ID (QCID) which is generated by the QSD for a CPRS PD data.           Name         Owd         This ifield holds the charging identifier from the acces network when PCC architecture is implemented.           Name	IMS Charging Identifier	OM		
Components         Each occurrence shall describe a change in the state (inactive/active or vice versa) of the media components are spottated during the SIP session establishment. This field shall not be present in media components are set to active before the final SIP session assession or event.           SDP Session         Oc         Holds the present in media components are set to active before the final SIP privite is received.           SDP Session         Oc         Holds the Session portion of SDP data exchanged in the above mentioned scenario, if available.           SDP Type         OM         This parameter indicates if the SDP media component is an SDP offer or SDP answer.           SDP Answer         OM         This parameter contains the time of the SIP Request which conveys the SDP offer.           SDP Media         OM         This parameter contains the time of the response to the SIP Request which conveys the SDP answer.           SDP Media         OM         This parameter contains the time of the response to the SIP Request which conveys the SDP answer.           SDP Media         OM         This is a grouped field comprising several sub-fields may occur several times.           SDP Media         OM         This field holds the name of the media as available in the SDP data.           Correlation ID         OM         This is parameter holds the charging identifier from the access network, consisting of either GPRS charging ID (GCD) which is generated by the GSN to a GRN S PDP Context or the Access Network Charging Identifier Value which is generated by an Other GSN to a	List of Faster ODD Markin	0		
versa) of the media components negotiated during the SIP session establishment previously to the reception of a SIP final response to the initial SIP Invite. This field shall not be present in omedia components are set to active before the final SIP invite is received. This field can be present in either session or event CDRs.           SDP Session         O <sub>C</sub> Holds the Session portion of SDP data exchanged in the above mentioned scenario. If available.           SDP Type         O <sub>M</sub> This parameter indicates if the SDP media component is an SDP offer or SDP answer.           SDP Offer         O <sub>M</sub> This parameter contains the time of the SIP Request which conveys the SDP answer.           SDP Media         O <sub>M</sub> This parameter contains the time of the response to the SIP Request which conveys the SDP answer.           SDP Media         O <sub>M</sub> This is a grouped field comprising several sub-fields associated with one media component. Since several media components may exist for a session in parallel these sub-fields may occur several times.           SDP Media         O <sub>M</sub> This field holds the attributes of the media as available in the SDP data.           SDP Media         O <sub>M</sub> This field holds the charging identifier from the access network, consisting of either CPRS charging ID (GCID) which is generated by the GCSN for a GPRS PDP context or the Access Network.           Name         Cor         This field indicates if the called party has requested the session modification and it is present only if neitilat session regulation which is generated by another type of access network.     <		Oc		
previously to the reception of a SIP final response to the initial SIP Invite. This field shall not be present if no media components are set to active before the final SIP session answer to the initial SIP Invite is received. This field can be present in one media components are set to active before the scenario, if available.           SDP Session         Oc         Holds the Session portion of SDP data exchanged in the above mentioned scenario, if available.           SDP Type         Om         This parameter indicates if the SDP media component is an SDP offer or SDP answer.           SDP Offer         Om         This parameter contains the time of the SIP Request which conveys the SDP offer.           SDP Answer         Om         This parameter contains the time of the response to the SIP Request which component. Since several media components may exist for a session in parallel these sub-fields may occur several times.           SDP Media         Om         This field holds the attributes of the media as available in the SDP data.           Mame         Om         This field holds the attributes of the media as available in the SDP data.           SDP Media         Om         This field holds the attributes of the media as available in the SDP data.           Access         Cc         This field holds the attributes of the media as available in the SDP data.           Description         Om         This field holds the attributes of the media as available in the SDP data.           Access         Cc         This parameter holds the charging identifi	Components			
This field shall not be present if no media components are set to active before the final SIP invite is received.           SDP Session         O <sub>C</sub> SDP Session         O <sub>C</sub> SDP Session         O <sub>C</sub> SDP Type         O <sub>M</sub> This field can be present in either session or event CDRs.           SDP Offer         O <sub>M</sub> This parameter indicates if the SDP media component is an SDP offer or SDP answer.           SDP Offer         O <sub>M</sub> This parameter contains the time of the SIP Request which conveys the SDP mover.           SDP Media         O <sub>M</sub> Components         This parameter contains the time of the response to the SIP Request which conveys the SDP answer.           SDP Media         O <sub>M</sub> This is a grouped field comprising several sub-fields associated with one media component. Since several media component sme several media cot as available in the SDP data.           SDP Media         O <sub>M</sub> This field holds the attributes of the media as available in the SDP data.           SDP Media         O <sub>M</sub> This field indicates if the called party has requested by the GCSN for a GPRS PDP context or the Access Network. Charging Identifier Value which is generated by another type of acceses network.           Korela				
Initial SIP session answer to the initial SIP nivite is received. This field can be present in either session or event CDRs.           SDP Session         Oc SDP Type         Adds the Session portion of SDP data exchanged in the above mentioned scenario, if available.           SDP Offer         Ou Timestamp         Ou This parameter indicates if the SDP media component is an SDP offer or SDP answer.           SDP Answer         Ou This parameter contains the time of the response to the SIP Request which conveys the SDP answer.           SDP Media         Ou This is a grouped field comprising several sub-fields associated with one media component. Since several times.           SDP Media         Ou This field holds the name of the media as available in the SDP data.           SDP Media         Ou This field holds the attributes of the media as available in the SDP data.           SDP Media         Ou Ame         This field holds the charging identifier from the access network, consisting of either GPRS charging ID (GCID) which is generated by the GGSN for a GPRS PDP context or the Access Network Charging Identifier Value which is generated by another type of access network when PCC architecture is implemented.           Media Initiator Flag         Oc This field indicates if the called party.           List of SDP Media         Oc This field holds the charging identifier the other would stem from session re-negotiations. The field is present only if a SIP session related case           Media Initiator Flag         Oc This field holds the session potion of the SDP data exchanged between the User Agents if available in t				
SDP Sesion         Oc.         Holds the Session portion of SDP data exchanged in the above mentioned scenario, if available.           SDP Type         Om         This parameter indicates if the SDP media component is an SDP offer or SDP answer.           SDP Answer         Om         This parameter contains the time of the SIP Request which conveys the SDP offer.           SDP Answer         Om         This parameter contains the time of the response to the SIP Request which conveys the SDP answer.           SDP Media         Om         This is a grouped field comprising several sub-fields associated with one media components.           SDP Media         Om         This field holds the name of the media as available in the SDP data.           Name         Om         This field holds the attributes of the media as available in the SDP data.           SDP Media         Om         This field holds the charging identifier from the access network, consisting of either GPRS charging ID (GCID) which is generated by the GGSN for a GPRS PDP context or the Access Network Charging Identifier Value which is generated by another type of access network.           Media Initiator Flag         Oc         This field indicates if the called party has requested the session modification and it is present only if received from the access network when PCC architecture is implemented.           Media Initiator Flag         Oc         This is a grouped field which may occur several times.           SDP Media         Oc         This is a grouped field which may				
SDP Session         Oc         Holds the Session portion of SDP data exchanged in the above mentioned scenario, if available.           SDP Type         O <sub>M</sub> This parameter indicates if the SDP media component is an SDP offer or SDP answer.           SDP Answer         O <sub>M</sub> This parameter contains the time of the SIP Request which conveys the SDP offer.           SDP Answer         O <sub>M</sub> This parameter contains the time of the response to the SIP Request which conveys the SDP answer.           SDP Media         O <sub>M</sub> This is a grouped field comprising several sub-fields associated with one media component. Since several media components may exist for a session in parallel these sub-fields may occur several times.           SDP Media         O <sub>M</sub> This field holds the name of the media as available in the SDP data.           Name         O <sub>M</sub> This field holds the attributes of the media as available in the SDP data.           SDP Media         O <sub>M</sub> This field holds the charging identifier from the access network, consisting of either GPRS charging ID (GCID) which is generated by the GSN for a GPRS PDP context or the Access Network.           Matia Initiator Flag         O <sub>C</sub> This field indicates if the called party has requested the session modification and it is present only if received from the access network when PCC architecture is implemented.           Its of SDP Media         O <sub>C</sub> This is a grouped field which may occur several imes in one CDR. The first occurreac describes the initital session negotitaton wh				
SDP Type         O <sub>M</sub> This parameter indicates if the SDP media component is an SDP offer or SDP answer.           SDP Offer         O <sub>M</sub> This parameter contains the time of the SIP Request which conveys the SDP offer.           SDP Answer         O <sub>M</sub> This parameter contains the time of the response to the SIP Request which conveys the SDP answer.           SDP Media         O <sub>M</sub> This is a grouped field comprising several sub-fields associated with one media components           SDP Media         O <sub>M</sub> This field holds the name of the media as available in the SDP data.           Name         O <sub>M</sub> This field holds the attributes of the media as available in the SDP data.           SDP Media         O <sub>M</sub> This field holds the attributes of the media as available in the SDP data.           Description         O <sub>C</sub> This parameter holds the charging identifier from the access network, consisting of either GPRS charging ID (GCID) which is generated by the GGSN for a GPRS PDP context or the Access Network Charging Identifier Value which is generated by another type of access network.           Media Initiator Flag         O <sub>C</sub> This field indicates if the called party has requested the session modification and it is present only if the initiator was the called party.           List of SDP Media         O <sub>C</sub> This field indicates if the SDP media component is an SDP offer or SDP answer.           SDP Session         O <sub>C</sub> This field holdis present only in a SIP se	SDP Session	O <sub>C</sub>		
SDP Offer Timestamp         OM         This parameter contains the time of the SIP Request which conveys the SDP offer.           SDP Answer         OM         This parameter contains the time of the response to the SIP Request which conveys the SDP answer.           SDP Media         OM         This is a grouped field comprising several sub-fields associated with one media components. Since several media components may exist for a session in parallel these sub-fields may occur several times.           SDP Media         OM         This field holds the name of the media as available in the SDP data.           Name         SDP Media         OM           SDP Media         OM         This parameter holds the charging identifier from the access network, consisting of either GPRS charging ID (GCID) which is generated by the GGSN for a GPRS PDP context or the Access Network. Lit is present only if received from the access network when PCC architecture is implemented.           Media Initiator Flag         Oc         This field indicates if the called party has requested the session modification and it is present only if ne initiator was the called party.           List of SDP Media         Oc         This is a grouped field which may occur several times.           SDP Session         Oc         This is a grouped field which may occur several times in one CDR. The first occurrence describes the initial session related case           SDP Session         Oc         This is a grouped field which may occur several times in an SDP offer or SDP answer.           SIP Requ	Description		scenario, if available.	
SDP Offer         OM         This parameter contains the time of the SIP Request which conveys the SDP offer.           SDP Answer         OM         This parameter contains the time of the response to the SIP Request which conveys the SDP answer.           SDP Media         OM         This is a grouped field comprising several sub-fields associated with one media components           SDP Media         OM         This field holds the name of the media as available in the SDP data.           Name         This field holds the name of the media as available in the SDP data.           SDP Media         OM         This field holds the charging identifier from the access network, consisting of either GPRS charging ID (GCID) which is generated by the GGSN for a GPRS PDP context or the Access Network Charging Identifier Value which is generated by another type of access network.           Media Initiator Flag         Oc         This field indicates if the called party has requested the session modification and it is present only if received from the access network when PCC architecture is implemented.           List of SDP Media         Oc         This field indicates if the called party has requested the session modification and it is present only in a SIP session negotiation whilst the other would stem from session renegotiations.           SDP Media         Oc         This field indicates if the called party.           Components         Oc         This field holds the ession negotiation whilst the other would stem from session renegotiations.           SDP Session	SDP Type	OM	This parameter indicates if the SDP media component is an SDP offer or SDP	
Timestamp         offer.           SDP Answer         O <sub>M</sub> This parameter contains the time of the response to the SIP Request which conveys the SDP answer.           SDP Media         O <sub>M</sub> This is a grouped field comprising several sub-fields associated with one media components may exist for a session in parallel these sub-fields may occur several times.           SDP Media         O <sub>M</sub> This field holds the name of the media as available in the SDP data.           Pascription         This parameter holds the charging identifier from the access network, consisting of either GPRS charging ID (GCID) which is generated by the GGSN for a GPRS PDP context or the Access Network Charging Identifier Value which is generated by another type of access network. It is present only if received from the access network when PCC architecture is implemented.           Media Initiator Flag         O <sub>C</sub> This is grouped field which may occur several times in one CDR. The first occurrence describes the initial session related case           SDP Media         O <sub>C</sub> This is grouped field which may occur several times in one CDR. The first occurrence describes the initial session related case           SDP Session         O <sub>C</sub> This is parameter indicates if the SDP media component is an SDP offer or SDP answer.           SDP Type         O <sub>M</sub> This session portion of the SDP data exchanged between the User Agents if available in the SIP ransaction.           SDP Session         O <sub>C</sub> This is parameter contains the time of the SIP Request (usually a (Re)Invite). T				
SDP Answer         OM         This parameter contains the time of the response to the SIP Request which conveys the SDP answer.           SDP Media         Ow         This is a grouped field comprising several sub-fields associated with one media components Since several media components may exist for a session in parallel these sub-fields may occur several times.           SDP Media         Ow         This field holds the name of the media as available in the SDP data.           Name         Ow         This parameter holds the charging identifier from the access network, consisting of either GPRS charging ID (GCID) which is generated by the GGSN for a GPRS PDP context or the Access Network Charging Identifier Value which is generated by another type of access network. It is present only if received from the access network when PCC architecture is implemented.           Media Initiator Flag         Oc         This is a grouped field which may occur several times in one CDR. The first occurrence describes the initial session regotiation whilst the other would stem from session re-negotiations.           SDP Media         Oc         This is parameter contains the time of the SIP Request (usually a (Re)Invite). This is a grouped field which may occur several times in one CDR. The first occurrence describes the initial session negotiation whilst the other would stem from session re-negotiations.           SDP Session         Oc         Holds the SIP Request (usually a (Re)Invite). This parameter contains the time of the SIP Request (usually a (Re)Invite). This parameter corresponds to SIP Request (usually a (Re)Invite). This parameter corresponds to SIP Request (usually a (Re)Invite). This parameter corresponds to S		OM		
Timestamp         conveys the SDP answer.           SDP Media         O <sub>M</sub> This is a grouped field comprising several sub-fields associated with one media component. Since several media components may exist for a session in parallel these sub-fields may occur several times.           SDP Media         O <sub>M</sub> This field holds the name of the media as available in the SDP data.           Name         O <sub>M</sub> This field holds the attributes of the media as available in the SDP data.           Description         O <sub>M</sub> This parameter holds the charging identifier from the access network, consisting of either GPRS charging ID (GCID) which is generated by the GGSN for a GPRS PDP context or the Access Network. Charging Identifier Value which is generated by another type of access network.           List of SDP Media         O <sub>C</sub> This is a grouped field which may occur several times in one CDR. The first components           SDP Session         O <sub>C</sub> This is a grouped field which may occur several times in one CDR. The first available in the SIP transaction.           SDP Session         O <sub>C</sub> This parameter indicates if the called party.           SDP Type         O <sub>M</sub> This parameter indicates if the SDP media component is an SDP offer or SDP answer.           SDP Type         O <sub>M</sub> This is a grouped field which may occur several items in one CDR. The first available in the SIP transaction.           SDP Type         O <sub>M</sub> This is aresthore the sIP Peresentonty in solar session related		_		
SDP Media Components         O <sub>M</sub> This is a grouped field comprising several sub-fields associated with one media component. Since several media components may exist for a session in parallel these sub-fields may occur several times.           SDP Media         O <sub>M</sub> This field holds the name of the media as available in the SDP data.           Name         O <sub>M</sub> This field holds the attributes of the media as available in the SDP data.           SDP Media         O <sub>M</sub> This parameter holds the charging identifier from the access network, consisting of either GPRS charging ID (GCID) which is generated by the GSN for a GPRS PDP context or the Access Network Charging Identifier Value which is generated by another type of access network.           Media Initiator Flag         O <sub>C</sub> This field indicates if the called party has requested the session modification and it is present only if received from the access network when PCC architecture is implemented.           List of SDP Media         O <sub>C</sub> This is eignopued field which may occur several times in one CDR. The first occurrence describes the initial session negotiation whilst the other would stem from session re-negotiations.           SDP Type         O <sub>M</sub> This parameter contains the time of the SIP Request           SIP Request         O <sub>C</sub> This parameter contains the time of the SIP Request (usually a (Re)Invite). This parameter corresponds to SIP Request Timestamp in the Charging Data Request (Interim).           SIP Request         O <sub>C</sub> This parameter contains the time of the response to the SIP Request		OM		
Components         component. Since several media components may exist for a session in parallel these sub-fields may occur several times.           SDP Media         O <sub>M</sub> This field holds the name of the media as available in the SDP data.           SDP Media         O <sub>M</sub> This field holds the attributes of the media as available in the SDP data.           Description         Access         O <sub>C</sub> This parameter holds the charging identifier from the access network, consisting of either GPRS charging [D (GCI)) which is generated by the GGSN for a GPRS PDP context or the Access Network. Charging Identifier Value which is generated by another type of access network.           Media Initiator Flag         O <sub>C</sub> This field indicates if the called party has requested the session modification and it is present only if the initiator was the called party.           List of SDP Media         O <sub>C</sub> This field indicates if the called party has requested the session modification and it is present only if the initial session negotiation whils the other would stem from session re-negotiations. The field is present only in a SIP session related case           SDP Session         O <sub>C</sub> This parameter indicates if the SDP media component is an SDP offer or SDP answer.           SIP Request         O <sub>C</sub> This parameter contains the time of the response to the SIP Request (usually a 200 OK). This parameter contains the time of the response to the SIP Request (usually a 200 OK). This parameter contains the time of the response to the SIP Request (Interim).           SIP Request         O <sub>C</sub> <				
SDP Media         O <sub>M</sub> This field holds the name of the media as available in the SDP data.           Name         O <sub>M</sub> This field holds the name of the media as available in the SDP data.           SDP Media         O <sub>M</sub> This field holds the attributes of the media as available in the SDP data.           Description         Access         O <sub>C</sub> This parameter holds the charging identifier from the access network, consisting of either GPRS charging ID (GCID) which is generated by the GGSN for a GPRS PDP context or the Access Network Charging Identifier Value which is generated by another type of access network.           It is present only if received from the access network when PCC architecture is implemented.         This field indicates if the called party has requested the session modification and it is present only if the initiator was the called party.           List of SDP Media         O <sub>C</sub> This is a grouped field which may occur several times in one CDR. The first occurrence describes the initial session related case           SDP Session         O <sub>C</sub> Holds the SSDP media component is an SDP offer or SDP answer.           SDP Type         O <sub>M</sub> This parameter contains the time of the SIP Request (usually a (Re)Invite). This parameter corresponds to SIP Response Toresponse to the SIP Request (Interim).           SIP Request         O <sub>C</sub> This parameter contains the time of the response to the SIP Request (usually a CD OK). This parameter corresponds to SIP Response Timestamp in the Charging Data Request [Interim].           SIP Req		OM		
SDP Media         OM         This field holds the name of the media as available in the SDP data.           Name         SDP Media         OM         This field holds the attributes of the media as available in the SDP data.           Description         Access         Oc         This parameter holds the charging identifier from the access network, consisting of either GPRS charging ID (GCID) which is generated by the GGSN for a GPRS PDP context or the Access Network Charging Identifier Value which is generated by another type of access network. It is present only if received from the access network when PCC architecture is implemented.           Media Initiator Flag         Oc         This field indicates if the called party has requested the session modification and it is present only if received field which may occur several times in one CDR. The first occurrence describes the initial session negotiation whilst the other would stem from session renegotiations. The field is present only in a SIP session related case           SDP Session         Oc         This parameter indicates if the SDP media component is an SDP offer or SDP answer.           SIP Request         Oc         This parameter contains the time of the SIP Request (usually a (Re)Invite). This parameter corresponds to SIP Request (usually a (Re)Invite). This parameter contains the time of the response to the SIP Request (usually a 200 OK). This parameter corresponds to SIP Response Timestamp.           SIP Request         Oc         This parameter contains the time of the response to the SIP Request (usually a 200 OK). This parameter corresponds to SIP Response Timestamp In the Charging Data Request (Interim).	Components			
Name         Om         This field holds the attributes of the media as available in the SDP data.           Description         Access         Oc         This parameter holds the charging identifier from the access network, consisting of either GPRS charging ID (GCID) which is generated by the GGSN for a GPRS PDP context or the Access Network Charging Identifier Value which is generated by another type of access network. Charging Identifier Value which is generated by another type of access network. Charging Identifier Value which is generated by another type of access Network Charging Identifier Value which is generated by another type of access Network. Charging Identifier Value which is generated by another type of access Network Charging Identifier Value which is generated by another type of access Network Charging Identifier Value which is generated by another type of access Network Charging Identifier Value which is generated by another type of access Network Charging Identifier Value which is generated by another type of access Network Charging Identifier Value which is generated by another type of access Network Charging Identifier Value which is generated by another type of access Network Charging Identifier Value which is generated by the GSN for a GPRS properiod in the SIP process Network Charging Identifier Value which is generated by the GSN for a SPRS properiod is grouped field which may occur several times in one CDR. The first is grouped field which may occur several times in one CDR. The first occurrence describes the initial session negotiation whilst the other would stem from session related case           SDP Session         Oc         Holds the Session portion of the SDP data exchanged between the User Agents if available in the SIP Request if the SIP Request if the spreameter corresponds to SIP Request (Interim).           SIP	SDP Media	0.4		
SDP Media Description         O <sub>M</sub> This field holds the attributes of the media as available in the SDP data.           Access         O <sub>C</sub> This parameter holds the charging identifier from the access network, consisting of either GPRS charging ID (GCID) which is generated by the GGSN for a GPRS PDP context or the Access Network Charging Identifier Value which is generated by another type of access network. It is present only if received from the access network when PCC architecture is implemented.           Media Initiator Flag         O <sub>C</sub> This field indicates if the called party has requested the session modification and it is present only if the initiator was the called party.           List of SDP Media         O <sub>C</sub> This is a grouped field which may occur several times in one CDR. The first occurrence describes the initial session negotiation whilst the other would stem from session re-negotiations. The field is present only in a SIP session related case           BDP Session         O <sub>C</sub> This parameter contains the time of the SIP Request (usually a (Re)Invite). This parameter corresponds to SIP Request (usually a (Re)Invite). This parameter corresponds to SIP Request (usually a (Re)Invite). This parameter corresponds to SIP Request Timestamp in the Charging Data Request [Interim].           SIP Request         O <sub>C</sub> This parameter contains the time of the response to the SIP Request (usually a 200 OK). This parameter corresponds to SIP Response Timestamp In the Charging Data Request [Interim].           SIP Request         O <sub>C</sub> This parameter contains the time of the response to the SIP Request Timestamp         O <sub>C</sub>		Ом	This field floids the fidthe of the filedia as available in the SDF data.	
Description         Cc         This parameter holds the charging identifier from the access network, consisting of either GPRS charging ID (GCID) which is generated by the GGSN for a GPRS PDP context or the Access Network Charging Identifier Value which is generated by another type of access network.           Media Initiator Flag         Oc         This field indicates if the called party has requested the session modification and it is present only if the initiator was the called party.           List of SDP Media         Oc         This is a grouped field which may occur several times in one CDR. The first occurrence describes the initial session negotiation whilst the other would stem from session re-negotiations. The field is present only if the Itransaction.           SDP Session         Oc         Holds the Session portion of the SDP data exchanged between the User Agents if available in the SIP transaction.           SIP Request         Oc         This parameter contains the time of the SIP Request (usually a (Re)Invite). This parameter contains the time of the response to the SIP Request (Interim).           SIP Response         Oc         This parameter contains the mile of the response to the SIP Request (usually a 200 OK). This parameter corresponds to SIP Response Timestamp in the Charging Data Request Timestamp.           SIP Request         Oc         This parameter contains the milliseconds fraction in relation to the SIP Request (usually a 200 OK). This parameter corresponds to SIP Response Timestamp In the Charging Data Request Timestamp.           SIP Request         Oc         This parameter contains the milliseconds fraction in relation to the SIP		Ом	This field holds the attributes of the media as available in the SDP data.	
Access Correlation ID       Oc atither GPRS charging ID (GCID) which is generated by the GGSN for a GPRS PDP context or the Access Network Charging Identifier Value which is generated by another type of access network. It is present only if received from the access network when PCC architecture is implemented.         Media Initiator Flag       Oc components       This field indicates if the called party has requested the session modification and it is present only if the initiator was the called party.         List of SDP Media       Oc components       This field indicates if the called party has requested the session modification and it is present only if the initiator was the called party.         SDP Session       Oc correlation       This is a grouped field which may occur several times in one CDR. The first occurrence describes the initial session negotiation whilst the other would stem from session re-negotiations. The field is present only in a SIP session related case         SDP Session       Oc c       Holds the Session portion of the SDP media component is an SDP offer or SDP answer.         SIP Request       Oc This parameter contains the time of the SIP Request (usually a (Re)Invite). This parameter corresponds to SIP Request Timestamp in the Charging Data Request [Interrim].         SIP Request       Oc This parameter contains the time of the response to the SIP Request (usually a 200 OK). This parameter contains the milliseconds fraction in relation to the SIP Request Timestamp         SIP Request       Oc This parameter contains the milliseconds fraction in relation to the SIP Response Timestamp.         SIP Request Timestamp       Oc This para		<b>U</b> M		
Correlation ID       either GPRS charging ID (GCID) which is generated by the GGSN for a GPRS PDP context or the Access Network Charging Identifier Value which is generated by another type of access network.         Media Initiator Flag       Oc       This field indicates if the called party has requested the session modification and it is present only if received from the access network when PCC architecture is implemented.         List of SDP Media       Oc       This is a grouped field which may occur several times in one CDR. The first occurrence describes the initial session negotiation whilst the other would stem from session re-negotiations. The field is present only in a SIP session related case         SDP Session       Oc       Holds the Session portion of the SDP media component is an SDP offer or SDP answer.         SIP Request       Oc       This parameter contains the time of the SIP Request (usually a (Re)Invite). This parameter corresponds to SIP Request (Interim).         SIP Response       Oc       This parameter contains the time of the response to the SIP Request (usually a 200 OK). This parameter corresponds to SIP Response to the SIP Request (usually a 200 OK). This parameter contains the time of the response to the SIP Request (usually a 200 OK). This parameter contains the milliseconds fraction in relation to the SIP Request Timestamp         SIP Response       Oc       This parameter contains the milliseconds fraction in relation to the SIP Request Timestamp.         SIP Response       Oc       This parameter contains the milliseconds fraction in relation to the SIP Request Timestamp.         SIP Response <td< td=""><td></td><td>Oc</td><td>This parameter holds the charging identifier from the access network, consisting of</td></td<>		Oc	This parameter holds the charging identifier from the access network, consisting of	
by another type of access network. It is present only if received from the access network when PCC architecture is implemented.Media Initiator FlagOcThis field indicates if the called party has requested the session modification and it is present only if the initiator was the called party.List of SDP Media ComponentsOcThis is a grouped field which may occur several times in one CDR. The first occurrence describes the initial session negotiation whilst the other would stem from session re-negotiations. The field is present only in a SIP session related caseSDP Session DescriptionOcThis parameter indicates if the SDP data exchanged between the User Agents if available in the SIP transaction.SDP TypeOmThis parameter contains the time of the SIP Request (usually a (Re)Invite). This parameter corresponds to SIP Request (usually a (Re)Invite). This parameter corresponds to SIP Request (usually a (200 OK). This parameter corresponds to SIP Response TimestampSIP Request TimestampOcThis parameter contains the time of the response to the SIP Request (usually a 200 OK). This parameter corresponds to SIP Response Timestamp In the Charging Data Request [Interim].SIP Request TimestampOcThis parameter contains the milliseconds fraction in relation to the SIP Request Timestamp.SDP Media ComponentsOmThis parameter contains the milliseconds fraction in relation to the SIP Response Timestamp.SDP Media ComponentsOmThis parameter contains the milliseconds fraction in relation to the SIP Response Timestamp.SDP Media ComponentsOmThis is a grouped field comprising several sub-fields associated with one media compon	Correlation ID	_		
It is present only if received from the access network when PCC architecture is implemented.           Media Initiator Flag         Oc         This field indicates if the called party has requested the session modification and it is present only if the initiator was the called party.           List of SDP Media         Oc         This is a grouped field which may occur several times in one CDR. The first occurrence describes the initial session negotiation whilst the other would stem from session re-negotiations. The field is present only in a SIP session related case           SDP Session         Oc         Holds the Session portion of the SDP data exchanged between the User Agents if available in the SIP transaction.           SDP Type         Om         This parameter contains the time of the SIP Request (usually a (Re)Invite). This parameter corresponds to SIP Request Timestamp in the Charging Data Request [Interim].           SIP Response         Oc         This parameter contrains the time of the response to the SIP Request (usually a 200 OK). This parameter corresponds to SIP Response Timestamp In the Charging Data Request [Interim].           SIP Request         Oc         This parameter contains the time of the response to the SIP Request (usually a 200 OK). This parameter corresponds to SIP Response Timestamp In the Charging Data Request [Interim].           SIP Request         Oc         This parameter contains the milliseconds fraction in relation to the SIP Request Timestamp Fraction           SIP Response         Oc         This parameter contains the milliseconds fraction in relation to the SIP Response Timestamp.			PDP context or the Access Network Charging Identifier Value which is generated	
Implemented.           Media Initiator Flag         Oc         This field indicates if the called party has requested the session modification and it is present only if the initiator was the called party.           List of SDP Media         Oc         This is a grouped field which may occur several times in one CDR. The first occurrence describes the initial session negotiation whilst the other would stem from session re-negotiations. The field is present only in a SIP session related case           SDP Session         Oc         Holds the Session portion of the SDP data exchanged between the User Agents if available in the SIP transaction.           SDP Type         Om         This parameter indicates if the SDP media component is an SDP offer or SDP answer.           SIP Request         Oc         This parameter contains the time of the SIP Request (usually a (Re)Invite). This parameter corresponds to SIP Request (usually a (Re)Invite). This parameter corresponds to SIP Request (usually a 200 OK). This parameter corresponds to SIP Response Timestamp In the Charging Data Request [Interim].           SIP Request         Oc         This parameter contains the time of the response to the SIP Request (usually a 200 OK). This parameter corresponds to SIP Response Timestamp In the Charging Data Request [Interim].           SIP Request         Oc         This parameter contains the milliseconds fraction in relation to the SIP Request Timestamp Fraction           SIP Response         Oc         This parameter contains the milliseconds fraction in relation to the SIP Response Timestamp.           SIP Response <td< td=""><td></td><td></td><td></td></td<>				
Media Initiator Flag         Oc         This field indicates if the called party has requested the session modification and it is present only if the initiator was the called party.           List of SDP Media         Oc         This is a grouped field which may occur several times in one CDR. The first occurrence describes the initial session negotiation whilst the other would stem from session re-negotiations. The field is present only in a SIP session related case           SDP Session         Oc         Holds the Session portion of the SDP data exchanged between the User Agents if available in the SIP transaction.           SDP Type         O <sub>M</sub> This parameter indicates if the SDP media component is an SDP offer or SDP answer.           SIP Request         Oc         This parameter contains the time of the SIP Request (usually a (Re)Invite). This parameter corresponds to SIP Request Timestamp in the Charging Data Request [Interim].           SIP Response         Oc         This parameter contains the time of the response to the SIP Request (usually a 200 OK). This parameter contains the time of the response to the SIP Request (usually a 200 OK). This parameter contains the milliseconds fraction in relation to the SIP Request Timestamp In the Charging Data Request [Interim].           SIP Request         Oc         This parameter contains the milliseconds fraction in relation to the SIP Request Timestamp In the Charging Data Request [Interim].           SIP Response         Oc         This parameter contains the milliseconds fraction in relation to the SIP Request Timestamp.           SIP Response         Oc <t< td=""><td></td><td></td><td></td></t<>				
is present only if the initiator was the called party.           List of SDP Media         Oc         This is a grouped field which may occur several times in one CDR. The first occurrence describes the initial session negotiation whilst the other would stem from session re-negotiations. The field is present only in a SIP session related case           SDP Session         Oc         Holds the Session portion of the SDP data exchanged between the User Agents if available in the SIP transaction.           SDP Type         Om         This parameter indicates if the SDP media component is an SDP offer or SDP answer.           SIP Request         Oc         This parameter contains the time of the SIP Request (usually a (Re)Invite). This parameter corresponds to SIP Request Timestamp in the Charging Data Request [Interim].           SIP Response         Oc         This parameter contains the time of the response to the SIP Request (usually a 200 OK). This parameter corresponds to SIP Response Timestamp In the Charging Data Request [Interim].           SIP Request         Oc         This parameter contains the milliseconds fraction in relation to the SIP Request Timestamp In the Charging Data Request [Interim].           SIP Response         Oc         This parameter contains the milliseconds fraction in relation to the SIP Request Timestamp.           SIP Response         Oc         This parameter contains the milliseconds fraction in relation to the SIP Response Timestamp.           SIP Response         Oc         This parameter contains the milliseconds fraction in relation to the SIP Response Timestamp.				
List of SDP Media Components       Oc       This is a grouped field which may occur several times in one CDR. The first occurrence describes the initial session negotiation whilst the other would stem from session re-negotiations. The field is present only in a SIP session related case         SDP Session Description       Oc       Holds the Session portion of the SDP data exchanged between the User Agents if available in the SIP transaction.         SDP Type       Om       This parameter indicates if the SDP media component is an SDP offer or SDP answer.         SIP Request Timestamp       Oc       This parameter contains the time of the SIP Request (usually a (Re)Invite). This parameter corresponds to SIP Request Timestamp in the Charging Data Request [Interim].         SIP Response Timestamp       Oc       This parameter contains the time of the response to the SIP Request (usually a 200 OK). This parameter corresponds to SIP Response Timestamp In the Charging Data Request [Interim].         SIP Request Timestamp Fraction       Oc       This parameter contains the milliseconds fraction in relation to the SIP Request Timestamp.         SIP Response Timestamp Fraction       Oc       This parameter contains the milliseconds fraction in relation to the SIP Response Timestamp.         SIP Response Timestamp Fraction       Oc       This parameter contains the milliseconds fraction in relation to the SIP Response Timestamp.         SIP Media Components       Om       This is a grouped field comprising several sub-fields associated with one med	Media Initiator Flag	Uc		
Components         occurrence describes the initial session negotiation whilst the other would stem from session re-negotiations. The field is present only in a SIP session related case           SDP Session         Oc         Holds the Session portion of the SDP data exchanged between the User Agents if available in the SIP transaction.           SDP Type         O <sub>M</sub> This parameter indicates if the SDP media component is an SDP offer or SDP answer.           SIP Request         Oc         This parameter contains the time of the SIP Request (usually a (Re)Invite). This parameter corresponds to SIP Request Timestamp in the Charging Data Request [Interim].           SIP Response         Oc         This parameter contains the time of the response to the SIP Request (usually a 200 OK). This parameter corresponds to SIP Response Timestamp In the Charging Data Request [Interim].           SIP Request         Oc         This parameter contains the milliseconds fraction in relation to the SIP Request Timestamp           SIP Response         Oc         This parameter contains the milliseconds fraction in relation to the SIP Request Timestamp.           SIP Request         Oc         This parameter contains the milliseconds fraction in relation to the SIP Response Timestamp.           SDP Media         O <sub>M</sub> This is a grouped field comprising several sub-fields associated with one media component. Since several media components may exist for a session in parallel these sub-fields may occur several times.           SDP Media         O <sub>M</sub> This field holds the name of the media as	List of SDD Modio	0		
from session re-negotiations. The field is present only in a SIP session related case         SDP Session       Oc       Holds the Session portion of the SDP data exchanged between the User Agents if available in the SIP transaction.         SDP Type       O <sub>M</sub> This parameter indicates if the SDP media component is an SDP offer or SDP answer.         SIP Request       Oc       This parameter contains the time of the SIP Request (usually a (Re)Invite). This parameter corresponds to SIP Request Timestamp in the Charging Data Request [Interim].         SIP Response       Oc       This parameter contains the time of the response to the SIP Request (usually a 200 OK). This parameter corresponds to SIP Response Timestamp In the Charging Data Request [Interim].         SIP Request       Oc       This parameter contains the milliseconds fraction in relation to the SIP Request Timestamp Fraction         SIP Request       Oc       This parameter contains the milliseconds fraction in relation to the SIP Request Timestamp.         SIP Response       Oc       This parameter contains the milliseconds fraction in relation to the SIP Response Timestamp.         SDP Media       O <sub>M</sub> This is a grouped field comprising several sub-fields associated with one media component. Since several media components may exist for a session in parallel these sub-fields may occur several times.         SDP Media       O <sub>M</sub> This field holds the name of the media as available in the SDP data. This parameter corresponds to SDP-Media-Name.         SDP Media       O <sub>M</sub>		Uc		
SIP Response TimestampOc AThis parameter contains the time of the response to the SIP Request IntertimestampOc AThis parameter contains the time of the response to the SIP Request Intertimestamp.SIP Request Timestamp FractionOc AThis parameter contains the time of the response to the SIP Request Intertimestamp.Oc This parameter contains the time of the response to the SIP Request Intertimestamp.SIP Request Timestamp FractionOc AThis parameter contains the time of the response to the SIP Request (Interim).SIP Request Timestamp FractionOc This parameter contains the time of the response to the SIP Request Timestamp.SIP Response Timestamp FractionOc This parameter contains the milliseconds fraction in relation to the SIP Request Timestamp.SIP Media ComponentsOm This is a grouped field comprising several sub-fields associated with one media components may exist for a session in parallel these sub-fields may occur several media components may exist for a session in parallel these sub-fields the name of the media as available in the SIP data. This parameter corresponds to SIP-Media-Name.SDP Media NameOm This field holds the attributes of the media as available in the SDP data.	Components			
SDP Session DescriptionOcHolds the Session portion of the SDP data exchanged between the User Agents if available in the SIP transaction.SDP TypeOMThis parameter indicates if the SDP media component is an SDP offer or SDP answer.SIP RequestOcThis parameter contains the time of the SIP Request (usually a (Re)Invite). This parameter corresponds to SIP Request Timestamp in the Charging Data Request [Interim].SIP ResponseOcThis parameter contains the time of the response to the SIP Request (usually a 200 OK). This parameter corresponds to SIP Response Timestamp In the Charging Data Request [Interim].SIP Request Timestamp FractionOcThis parameter contains the milliseconds fraction in relation to the SIP Request Timestamp.SIP Response Timestamp FractionOcThis parameter contains the milliseconds fraction in relation to the SIP Response Timestamp.SDP Media ComponentsOMThis is a grouped field comprising several sub-fields associated with one media component. Since several media ac moponents may exist for a session in parallel these sub-fields may occur several times.SDP Media NameOMThis field holds the name of the media as available in the SDP data. This parameter corresponds to SDP-Media-Name.SDP MediaOMThis field holds the attributes of the media as available in the SDP data.				
Description         available in the SIP transaction.           SDP Type         O <sub>M</sub> This parameter indicates if the SDP media component is an SDP offer or SDP answer.           SIP Request         O <sub>C</sub> This parameter contains the time of the SIP Request (usually a (Re)Invite). This parameter corresponds to SIP Request Timestamp in the Charging Data Request [Interim].           SIP Response         O <sub>C</sub> This parameter contains the time of the response to the SIP Request (usually a 200 OK). This parameter corresponds to SIP Response Timestamp In the Charging Data Request [Interim].           SIP Request         O <sub>C</sub> This parameter contains the time of the response to the SIP Request (usually a 200 OK). This parameter corresponds to SIP Response Timestamp In the Charging Data Request [Interim].           SIP Request         O <sub>C</sub> This parameter contains the milliseconds fraction in relation to the SIP Request Timestamp.           SIP Response         O <sub>C</sub> This parameter contains the milliseconds fraction in relation to the SIP Response Timestamp.           SIP Response         O <sub>C</sub> This parameter contains the milliseconds fraction in relation to the SIP Response Timestamp.           SIP Media         O <sub>M</sub> This is a grouped field comprising several sub-fields associated with one media components. Since several media components may exist for a session in parallel these sub-fields may occur several times.           SDP Media         O <sub>M</sub> This field holds the name of the media as available in the SDP data. This parameter corre	SDP Session	Oc		
Answer.         SIP Request       Oc       This parameter contains the time of the SIP Request (usually a (Re)Invite). This parameter corresponds to SIP Request Timestamp in the Charging Data Request [Interim].         SIP Response       Oc       This parameter contains the time of the response to the SIP Request (usually a 200 OK). This parameter corresponds to SIP Response Timestamp In the Charging Data Request [Interim].         SIP Request       Oc       This parameter contains the time of the response to the SIP Request (usually a 200 OK). This parameter corresponds to SIP Response Timestamp In the Charging Data Request [Interim].         SIP Request       Oc       This parameter contains the milliseconds fraction in relation to the SIP Request Timestamp.         SIP Response       Oc       This parameter contains the milliseconds fraction in relation to the SIP Response Timestamp.         SDP Media       OM       This is a grouped field comprising several sub-fields associated with one media components may exist for a session in parallel these sub-fields may occur several times.         SDP Media       OM       This field holds the name of the media as available in the SDP data. This parameter corresponds to SDP-Media-Name.         SDP Media       OM       This field holds the attributes of the media as available in the SDP data.		-		
SIP Request TimestampOcThis parameter contains the time of the SIP Request (usually a (Re)Invite). This parameter corresponds to SIP Request Timestamp in the Charging Data Request [Interim].SIP Response TimestampOcThis parameter contains the time of the response to the SIP Request (usually a 200 OK). This parameter corresponds to SIP Response Timestamp In the Charging Data Request [Interim].SIP Request Timestamp FractionOcThis parameter contains the milliseconds fraction in relation to the SIP Request Timestamp.SIP Response Timestamp FractionOcThis parameter contains the milliseconds fraction in relation to the SIP Response Timestamp.SIP Response Timestamp FractionOcThis parameter contains the milliseconds fraction in relation to the SIP Response Timestamp.SIP Response Tomestamp FractionOcThis parameter contains the milliseconds fraction in relation to the SIP Response Timestamp.SDP Media NameOmThis is a grouped field comprising several sub-fields associated with one media component. Since several media components may exist for a session in parallel these sub-fields may occur several times.SDP Media NameOmThis field holds the name of the media as available in the SDP data. This parameter corresponds to SDP-Media-Name.SDP MediaOmThis field holds the attributes of the media as available in the SDP data.	SDP Type	OM	This parameter indicates if the SDP media component is an SDP offer or SDP	
Timestampparameter corresponds to SIP Request Timestamp in the Charging Data Request [Interim].SIP Response TimestampOcThis parameter contains the time of the response to the SIP Request (usually a 200 OK). This parameter corresponds to SIP Response Timestamp In the Charging Data Request [Interim].SIP Request Timestamp FractionOcThis parameter contains the milliseconds fraction in relation to the SIP Request Timestamp.SIP Response Timestamp FractionOcThis parameter contains the milliseconds fraction in relation to the SIP Response Timestamp.SDP Media ComponentsOMThis is a grouped field comprising several sub-fields associated with one media component. Since several media components may exist for a session in parallel these sub-fields may occur several times.SDP Media NameOMThis field holds the name of the media as available in the SDP data. This parameter corresponds to SDP-Media-Name.SDP MediaOMThis field holds the attributes of the media as available in the SDP data.				
SIP Response TimestampOcThis parameter contains the time of the response to the SIP Request (usually a 200 OK). This parameter corresponds to SIP Response Timestamp In the Charging Data Request [Interim].SIP Request Timestamp FractionOcThis parameter contains the milliseconds fraction in relation to the SIP Request Timestamp.SIP Response Timestamp FractionOcThis parameter contains the milliseconds fraction in relation to the SIP Response Timestamp.SIP Response Timestamp FractionOcThis parameter contains the milliseconds fraction in relation to the SIP Response Timestamp.SDP Media ComponentsOMThis is a grouped field comprising several sub-fields associated with one media component. Since several media components may exist for a session in parallel these sub-fields may occur several times.SDP Media NameOMThis field holds the name of the media as available in the SDP data. This parameter corresponds to SDP-Media-Name.SDP MediaOMThis field holds the attributes of the media as available in the SDP data.		Oc		
SIP Response TimestampO_CThis parameter contains the time of the response to the SIP Request (usually a 200 OK). This parameter corresponds to SIP Response Timestamp In the Charging Data Request [Interim].SIP Request Timestamp FractionO_CThis parameter contains the milliseconds fraction in relation to the SIP Request Timestamp.SIP Response Timestamp FractionO_CThis parameter contains the milliseconds fraction in relation to the SIP Response Timestamp.SIP Response Timestamp FractionO_CThis parameter contains the milliseconds fraction in relation to the SIP Response Timestamp.SDP Media ComponentsO_MThis is a grouped field comprising several sub-fields associated with one media component. Since several media components may exist for a session in parallel these sub-fields may occur several times.SDP Media NameO_MThis field holds the name of the media as available in the SDP data. This parameter corresponds to SDP-Media-Name.SDP MediaO_MThis field holds the attributes of the media as available in the SDP data.	Timestamp			
Timestamp200 OK). This parameter corresponds to SIP Response Timestamp In the Charging Data Request [Interim].SIP Request Timestamp FractionOcThis parameter contains the milliseconds fraction in relation to the SIP Request Timestamp.SIP Response Timestamp FractionOcThis parameter contains the milliseconds fraction in relation to the SIP Response Timestamp.SDP Media ComponentsOMThis is a grouped field comprising several sub-fields associated with one media component. Since several media components may exist for a session in parallel these sub-fields may occur several times.SDP Media NameOMThis field holds the name of the media as available in the SDP data. This parameter corresponds to SDP-Media-Name.SDP MediaOMThis field holds the attributes of the media as available in the SDP data.		-		
Charging Data Request [Interim].           SIP Request Timestamp Fraction         Oc         This parameter contains the milliseconds fraction in relation to the SIP Request Timestamp.           SIP Response Timestamp Fraction         Oc         This parameter contains the milliseconds fraction in relation to the SIP Response Timestamp.           SDP Media Components         OM         This is a grouped field comprising several sub-fields associated with one media components may exist for a session in parallel these sub-fields may occur several times.           SDP Media Name         OM         This field holds the name of the media as available in the SDP data. This parameter corresponds to SDP-Media-Name.           SDP Media         OM         This field holds the attributes of the media as available in the SDP data.		Oc		
SIP Request Timestamp Fraction         O <sub>C</sub> This parameter contains the milliseconds fraction in relation to the SIP Request Timestamp.           SIP Response Timestamp Fraction         O <sub>C</sub> This parameter contains the milliseconds fraction in relation to the SIP Response Timestamp.           SDP Media         O <sub>M</sub> This is a grouped field comprising several sub-fields associated with one media components           SDP Media         O <sub>M</sub> This field holds the name of the media as available in the SDP data. This parameter corresponds to SDP-Media-Name.           SDP Media         O <sub>M</sub> This field holds the attributes of the media as available in the SDP data.	Timestamp			
Timestamp Fraction       Timestamp.         SIP Response       Oc       This parameter contains the milliseconds fraction in relation to the SIP Response         Timestamp Fraction       Oc       This parameter contains the milliseconds fraction in relation to the SIP Response         SDP Media       OM       This is a grouped field comprising several sub-fields associated with one media         Components       OM       This field several media components may exist for a session in parallel         SDP Media       OM       This field holds the name of the media as available in the SDP data. This parameter corresponds to SDP-Media-Name.         SDP Media       OM       This field holds the attributes of the media as available in the SDP data.	SIP Request	00		
SIP Response Timestamp Fraction         Oc         This parameter contains the milliseconds fraction in relation to the SIP Response Timestamp.           SDP Media Components         O <sub>M</sub> This is a grouped field comprising several sub-fields associated with one media component. Since several media components may exist for a session in parallel these sub-fields may occur several times.           SDP Media Name         O <sub>M</sub> This field holds the name of the media as available in the SDP data. This parameter corresponds to SDP-Media-Name.           SDP Media         O <sub>M</sub> This field holds the attributes of the media as available in the SDP data.		00		
SDP Media       OM       This is a grouped field comprising several sub-fields associated with one media components         Components       Component. Since several media components may exist for a session in parallel these sub-fields may occur several times.         SDP Media       OM       This field holds the name of the media as available in the SDP data. This parameter corresponds to SDP-Media-Name.         SDP Media       OM       This field holds the attributes of the media as available in the SDP data.	SIP Response	Oc	This parameter contains the milliseconds fraction in relation to the SIP Response	
Components         component. Since several media components may exist for a session in parallel these sub-fields may occur several times.           SDP Media         O <sub>M</sub> This field holds the name of the media as available in the SDP data. This parameter corresponds to SDP-Media-Name.           SDP Media         O <sub>M</sub> This field holds the attributes of the media as available in the SDP data.				
SDP Media         O <sub>M</sub> This field holds the name of the media as available in the SDP data. This parameter corresponds to SDP-Media-Name.           SDP Media         O <sub>M</sub> This field holds the attributes of the media as available in the SDP data.		OM		
SDP Media         O <sub>M</sub> This field holds the name of the media as available in the SDP data. This parameter corresponds to SDP-Media-Name.           SDP Media         O <sub>M</sub> This field holds the attributes of the media as available in the SDP data.	Components			
Name         parameter corresponds to SDP-Media-Name.           SDP Media         O <sub>M</sub> This field holds the attributes of the media as available in the SDP data.				
SDP Media O <sub>M</sub> This field holds the attributes of the media as available in the SDP data.		UM UM		
		0		
	Description	UM UM		

Field	Category	Description
Access Correlation ID	Oc	This parameter holds the charging identifier from the access network, consisting of either GPRS charging ID (GCID) which is generated by the GGSN for a GPRS PDP context or the Access Network Charging Identifier Value which is generated by another type of access network. It is present only if received from the access network when PCC architecture is implemented.
Media Initiator Flag	O <sub>C</sub>	This field indicates if the called party has requested the session modification and it is present only if the initiator was the called party.
GGSN Address	O <sub>C</sub>	This parameter holds the control plane IP address of the GGSN that handles one or more media component(s) of a IMS session.
Service Reason Return Code	O <sub>M</sub>	This parameter provides the returned SIP status code for the service request for the successful and failure case,
Access Network Information	Oc	This field contains the content of the SIP P-header "P-Access-Network-Info" if available.
Service Context Id	O <sub>M</sub>	Holds the context information to which the CDR belongs. The information is obtained from the Operation Token of the Charging Data Request message.
Record Extensions	O <sub>C</sub>	A set of operator/manufacturer specific extensions to the record, conditioned upon existence of an extension.
Online Charging Flag	O <sub>C</sub>	This field indicates the Online Charging Request was sent based on the provided ECF address from the SIP P-header "P-Charging-Function-Addresses". NOTE: No proof that online charging action has been taken

# 6.1.3.7 MGCF CDR Content

The detailed description of the field is provided in TS 32.298 [51].

## Table 6.1.3.7: Charging Data of MGCF CDR

Field	Category	Description	
Record Type	M	Identifies the type of record. The parameter is derived from the Node	
		functionality parameter.	
Retransmission	O <sub>C</sub>	This parameter, when present, indicates that information from retransmitted Charging Data Requests has been used in this CDR	
SIP Method	O <sub>C</sub>	Specifies the SIP-method for which the CDR is generated. Only available in session unrelated cases.	
Event	Oc	This field identifies the SIP event package to which the SIP request is referred.	
Expires Information	Oc	This field indicates the validity time of either the SIP message or its content, depending on the SIP method.	
Role of Node	O <sub>M</sub>	This field indicates whether the MGCF is serving the Originating or the Terminating party.	
Node Address	Ом	This item holds the address of the node providing the information for the CDR. This may either be the IP address or the FQDN of the IMS node generating the accounting data.	
Session ID	Ом	The Session identification. For a SIP session the Session-ID contains the SIP Call ID as defined in the Session Initiation Protocol RFC 3261 [404].	
Session Priority	Oc	The field contains the priority of the session.	
List Of Calling Party	O <sub>M</sub>	The address or addresses (Public User ID or Public Service ID) of the party	
Address		requesting a service or initiating a session.	
Called Party Address	OM	In the context of an end-to-end SIP transaction this field holds the address of the party (Public User ID) to whom the SIP transaction is posted.	
Number Portability routing information	Oc	This field includes information on number portability after DNS/ENUM request from S-CSCF in the calling user's home network.	
Carrier Select routing information	Oc	This field includes information on carrier select after DNS/ENUM request from S- CSCF in the calling user's home network.	
Service Request Time Stamp	O <sub>M</sub>	This field contains the time stamp which indicates the time at which the service was requested. This parameter corresponds to SIP Request Timestamp. Present with Charging Data Request [Start] and Charging Data Request [Event].	
Service Delivery Start Time Stamp	O <sub>M</sub>	This field holds the time stamp reflecting either: successful session set-up, a delivery unrelated service, an unsuccessful session set-up and an unsuccessful session unrelated request. This parameter corresponds to SIP Response Timestamp. Present with Charging Data Request [Start] and Charging Data Request [Event].	
Service Delivery End Time Stamp	Oc	This field records the time at which the service delivery was terminated. It is Present only in SIP session related case. This parameter corresponds to SIP Request Timestamp. Present with Charging Data Request [Stop].	
Record Opening Time	Oc	A time stamp reflecting the time the CDF opened this record. Present only in SIP session related case.	
Record Closure Time	O <sub>M</sub>	A Time stamp reflecting the time the CDF closed the record.	
Inter Operator Identifiers	Oc	Holds the identification of the home network (originating and terminating) if exchanged via SIP signalling, as recorded in the <i>P</i> -Charging-Vector header.	
Originating IOI	Oc	This parameter corresponds to Orig-IOI header of the P-Charging-Vector defined in TS 24.229 [204].	
Terminating IOI	Oc	This parameter corresponds to Term-IOI header of the P-Charging-Vector defined in TS 24.229 [204].	
Local Record Sequence Number	O <sub>M</sub>	This field includes a unique record number created by this node. The number is allocated sequentially for each partial CDR (or whole CDR) including all CDR types. The number is unique within the CDF.	
Record Sequence Number	Oc	This field contains a running sequence number employed to link the partial records generated by the CDF for a particular session.	
Cause For Record Closing	O <sub>M</sub>	This field contains a reason for the close of the CDR.	
Incomplete CDR Indication	Oc	This field provides additional diagnostics when the CDF detects missing Charging Data Requests.	
IMS Charging Identifier	O <sub>M</sub>	This parameter holds the IMS charging identifier (ICID) as generated by the IMS node for the SIP session.	

Field	Category	Description
List of Early SDP Media Components	Oc	This is a grouped field which may occur several times in one CDR. Each occurrence shall describe a change in the state (inactive/active or vice versa) of the media components negotiated during the SIP session establishment previously to the reception of a SIP final response to the initial SIP Invite. This field shall not be present if no media components are set to active before
		the final SIP session answer to the initial SIP Invite is received. This field can be present in either session or event CDRs.
SDP Session Description	Oc	Holds the Session portion of SDP data exchanged in the above mentioned scenario, if available.
SDP Type	O <sub>M</sub>	This parameter indicates if the SDP media component is an SDP offer or SDP answer.
SDP Offer Timestamp	Ом	This parameter contains the time of the SIP Request which conveys the SDP offer.
SDP Answer Timestamp	Ом	This parameter contains the time of the response to the SIP Request which conveys the SDP answer.
SDP Media Components	O <sub>M</sub>	This is a grouped field comprising several sub-fields associated with one media component. Since several media components may exist for a session in parallel these sub-fields may occur several times.
SDP Media Name	OM	This field holds the name of the media as available in the SDP data.
SDP Media Description	Ом	This field holds the attributes of the media as available in the SDP data.
Media Initiator Flag	Oc	This field indicates if the called party has requested the session modification and it is present only if the initiator was the called party.
List of SDP Media Components	Oc	This is a grouped field which may occur several times in one CDR. The first occurrence describes the initial session negotiation whilst the other would stem from session re-negotiations. The field is present only in a SIP session related case.
SDP Session Description	O <sub>C</sub>	Holds the Session portion of the SDP data exchanged between the User Agents if available in the SIP transaction.
SDP Type	O <sub>M</sub>	This parameter indicates if the SDP media component is an SDP offer or SDP answer.
SIP Request Timestamp	Oc	This parameter contains the time of the SIP Request (usually a (Re)Invite). This parameter corresponds to SIP Request Timestamp in Charging Data Request [Interim].
SIP Response Timestamp	Oc	This parameter contains appropriately the time of 200 OK acknowledging an INVITE or of ACK including an SDP answer. This parameter corresponds to SIP Response Timestamp in Charging Data Request [Interim].
SIP Request Timestamp Fraction SIP Response	O <sub>C</sub>	This parameter contains the milliseconds fraction in relation to the SIP Request Timestamp. This parameter contains the milliseconds fraction in relation to the SIP Response
Timestamp Fraction SDP Media	O <sub>M</sub>	Timestamp. This is a grouped field comprising several sub-fields associated with one media
Components		component. Since several media components may exist for a session in parallel these sub-fields may occur several times.
SDP Media Name	O <sub>M</sub>	This field holds the name of the media as available in the SDP data. This parameter corresponds to SDP-Media-Name.
SDP Media Description	Ом	This field holds the attributes of the media as available in the SDP data.
Media Initiator Flag	Oc	This field indicates if the called party has requested the session modification and it is present only if the initiator was the called party.
Service Reason Return Code	Ом	This parameter provides the returned SIP status code for the service request for the successful and failure case.
Trunk Group ID Incoming/Outgoing	O <sub>M</sub>	Contains the outgoing trunk group ID for an outgoing session/call or the incoming trunk group ID for an incoming session/call.
Bearer Service Access Network	O <sub>M</sub> Oc	Holds the used bearer service for the PSTN leg. This field contains the content of the SIP P-header "P-Access-Network-Info" if
Information Service Context Id	O <sub>M</sub>	available. Holds the context information to which the CDR belongs. The information is
Record Extensions	Oc	obtained from the Operation Token of the Charging Data Request message. A set of operator/manufacturer specific extensions to the record, conditioned
Real Time Tariff Information	Oc	upon existence of an extension. This field holds the tariff/add-on charge received.

# 6.1.3.8 BGCF CDR Content

The detailed description of the field is provided in TS 32.298 [51].

## Table 6.1.3.8: Charging Data of BGCF CDR

Field	Category	Description	
Record Type	M	Identifies the type of record. The parameter is derived from the Node functionality parameter.	
Retransmission	O <sub>C</sub>	This parameter, when present, indicates that information from retransmitted Charging Data Requests has been used in this CDR.	
SIP Method	O <sub>C</sub>	Specifies the SIP-method for which the CDR is generated. Only available in session unrelated cases.	
Event	Oc	This field identifies the SIP event package to which the SIP request is referred.	
Expires Information	Oc	This field indicates the validity time of either the SIP message or its content, depending on the SIP method.	
Role of Node	O <sub>M</sub>	This field indicates whether the BGCF is serving the Originating or the Terminating party.	
Node Address	O <sub>M</sub>	This item holds the address of the node providing the information for the CDR. This may either be the IP address or the FQDN of the IMS node generating the accounting data.	
Session ID	Ом	The Session identification. For a SIP session the Session-ID contains the SIP Call ID as defined in the Session Initiation Protocol RFC 3261 [404].	
Session Priority	Oc	The field contains the priority of the session.	
List Of Calling Party	OM	The address or addresses (Public User ID or Public Service ID) of the party	
Address		requesting a service or initiating a session.	
Called Party Address	Ом	In the context of an end-to-end SIP transaction this field holds the address of the party (Public User ID) to whom the SIP transaction is posted.	
Number Portability routing information	Oc	This field includes information on number portability after DNS/ENUM request from S-CSCF in the calling user's home network.	
Carrier Select routing information	Oc	This field includes information on carrier select after DNS/ENUM request from S- CSCF in the calling user's home network.	
Service Request Time Stamp	O <sub>M</sub>	This field contains the time stamp which indicates the time at which the service was requested. This parameter corresponds to SIP Request Timestamp. Present with Charging Data Request [Start] and Charging Data Request [Event].	
Service Delivery Start Time Stamp	O <sub>M</sub>	This field holds the time stamp reflecting either: successful session set-up, a delivery unrelated service, an unsuccessful session set-up and an unsuccessful session unrelated request. This parameter corresponds to SIP Response Timestamp. Present with Charging Data Request [Start] and Charging Data Request [Event].	
Service Delivery End Time Stamp	Oc	This field records the time at which the service delivery was terminated. It is Present only in SIP session related case. This parameter corresponds to SIP Request Timestamp. Present with Charging Data Request [Stop].	
Record Opening Time	Oc	A time stamp reflecting the time the CDF opened this record. Present only in SIP session related case.	
Record Closure Time	OM	A Time stamp reflecting the time the CDF closed the record	
Inter Operator Identifiers	Oc	Holds the identification of the home network (originating and terminating) if exchanged via SIP signalling, as recorded in the <i>P</i> -Charging-Vector header.	
Originating IOI	Oc	This parameter corresponds to Orig-IOI header of the P-Charging-Vector defined in TS 24.229 [204].	
Terminating IOI	O <sub>C</sub>	This parameter corresponds to Term-IOI header of the P-Charging-Vector defined in TS 24.229 [204].	
Local Record Sequence Number	O <sub>M</sub>	This field includes a unique record number created by this node. The number is allocated sequentially for each partial CDR (or whole CDR) including all CDR types. The number is unique within the CDF.	
Record Sequence Number	O <sub>C</sub>	This field contains a running sequence number employed to link the partial records generated by the CDF for a particular session.	
Cause For Record Closing	O <sub>M</sub>	This field contains a reason for the close of the CDR.	
Incomplete CDR Indication	O <sub>C</sub>	This field provides additional diagnostics when the CDF detects missing Charging Data Requests.	
IMS Charging Identifier	Ом	This parameter holds the IMS charging identifier (ICID) as generated by the IMS node for the SIP session.	

Field	Category	Description
List of Early SDP Media Components	O <sub>C</sub>	This is a grouped field which may occur several times in one CDR. Each occurrence shall describe a change in the state (inactive/active or vice versa) of the media components negotiated during the SIP session establishment previously to the reception of a SIP final response to the initial SIP Invite. This field shall not be present if no media components are set to active before the
		final SIP session answer to the initial SIP Invite is received. This field can be present in either session or event CDRs.
SDP Session Description	Oc	Holds the Session portion of SDP data exchanged in the above mentioned scenario, if available.
SDP Type	O <sub>M</sub>	This parameter indicates if the SDP media component is an SDP offer or SDP answer.
SDP Offer Timestamp	O <sub>M</sub>	This parameter contains the time of the SIP Request which conveys the SDP offer.
SDP Answer Timestamp	O <sub>M</sub>	This parameter contains the time of the response to the SIP Request which conveys the SDP answer.
SDP Media Components	OM	This is a grouped field comprising several sub-fields associated with one media component. Since several media components may exist for a session in parallel these sub-fields may occur several times.
SDP Media Name	OM	This field holds the name of the media as available in the SDP data.
SDP Media Description	Ом	This field holds the attributes of the media as available in the SDP data.
Media Initiator Flag	O <sub>C</sub>	This field indicates if the called party has requested the session modification and it is present only if the initiator was the called party.
List of SDP Media Components	Oc	This is a grouped field which may occur several times in one CDR. The first occurrence describes the initial session negotiation whilst the other would stem from session re-negotiations. The field is present only in a SIP session related case.
SDP Session Description	Oc	Holds the Session portion of the SDP data exchanged between the User Agents if available in the SIP transaction.
SDP Type	O <sub>M</sub>	This parameter indicates if the SDP media component is an SDP offer or SDP answer.
SIP Request Timestamp	Oc	This parameter contains the time of the SIP Request (usually a (Re)Invite). This parameter corresponds to SIP Request Timestamp in Charging Data Request [Interim].
SIP Response Timestamp	Oc	This parameter contains appropriately the time of 200 OK acknowledging an INVITE or of ACK including an SDP answer. This parameter corresponds to SIP Response Timestamp in Charging Data Request [Interim].
SIP Request Timestamp Fraction	Oc	This parameter contains the milliseconds fraction in relation to the SIP Request Timestamp.
SIP Response Timestamp Fraction	O <sub>C</sub>	This parameter contains the milliseconds fraction in relation to the SIP Response Timestamp.
SDP Media Components	Ом	This is a grouped field comprising several sub-fields associated with one media component. Since several media components may exist for a session in parallel these sub-fields may occur several times.
SDP Media Name	OM	This field holds the name of the media as available in the SDP data.
SDP Media Description	O <sub>M</sub>	This field holds the attributes of the media as available in the SDP data.
Media Initiator Flag	Oc	This field indicates if the called party has requested the session modification and it is present only if the initiator was the called party.
Service Reason Return Code	Ом	This parameter provides the returned SIP status code for the service request for the successful and failure case,
Access Network Information	O <sub>C</sub>	This field contains the content of the SIP P-header "P-Access-Network-Info" if available.
Service Context Id	O <sub>M</sub>	Holds the context information to which the CDR belongs. The information is obtained from the Operation Token of the Charging Data Request message.
Record Extensions	O <sub>C</sub>	A set of operator/manufacturer specific extensions to the record, conditioned upon existence of an extension.

# 6.1.3.9 SIP AS CDR Content

The detailed description of the field is provided in TS 32.298 [51].

### Table 6.1.3.9: Charging Data of AS CDR

Field	Category	Description
Record Type	М	Identifies the type of record. The parameter is derived from the Node functionality parameter.
Retransmission	Oc	This parameter, when present, indicates that information from retransmitted Charging Data Requests has been used in this CDR
SIP Method	O <sub>C</sub>	Specifies the SIP-method for which the CDR is generated. Only available in session unrelated cases.
Event	Oc	This field identifies the SIP event package to which the SIP request is referred.
Expires Information	Oc	This field indicates the validity time of either the SIP message or its content, depending on the SIP method.
Role of Node	Ом	This field indicates whether the AS is serving the Originating or the Terminating party.
Node Address	O <sub>M</sub>	This item holds the address of the node providing the information for the CDR. This may either be the IP address or the FQDN of the IMS node generating the accounting data.
Session ID	O <sub>M</sub>	The Session identification. For a SIP session the Session-ID contains the SIP Call ID as defined in the Session Initiation Protocol RFC 3261 [404]. When the AS acts as B2BUA, the incoming session is identified.
Outgoing Session ID	Oc	When the AS acts as B2BUA, the outgoing session is identified by the Outgoing Session ID which contains the SIP Call ID (as defined in the RFC 3261 [404]).
Session Priority	Oc	The field contains the priority of the session.
List Of Calling Party Address	O <sub>M</sub>	The address or addresses (Public User ID or Public Service ID) of the party requesting a service or initiating a session.
Called Party Address	O <sub>M</sub>	For SIP transactions, except for registration, this field holds the address of the party (Public User ID or Public Service ID) to whom the SIP transaction is posted. For registration transactions, this field holds the Public User ID under registration.
Number Portability routing information	O <sub>C</sub>	This field includes information on number portability after DNS/ENUM request from S-CSCF in the calling user's home network.
Carrier Select routing information	O <sub>C</sub>	This field includes information on carrier select after DNS/ENUM request from S-CSCF in the calling user's home network.
Alternate Charged Party Address	O <sub>C</sub>	The address of an alternate party that is identified by the AS at session initiation, and is charged in place of the calling party.
Requested Party Address	Oc	For SIP transactions this field holds the address of the party (Public User ID or Public Service ID) to whom the SIP transaction was originally posted. This field is only present if different from the Called Party Address parameter.
List of Subscription Id	OM	Holds the public user identities of the served user
List of Called Asserted Identity	Oc	The address or addresses of the final asserted identities. Present if the final asserted identities are available in the SIP 2xx response.
Service Request Time Stamp	Ом	This field contains the time stamp which indicates the time at which the service was requested. This parameter corresponds to SIP Request Timestamp. Present with Charging Data Request [Start] and Charging Data Request [Event].
Service Delivery Start Time Stamp	O <sub>M</sub>	This field holds the time stamp reflecting either: successful session set-up, a delivery unrelated service, an unsuccessful session set-up and an unsuccessful session unrelated request. This parameter corresponds to SIP Response Timestamp. Present with Charging Data Request [Start] and Charging Data Request [Event].
Service Delivery End Time Stamp	Oc	This field records the time at which the service delivery was terminated. It is Present only in SIP session related case. This parameter corresponds to SIP Request Timestamp. Present with Charging Data Request [Stop].
Record Opening Time	Oc	A time stamp reflecting the time the CDF opened this record. Present only in SIP session related case.

Field	Category	Description
Record Closure Time	O <sub>M</sub>	A Time stamp reflecting the time the CDF closed the record.
Inter Operator Identifiers	O <sub>C</sub>	Holds the identification of the home network (originating and terminating) if exchanged via SIP signalling, as recorded in the <i>P</i> - <i>Charging-Vector header.</i>
Originating IOI	Oc	This parameter corresponds to Orig-IOI header of the P-Charging- Vector defined in TS 24.229 [204].
Terminating IOI	Oc	This parameter corresponds to Term-IOI header of the P-Charging- Vector defined in TS 24.229 [204].
Local Record Sequence Number	O <sub>M</sub>	This field includes a unique record number created by this node. The number is allocated sequentially for each partial CDR (or whole CDR) including all CDR types. The number is unique within the CDF.
Record Sequence Number	O <sub>C</sub>	This field contains a running sequence number employed to link the partial records generated by the CDF for a particular session.
Cause For Record Closing	O <sub>M</sub>	This field contains a reason for the close of the CDR.
Incomplete CDR Indication	Oc	This field provides additional diagnostics when the CDF detects missing Charging Data Requests.
IMS Charging Identifier	O <sub>M</sub>	This parameter holds the IMS charging identifier (ICID) as generated by the IMS node for the SIP session.
List of Early SDP Media Components	Oc	This is a grouped field which may occur several times in one CDR. Each occurrence shall describe a change in the state (inactive/active or vice versa) of the media components negotiated during the SIP session establishment previously to the reception of a SIP final response to the initial SIP Invite. This field shall not be present if no media components are set to active before the final SIP session answer to the initial SIP Invite is received. This field can be present in either session or event CDRs.
SDP Session Description	Oc	Holds the Session portion of SDP data exchanged in the above mentioned scenario, if available.
SDP Type	O <sub>M</sub>	This parameter indicates if the SDP media component is an SDP offer or SDP answer.
SDP Offer Timestamp	O <sub>M</sub>	This parameter contains the time of the SIP Request which conveys the SDP offer.
SDP Answer Timestamp	O <sub>M</sub>	This parameter contains the time of the response to the SIP Request which conveys the SDP answer.
SDP Media Components	Ом	This is a grouped field comprising several sub-fields associated with one media component. Since several media components may exist for a session in parallel these sub-fields may occur several times.
SDP Media Name	O <sub>M</sub>	This field holds the name of the media as available in the SDP data.
SDP Media Description	O <sub>M</sub>	This field holds the attributes of the media as available in the SDP data.
Access Correlation ID	Oc	This parameter holds the charging identifier from the access network, consisting of either GPRS charging ID (GCID) which is generated by the GGSN for a GPRS PDP context or the Access Network Charging Identifier Value which is generated by another type of access network. It is present only if received from the access network when PCC architecture is implemented.
Media Initiator Flag	Oc	This field indicates if the called party has requested the session modification and it is present only if the initiator was the called party.
List of SDP Media Components	Oc	This is a grouped field which may occur several times in one CDR. The first occurrence describes the initial session negotiation whilst the other would stem from session re-negotiations. The field is present only in a SIP session related case.
SDP Session Description	Oc	Holds the Session portion of the SDP data exchanged between the User Agents if available in the SIP transaction.
SDP Type	O <sub>M</sub>	This parameter indicates if the SDP media component is an SDP offer or SDP answer.
SIP Request Timestamp	Oc	This parameter contains the time of the SIP Request (usually a (Re)Invite). This parameter corresponds to SIP Request Timestamp in Charging Data Request [Interim].
SIP Response Timestamp	Oc	This parameter contains appropriately the time of 200 OK acknowledging an INVITE or of ACK including an SDP answer. This parameter corresponds to SIP Response Timestamp in Charging Data Request [Interim].

Field	Category	Description
SIP Request Timestamp Fraction	Oc	This parameter contains the milliseconds fraction in relation to the SIP Request Timestamp.
SIP Response Timestamp Fraction	Oc	This parameter contains appropriately the time of 200 OK acknowledging an INVITE or of ACK including an SDP answer. This parameter corresponds to SIP Response Timestamp in Charging Data Request [Interim].
SDP Media Components	O <sub>M</sub>	This is a grouped field comprising several sub-fields associated with one media component. Since several media components may exist for a session in parallel these sub-fields may occur several times.
SDP Media Name	OM	This field holds the name of the media as available in the SDP data.
SDP Media Description	O <sub>M</sub>	This field holds the attributes of the media as available in the SDP data.
Access Correlation ID	Oc	This parameter holds the charging identifier from the access network, consisting of either GPRS charging ID (GCID) which is generated by the GGSN for a GPRS PDP context or the Access Network Charging Identifier Value which is generated by another type of access network. It is present only if received from the access network when PCC architecture is implemented.
Media Initiator Flag	Oc	This field indicates if the called party has requested the session modification and it is present only if the initiator was the called party.
GGSN Address	Oc	This parameter holds the control plane IP address of the GGSN that handles one or more media component(s) of a IMS session.
Service Reason Return Code	O <sub>M</sub>	This parameter provides the returned SIP status code for the service request for the successful and failure case,
Service Specific Info	Oc	This is a grouped field that contains service specific data if and as provided by an Application Server. It may occur several times in one CDR.
Service Specific Data	O <sub>M</sub>	This sub-field of Service Specific Data holds the value of the Service Specific Data.
Service Specific Type	Ом	This sub-field of Service Specific Data holds the type of the Service Specific Data.
List of Message Bodies	Oc	This grouped field comprising several sub-fields describing the data that may be conveyed end-to-end in the body of a SIP message. Since several message bodies may be exchanged via SIP-signalling, this grouped field may occur several times.
Content-Type	O <sub>M</sub>	This sub-field of Message Bodies holds the MIME type of the message body, Examples are: application/zip, image/gif, audio/mpeg, etc.
Content-Disposition	O <sub>C</sub>	This sub-field of Message Bodies holds the content disposition of the message body inside the SIP signalling, Content-disposition header field equal to "render", indicates that "the body part should be displayed or otherwise rendered to the user". Content disposition values are : session, render, inline, icon, alert, attachment, etc.
Content-Length	O <sub>M</sub>	This sub-field of Message Bodies holds the size of the data of a message body in bytes.
Originator	Oc	This sub-field of the "List of Message Bodies" indicates the originating party of the message body.
Access Network Information	O <sub>C</sub>	This field contains the content of the SIP P-header "P-Access- Network-Info" if available.
Service Context Id	O <sub>M</sub>	Holds the context information to which the CDR belongs. The information is obtained from the Operation Token of the Charging Data Request message.
IMS Communication Service ID	O <sub>C</sub>	This field contains the IMS communication service identifier if received in the P-Asserted-Service header in the SIP request.
Record Extensions	Oc	A set of operator/manufacturer specific extensions to the record, conditioned upon existence of an extension.
Online Charging Flag	Oc	This field indicates the Online Charging Request was sent based on the provided ECF address from the SIP P-header "P-Charging- Function-Addresses". NOTE: No proof that online charging action has been taken
Real Time Tariff Information	Oc	This field holds the tariff/add-on charge received.

## 6.1.3.10 IBCF CDR Content

The detailed description of the field is provided in TS 32.298 [51].

Table 6.1.3.10:	<b>Charging Data</b>	a of IBCF CDR
-----------------	----------------------	---------------

Field	Category	Description	
Record Type	М	Identifies the type of record. The parameter is derived from the Node functionality parameter.	
Retransmission	O <sub>C</sub>	This parameter, when present, indicates that information from retransmitted Charging Data Requests has been used in this CDR.	
SIP Method	O <sub>C</sub>	Specifies the SIP-method for which the CDR is generated. Only available in session unrelated cases.	
Event	Oc	This field identifies the SIP event package to which the SIP request is referred.	
Expires Information	Oc	This field indicates the validity time of either the SIP message or its content, depending on the SIP method.	
Role of Node	O <sub>M</sub>	This field indicates whether the IBCF is serving the Originating or the Terminating party.	
Node Address	Ом	This item holds the address of the node providing the information for the CDR. This may either be the IP address or the FQDN of the IMS node generating the accounting data.	
Session ID	O <sub>M</sub>	The Session identification. For a SIP session the Session-ID contains the SIP Call ID as defined in the Session Initiation Protocol RFC 3261 [404].	
Session Priority	Oc	The field contains the priority of the session.	
List Of Calling Party Address	O <sub>M</sub>	The address or addresses (Public User ID or Public Service ID) of the party requesting a service or initiating a session.	
Called Party Address	Ом	In the context of an end-to-end SIP transaction this field holds the address of the party (Public User ID) to whom the SIP transaction is posted.	
Service Request Time Stamp	Ом	This field contains the time stamp which indicates the time at which the service was requested. This parameter corresponds to SIP Request Timestamp. Present with Charging Data Request [Start] and Charging Data Request [Event].	
Service Delivery Start Time Stamp	O <sub>M</sub>	This field holds the time stamp reflecting either: successful session set-up, a delivery unrelated service, an unsuccessful session set-up and an unsuccessful session unrelated request. This parameter corresponds to SIP Response Timestamp. Present with Charging Data Request [Start] and Charging Data Request [Event].	
Service Delivery End Time Stamp	Oc	This field records the time at which the service delivery was terminated. It is Present only in SIP session related case. This parameter corresponds to SIP Request Timestamp. Present with Charging Data Request [Stop].	
Record Opening Time	O <sub>C</sub>	A time stamp reflecting the time the CDF opened this record. Present only in SIP session related case.	
Record Closure Time	OM	A Time stamp reflecting the time the CDF closed the record	
Inter Operator Identifiers	Oc	Holds the identification of the home network (originating and terminating) if exchanged via SIP signalling, as recorded in the <i>P-Charging-Vector header.</i>	
Originating IOI	Oc	This parameter corresponds to Orig-IOI header of the P-Charging-Vector defined in TS 24.229 [204].	
Terminating IOI	Oc	This parameter corresponds to Term-IOI header of the P-Charging-Vector defined in TS 24.229 [204].	
Local Record Sequence Number	Ом	This field includes a unique record number created by this node. The number is allocated sequentially for each partial CDR (or whole CDR) including all CDR types. The number is unique within the CDF.	
Record Sequence Number	Oc	This field contains a running sequence number employed to link the partial records generated by the CDF for a particular session.	
Cause For Record Closing	O <sub>M</sub>	This field contains a reason for the close of the CDR.	
Incomplete CDR Indication	O <sub>C</sub>	This field provides additional diagnostics when the CDF detects missing Charging Data Requests.	
IMS Charging Identifier	O <sub>M</sub>	This parameter holds the IMS charging identifier (ICID) as generated by the IMS node for the SIP session.	
List of Early SDP Media Components	Oc	This is a grouped field which may occur several times in one CDR. Each occurrence shall describe a change in the state (inactive/active or vice versa) of the media components negotiated during the SIP session establishment previously to the reception of a SIP final response to the initial SIP Invite. This field shall not be present if no media components are set to active before the final SIP session answer to the initial SIP Invite is received. This field can be present in either session or event CDRs.	

Field	Category	Description	
SDP Session	O <sub>C</sub>	Holds the Session portion of SDP data exchanged in the above mentioned	
Description	- 0	scenario, if available.	
SDP Type	O <sub>M</sub>	This parameter indicates if the SDP media component is an SDP offer or SDP answer.	
SDP Offer Timestamp	O <sub>M</sub>	This parameter contains the time of the SIP Request which conveys the SDP offer.	
SDP Answer	O <sub>M</sub>	This parameter contains the time of the response to the SIP Request which	
Timestamp	OM	conveys the SDP answer.	
SDP Media	O <sub>M</sub>	This is a grouped field comprising several sub-fields associated with one media	
Components		component. Since several media components may exist for a session in parallel these sub-fields may occur several times.	
SDP Media Name	O <sub>M</sub>	This field holds the name of the media as available in the SDP data.	
SDP Media	OM	This field holds the attributes of the media as available in the SDP data.	
Description			
Media Initiator Flag	Oc	This field indicates if the called party has requested the session modification and it is present only if the initiator was the called party.	
List of SDP Media	Oc	This is a grouped field which may occur several times in one CDR. The first	
Components		occurrence describes the initial session negotiation whilst the other would stem from session re-negotiations.	
		The field is present only in a SIP session related case.	
SDP Session Description	Oc	Holds the Session portion of the SDP data exchanged between the User Agents if available in the SIP transaction.	
SDP Type	OM	This parameter indicates if the SDP media component is an SDP offer or SDP answer.	
SIP Request	Oc	This parameter contains the time of the SIP Request (usually a (Re)Invite). This	
Timestamp		parameter corresponds to SIP Request Timestamp in Charging Data Request [Interim].	
SIP Response	Oc	This parameter contains appropriately the time of 200 OK acknowledging an	
Timestamp		INVITE or of ACK including an SDP answer. This parameter corresponds to SIP	
		Response Timestamp in Charging Data Request [Interim]. This parameter contains the milliseconds fraction in relation to the SIP Request	
SIP Request Timestamp Fraction	Oc	Timestamp.	
SIP Response	Oc	This parameter contains the milliseconds fraction in relation to the SIP Response	
Timestamp Fraction	00	Timestamp.	
SDP Media	O <sub>M</sub>	This is a grouped field comprising several sub-fields associated with one media	
Components		component. Since several media components may exist for a session in parallel	
		these sub-fields may occur several times.	
SDP Media Name	OM	This field holds the name of the media as available in the SDP data.	
SDP Media Description	OM	This field holds the attributes of the media as available in the SDP data.	
Media Initiator Flag	Oc	This field indicates if the called party has requested the session modification and it is present only if the initiator was the called party.	
Service Reason Return Code	O <sub>M</sub>	This parameter provides the returned SIP status code for the service request for the successful and failure case,	
Access Network	O <sub>C</sub>	This field contains the content of the SIP P-header "P-Access-Network-Info" if available.	
IMS Communication	Oc	Contains the identifier for the type of communication service the IMS is currently	
Service Id		providing for the session.	
Service Context Id	O <sub>M</sub>	Holds the context information to which the CDR belongs. The information is obtained from the Operation Token of the Charging Data Request message.	
Record Extensions	Oc	A set of operator/manufacturer specific extensions to the record, conditioned upon existence of an extension.	
Real Time Tariff Information	Oc	This field holds the tariff/add-on charge received.	

# 6.1.3.11 E-CSCF CDR Content

The detailed description of the field is provided in TS 32.298 [51].

Field	Category	Description
Record Type	M	Identifies the type of record. The parameter is derived from the Node functionality parameter.
Retransmission	O <sub>C</sub>	This parameter, when present, indicates that information from retransmitted Charging Data Requests has been used in this CDR
SIP Method	Oc	Specifies the SIP-method for which the CDR is generated. Only available in session unrelated cases.
Event	Oc	This field identifies the SIP event package to which the SIP request is referred.
Expires Information	Oc	This field indicates the validity time of either the SIP message or its content, depending on the SIP method.
Role of Node	O <sub>M</sub>	This field indicates whether the E-CSCF is serving the Originating or the Terminating party.
Node Address	Ом	This item holds the address of the node providing the information for the CDR. This may either be the IP address or the FQDN of the IMS node generating the accounting data.
Session ID	Ом	The Session identification. For a SIP session the Session-ID contains the SIP Call ID as defined in the Session Initiation Protocol RFC 3261 [404].
Session Priority	O <sub>C</sub>	The field contains the priority of the session.
List Of Calling Party Address	O <sub>M</sub>	The address or addresses (Public User ID or Public Service ID) of the party requesting a service or initiating a session.
List of Associated URI	Oc	The list of non-barred public user identities (SIP URIs and/or TEL URIs) associated to the public user identity under registration.
Called Party Address	O <sub>M</sub>	For SIP transactions, except for registration, this field holds the address of the party (Public User ID or Public Service ID) to whom the SIP transaction is posted. For registration transactions, this field holds the Public User ID under registration.
Requested Party Address	Oc	For SIP transactions this field holds the address of the party (Public User ID or Public Service ID) to whom the SIP transaction was originally posted. This field is only present if different from the Called Party Address parameter.
Number Portability routing information	O <sub>C</sub>	This field includes information on number portability after DNS/ENUM request from E-CSCF in the calling user's home network.
Carrier Select routing information	Oc	This field includes information on carrier select after DNS/ENUM request from E-CSCF in the calling user's home network.
List of Called Asserted Identity	Oc	The address or addresses of the final asserted identities. Present if the final asserted identities are available in the SIP 2xx response.
Private User ID	Oc	Holds the used private user identity of the served party according to RFC2486 [405] if available.
List of Subscription Id	Oc	Holds the public user identities of the served user
Service Request Time Stamp	Ом	This field contains the time stamp, which indicates the time at which the service was requested.
Service Delivery Start Time Stamp	O <sub>M</sub>	This field holds the time stamp reflecting either: successful session set-up, a delivery unrelated service, an unsuccessful session set-up and an unsuccessful session unrelated request.
Service Delivery End Time Stamp	Oc	This field records the time at which the service delivery was terminated. It is Present only in SIP session related case.
Record Opening Time	Oc	A time stamp reflecting the time the CDF opened this record. Present only in SIP session related case.
Record Closure Time	O <sub>M</sub>	A Time stamp reflecting the time the CDF closed the record.
Application Servers Information	Oc	This a grouped CDR field containing the fields: "Application Server Involved" and "Application Provided Called Parties".

Field	Category	Description
Application Servers Involved	Oc	Holds the ASs (if any) identified by the SIP URIs.
Application Provided Called Parties	O <sub>C</sub>	Holds a list of the Called Party Address(es), if the address(es) are determined by an AS (SIP URI, E.164).
List of Inter Operator Identifiers	Oc	Holds the identification of the home network (originating and terminating) if exchanged via SIP signalling, as recorded in the P-Charging-Vector header. This grouped field may occur several times in one CDR.
Originating IOI	Oc	This parameter corresponds to Orig-IOI header of the P- Charging-Vector defined in TS 24.229 [204].
Terminating IOI	Oc	This parameter corresponds to Term-IOI header of the P- Charging-Vector defined in TS 24.229 [204].
Local Record Sequence Number	O <sub>M</sub>	This field includes a unique record number created by E-CSCF. The number is allocated sequentially for each partial CDR (or whole CDR) including all CDR types. The number is unique within the CDF.
Record Sequence Number	Oc	This field contains a running sequence number employed to link the partial records generated by the CDF for a particular session.
Cause For Record Closing	O <sub>M</sub>	This field contains a reason for the close of the CDR.
Incomplete CDR Indication	Oc	This field provides additional diagnostics when the CDF detects missing Charging Data Requests.
IMS Charging Identifier	O <sub>M</sub>	This parameter holds the IMS charging identifier (ICID) as generated by the IMS node for the SIP session.
List of Early SDP Media Components	Oc	This is a grouped field which may occur several times in one CDR. Each occurrence shall describe a change in the state (inactive/active or vice versa) of the media components negotiated during the SIP session establishment previously to the reception of a SIP final response to the initial SIP Invite. This field shall not be present if no media components are set to active before the final SIP session answer to the initial SIP Invite is received. This field can be present in either session or event CDRs.
SDP Session Description	Oc	Holds the Session portion of SDP data exchanged in the above mentioned scenario, if available.
SDP Type	O <sub>M</sub>	This parameter indicates if the SDP media component is an SDP offer or SDP answer.
SDP Offer Timestamp	O <sub>M</sub>	This parameter contains the time of the SIP Request which conveys the SDP offer.
SDP Answer Timestamp	O <sub>M</sub>	This parameter contains the time of the response to the SIP Request which conveys the SDP answer.
SDP Media Components	O <sub>M</sub>	This is a grouped field comprising several sub-fields associated with one media component. Since several media components may exist for a session in parallel these sub-fields may occur several times.
SDP Media Name	O <sub>M</sub>	This field holds the name of the media as available in the SDP data.
SDP Media Description	O <sub>M</sub>	This field holds the attributes of the media as available in the SDP data.
Access Correlation ID	Oc	This parameter holds the charging identifier from the access network, consisting of either GPRS charging ID (GCID) which is generated by the GGSN for a GPRS PDP context or the Access Network Charging Identifier Value which is generated by another type of access network. It is present only if received from the access network when PCC architecture is implemented.
Media Initiator Flag	Oc	This field indicates if the called party has requested the session modification and it is present only if the initiator was the called party.
List of SDP Media Components	Oc	This is a grouped field which may occur several times in one CDR. The first occurrence describes the initial SIP session negotiation whilst the other would stem from session re- negotiations.
		The field is present only in a SIP session related case.

Field	Category	Description
SDP Session Description	Oc	Holds the Session portion of the SDP data exchanged between the User Agents if available in the SIP transaction.
SDP Type	O <sub>M</sub>	This parameter indicates if the SDP media component is an SDP offer or SDP answer.
SIP Request Timestamp	Oc	This parameter contains the time of the SIP Request (usually a (Re)Invite).
SIP Response Timestamp	Oc	This parameter contains appropriately the time of 200 OK acknowledging an INVITE or of ACK including an SDP answer.
SIP Request Timestamp Fraction	Oc	This parameter contains the milliseconds fraction in relation to the SIP Request Timestamp.
SIP Response Timestamp Fraction	Oc	This parameter contains the milliseconds fraction in relation to the SIP Response Timestamp.
SDP Media Components	O <sub>M</sub>	This is a grouped field comprising several sub-fields associated with one media component. Since several media components may exist for a session in parallel these sub-fields may occur several times.
SDP Media Name	O <sub>M</sub>	This field holds the name of the media as available in the SDP data.
SDP Media Description	O <sub>M</sub>	This field holds the attributes of the media as available in the SDP data.
Access Correlation ID	Oc	This parameter holds the charging identifier from the access network, consisting of either GPRS charging ID (GCID) which is generated by the GGSN for a GPRS PDP context or the Access Network Charging Identifier Value which is generated by another type of access network. It is present only if received from the access network when PCC architecture is implemented.
Media Initiator Flag	Oc	This field indicates if the called party has requested the session modification and it is present only if the initiator was the called party.
GGSN Address	Oc	This parameter holds the control plane IP address of the GGSN that handles one or more media component(s) of an IMS session.
Service Reason Return Code	O <sub>M</sub>	This parameter provides the returned SIP status code for the service request for the successful and failure case,
List of Message Bodies	Oc	This grouped field comprising several sub-fields describing the data that may be conveyed end-to-end in the body of a SIP message. Since several message bodies may be exchanged via SIP-signalling, this grouped field may occur several times.
Content-Type	O <sub>M</sub>	This sub-field of Message Bodies holds the MIME type of the message body, Examples are: application/zip, image/gif, audio/mpeg, etc.
Content-Disposition	Oc	This sub-field of Message Bodies holds the content disposition of the message body inside the SIP signalling, Content- disposition header field equal to "render", indicates that "the body part should be displayed or otherwise rendered to the user". Content disposition values are: session, render, inline, icon, alert, attachment, etc.
Content-Length	Ом	This sub-field of Message Bodies holds the size of the data of a message body in bytes.
Originator	Oc	This sub-field of the "List of Message Bodies" indicates the originating party of the message body.
Access Network Information	Oc	This field contains the content of the SIP P-header "P-Access- Network-Info" if available.
Service Context Id	O <sub>M</sub>	Holds the context information to which the CDR belongs. The information is obtained from the Operation Token of the Charging Data Request message.
IMS Communication Service ID	Oc	This field contains the IMS communication service identifier if received in the P-Asserted-Service header in the SIP request.
Record Extensions	Oc	A set of operator/manufacturer specific extensions to the record, conditioned upon existence of an extension.

Editor's note: The completeness of all parameters for the E-CSCF CDR is ffs.

**ETSI** 

# 6.2 Data description for IMS online charging

## 6.2.1 Ro message contents

The IMS nodes generate debit and reserve units information that can be transferred from the CTF to the OCF. For this purpose, IMS online charging utilises the *Debit Units and Reserve Units* procedure that is specified in the 3GPP debit unit operation in TS 32.299 [50].

The *Debit and reserve units* procedure employs the *Debit and Reserve Units Request* and *Debit and Reserve Units Response* messages. Table 6.2.1 describes the use of these messages in IMS online charging.

Table 6.2.1: Online	Charging	Messages	Reference	Table
---------------------	----------	----------	-----------	-------

Command-Name	Source	Destination
Debit and Reserve Units Request	MRFC, AS, IMS-GWF	OCS
Debit and Reserve Units Response	OCS	MRFC, AS, IMS-GWF

### 6.2.1.1 Debit and Reserve Units Request Message

Table 6.2.1.1 illustrates the basic structure of a *Debit and Reserve Units Request* message from the CTF in MRFC and AS and the IMS-GWF as used for IMS online charging.

### Table 6.2.1.1: Debit and reserve units Request Message Contents

Field	Category	Description
Session Identifier	М	Described in 32.299 [50]
Originator Host	М	Described in 32.299 [50]
Originator Domain	М	Described in 32.299 [50]
Destination Domain	М	Described in 32.299 [50]
Operation Identifier	М	Described in 32.299 [50]
Operation Token	М	Described in 32.299 [50]
Operation Type	М	Described in 32.299 [50]
Operation Number	М	Described in 32.299 [50]
Destination Host	O <sub>C</sub>	Described in 32.299 [50]
User Name	Oc	The field contains the Private User Identity [201]
Origination State	Oc	Described in 32.299 [50]
Origination Timestamp	Oc	Described in 32.299 [50]
Subscriber Identifier	OM	This field contains the identification of the mobile subscriber (i.e. MSISDN or SIP-
		URI) that uses the requested service.
Termination Cause	Oc	Described in 32.299 [50]
Requested Action	Oc	Described in 32.299 [50]
Multiple Operation	OM	Described in 32.299 [50]
Multiple Unit Operation	Oc	Described in 32.299 [50]
Subscriber Equipment	Oc	Described in 32.299 [50]
Number		
Proxy Information	Oc	Described in 32.299 [50]
Route Information	Oc	Described in 32.299 [50]
Service Information	OM	This field holts additional 3GPP service specific parameter:
		- IMS Information,
		- PS Information
Extended Information	Oc	This field holds the network/manufacturer specific extensions.

### 6.2.1.2 Debit and Reserve Units Response Message

Table 6.2.1.2 illustrates the basic structure of a Debit and Reserve Units Response message as used for IMS charging. This message is always used by the OCS as specified below, independent of the receiving IMS node and the operation type that is being replied to.

Field	Category	Description	
Session Identifier	М	Described in 32.299 [50]	
Operation Result	М	Described in 32.299 [50]	
Originator Host	М	Described in 32.299 [50]	
Originator Domain	М	Described in 32.299 [50]	
Operation Identifier	М	Described in 32.299 [50]	
Operation Type	М	Described in 32.299 [50]	
Operation Number	М	Described in 32.299 [50]	
Operation Failover	O <sub>C</sub>	Described in 32.299 [50]	
Multiple Unit Operation	Oc	Described in 32.299 [50]	
Operation Failure	Oc	Described in 32.299 [50]. This field defines the operation if a failure has occurred at	
Action		the OCS for SCUR and ECUR.	
Operation Event Failure	Oc	Described in 32.299 [50]. This field defines the operation if a failure has occurred at	
Action		the OCS for IEC.	
Redirection Host	Oc	Described in 32.299 [50]	
Redirection Host Usage	O <sub>C</sub>	Described in 32.299 [50]	
Redirection Cache Time	O <sub>C</sub>	Described in 32.299 [50]	
Proxy Information	Oc	Described in 32.299 [50]	
Route Information	O <sub>C</sub>	Described in 32.299 [50]	
Failed parameter	Oc	Described in 32.299 [50]	
Service Information	Oc	This field holts additional 3GPP service specific parameter:	
		- IMS Information,	
		- PS Information	
Extended Information	O <sub>C</sub>	This field holds the network/manufacturer specific extensions.	

# 6.3 IMS Charging Specific Parameters

## 6.3.1 Definition of IMS charging information

The IMS Information parameter used for IMS charging is provided in the Service Information parameter.

### 6.3.1.1 IMS charging information assignment for Service Information

The components in the Service Information that are use for IMS charging can be found in Table 6.3.1.1.

Table 6.3.1.1: Service Information used for IMS Charging

Field	Category	Description	Provided by IMS NE
Service Information	O <sub>M</sub>	This is a structured field and holds the 3GPP specific parameter as defined in TS 32.299 [50]. For IMS Charging the IMS Information is used.	All
Subscription-Id	O <sub>M</sub>	Described in TS 32.299 [50] and contains the Private User Identity and / or Public User Identity/Identities	All
IMS Information	O <sub>M</sub>	This is a structured field and holds the IMS specific parameters. The details are defined in clause 6.3.1.2.	All
PS Information	Oc	This is a structured field and holds PS specific parameters. The complete structure is defined in TS 32.251 [11].	Not in I-CSCF, IBCF
GGSN Address	Oc	This field holds the IP-address of the GGSN that generated the GPRS Charging ID, as described in [1].	Not in I-CSCF, MGCF, BGCF, IBCF

### 6.3.1.2 Definition of the IMS Information

IMS specific charging information is provided within the IMS Information. The fields of the IMS Information which are different coved in several IMS network nodes are indicated by the node specific type.

The detailed structure of the IMS Information can be found in table 6.3.1.2.

Field	Category	Description	Provided by IMS NE
Event Type	Oc	This field holds the SIP Method, the content of the SIP "Event" header and the content of the SIP "expires" header when present in the SIP request.	All
Node Functionality	М	This field contains the function of the node.	All
Role of Node	Ом	This field specifies whether the IMS node is serving the Originating or the Terminating party.	Not in MRFC
User Session ID	Ом	This field holds the session identifier. For a SIP session the <i>Session-ID</i> contains the SIP Call ID. When the AS acts as B2BUA, the incoming session is identified.	All
Outgoing Session ID	Oc	When the AS acts as B2BUA, the outgoing side session is identified by the Outgoing Session ID which contains the SIP Call ID.	AS only
Session Priority	Oc	This field contains the priority of the session.	All
Calling Party Address	Ом	This field holds the address (SIP URI or TEL URI)URI of the party (Public User Identity or Public Service Identity) initiating a session or requesting a service.	All
Called Party Address	Ом	For SIP transactions, except for registration, this field holds the address of the party (Public User ID or Public Service ID) to whom the SIP transaction is posted. For registration transactions, this field holds the Public User ID under registration.	All

Table 6.3.1.2: Structure of the IMS Information

Field	Category	Description	Provided by IMS NE
Number Portability routing information	Oc	This field includes information on number portability after DNS/ENUM request from IMS node in the calling user's home network.	S-CSCF, I- CSCF, AS, MGCF, BGCF, E-CSCF
Carrier Select routing information	Oc	This field includes information on carrier select after DNS/ENUM request from IMS node in the calling user's home network.	S-CSCF, i_CSCF, AS, MGCF, BGCF, E-CSCF
Alternate Charged Party Address	O <sub>C</sub>	The address of an alternate party that is identified by the AS at session initiation, and is charged in place of the calling party.	AS only
Requested Party Address	Oc	For SIP transactions this field holds the address of the party (Public User ID or Public Service ID) to whom the SIP transaction was originally posted. This field is only present if different from the Called Party Address parameter.	S-CSCF, E- CSCF and AS/MRFC
Called Asserted Identity	Oc	The address of the final asserted identity. Present if the final asserted identity is available in the SIP 2xx response.	S-CSCF, E- CSCF and AS/MRFC
Associated URI	Oc	This field holds a non-barred public user identity (SIP URI or TEL URI) associated to the public user identity under registration and is present for registration transactions.	S-CSCF, P- CSCF, I-CSCF, IBCF, E-CSCF
Time Stamps	O <sub>C</sub>	This field holds the time of the SIP REQUEST and the time of the response to the SIP REQUEST.	All
Application Server Information	Oc	This field holds the SIP URI(s) of the AS(s) addressed during the session and the called party number (SIP URI, E.164), if an application server determines it.	S-CSCF, E- CSCF and MRFC
Inter Operator Identifier	Oc	This field holds the identification of the network neighbours (originating and terminating) as exchanged via SIP signalling if available.	All
IMS Charging Identifier	O <sub>M</sub>	This field holds the IMS Charging Identifier (ICID) as generated by a IMS node for a SIP session.	All
Early Media Description	Oc	This field holds session and media parameters related to media components set to active during the SIP session establishment and before a final successful or unsuccessful SIP answer to the initial SIP INVITE request is received. Once a media component is set to active, subsequent status changes shall be registered. Since several SDP negotiations may occur during the SIP session establishment, this field may occur several times.	Not in I-CSCF
SDP Session Description	Oc	This field holds the content of an "attribute-line" (i=, c=, b=, k=, a=, etc.) related to a session.	Not in I-CSCF

Field	Category	Description	Provided by IMS NE	
SDP Media Component	Oc	This is a grouped field comprising several sub-fields associated with one media component. Since several media components may exist for a session in parallel these sub-fields may occur several times.	Not in I-CSCF	
Served Party IP Address	Oc	This field holds the IP address of either the calling or called party, depending on whether the P-CSCF is in touch with the calling or the called party.	P-CSCF	
Server Capabilities	Oc	This field contains the server capabilities as described in 3GPP TS 29.229 [205].	I-CSCF	
Trunk Group ID	O <sub>C</sub>	This field identifies the incoming and outgoing PSTN legs.	MGCF	
Bearer Service	O <sub>C</sub>	This field holds the used bearer service for the PSTN leg.	MGCF	
Service Id	Oc	This field identifies the service the MRFC is hosting. For conferences the conference ID is used as the value of this parameter.	MRFC	
Service Specific Info	Oc	This field contains service specific data if and as provided by an Application Server.	AS	
Message Bodies	Oc	This field holds information about the Message body, Content- Type, Content-Length, Content-Disposition and Originator if available.	P-CSCF, S- CSCF, E- CSCF, MGCF, IBCF and AS	
Access Network Information	Oc	This field contains the content of the P-header P-Access-Network- Info.	All	
IMS Communication Service ID	Oc	This field contains the IMS communication service identifier if received in the P-Asserted-Service header in the SIP request.	S-CSCF, E- CSCF, IBCF, and AS	
Cause Code	O <sub>C</sub>	This field contains the cause value.	All	
Real Time Tariff Information	Oc	This field holds the tariff/add-on charge received.	S-CSCF, IBCF, MGCF and AS	
Online Charging Flag	Oc	This field indicates the Online Charging Request was sent based on the provided ECF address from the SIP P-header "P-Charging- Function-Addresses". NOTE: No proof that online charging action has been taken	S-CSCF and AS/MRFC	
Account Expiration	O <sub>C</sub>	This field indicates the subscriber account expiration date and time of day.	OCS	

Editor's note: The completeness of indications for the E-CSCF is ffs.

# 6.3.2 Detailed Message Format for offline charging

The following chapter specifies per Operation Type the charging data that are sent by each of the IMS network elements for:

- IMS session and IMS event (S/I/S/E)
  - S-CSCF, E-CSCF, P-CSCF, MGFC, AS, IBCF
- IMS session only (S/I/S)
  - MRFC
- IMS event only (E)
  - I-CSCF, BGCF

The Operation Types are listed in the following order: S (start)/I (interim)/S (stop)/E (event). Therefore, when all Operation Types are possible it is marked as SISE. If only some Operation Types are allowed for a node, only the appropriate letters are used (i.e. SIS or E) as indicated in the table heading. The omission of an Operation Type for a particular field is marked with "-" (i.e. SI-E). Also, when an entire field is not allowed in a node the entire cell is marked as "-".

Table 6.3.2.1 illustrates the basic structure of the supported fields in the Charging Data Request message for IMS offline charging.

Field	Node Type	S- CSCF	E- CSCF	P- CSCF	I- CSCF	MRFC	MGCF	BGCF	AS	IBCF
Supported Operation Types		S/I/S/E	S/I/S/E	S/I/S/E	E	S/I/S	S/I/S/E	E	S/I/S/E	S/I/S/E
Session Identifier		SISE	SISE	SISE	E	SIS	SISE	E	SISE	SISE
Originator Node		SISE	SISE	SISE	E	SIS	SISE	E	SISE	SISE
Originator Domain		SISE	SISE	SISE	E	SIS	SISE	E	SISE	SISE
Destination Domain		SISE	SISE	SISE	E	SIS	SISE	Е	SISE	SISE
Operation Type		SISE	SISE	SISE	E	SIS	SISE	Е	SISE	SISE
	Operation Number		SISE	SISE	E	SIS	SISE	Е	SISE	SISE
Operation Ide	Operation Identifier		SISE	SISE	E	SIS	SISE	Е	SISE	SISE
User Name			SISE	SISE	E	SIS	SISE	Е	SISE	SISE
Operation Interval		SISE	SISE	SISE	E	SIS	SISE	Е	SISE	SISE
Origination State		SISE	SISE	SISE	E	SIS	SISE	Е	SISE	SISE
Origination Timestamp		SISE	SISE	SISE	E	SIS	SISE	Е	SISE	SISE
Proxy Informa		SISE	SISE	SISE	E	SIS	SISE	Е	SISE	SISE
Route Information		SISE	SISE	SISE	E	SIS	SISE	Е	SISE	SISE
Operation Tol		SISE	SISE	SISE	E	SIS	SISE	E	SISE	SISE
Subscriber Ide		SISE	SISE	SISE	-	SIS	-	-	SISE	SISE
	mation with PS and IMS	Informati			<b>I</b>		<b>I</b>		<u> </u>	
Event Type		SISE	SISE	SISE	E	SIS	SISE	E	SISE	SISE
Role of Node		SISE	SISE	SISE	E		SISE	Е	SISE	SISE
Node Function	nality	SISE	SISE	SISE	E	SIS	SISE	E	SISE	SISE
User Session		SISE	SISE	SISE	E	SIS	SISE	E	SISE	SISE
Outgoing Ses		-	-	-	-	-	-	-	SISE	-
Session Prior		SE	SE	SE	E	S	SE	Е	SE	SE
Calling Party		SISE	SISE	SISE	E	SIS	SISE	E	SISE	SISE
Called Party A		SISE	SISE	SISE	E	SIS	SISE	E	SISE	SISE
	Number Portability routing information		SE	-	E	-	SE	E	SE	-
	routing information	SE SE	SE	-	E	-	SE	E	SE	-
	Alternate Charged Party Address		-	-	-	-	-	-	S	-
	Requested Party Address		SE	-	-	S	-	-	SE	SE
Called Assert		SE SE	SE	-	-	S	-	-	SE	SE
	Associated URI (see note 5)		E	E	E	-	-	-	-	E
	Time stamps (see note 3)		SISE	SISE	E	SIS	SISE	E	SISE	SISE
	Application server Information (see		SISE	-	-	SIS	-	-		-
note 1)			OIOL			010				
Inter Operator Identifiers (see note 1)		SISE	SISE	SISE	E	SIS	SISE	E	SISE	SISE
	IMS Charging Identifier		SISE	SISE	E	SIS	SISE	E	SISE	SISE
	Early Media Description (see note 4)		SE	SE	-	S	SE	E	SE	SE
	SDP Session Description		SI	SI	-	SI	SI	-	SI	SI
	omponent (see note 4)	SI SI	SI	SI		SI	SI	-	SI	SI
GGSN Addres			SI	SI		SI	SI	-	SI	-
Served Party		SI -	-	SISE	-	-	-	-	-	-
	Authorized QoS (see note 1)		-	SI	-	-	-	-	-	-
		-	-	-	E	-	-	_		-
	Server Capabilities (see note 1) Trunk Group ID (see note 1)		-	-	-	-	SISE	-		
Bearer Service (see note 1)		-	-	-	-	-	SISE	-	-	-
Service Id (see note 1)		-	-	-	-	SIS	-	-	-	-
Service Specific Info (see note 1)		-	-	-	-		-	-	SISE	
Message Bodies (see note 2)		SISE	SISE	SISE			SISE		SISE	SISE
Cause Code		SE	SE	SE	E	S	SE	E	SE	SE
Access Network Information		SISE	SISE	SISE	E	SIS	SISE	E	SISE	SISE
IMS Communication Service ID		SISE SE	SISE SE	-			-	-	SISE SE	SISE SE
Real Time Tariff Information		SISE			-	-	- SISE	-	SISE	
	Real Time Tariff Information     SISE     -     -     -     SISE     -       NOTE 1.     Only propagate if eyelicities in the CTE of the IMS node.							SISE		

Table 6.3.2.1 : Supported fields in Charging Data Request Message

NOTE 1: Only present if available in the CTF of the IMS node.

NOTE 2: Present only if Messages Bodies is included in the SIP message that triggered the Charging Data Request.

NOTE 3: Only present if ACR is triggered on a SIP message (e.g. SIP INVITE, SIP UPDATE).

NOTE 4: To be determined for presence in IBCF.

NOTE 5: Only present if ACR is triggered on SIP REGISTER 200 OK.

Table 6.3.2.2 illustrates the basic structure of the supported fields in the Charging Data Response message for IMS offline charging.

Field	Node Type	S-CSCF	E-CSCF	P-CSCF	I-CSCF	MRFC	MGCF	BGCF	AS	IBCF
Field	Supported Operation Types	S/I/S/E	S/I/S/E	S/I/S/E	E	S/I/S	S/I/S/E	E	S/I/S/E	S/I/S/E
Sessio	n Identifier	SISE	SISE	SISE	E	SIS	SISE	E	SISE	SISE
Origina	ator Node	SISE	SISE	SISE	E	SIS	SISE	E	SISE	SISE
Origina	ator Domain	SISE	SISE	SISE	E	SIS	SISE	E	SISE	SISE
Destin	ation Domain	SISE	SISE	SISE	E	SIS	SISE	E	SISE	SISE
Opera	Operation Type		SISE	SISE	E	SIS	SISE	E	SISE	SISE
Operation Number		SISE	SISE	SISE	E	SIS	SISE	E	SISE	SISE
Operation Identifier		SISE	SISE	SISE	E	SIS	SISE	E	SISE	SISE
User N	lame	SISE	SISE	SISE	E	SIS	SISE	E	SISE	SISE
Operat	tion Interval	SISE	SISE	SISE	E	SIS	SISE	E	SISE	SISE
Origina	ation State	SISE	SISE	SISE	E	SIS	SISE	Е	SISE	SISE
Origination Timestamp		SISE	SISE	SISE	E	SIS	SISE	Е	SISE	SISE
Proxy Information		SISE	SISE	SISE	E	SIS	SISE	E	SISE	SISE
Route Information		SISE	SISE	SISE	E	SIS	SISE	E	SISE	SISE

Table 6.3.2.2 : Supported fields in Charging Data Response Message

### 6.3.3 Detailed Message Format for online charging

The following table specifies per Operation type the charging data that are sent by each of the IMS network elements for:

- IMS session and IMS event (I/U/T/E)
  - IMS-GWF, AS
- IMS session only (I/U/T)
  - MRFC

The Operation types are listed in the following order: I (initial)/U (update)/T (terminate)/E (event). Therefore, when all Operation types are possible it is marked as IUTE. If only some Operation types are allowed for a node, only the appropriate letters are used (i.e. IUT or E) as indicated in the table heading. The omission of an Operation type for a particular field is marked with "-" (i.e. IU-E). Also, when an entire filed is not allowed in a node the entire cell is marked as "-".

Note that not for all structured fields the individual field members are listed in the table. Detailed descriptions of the fields are provided in TS 32.299 [50].

Table 6.3.3.1 illustrates the basic structure of the supported fields in the Debit and Reserve Units Request for IMS online charging.

Field	Node Type	IMS-GWF	MRFC	AS		
	Supported Operation Types	I/U/T/E	I/U/T	I/U/T/E		
Session Identifier	· · ·	IUTE	IUT	IUTE		
Originator Host		IUTE	IUT	IUTE		
Originator Domain		IUTE	IUT	IUTE		
Destination Domain		IUTE	IUT	IUTE		
Operation Identifier		IUTE	IUT	IUTE		
Operation Token		IUTE	IUT	IUTE		
Operation Type		IUTE	IUT	IUTE		
Operation Number		IUTE	IUT	IUTE		
Destination Host		IUTE	IUT	IUTE		
User Name		IUTE	IUT	IUTE		
Origination State			IUTE IUT			
			IUTE IUT			
Origination Timestamp				IUTE		
Subscriber Identifier		IUTE	IUT	IUTE		
Termination Cause		—T-	T	—T-		
Requested Action		IUTE	IUT	IUTE		
Multiple Operation		IU-E	IU-			
Multiple Unit Operation		IU-E	IU-	IU-E		
Service Units Requested		IU-E	IU-	IU-E		
Action Requested		E	-	E		
Service Units Used		-UT-	-UT	-UT-		
Subscriber Equipment Number	er	IUTE	IUT	IUTE		
Proxy Information		IUTE				
Route Information		IUTE	IUT	IUTE IUTE		
Extended Information		IUTE	IUT	IUTE		
Service Information with PS	and IMS Information			1 .0.1		
Event Type		IUTE	IUT	IUTE		
Role Of Node		IUTE		IUTE		
Node Functionality		IUTE	IUT	IUTE		
User Session Id		IUTE	IUT	IUTE		
Outgoing Session ID		-	-	IUTE		
Session Priority		IE		IE		
Calling Party Address		IUTE	IUT	IUTE		
Called Party Address		IUTE	IUT	IUTE		
		IE				
Number Portability routing info			-	IE IE		
Carrier Select routing informat	lion	IE	-			
Requested Party Address		IE		IE		
Called Asserted Identity		-UTE	-UT	-UTE		
Associated URI		TE	-	-		
Application Server Information	1	IUTE	IUT	-		
Inter Operator Identifier		IUTE	IUT	IUTE		
IMS Charging Identifier		IUTE	IUT	IUTE		
SDP Session Description		IU	IU-	IU		
SDP Media Component		IU	IU-	IU		
GGSN Address		IU	IU-	IU		
Served Party		-	-	-		
Server Capabilities		-	-	-		
Trunk Group ID		-	-	-		
Bearer Service		-	-	-		
Service Id		-	IUT	-		
Service Specific Info			-	<u> </u>		
Messages Bodies		IUTE	-	IUTE		
Cause Code		TE	T	TE		
Access Network Information			IUTE IUT			
	R			IUTE		
IMS Communication Service I	U	IE	-	I—E		
Tariff Information		-UT-	-	-UT-		

Table 6.3.3.1: Supported fields in Debit and Reserve Units Request Message

Table 6.3.3.2 illustrates the basic structure of the supported fields in the Debit and Reserve Units Response for IMS online charging.

Field	Node Type	IMS-GWF MRFC		AS	
	Supported Operation Types	I/U/T/E	I/U/T	I/U/T/E	
Session Identifier		IUTE	IUT	IUTE	
Operation Result		IUTE	IUT	IUTE	
Originator Host		IUTE	IUT	IUTE	
Originator Domain		IUTE	IUTE IUT		
Operation Identifier		IUTE	IUT	IUTE	
Operation Type		IUTE	IUT	IUTE	
Operation Number		IUTE	IUT	IUTE	
Operation Failover		IUTE	IUT	IUTE	
Multiple Unit Operation		IUTE	IUTE IUT		
Operation Failure Action		-	-	-	
Redirection Host		-	-	-	
Redirection Host Usage		-	-	-	
Redirection Cache Time				-	
Proxy Information				-	
Route Information		-	-	-	
Failed parameter		-	-	-	
Extended Information		IUTE	IUT	IUTE	
Service Information with IMS	6 Information				
Account Expiration		-	-	IUTE	

Table 6.3.3.2: Supported fields in Debit and Reserve Units Response Message

## 6.3.4 Formal IMS charging parameter description

#### 6.3.4.1 IMS charging information for CDRs

The detailed definitions, abstract syntax and encoding of the IMS CDR parameters are specified in TS 32.298 [51].

#### 6.3.4.2 IMS charging information for charging events

The detailed charging event parameter definitions are specified in 3GPP TS 32.299 [50].

## Annex A (informative): Bibliography

a)	The 3GPP charging specifications
-	3GPP TS 32.252: "Telecommunication management; Charging management; Wireless Local Area Network (WLAN) charging".
-	3GPP TS 32.270: "Telecommunication management; Charging management; Multimedia Messaging Service (MMS) charging".
-	3GPP TS 32.271: "Telecommunication management; Charging management; Location Services (LCS) charging".
-	3GPP TS 32.296: "Telecommunication management; Charging management; Online Charging System (OCS) applications and interfaces".
b)	Common 3GPP specifications
-	3GPP TS 22.101: "Service aspects; Service Principles".
-	3GPP TS 22.115 "Service aspects; Charging and Billing".
-	3GPP TS 23.003: "Numbering, addressing and identification".
-	3GPP TS 27.001: "General on Terminal Adaptation Functions (TAF) for Mobile Stations (MS)".
<b>c</b> )	other Domain and Service specific 3GPP / ETSI specifications
c) -	other Domain and Service specific 3GPP / ETSI specifications
c) - d)	other Domain and Service specific 3GPP / ETSI specifications Relevant ITU Recommendations
-	
-	Relevant ITU Recommendations ITU-T Recommendation D.93: "Charging and accounting in the international land mobile
-	<b>Relevant ITU Recommendations</b> ITU-T Recommendation D.93: "Charging and accounting in the international land mobile telephone service (provided via cellular radio systems)".
-	Relevant ITU Recommendations ITU-T Recommendation D.93: "Charging and accounting in the international land mobile telephone service (provided via cellular radio systems)". ITU-T Recommendation E.164: "The international public telecommunication numbering plan". ITU-T Recommendation Q.767: "Application of the ISDN user part of CCITT signalling System
-	<ul> <li>Relevant ITU Recommendations</li> <li>ITU-T Recommendation D.93: "Charging and accounting in the international land mobile telephone service (provided via cellular radio systems)".</li> <li>ITU-T Recommendation E.164: "The international public telecommunication numbering plan".</li> <li>ITU-T Recommendation Q.767: "Application of the ISDN user part of CCITT signalling System No.7 for international ISDN interconnections".</li> <li>ITU-T Recommendation X.25: "Interface between Data Terminal Equipment (DTE) and Data Circuit-terminating Equipment (DCE) for terminals operating in the packet mode and connected to</li> </ul>
-	<ul> <li>Relevant ITU Recommendations</li> <li>ITU-T Recommendation D.93: "Charging and accounting in the international land mobile telephone service (provided via cellular radio systems)".</li> <li>ITU-T Recommendation E.164: "The international public telecommunication numbering plan".</li> <li>ITU-T Recommendation Q.767: "Application of the ISDN user part of CCITT signalling System No.7 for international ISDN interconnections".</li> <li>ITU-T Recommendation X.25: "Interface between Data Terminal Equipment (DTE) and Data Circuit-terminating Equipment (DCE) for terminals operating in the packet mode and connected to public data networks by dedicated circuit".</li> </ul>

## Annex B (informative): Message Flows for Service Termination by OCS

This annex describes several scenarios related to IMS service termination in IMS-GWF.

SIP messages and Diameter transactions associated with these charging scenarios are shown primarily to illustrate the service termination procedures. They are not intended to be exhaustive and depend on the Diameter Credit Control Requests triggers configured by the operator. The triggers for sending Debit and Reserve Unit Requests from the IMS-GWF to the OCS are defined according to table 5.3.1.

# B.1 Scenario 1 - Session Related (SCUR): Service Termination on reception of an initial SIP INVITE Request

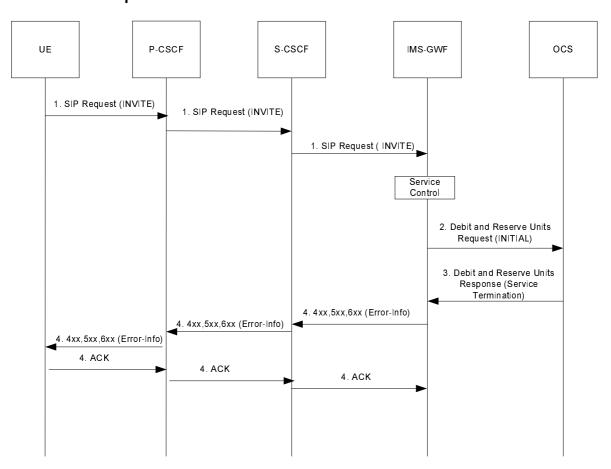
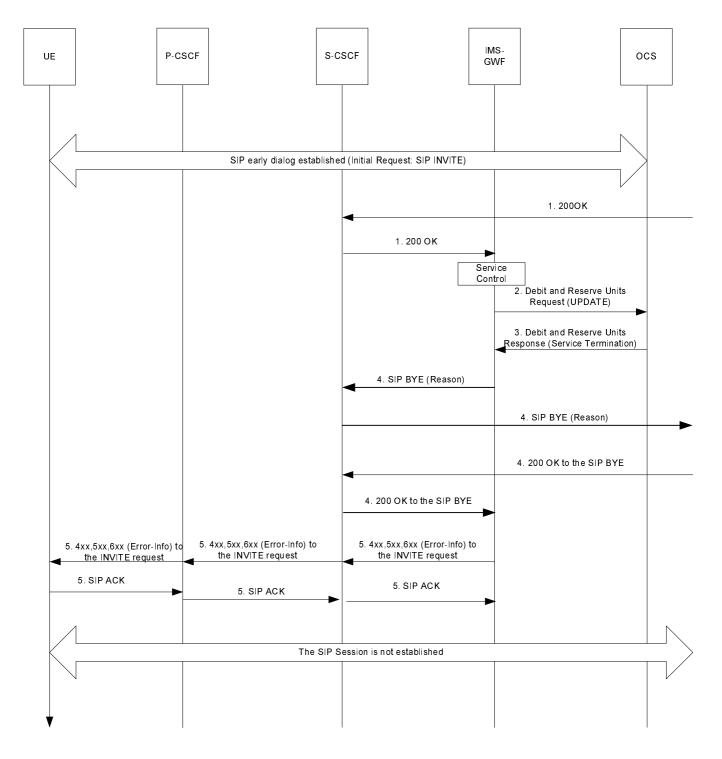
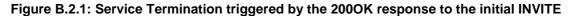


Figure B.1.1 : Service Termination triggered by an initial SIP Request

B.2 Scenario 2 - Session Related (SCUR): Service Termination triggered after an early SIP Dialog is established





#### ETSI TS 132 260 V9.5.0 (2010-10)

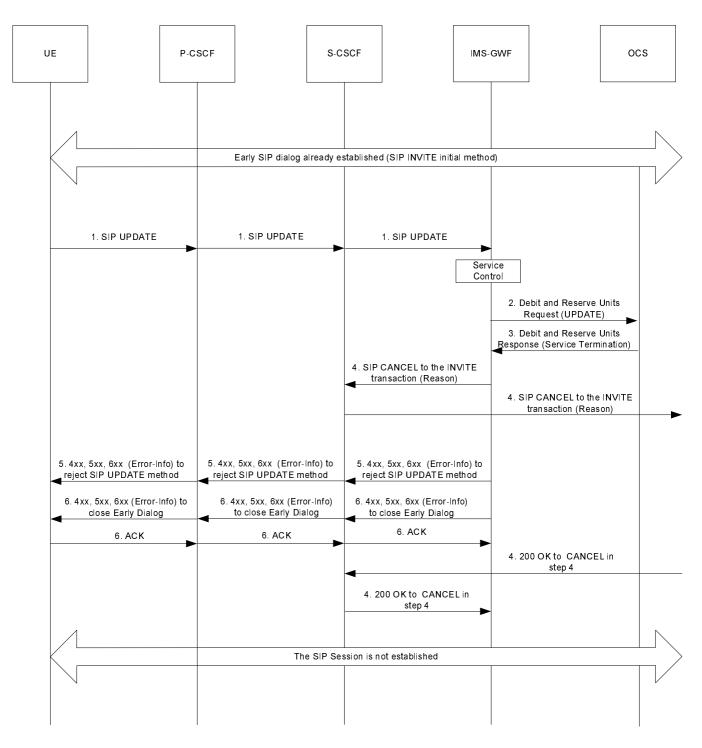
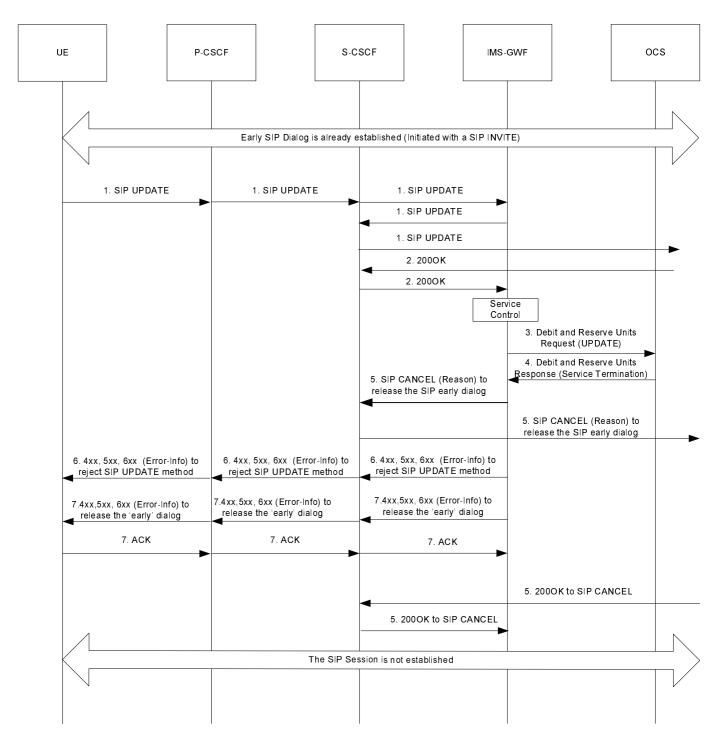

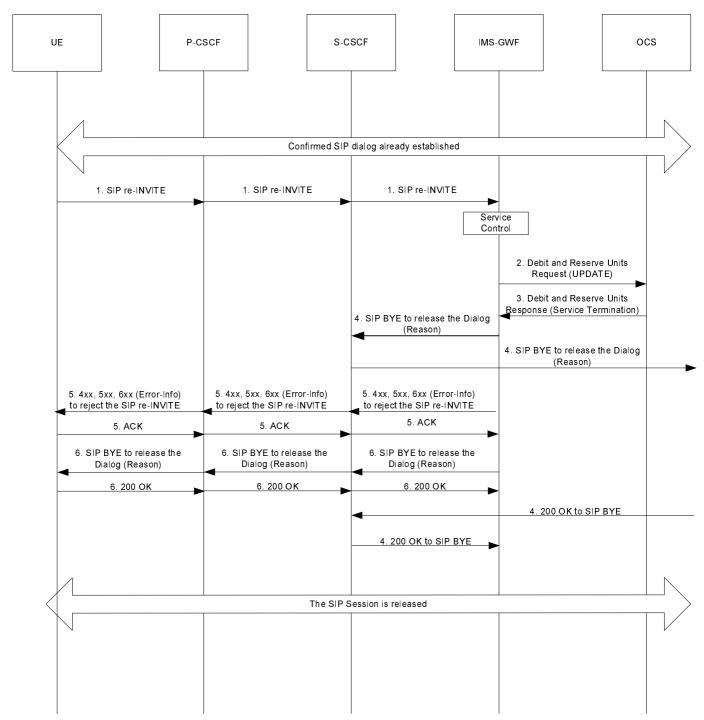


Figure B.2.2 : Service Termination triggered by an UPDATE request within an early SIP dialog





B.3 Scenario 3 - Session Related (SCUR): Service Termination triggered after a confirmed SIP Dialog is established



#### Figure B.3.1 : Service Termination triggered by a re-INVITE request within a confirmed SIP dialog

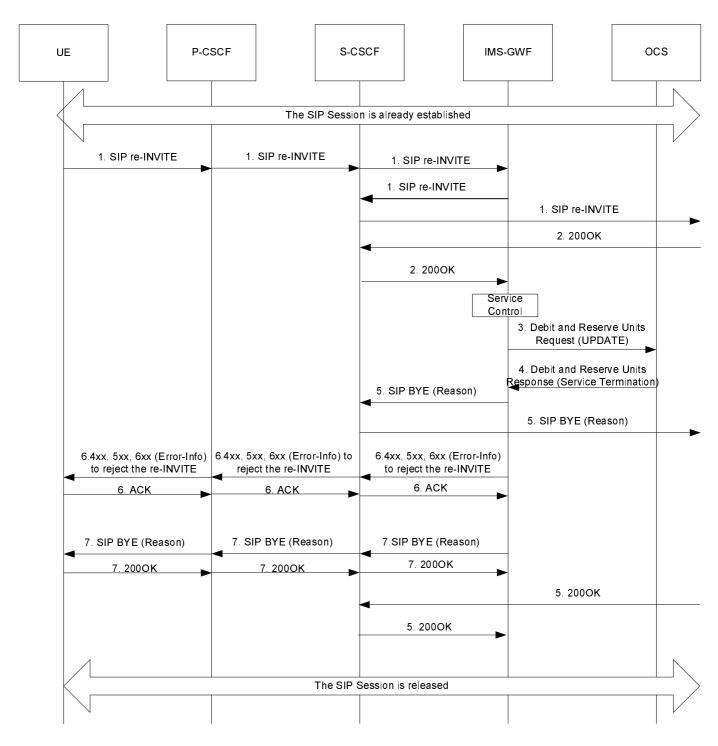
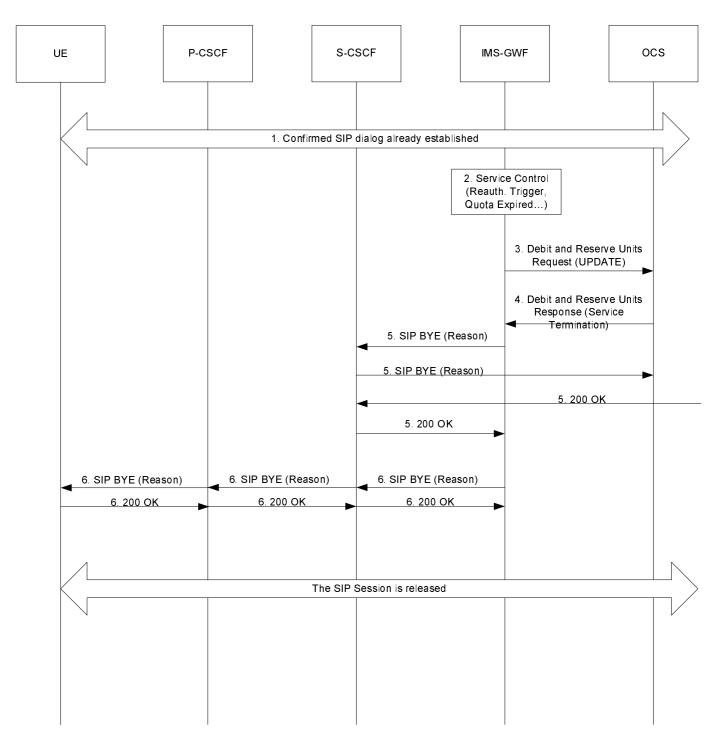


Figure B.3.2: Service Termination triggered by the 200OK response to a re-INVITE request within a confirmed SIP dialog

#### ETSI TS 132 260 V9.5.0 (2010-10)



# Figure B.3.3 : Service Termination triggered by the Charging Application procedures as defined in TS 32.299 [50] within a confirmed SIP dialog

B.4 Scenario 4 - Session Unrelated (ECUR): Service Termination on reception of an initial SIP non-INVITE Request

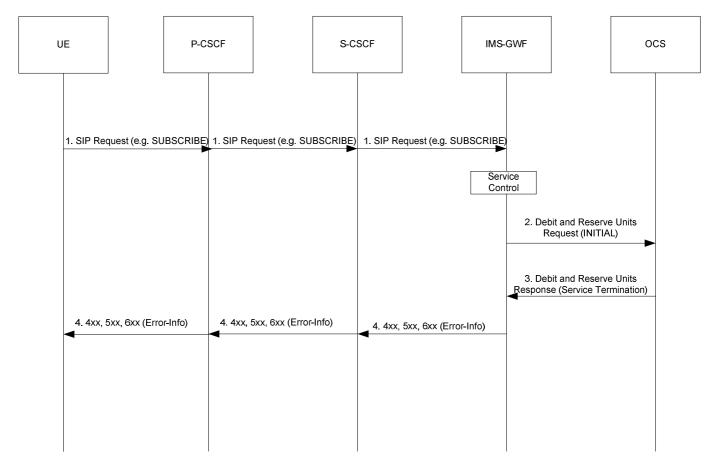


Figure B.4.1 : Service Termination triggered by the reception of a non-INVITE SIP request

B.5 Scenario 5 - Session Unrelated (IEC): Service Termination on reception of an initial SIP non-INVITE Request

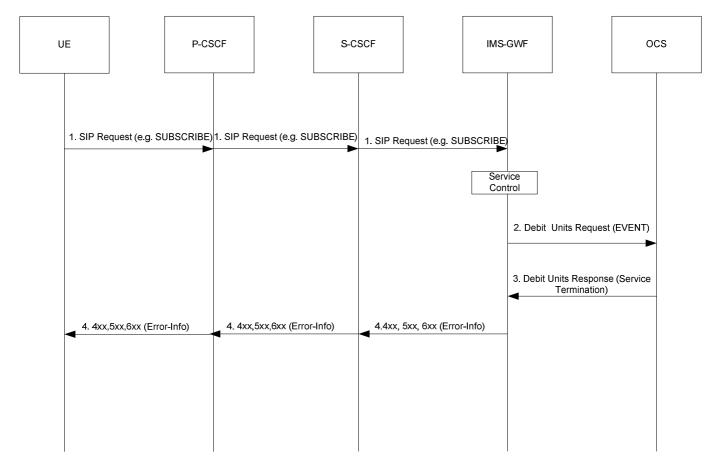


Figure B.5.1 : Service Termination triggered by the reception of a non-INVITE SIP request

# Annex C (informative): Change history

Mar 2008         SP-39         SP-080059         0055         1         Add IBCF into stage 2 flows and data descriptions for IMS Charging         B         8.2.0         8.3.0         IMSTSS           Mar 2008         SP-39         SP-080074         10056         -         Add on Number Portability and Carrier Select routing information         B         8.2.0         8.3.0         CH8           Jun 2008         SP-40         SP-080071         10056         -         Correction on supported fields in the Charging Operations         A         8.3.0         R.4.0         R.5.0         R.4.0         CH8         Support         Sep 2008         SP-41         SP-081247         10059         -         Correction on Number Portability and Carrier Select Routing         F         8.4.0         R.5.0         R.6.0         CH8           Dec 2008         SP-41         SP-080706         10063         -         Charging management for IMS service continuity         D         8.5.0         8.6.0         CH8           Dec 2008         SP-42         SP-080706         10664         -         Clarification of the Online charging ITS 32.260         B         8.5.0         8.6.0         CH8           Dec 2008         SP-42         SP-080706         10665         -         Reference to MMTel services <t< th=""><th></th><th></th><th></th><th></th><th></th><th>Change history</th><th></th><th></th><th></th><th></th></t<>						Change history				
Sep 2007         SP-37         SP-070674         0053	Date		TSG Doc.	CR	Rev	Subject/Comment	Cat		New	-
Information         Information         Information           Dec 2007         SP-36         SP-070745         0054         -         Correct Private User ID - Align with 32.299 Diameter charging         B         8.2.0         8.3.0         INSTSS           Mar 2008         SP-39         SP-080074         0055         -         Add IBCF into stage 2 flows and data descriptions for IMS Charging         B         8.2.0         8.3.0         INSTSS           Mar 2008         SP-40         SP-080074         0056         -         Add on Number Portability and Carrier Select routing information         A         8.3.0         CH8           Mar 2008         SP-41         SP-080271         0056         -         Correction on Number Portability and Carrier Select Routing         F         8.4.0         CH7           Sep 2008         SP-41         SP-080741         0060         -         Charging management for IMS service continuity         B         8.6.0         8.6.0         CH8           Dec 2008         SP-42         SP-080761         00664         -         Correction on Multiple Unit Operation category         A         8.5.0         8.6.0         CH8           Dec 2008         SP-42         SP-080760         00654         -         Chadrinic charging management for IMS service continuity										
applications         applications           Mar 2008         SP-39         SP-080059         0055         1         Add IBCF into stage 2 flows and data descriptions for IMS Charging         B         8.2.0         8.3.0         INSTSS           Mar 2008         SP-39         SP-080074         0056         -         Add on Number Portability and Carrier Select routing information         B         8.2.0         8.3.0         IRA         0.5.0         IRA         IRA         IRA	Sep 2007	SP-37	SP-070674	0053		information	A	8.0.0	8.1.0	
- Align with 23.002, 23.228         - Align with 23.002, 23.228           Mar 2008         SP-30         SP-000271         0056         - Correction on supported fields in the Charging Operations         A         8.2.0         8.2.0         CH2           Sep 2008         SP-41         SP-081271         0058         -         Correction on Number Portability and Carrier Select Routing         F         8.4.0         8.5.0         CH3           Sep 2008         SP-41         SP-081271         0056         -         Charging management for IMS service continuity         D         8.5.0         8.6.0         CH3           Sep 2008         SP-42         SP-080706         0064         -         Charging management for IMS service continuity         D         8.5.0         8.6.0         CH3           Dec 2008         SP-42         SP-080706         0066         -         Clarification of the online charging in TS 32.260         B         8.5.0         8.6.0         CH8           Dec 2008         SP-42         SP-080706         0066         -         Addition of the AS in the message flows for online charging         B         8.5.0         8.6.0         CH8           Dec 2008         SP-42         SP-080706         0067         -         Addition of SDP offer and answer and clarification on medi	Dec 2007	SP-38	SP-070745	0054			F	8.1.0	8.2.0	
Mar 2008         SP-39         SP-080074         (056)	Mar 2008	SP-39	SP-080059	0055	1	Add IBCF into stage 2 flows and data descriptions for IMS Charging - Align with 23.002, 23.228	В	8.2.0	8.3.0	IMSTSS
Jun 2008         SP-40         SP-080271         0058          Correction on supported fields in the Charging Operations         A         B.3.0         B.4.0         CH2           Sep 2008         SP-41         SP-081271         0056	Mar 2008	SP-39	SP-080074	0056			В	8.2.0	8.3.0	CH8
Sep 2008         SP-41         SP-081214         0059										
Dec 2008         SP-42         SP-080706         0062         -         Charging management for IMS service continuity         D         8.5.0         8.6.0         CH7           Dec 2008         SP-42         SP-080706         0066         -         Correction on Multiple Unit Operation category         A         8.5.0         8.6.0         CH7           Dec 2008         SP-42         SP-080706         0066         -         Reference to MMTel services         B         8.5.0         8.6.0         IMSTSS           Dec 2008         SP-42         SP-080706         0066         -         Addition of the AS in the message flows for online charging be scenarios         B         8.5.0         8.6.0         CH8           Dec 2008         SP-44         SP-090432         0066         -         Addition of SDP optiestimestimestamps category         F         8.6.0         CH8           Sep 2009         SP-45         SP-090538         Correction of NIP request/response timestamps category         F         8.6.0         R.7.0         RTI-CH           Sep 2009         SP-45         SP-090538         Correction of NIP request/response timestamps category         F         8.6.0         R.7.0         RTI-CH           Sep 2009         SP-46         SP-090720         Correction on prio	Sep 2008	SP-41	SP-081214	0059		Correction on Number Portability and Carrier Select Routing	F			
Dec 2008         SP-42         SP-080706         0063         -         Charging management for IMS service continuity         D         8.5.0         8.6.0         CH7           Dec 2008         SP-42         SP-080706         0064         -         Carrection on Multiple Unit Operation category         A         8.5.0         8.6.0         CH7           Dec 2008         SP-42         SP-080706         0066         -         Reference to MMTel services         B         8.5.0         8.6.0         INTS           Dec 2008         SP-42         SP-080706         0066         -         Addition of the AS in the message flows for online charging scenarios         B         8.5.0         8.6.0         CH8           Dec 2008         SP-42         SP-080706         0067         -         Addition of SDP offer and answer and clarification on media initiator         B         8.5.0         8.6.0         CH8           Sep 2009         SP-45         SP-090538         Correction of SIP requestresponse timestamps category         F         8.6.0         RTH CH           Sep 2009         SP-45         SP-090538         Correction of number portability and carrier select information         A         9.0.0         RTH CH           Sep 2009         SP-46         SP-090720         0076	Sep 2008	SP-41	SP-081287	0060		Charging management for IMS service continuity	В	8.4.0	8.5.0	CH8
Dec 2008         SP-42         SP-080701         ORC2         Correction on Multiple Unit Operation category         A         8.5.0         8.6.0         CH7           Dec 2008         SP-42         SP-080706         0066         -         Clarification of the online charging in TS 32.260         B         8.5.0         8.6.0         CH8           Dec 2008         SP-42         SP-080706         0066         -         Addition of the AS in the message flows for online charging scenarios         B         8.5.0         8.6.0         CH8           Dec 2008         SP-42         SP-080706         0067         -         Addition of SDP offer and answer and clarification on media initiator         B         8.5.0         8.6.0         CH8           Dec 2008         SP-44         SP-090536         0077         -         Correction of SIP request/response timestimaps category         F         8.6.0         8.7.0         CH8           Sep 2009         SP-45         SP-090538         -         Correction of number portability and carrier select information         A         9.0.0         RTTI-CH           Sep 2009         SP-45         SP-090722         -         Add ACR triggers for the support of RTTI         B         9.0.0         RTTI-CH           Sec 2009         SP-46         SP-0	Dec 2008	SP-42	SP-080706	0063	-	Charging management for IMS service continuity	D	8.5.0	8.6.0	CH8
Dec 2008         SP-42         SP-080706         Oo64         -         Clarification of the online charging in TS 32.260         B         8.5.0         8.6.0         CH8           Dac 2008         SP-42         SP-080707         0066         -         Reference to MMTel services         B         8.5.0         8.6.0         CH8           Dec 2008         SP-42         SP-080706         0066         -         Addition of the AS in the message flows for online charging         B         8.5.0         8.6.0         CH8           Dec 2008         SP-42         SP-080706         0066         -         Addition of SDP offer and answer and clarification on media initiator         B         8.5.0         8.6.0         CH8           Sep 2009         SP-45         SP-090538         Correction of NIP request/response timestamps category         F         8.6.0         RT1-CH           Sep 2009         SP-45         SP-090538         O074         -         Add ACR triggers for the support of RTT1         B         9.0.0         RT1-CH           Dec 2009         SP-46         SP-090720         0076         -         Correction on priority session treatment – alignment with TS 22.153         A         9.1.0         MSTSS-           Dec 2009         SP-46         SP-090721         007	Dec 2008	SP-42	SP-080841	0062	-		А	8.5.0	8.6.0	CH7
Dec 2008         SP-42         SP-080706         0.066         -         Addition of the AS in the message flows for online charging scenarios         B         8.5.0         8.6.0         CH8           Dec 2008         SP-42         SP-080706         0066         -         Addition of SDP offer and answer and clarification on media initiator         B         8.5.0         8.6.0         CH8           Jun 2009         SP-44         SP-090432         0068         -         Correction of SIP request/response timestamps category         F         8.6.0         8.7.0         CH8           Sep 2009         SP-45         SP-090538         O074         -         Add field in CDR contents for RTTI support in IMS offline charging         B         9.0.0         MTTI-CH           Sep 2009         SP-46         SP-090722         O075         -         Add ACR triggers for the support of RTTI         B         9.0.0         RTTI-CH           Dec 2009         SP-46         SP-090721         00778         -         Correction on priority session treatment – alignment with TS 22.153         A         9.1.0         QL0         RTTI-CH           Dec 2009         SP-46         SP-090721         0076         -         Account expiration information from OCS to IMS Application Servers         B         9.1.0         Q.2.0 <td>Dec 2008</td> <td>SP-42</td> <td>SP-080706</td> <td>0064</td> <td>-</td> <td>Clarification of the online charging in TS 32.260</td> <td>В</td> <td>8.5.0</td> <td>8.6.0</td> <td>CH8</td>	Dec 2008	SP-42	SP-080706	0064	-	Clarification of the online charging in TS 32.260	В	8.5.0	8.6.0	CH8
Dec 2008         SP-42         SP-080706         0067         -         Addition of SDP offer and answer and clarification on media initiator         B         8.5.0         CH8           Jun 2009         SP-44         SP-090432         0068         -         Correction of SIP request/response timestamps category         F         8.6.0         B.7.0         CH8           Sep 2009         SP-45         SP-090536         0073         -         Correction of number portability and carrier select information         A         9.0.0         RTTI-CH           Sep 2009         SP-45         SP-090538         0075         -         Add field in CDR contents for RTTI support in IMS offline charging         B         9.0.0         RTTI-CH           Sep 2009         SP-46         SP-090722         0076         -         Support of RTTI In IMS online charging         B         9.0.0         RTTI-CH           Dec 2009         SP-46         SP-090720         0076         -         Correction on priority session treatment – alignment with TS 22.153         A         9.1.0         9.2.0         IMSTSS-RTI-CH           Dec 2009         SP-46         SP-090721         0079         -         Modification on SDP handling in IMS charging         C         9.1.0         9.2.0         IMSTSS-RTI-CH           De	Dec 2008	SP-42	SP-080707	0065	-	Reference to MMTel services	В	8.5.0	8.6.0	IMSTSS
Jun 2009         SP-44         SP-090432         (068)         Correction of SIP request/response timestamps category         F         8.6.0         8.7.0         CH8           Sep 2009         SP-45         SP-090536         0073         -         Correction of number portability and carrier select information         A         9.0.0         9.1.0         CH8           Sep 2009         SP-45         SP-090538         0074         -         Add field in CDR contents for RTTI support in IMS offline charging         B         9.0.0         RTTI-CH           Sep 2009         SP-46         SP-090538         -         Add ACR triggers for the support of RTTI         B         9.0.0         RTTI-CH           Dec 2009         SP-46         SP-090720         0076         -         Support of RTTI in IMS online charging         B         9.1.0         9.2.0         IMSTSS-RTI-CH           Dec 2009         SP-46         SP-090721         0078         -         Correction on priority session treatment – alignment with TS 22.153         A         9.1.0         9.2.0         CH8           Dec 2009         SP-46         SP-090721         0079         -         Modification on SDP handling in IMS charging         C         9.1.0         9.2.0         CH9           Dec 2009         SP-46	Dec 2008	SP-42	SP-080706	0066	-	scenarios	В	8.5.0	8.6.0	CH8
Jun 2009         SP-44         SP-090432         (068)         Correction of SIP request/response timestamps category         F         8.6.0         8.7.0         CH8           Sep 2009         SP-45         SP-090536         0073         -         Correction of number portability and carrier select information         A         9.0.0         9.1.0         CH8           Sep 2009         SP-45         SP-090538         0074         -         Add field in CDR contents for RTTI support in IMS offline charging         B         9.0.0         RTTI-CH           Sep 2009         SP-46         SP-090538         -         Add ACR triggers for the support of RTTI         B         9.0.0         RTTI-CH           Dec 2009         SP-46         SP-090720         0076         -         Support of RTTI in IMS online charging         B         9.1.0         9.2.0         IMSTSS-RTI-CH           Dec 2009         SP-46         SP-090721         0078         -         Correction on priority session treatment – alignment with TS 22.153         A         9.1.0         9.2.0         CH8           Dec 2009         SP-46         SP-090721         0079         -         Modification on SDP handling in IMS charging         C         9.1.0         9.2.0         CH9           Dec 2009         SP-46	Dec 2008	SP-42	SP-080706	0067	-	Addition of SDP offer and answer and clarification on media initiator	В	8.5.0	8.6.0	CH8
Sep 2009         SP-45         SP-090536         O/73         -         Correction of number portability and carrier select information         A         9.0.0         9.1.0         CH8           Sep 2009         SP-45         SP-090538         -         Add field in CDR contents for RTTI support in IMS offline charging         B         9.0.0         RTTI-CH           Sep 2009         SP-45         SP-090538         -         Add ACR triggers for the support of RTTI         B         9.0.0         RTTI-CH           Dec 2009         SP-46         SP-090722         0/76         -         Support of RTTI in IMS online charging         B         9.1.0         IMSTSS-RTI-CH           Dec 2009         SP-46         SP-090721         0/78         -         Correction on priority session treatment – alignment with TS 22.153         A         9.1.0         9.2.0         CH9           Dec 2009         SP-46         SP-090721         0/80         -         Account expiration information from OCS to IMS Application Servers         B         9.1.0         9.2.0         CH9           Dec 2009         SP-47         SP-100040         0/86         -         Correction on RFC Charging Data Record - Alignment with TS         4         9.2.0         CH7           Mar 2010         SP-47         SP-100040	Jun 2009	SP-44	SP-090432	0068	-	Correction of SIP request/response timestamps category	F	8.6.0	8.7.0	CH8
'         0074         -         Add field in CDR contents for RTTI support in IMS offline charging         B         9.0.0         RTTI-CH           Sep 209         SP-45         SP-090538         075         -         Add ACR triggers for the support of RTTI         B         9.0.0         RTTI-CH           Dec 2009         SP-46         SP-090722         0776         -         Add ACR triggers for the support of RTTI         B         9.1.0         RTTI-CH           Dec 2009         SP-46         SP-090721         0076         -         Support of RTTI in IMS online charging         B         9.1.0         9.2.0         IMSTSS-           Dec 2009         SP-46         SP-090721         0078         -         Correction on DP handling in IMS charging         C         9.1.0         9.2.0         CH9           Dec 2009         SP-46         SP-090721         0080         -         Account expiration information from OCS to IMS Application Servers         B         9.1.0         RTTI-CH           Dec 2009         SP-46         SP-090722         081         -         Account expiration information from OCS to IMS Application Servers         B         9.1.0         RTTI-CH           Mar 2010         SP-47         SP-100040         0086         -         Correction on RPFC C	Sep 2009	SP-45	SP-090536	0073	-	Correction of number portability and carrier select information	А	9.0.0	9.1.0	CH8
Sep 2009         SP-45         SP-090538 (075)         -         Add ACR triggers for the support of RTTI         B         9.0.0         RTTI-CH RTTI-CH           Dec 2009         SP-46         SP-090722         0076         -         Support of RTTI in IMS online charging         B         9.1.0         IMSTSS- RTTI-CH           Dec 2009         SP-46         SP-090721         0079         -         Correction on priority session treatment – alignment with TS 22.153         A         9.1.0         9.2.0         CH8           Dec 2009         SP-46         SP-090721         0079         -         Modification on SDP handling in IMS charging         C         9.1.0         9.2.0         CH9           Dec 2009         SP-46         SP-090721         0079         -         Account expiration information from OCS to IMS Application Servers         B         9.1.0         9.2.0         CH9           Dec 2009         SP-46         SP-090721         0081         -         Account expiration information from OCS to IMS Application Servers         B         9.1.0         9.2.0         IMSTSS- RTTI-CH           Mar 2010         SP-47         SP-100040         0086         -         Correction of Role of Node charging parameter description         A         9.2.0         9.3.0         CH8	Sep 2009	SP-45	SP-090538	0074	-	Add field in CDR contents for RTTI support in IMS offline charging	в	9.0.0	9.1.0	IMSTSS- RTTI-CH
OD76         Support of RTTI in IMS online charging         B         9.1.0         RTTI-CH           Dec 2009         SP-46         SP-090720         0078         Correction on priority session treatment – alignment with TS 22.153         A         9.1.0         9.2.0         CH8           Dec 2009         SP-46         SP-090721         0079         Modification on SDP handling in IMS charging         C         9.1.0         9.2.0         CH9           Dec 2009         SP-46         SP-090721         0080         Account expiration information from OCS to IMS Application Servers         B         9.1.0         9.2.0         CH9           Dec 2009         SP-46         SP-090722         0081         Account expiration information from OCS to IMS Application Servers         B         9.1.0         9.2.0         IMSTSS- RTTI-CH           Mar 2010         SP-47         SP-100039         0083         32.298         A         9.2.0         A         9.2.0         CH7           Mar 2010         SP-47         SP-100040         0086         Correction of Role of Node charging parameter description         A         9.2.0         9.3.0         CH8           Mar 2010         SP-47         SP-100040         0098         Correction on Session Id for AS acting as B2BUA         F         9.2.0	Sep 2009	SP-45	SP-090538	0075	-	Add ACR triggers for the support of RTTI	в	9.0.0	9.1.0	IMSTSS- RTTI-CH
Dec 2009         SP-46         SP-090720         0078         Correction on priority session treatment – alignment with TS 22.153         A         9.1.0         9.2.0         CH8           Dec 2009         SP-46         SP-090721         0079         -         Modification on SDP handling in IMS charging         C         9.1.0         9.2.0         CH9           Dec 2009         SP-46         SP-090721         0080         -         Account expiration information from OCS to IMS Application Servers         B         9.1.0         9.2.0         CH9           Dec 2009         SP-46         SP-090722         0081         -         Addition of ACR triggering SIP method and correction         C         9.1.0         9.2.0         IMSTSS-           Mar 2010         SP-47         SP-100039         0083         -         32.298         A         9.2.0         CH7           Mar 2010         SP-47         SP-100040         0086         -         Correction of Role of Node charging parameter description         A         9.2.0         9.3.0         CH8           Mar 2010         SP-47         SP-100040         0088         -         Correction of THIG functionality entity alignment with TS 24.229         A         9.2.0         9.3.0         CH8           Mar 2010 <td< td=""><td>Dec 2009</td><td>SP-46</td><td>SP-090722</td><td>0076</td><td>-</td><td>Support of RTTI in IMS online charging</td><td>в</td><td>9.1.0</td><td>9.2.0</td><td>IMSTSS- RTTI-CH</td></td<>	Dec 2009	SP-46	SP-090722	0076	-	Support of RTTI in IMS online charging	в	9.1.0	9.2.0	IMSTSS- RTTI-CH
Dec 2009         SP-46         SP-090721         0079         Modification on SDP handling in IMS charging         C         9.1.0         9.2.0         CH9           Dec 2009         SP-46         SP-090721         0080         -         Account expiration information from OCS to IMS Application Servers         B         9.1.0         9.2.0         CH9           Dec 2009         SP-46         SP-090722         0081         -         Addition of ACR triggering SIP method and correction         C         9.1.0         9.2.0         IMSTSS- RTTI-CH           Mar 2010         SP-47         SP-100039         0083         -         Correction on MRFC Charging Data Record - Alignment with TS         A         9.2.0         CH7           Mar 2010         SP-47         SP-100040         0086         -         Correction of Role of Node charging parameter description         A         9.2.0         GH7           Mar 2010         SP-47         SP-100040         0088         -         Correction of THIG functionality entity alignment with TS 24.229         A         9.2.0         9.3.0         CH8           Mar 2010         SP-47         SP-100041         0091         -         Correction on Session Id for AS acting as B2BUA         F         9.2.0         9.3.0         CH9           Mar 201	Dec 2009	SP-46	SP-090720		-		А		9.2.0	
Dec 2009         SP-46         SP-090721         0080         -         Account expiration information from OCS to IMS Application Servers         B         9.1.0         9.2.0         CH9           Dec 2009         SP-46         SP-090722         0081         -         Addition of ACR triggering SIP method and correction         C         9.1.0         9.2.0         IMSTSS- RTTI-CH           Mar 2010         SP-47         SP-100039         0083         -         32.298         A         9.2.0         CH7           Mar 2010         SP-47         SP-100040         0086         -         Correction of Role of Node charging parameter description         A         9.2.0         9.3.0         CH7           Mar 2010         SP-47         SP-100040         0086         -         Correction of THIG functionality entity alignment with TS 24.229         A         9.2.0         9.3.0         CH8           Mar 2010         SP-47         SP-100040         0090         -         Data integrity of charging information forwarded to charging domain         A         9.2.0         9.3.0         CH8           Mar 2010         SP-47         SP-100041         092         -         Correction on SESIOn Id for AS acting as B2BUA         F         9.2.0         9.3.0         CH9           <					-		С			
Dec 2009SP-46SP-090722Addition of ACR triggering SIP method and correctionC9.1.09.2.0IMSTSS-RTTI-CHMar 2010SP-47SP-1000390083Correction on MRFC Charging Data Record - Alignment with TSA9.2.0CH7Mar 2010SP-47SP-1000400086-Correction of Role of Node charging parameter descriptionA9.2.09.3.0CH7Mar 2010SP-47SP-1000400088-Correction of THIG functionality entity alignment with TS 24.229A9.2.09.3.0CH8Mar 2010SP-47SP-1000410090-Data integrity of charging information forwarded to charging domainA9.2.09.3.0CH8Mar 2010SP-47SP-1000410091-Correction on Session Id for AS acting as B2BUAF9.2.09.3.0CH9Mar 2010SP-47SP-1000410092-Correction on SDP handling in IMS ChargingF9.2.09.3.0CH9Mar 2010SP-47SP-1000440093-Add message flow for support of RTTI in SIP INFOB9.2.09.3.0RTTI-CHJun 2010SP-48SP-1002650095-Correction of trigger conditionsA9.3.0CH8Jun 2010SP-48SP-1002650097-IMS Centralised service with TS 24.292A9.3.0CH8Jun 2010SP-48SP-1002660098-Charging information for Emergency IMS SessionsF9.3.0 <t< td=""><td></td><td></td><td></td><td></td><td>-</td><td></td><td>В</td><td></td><td></td><td></td></t<>					-		В			
Mar 2010SP-47Correction on MRFC Charging Data Record - Alignment with TS 32.2989.3.0Mar 2010SP-47SP-1000400086-Correction of Role of Node charging parameter descriptionA9.2.0CH7Mar 2010SP-47SP-1000400088-Correction of Role of Node charging parameter descriptionA9.2.09.3.0CH8Mar 2010SP-47SP-1000400088-Correction of THIG functionality entity alignment with TS 24.229A9.2.09.3.0CH8Mar 2010SP-47SP-1000400090-Data integrity of charging information forwarded to charging domainA9.2.09.3.0CH8Mar 2010SP-47SP-1000410091-Correction on Session Id for AS acting as B2BUAF9.2.09.3.0CH9Mar 2010SP-47SP-1000410092-Correction on SDP handling in IMS ChargingF9.2.09.3.0CH9Mar 2010SP-47SP-1000440093-Add message flow for support of RTTI in SIP INFOB9.2.09.3.0IMSTSS-RTTI-CHJun 2010SP-48SP-1002650095-Correction of trigger conditionsA9.3.0CH8Jun 2010SP-48SP-1002660098-Charging information for Emergency IMS SessionsF9.3.09.4.0Oct 2010SP-49SP-1004970100-Correction on Accounting Request message triggering enablementF9.4.09.5.0CH9Oct	Dec 2009									
SP-100039         0083         -         32.298         A         9.2.0         CH7           Mar 2010         SP-47         SP-100040         0086         -         Correction of Role of Node charging parameter description         A         9.2.0         9.3.0         CH8           Mar 2010         SP-47         SP-100040         0088         -         Correction of THIG functionality entity alignment with TS 24.229         A         9.2.0         9.3.0         CH8           Mar 2010         SP-47         SP-100040         0090         -         Data integrity of charging information forwarded to charging domain         A         9.2.0         9.3.0         CH8           Mar 2010         SP-47         SP-100041         0091         -         Correction on Session Id for AS acting as B2BUA         F         9.2.0         9.3.0         CH9           Mar 2010         SP-47         SP-100041         0092         -         Correction on SDP handling in IMS Charging         F         9.2.0         9.3.0         CH9           Mar 2010         SP-47         SP-100044         0093         -         Add message flow for support of RTTI in SIP INFO         B         9.2.0         RTTI-CH           Jun 2010         SP-48         SP-100265         0097         - <td></td> <td></td> <td></td> <td>0081</td> <td>-</td> <td></td> <td>С</td> <td>9.1.0</td> <td></td> <td>RTTI-CH</td>				0081	-		С	9.1.0		RTTI-CH
Mar 2010SP-47SP-1000400088-Correction of THIG functionality entity alignment with TS 24.229A9.2.09.3.0CH8Mar 2010SP-47SP-1000400090-Data integrity of charging information forwarded to charging domainA9.2.09.3.0CH8Mar 2010SP-47SP-1000410091-Correction on Session Id for AS acting as B2BUAF9.2.09.3.0CH9Mar 2010SP-47SP-1000410092-Correction on SDP handling in IMS ChargingF9.2.09.3.0CH9Mar 2010SP-47SP-1000440093-Add message flow for support of RTTI in SIP INFOB9.2.09.3.0IMSTSS-Mar 2010SP-48SP-1002650095-Correction of trigger conditionsA9.3.09.4.0CH8Jun 2010SP-48SP-1002650097-IMS Centralised service with TS 24.292A9.3.0CH8Jun 2010SP-48SP-1002660098-Charging information for Emergency IMS SessionsF9.3.09.4.0Oct 2010SP-49SP-1004970100-Correction on Accounting Request message triggering enablementF9.4.09.5.0CH9Oct 2010SP-49SP-1004970102-Clarification on Associated-URI during RegistrationF9.4.09.5.0CH9Oct 2010SP-49SP-1004970102-Clarification on Associated-URI during RegistrationF9.4.0 <t< td=""><td>Mar 2010</td><td>SP-47</td><td>SP-100039</td><td>0083</td><td>-</td><td></td><td>А</td><td>9.2.0</td><td>9.3.0</td><td>CH7</td></t<>	Mar 2010	SP-47	SP-100039	0083	-		А	9.2.0	9.3.0	CH7
Mar 2010SP-47SP-1000400088-Correction of THIG functionality entity alignment with TS 24.229A9.2.09.3.0CH8Mar 2010SP-47SP-1000400090-Data integrity of charging information forwarded to charging domainA9.2.09.3.0CH8Mar 2010SP-47SP-1000410091-Correction on Session Id for AS acting as B2BUAF9.2.09.3.0CH9Mar 2010SP-47SP-1000410092-Correction on SDP handling in IMS ChargingF9.2.09.3.0CH9Mar 2010SP-47SP-1000440093-Add message flow for support of RTTI in SIP INFOB9.2.09.3.0IMSTSS-Mar 2010SP-48SP-1002650095-Correction of trigger conditionsA9.3.09.4.0CH8Jun 2010SP-48SP-1002650097-IMS Centralised service with TS 24.292A9.3.0CH8Jun 2010SP-48SP-1002660098-Charging information for Emergency IMS SessionsF9.3.09.4.0Oct 2010SP-49SP-1004970100-Correction on Accounting Request message triggering enablementF9.4.09.5.0CH9Oct 2010SP-49SP-1004970102-Clarification on Associated-URI during RegistrationF9.4.09.5.0CH9Oct 2010SP-49SP-1004970102-Clarification on Associated-URI during RegistrationF9.4.0 <t< td=""><td>Mar 2010</td><td>SP-47</td><td>SP-100040</td><td>0086</td><td>-</td><td>Correction of Role of Node charging parameter description</td><td>А</td><td>9.2.0</td><td>9.3.0</td><td>CH8</td></t<>	Mar 2010	SP-47	SP-100040	0086	-	Correction of Role of Node charging parameter description	А	9.2.0	9.3.0	CH8
Mar 2010SP-47SP-1000400090-Data integrity of charging information forwarded to charging domainA9.2.09.3.0CH8Mar 2010SP-47SP-1000410091-Correction on Session Id for AS acting as B2BUAF9.2.09.3.0CH9Mar 2010SP-47SP-1000410092-Correction on SDP handling in IMS ChargingF9.2.09.3.0CH9Mar 2010SP-47SP-1000440093-Add message flow for support of RTTI in SIP INFOB9.2.09.3.0IMSTSS-Jun 2010SP-48SP-1002650095-Correction of trigger conditionsA9.3.0CH8Jun 2010SP-48SP-1002650097-IMS Centralised service with TS 24.292A9.3.0CH8Jun 2010SP-48SP-1002660098-Charging information for Emergency IMS SessionsF9.3.0CH8Jun 2010SP-48SP-1002660098-Charging information for Emergency IMS SessionsF9.3.0CH9Oct 2010SP-49SP-1004970100-Correction on Accounting Request message triggering enablementF9.4.09.5.0CH9Oct 2010SP-49SP-1004970102-Clarification on Associated-URI during RegistrationF9.4.09.5.0CH9	Mar 2010	SP-47	SP-100040	0088	-		А			
Mar 2010SP-47SP-1000410091-Correction on Session Id for AS acting as B2BUAF9.2.09.3.0CH9Mar 2010SP-47SP-1000410092-Correction on SDP handling in IMS ChargingF9.2.09.3.0CH9Mar 2010SP-47SP-1000440093-Add message flow for support of RTTI in SIP INFOB9.2.09.3.0IMSTSS-Jun 2010SP-48SP-1002650095-Correction of trigger conditionsA9.3.09.4.0CH8Jun 2010SP-48SP-1002650097-Alignement for "Inter Operator Identification" description setting for IMS Centralised service with TS 24.292A9.3.09.4.0CH8Jun 2010SP-48SP-1002660098-Charging information for Emergency IMS SessionsF9.3.09.4.0CH8Jun 2010SP-49SP-1004970100-Correction on Accounting Request message triggering enablementF9.4.09.5.0CH9Oct 2010SP-49SP-1004970102-Clarification on Associated-URI during RegistrationF9.4.09.5.0CH9	Mar 2010	SP-47	SP-100040	0090	-		А	9.2.0		
Mar 2010SP-47SP-1000410092-Correction on SDP handling in IMS ChargingF9.2.09.3.0CH9Mar 2010SP-47SP-1000440093-Add message flow for support of RTTI in SIP INFOB9.2.09.3.0IMSTSS- RTTI-CHJun 2010SP-48SP-1002650095-Correction of trigger conditionsA9.3.09.4.0CH8Jun 2010SP-48SP-1002650097-Alignement for "Inter Operator Identification" description setting for IMS Centralised service with TS 24.292A9.3.09.4.0CH8Jun 2010SP-48SP-1002660098-Charging information for Emergency IMS SessionsF9.3.09.4.0CH8Jun 2010SP-49SP-1004970100-Correction on Accounting Request message triggering enablementF9.4.09.5.0CH9Oct 2010SP-49SP-1004970102-Clarification on Associated-URI during RegistrationF9.4.09.5.0CH9	Mar 2010	SP-47			-		F	9.2.0	9.3.0	CH9
Mar 2010SP-47SP-1000440093-Add message flow for support of RTTI in SIP INFOB9.2.09.3.0IMSTSS- RTTI-CHJun 2010SP-48SP-1002650095-Correction of trigger conditionsA9.3.09.4.0CH8Jun 2010SP-48SP-1002650097-Alignement for "Inter Operator Identification" description setting for IMS Centralised service with TS 24.292A9.3.09.4.0CH8Jun 2010SP-48SP-1002660098-Charging information for Emergency IMS SessionsF9.3.09.4.0CH9Oct 2010SP-49SP-1004970100-Correction on Accounting Request message triggering enablementF9.4.09.5.0CH9Oct 2010SP-49SP-1004970102-Clarification on Associated-URI during RegistrationF9.4.09.5.0CH9	Mar 2010	SP-47	SP-100041	0092	-		F			
Jun 2010SP-48SP-1002650095-Correction of trigger conditionsA9.3.09.4.0CH8Jun 2010SP-48SP-1002650097-Alignement for "Inter Operator Identification" description setting for IMS Centralised service with TS 24.292A9.3.09.4.0CH8Jun 2010SP-48SP-1002660098-Charging information for Emergency IMS SessionsF9.3.09.4.0CH9Oct 2010SP-49SP-1004970100-Correction on Accounting Request message triggering enablementF9.4.09.5.0CH9Oct 2010SP-49SP-1004970102-Clarification on Associated-URI during RegistrationF9.4.09.5.0CH9	Mar 2010	SP-47	SP-100044	0093	-	Add message flow for support of RTTI in SIP INFO	в	9.2.0	9.3.0	IMSTSS- RTTI-CH
Jun 2010SP-48SP-100265Alignement for "Inter Operator Identification" description setting for IMS Centralised service with TS 24.292A9.4.09.4.0Jun 2010SP-48SP-1002660098-Charging information for Emergency IMS SessionsF9.3.0CH8Oct 2010SP-49SP-1004970100-Correction on Accounting Request message triggering enablementF9.4.09.5.0CH9Oct 2010SP-49SP-1004970102-Clarification on Associated-URI during RegistrationF9.4.09.5.0CH9	Jun 2010	SP-48	SP-100265	0095	-		А	9.3.0	9.4.0	CH8
Jun 2010SP-48SP-1002660098-Charging information for Emergency IMS SessionsF9.3.09.4.0CH9Oct 2010SP-49SP-1004970100-Correction on Accounting Request message triggering enablementF9.4.09.5.0CH9Oct 2010SP-49SP-1004970102-Clarification on Associated-URI during RegistrationF9.4.09.5.0CH9	Jun 2010	SP-48			-	Alignement for "Inter Operator Identification" description setting for	А			
Oct 2010         SP-49         SP-100497         0100         -         Correction on Accounting Request message triggering enablement         F         9.4.0         9.5.0         CH9           Oct 2010         SP-49         SP-100497         0102         -         Clarification on Associated-URI during Registration         F         9.4.0         9.5.0         CH9	Jun 2010	SP-48			-				9.4.0	
Oct 2010 SP-49 SP-100497 0102 - Clarification on Associated-URI during Registration F 9.4.0 9.5.0 CH9					1-					
					-					
					1-					

# History

Document history						
V9.2.0	January 2010	Publication				
V9.3.0	April 2010	Publication				
V9.4.0	July 2010	Publication				
V9.5.0	October 2010	Publication				