## ETSI TS 132 274 V16.1.0 (2020-11)



Digital cellular telecommunications system (Phase 2+) (GSM); Universal Mobile Telecommunications System (UMTS); LTE;

Telecommunication management;
Charging management;
Short Message Service (SMS) charging
(3GPP TS 32.274 version 16.1.0 Release 16)



# Reference RTS/TSGS-0532274vg10 Keywords GSM,LTE,UMTS

#### **ETSI**

650 Route des Lucioles F-06921 Sophia Antipolis Cedex - FRANCE

Tel.: +33 4 92 94 42 00 Fax: +33 4 93 65 47 16

Siret N° 348 623 562 00017 - NAF 742 C Association à but non lucratif enregistrée à la Sous-Préfecture de Grasse (06) N° 7803/88

#### Important notice

The present document can be downloaded from: <u>http://www.etsi.org/standards-search</u>

The present document may be made available in electronic versions and/or in print. The content of any electronic and/or print versions of the present document shall not be modified without the prior written authorization of ETSI. In case of any existing or perceived difference in contents between such versions and/or in print, the prevailing version of an ETSI deliverable is the one made publicly available in PDF format at <a href="https://www.etsi.org/deliver">www.etsi.org/deliver</a>.

Users of the present document should be aware that the document may be subject to revision or change of status.

Information on the current status of this and other ETSI documents is available at <a href="https://portal.etsi.org/TB/ETSIDeliverableStatus.aspx">https://portal.etsi.org/TB/ETSIDeliverableStatus.aspx</a>

If you find errors in the present document, please send your comment to one of the following services: https://portal.etsi.org/People/CommitteeSupportStaff.aspx

#### **Copyright Notification**

No part may be reproduced or utilized in any form or by any means, electronic or mechanical, including photocopying and microfilm except as authorized by written permission of ETSI.

The content of the PDF version shall not be modified without the written authorization of ETSI.

The copyright and the foregoing restriction extend to reproduction in all media.

© ETSI 2020. All rights reserved.

**DECT™**, **PLUGTESTS™**, **UMTS™** and the ETSI logo are trademarks of ETSI registered for the benefit of its Members. **3GPP™** and **LTE™** are trademarks of ETSI registered for the benefit of its Members and of the 3GPP Organizational Partners.

oneM2M<sup>™</sup> logo is a trademark of ETSI registered for the benefit of its Members and of the oneM2M Partners.

GSM® and the GSM logo are trademarks registered and owned by the GSM Association.

## Intellectual Property Rights

#### **Essential patents**

IPRs essential or potentially essential to normative deliverables may have been declared to ETSI. The information pertaining to these essential IPRs, if any, is publicly available for **ETSI members and non-members**, and can be found in ETSI SR 000 314: "Intellectual Property Rights (IPRs); Essential, or potentially Essential, IPRs notified to ETSI in respect of ETSI standards", which is available from the ETSI Secretariat. Latest updates are available on the ETSI Web server (https://ipr.etsi.org/).

Pursuant to the ETSI IPR Policy, no investigation, including IPR searches, has been carried out by ETSI. No guarantee can be given as to the existence of other IPRs not referenced in ETSI SR 000 314 (or the updates on the ETSI Web server) which are, or may be, or may become, essential to the present document.

#### **Trademarks**

The present document may include trademarks and/or tradenames which are asserted and/or registered by their owners. ETSI claims no ownership of these except for any which are indicated as being the property of ETSI, and conveys no right to use or reproduce any trademark and/or tradename. Mention of those trademarks in the present document does not constitute an endorsement by ETSI of products, services or organizations associated with those trademarks.

## **Legal Notice**

This Technical Specification (TS) has been produced by ETSI 3rd Generation Partnership Project (3GPP).

The present document may refer to technical specifications or reports using their 3GPP identities. These shall be interpreted as being references to the corresponding ETSI deliverables.

The cross reference between 3GPP and ETSI identities can be found under http://webapp.etsi.org/key/queryform.asp.

## Modal verbs terminology

In the present document "shall", "shall not", "should", "should not", "may", "need not", "will", "will not", "can" and "cannot" are to be interpreted as described in clause 3.2 of the <u>ETSI Drafting Rules</u> (Verbal forms for the expression of provisions).

"must" and "must not" are NOT allowed in ETSI deliverables except when used in direct citation.

## Contents

intellectual Prope	erty Rights	2
Legal Notice		2
Modal verbs term	ninology	2
Foreword		6
1 Scope		7
2 References	· · · · · · · · · · · · · · · · · · ·	8
	s and abbreviations	9
	ons	
	5	
•	ations	
	re considerations	
	rel SMS architecture	
	line charging architecture	
	line charging architecture	
4.4 SMS coi	nverged charging architecture	11
5 SMS charg	ring principles and scenarios	12
	arging principles	
	eral principles	
	nentation and concatenation	
0	gers for generation of charging information	
	via T4	
	line charging scenarios.	
	c principles	
	essage flows	
	ntroduction	
	MS Submission	
	MS Delivery	
	Delivery Report	
	Device Triggering using T4	
5.2.2.4.1	SMS submission to SMS-SC for Device Triggering	
5.2.2.4.2	SMS Delivery from SMS-SC for Device Triggering	
5.2.2.4.3	SMS Device Triggering Delivery Report	
5.2.2.4.4	SMS submission to SMS-SC for Device Triggering - Replace procedure	
5.2.2.4.5	SMS submission to SMS-SC for Device Triggering - Recall procedure	
5.2.2.5 C	Offline charging error cases - Diameter procedures	
	MSISDN-less SMS MO via T4	
5.2.2.6.1	Introduction	22
5.2.2.6.2	MSISDN-less SMS MO via T4 - successful case	22
5.2.2.6.3	MSISDN-less SMS MO via T4 - error cases	23
5.2.2.6.3.1	MSISDN-less SMS MO via T4 - failure at submission to SMS-SC	23
5.2.2.6.3.2	MSISDN-less SMS MO via T4 - failure at the MTC-IWF	24
5.2.3 CDR	generation	26
5.2.3.0 T	riggers for SMS CDR generation	26
5.2.3.1 T	riggers for SMS CDR charging information collection	26
	riggers for SMS CDR charging information addition	
5.2.3.3 T	riggers for SMS CDR closure	26
5.2.4 Ga re	ecord transfer flows	26
$5.2.5$ $B_{sm}$ (	CDR file transfer	26
5.3 SMS on	line charging scenarios	27
5.3.1 Basic	principles	27
$R_0 \text{ m}$	essage flows	28
	imple submission	28
5.3.2.2 E	nhanced submission	29

5.3.2.3	Delivery report	
5.3.2.4	Origination retry	30
5.3.2.5	Termination charge	
5.3.2.6	Termination charge retry	
5.3.2.7	Unsuccessful transaction	
5.3.2.8	IMS/SMS Interworking Messages Charging	
5.3.2.9	Simple Submission with SM service request	41
5.3.2.10	Void	
5.3.2.11	Device Triggering using T4	42
5.3.2.11.1	SMS submission to SMS-SC for Device Triggering	42
5.3.2.11.2	,	
5.3.2.11.3	,	
5.3.2.11.4	SMS submission to SMS-SC for Device Triggering - Replace procedure	47
5.3.2.11.5	SMS submission to SMS-SC for Device Triggering - Recall procedure	47
5.3.2.12	MSISDN-less SMS MO via T4	48
5.3.2.12.1	Introduction	
5.3.2.12.2		
5.3.2.12.3		
5.3.2.12.3		
5.3.2.12.3		
5.3.3	Credit-Control related	
5.3.3.1	Triggers for stopping for an SMS Credit-Control session	
5.3.3.2	Triggers for providing interim information for a SMS Credit-Control session	52
5.4	SMS converged online and offline charging scenarios	52
5.4.1	Basic principles	52
5.4.1.1	General	
5.4.1.2	Applicable Triggers in the SMSF	52
5.4.1.2.1	General	52
5.4.1.3	CHF selection	
5.4.2	Message flows	
5.4.2.1	Introduction	
5.4.2.2	SMS Submission - IEC	
5.4.2.3	SMS Delivery - IEC	
5.4.2.4	SMS Submission - ECUR	
5.4.2.5	SMS Submission - PEC	
5.4.2.6	SMS Delivery - PEC	
5.4.3	CDR generation	
5.4.3.1	Introduction	
5.4.3.2	Triggers for CHF CDR	60
5.4.3.2.1	General	
5.4.3.2.2	Triggers for CHF CDR generation	
5.4.3.2.3	Triggers for CHF CDR opening	
5.4.3.2.4	Triggers for CHF CDR closure	60
5.4.4	Ga record transfer flows	60
5.4.5	B <sub>sm</sub> CDR file transfer	60
6 De	finition of charging information	61
6.1	Data description for SMS offline charging.	
6.1.1	R <sub>f</sub> message contents	
6.1.1.1	Summary of offline charging message formats	
6.1.1.2	Structure for the offline charging message formats	
6.1.1.2.1	Charging Data Request message	
6.1.1.2.1	Charging Data Request message  Charging Data Response message	
6.1.2.2		
6.1.3	Ga message contents	
6.1.3.1	CDR description on the $B_{sm}$ interface	
6.1.3.1	**	
6.1.3.3	CDR triggers	
6.1.3.4	SC-SMO CDR content	
6.1.3.4	SC-SMT CDR content	
6.1.3.5	SC-DVT-T4 CDR content	
6.1.3.7	SC-SMO-T4 CDR content	
0.1.3./	131VI-31VIO CDR COIRCIIL	

6.1.3.8	ISM-SMT CDR content	
6.2	Data description for SMS online charging	
6.2.1	R <sub>o</sub> message contents	
6.2.1.0	Introduction	
6.2.1.1	Summary of message formats	
6.2.1.2	Structure for the Credit-Control message formats	
6.2.1.2.1		
6.2.1.2.2		
6.2a	Data description for SMS converged charging	
6.2a.1	Message contents	
6.2a.1.1	General	
6.2a.1.2	2	
6.2a.1.2.1	3 6 6 mm 1 mm 2 mm 2 mm 2 mm 2 mm 2 mm 2	
6.2a.1.2.2		
6.2a.2	Ga message contents	
6.2a.3	CDR description on the B <sub>sm</sub> interface	
6.2a.3.1	General	
6.2a.3.2	6 6	
6.3	SMS charging specific parameters	
6.3.1	Definition of the SMS charging information	
6.3.1.1	SMS charging information assignment for Service Information	
6.3.1.2		
6.3.1A		
6.3.2	Formal parameter description	
6.3.2.1	SMS charging information for CDRs	
6.3.2.2	SMS charging information for charging events	
6.3.3	Detailed message format for online charging	
6.4	Bindings for SMS charging	
6.5	Definition of the SMS converged charging information	
6.5.1	General	
6.5.2	Definition of SMS charging information	
6.5.3	Detailed message format for converged charging	
6.5.4	Formal SMS converged charging parameter description	
6.5.4.1		
6.5.4.2	~~ 6	
6.6	Bindings for SMS converged charging	
Annex A	A (informative): Bibliography	94
Annex I	B (informative): Change history	95
Listory		07

## Foreword

This Technical Specification has been produced by the 3<sup>rd</sup> Generation Partnership Project (3GPP).

The contents of the present document are subject to continuing work within the TSG and may change following formal TSG approval. Should the TSG modify the contents of the present document, it will be re-released by the TSG with an identifying change of release date and an increase in version number as follows:

Version x.y.z

#### where:

- x the first digit:
  - 1 presented to TSG for information;
  - 2 presented to TSG for approval;
  - 3 or greater indicates TSG approved document under change control.
- y the second digit is incremented for all changes of substance, i.e. technical enhancements, corrections, updates, etc.
- z the third digit is incremented when editorial only changes have been incorporated in the document.

## 1 Scope

The present document is part of a series of Technical Specifications (TSs) that specify charging functionality and charging management in 3GPP networks. The 3GPP core network charging architecture and principles are specified in TS 32.240 [2], which provides an umbrella for other charging management TSs that specify:

- the content of the CDRs per domain / subsystem / service (offline charging);
- the content of real-time charging messages per domain / subsystem / service (online charging);
- the functionality of online and offline charging for those domains / subsystems / services;
- the interfaces that are used in the charging framework to transfer the charging information (i.e. CDRs or charging events).

The complete document structure for these TSs is defined in TS 32.240 [2].

The present document specifies the Offline and Online Charging description for the Short Message Service (SMS), based on the functional description in TS 23.040 [7], TS 23.204 [8] for SMS over IP, and TS 23.682 [17] for SMS procedures using T4. The present document does not replace existing offline SMS charging functionality defined for Circuit Switched in TS 32.250 [9] and for Packet Switched in TS 32.251 [10], and therefore is in addition to those specifications. This charging description includes the offline and online charging architecture and scenarios specific to SMS, as well as the mapping of the common 3GPP charging architecture specified in TS 32.240 [2] onto SMS. It further specifies the structure and content of the CDRs for offline charging, and the charging events for online charging. The present document is related to other 3GPP charging TSs as follows:

- The common 3GPP charging architecture is specified in TS 32.240 [2];
- The parameters, abstract syntax and encoding rules for the CDRs are specified in TS 32.298 [3];
- A transaction based mechanism for the transfer of CDRs within the network is specified in TS 32.295 [6];
- The file based mechanism used to transfer the CDRs from the network to the operator's billing domain (e.g. the billing system or a mediation device) is specified in TS 32.297 [5];
- The 3GPP Diameter application that is used for SMS offline and online charging is specified in TS 32.299 [4].
- The services, operations and procedures of charging, using Service Based Interface are specified in TS 32.290 [19].
- The charging service of 5G system is specified in TS 32.291 [20].

Furthermore, requirements that govern the charging work are specified in TS 22.115 [102].

## 2 References

[16] [17]

[18]

[19]

The following documents contain provisions which, through reference in this text, constitute provisions of the present document.

- References are either specific (identified by date of publication, edition number, version number, etc.) or non-specific.
- For a specific reference, subsequent revisions do not apply.

networks and applications".

and applications".

- For a non-specific reference, the latest version applies. In the case of a reference to a 3GPP document (including a GSM document), a non-specific reference implicitly refers to the latest version of that document *in the same Release as the present document*.
- 3GPP TR 21.905: "Vocabulary for 3GPP Specifications". [1] [2] 3GPP TS 32.240: "Telecommunication management; Charging management; Charging architecture and principles". 3GPP TS 32.298: "Telecommunication management; Charging management; Charging Data [3] Record (CDR) parameter description". 3GPP TS 32.299: "Telecommunication management; Charging management; Diameter charging [4] application". [5] 3GPP TS 32.297: "Telecommunication management; Charging management; Charging Data Record (CDR) file format and transfer". 3GPP TS 32.295: "Telecommunication management; Charging management; Charging Data [6] Record (CDR) transfer". [7] 3GPP TS 23.040: "Technical realization of Short Message Service (SMS)". 3GPP TS 23.204: "Support of Short Message Service (SMS) over generic 3GPP Internet Protocol [8] (IP) access; Stage 2". [9] 3GPP TS 32.250: "Telecommunication management; Charging management; Circuit Switched (CS) domain charging". [10] 3GPP TS 32.251: "Telecommunication management; Charging management; Packet Switched (PS) domain charging". [11] 3GPP TS 32.296: "Telecommunication management; Charging management; Online Charging System (OCS) applications and interfaces". IETF RFC 4006: "Diameter Credit-Control Application". [12] [13] 3GPP TS 32.270: "Telecommunication management; Charging management; Multimedia Messaging Service (MMS) charging". 3GPP TS 23.038: "Alphabets and language-specific information". [14] [15] 3GPP TS 32.260: "Telecommunication management; Charging management; IP Multimedia Services (IMS) charging".

3GPP TS 22.142: "Value Added Services (VAS) for Short Message Service (SMS) requirements".

3GPP TS 23.682: "Architecture enhancements to facilitate communications with packet data

3GPP TS 29.337: "Diameter-based T4 interface for communications with packet data networks

3GPP TS 32.290: "Telecommunication management; Charging management; 5G system; Services,

operations and procedures of charging using Service Based Interface (SBI)".

[20]	3GPP TS 32.291: "Telecommunication management; Charging management 5G system; Charging service, stage 3".
[21]-[99]	Void.
[100]-[199]	Void.
[200]	3GPP TS 29.338: "Diameter based protocols to support Short Message Service (SMS) capable Mobile Management Entities (MMEs)".
[201]	3GPP TS 23.501:"System Architecture for the 5G System".
[202]	3GPP TS 23.502:"Procedures for the 5G System".
[203]	3GPP TS 29.061: "Interworking between the Public Land Mobile Network (PLMN) supporting packet based services and Packet Data Networks (PDN)".

## 3 Definitions and abbreviations

## 3.1 Definitions

For the purposes of the present document, the terms and definitions given in TR 21.905 [1], TS 32.240 [2] and the following apply. A term defined in the present document takes precedence over the definition of the same term, if any, in TR 21.905 [1] or TS 32.240 [2].

**SMS node**: An SMS node, in the present document, refers to either an SMS router, IP-SM-GW, SMS-SC, SMSF or a combination of these nodes.

## 3.2 Symbols

For the purposes of the present document, the following symbols apply:

Bsm Reference point for the CDR file transfer from SMS CGF to the BD, Ga Reference point for CDR transfer between a CDF and the CGF.

Rf Offline charging reference point between a 3G network element and the CDF.

Ro Online charging reference point between a 3G network element and the OCS.T4 Reference point

used between MTC-IWF and the SMS-SC in the HPLMN.

## 3.3 Abbreviations

For the purposes of the present document, the abbreviations given in TR 21.905 [1], TS 32.240 [2] and the following apply:

5GS 5G System

NCGI NR Cell Global Identity

## 4 Architecture considerations

## 4.1 High level SMS architecture

The high level SMS architecture is as defined in TS 23.040 [7]. Only the SMS Router, SMS-SC, IP-SM-GW and the SMSF are within the scope of the present document. The details for the other nodes in the SMS architecture are defined in TS 32.250 [9] and TS 32.251 [10].

## 4.2 SMS offline charging architecture

The architecture for SMS offline charging is described in figure 4.2.1

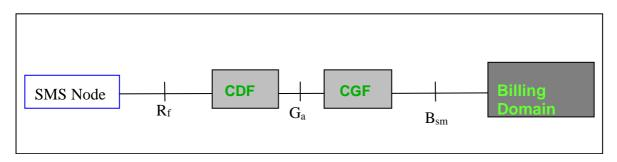


Figure 4.2.1: SMS offline charging architecture

The SMS Nodes for which this architecture applies are the SMS-SC and IP-SM-GW.

Details on the interfaces and functions can be found in TS 32.240 [2] for the general architecture components. The Rf interface is described in clause 6.1.1, Ga in clause 6.1.2, and Bsm in clause 6.1.3 of this document.

## 4.3 SMS online charging architecture

For online charging, the relevant SMS nodes utilise the Ro interface and application towards the OCS as specified in TS 32.299 [4]. The Ro reference point covers all online charging functionality required for SMS.

The SMS online charging architecture is depicted in figure 4.3.1

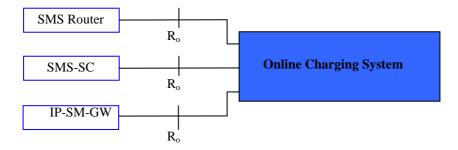


Figure 4.3.1: SMS online charging architecture

Details on the interfaces and functions can be found in TS 32.240 [2] for the general architecture components, TS 32.296 [11] for the OCS, and TS 32.299 [4] for the Ro application.

## 4.4 SMS converged charging architecture

The architectural options for SMS converged charging are depicted in figure 4.4.1

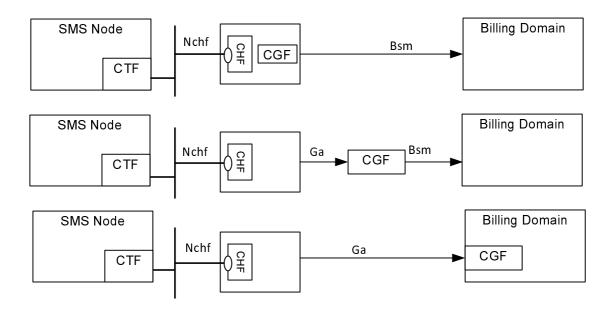


Figure 4.4.1: SMS converged charging architecture

The SMS Node for which this architecture applies is the SMSF.

The general architecture components can be found in TS 32.240 [2].

Ga is described in clause 5.2.4 and Bsm in clause 5.2.5 of this document, and Nchf is described in TS 32.290 [19].

## 5 SMS charging principles and scenarios

## 5.1 SMS charging principles

## 5.1.1 General principles

The Short Message Service (SMS) comprises 5 main operational scenarios:

- **Person to Person:** The message is sent by a UE as originator and received by a UE as destination.
- **Person to Application:** The message is sent by a UE as originator and received by a third party application as destination.
- **Application to Person:** The message is sent by a third party application as originator and received by a UE as destination.
- **Application to Application:** The message is sent by a third party application as originator and received by another third party application as destination.
- **Device Triggering**: the message is sent on behalf of an application as originator and received by a device as destination.
- **MSISDN-less UE to Application via T4**: the message is sent by a MSISDN-less UE as originator and received by a third party application as destination (e.g. SCS/AS) in MSISDN-less MO-SMS via T4 scenario.

In addition SMS nodes may apply services such as Value Added Services (VAS) specified in TS 22.142 [16], services defined in industry standard protocols for SM submission from applications in a fixed network (protocols such as SMPP, UCP/EMI, OIS, CIMD, etc.) or vendor specific services as endorsed by TS 23.040 [7]. As such, the SMS node collects charging information such as:

- the destination and source addresses applied for an SM;
- an indication of origination or termination handling;
- identification of the node(s) and connection(s) involved in the SM transaction;
- SM validity period;
- in scenarios involving an application / VASP, the charging information describes the identification of the application / VASP;
- requested SM service type.

## 5.1.2 Segmentation and concatenation

Information about concatenated messages should be sent to the charging systems in order to apply the appropriate charging models. The charging system may be required to be stateful to process information about segmented messages.

## 5.1.3 Triggers for generation of charging information

The following service level events shall, based on operator configuration, trigger the generation of charging information:

- Simple submission, except for device triggering based on reception at the SMS node.
- Enhanced submission based on completion of the transaction handling at the SMS node.
- Origination retry based on the enhanced submission where the initial handling fails and a redelivery attempt is initiated.
- Delivery, except for device triggering based on delivery from the SMS node.

- Delivery report reports based on the delivery to Person.
- Termination Application to Person scenario only.
- Termination retry Application to Person scenario only reattempt delivery of an SM to a terminating entity;
- SM Service request.
- SMS via T4 related events specified in clause 5.1.4.

Depending on the charging model applied, a "refund" may be necessary for unsuccessful delivery in online charging.

See clause 5.2 and 5.3 for detailed procedures associated with the triggers above for offline charging and online charging respectively.

#### 5.1.4 SMS via T4

For the following TS 23.682 [17] procedures using T4 interface and relying on SMS capability, online and offline charging functionalities are based on SMS-SC reporting chargeable events associated with the corresponding functionalities:

- Device Triggering Function;
- MSISDN-less MO-SMS via T4.

For Device Triggering functionality, following chargeable events are considered:

- Device Trigger submitted to the SMS-SC from MTC-IWF, for request, replace and recall;
- SMS Delivery from the SMS-SC for Device Triggering towards the UE based on delivery from the SMS node;
- SMS Delivery from the SMS-SC for Device Triggering towards the UE based on completion of the transaction handling at the SMS node;

The protocol description for Device Triggering functionality is detailed in TS 29.337 [18].

For MSISDN-less MO-SMS via T4 functionality, allowing MSISDN-less UE to send small data to an SCS/AS (i.e. destination SME) using SMS-MO, the completion of the transaction at the SMS-SC is considered, since SMS-SC store and forward capability for MO-SMS is not used. Instead, the SMS-MO received by the SMS-SC through MO submission TS 23.040 [12]) procedures, is directly forwarded to the MTC-IWF through appropriate protocol for further transfer to the recipient SCS/AS. Also, the SMS-MO delivery answer status from MTC-IWF received by the SMS-SC is directly conveyed back to the UE.

For MSISDN-less MO-SMS via T4 functionality, the chargeable event considered is:

- MO-SMS via T4 submission - based on Delivery response from the MTC-IWF.

The protocol description for MSISDN-less MO-SMS via T4 functionality is detailed in TS 29.338 [200].

## 5.2 SMS offline charging scenarios

## 5.2.1 Basic principles

SMS offline charging functionality is based on SMS Nodes reporting chargeable events associated with SM transactions.

The SMS offline charging applies to the SMS-SC and IP-SM-GW.

SMS offline charging uses the Diameter Offline Charging as specified in TS 32.299 [4]. Event based charging applies, with reporting achieved by sending *Charging Data Request* [Event] to the CDF.

SMS transactions are collected independently by the SMS Node , or on completion handling at SMS Node (enhanced submission) .

## 5.2.2 Rf message flows

#### 5.2.2.0 Introduction

The different scenarios below focus on the different message exchanges from/to the SMS Node and the corresponding message flows between the SMS Node and the CDF.

The sequence of messages exchanged between the SMS Node and the other nodes are described with generic names (i.e SMS submit, SMS deliver), to reflect SMS reception or sending by/from the SMS Node, independently from the protocol conveying the SMS.

Each message flow is applicable to different Network scenario, which are referred-to by relevant TSs.

The SMS Nodes for which these message flows apply are the SMS-SC and IP-SM-GW.

#### 5.2.2.1 SMS Submission

Figure 5.2.2.1.1 describes the scenario where UE or a third party application originates SMS-MO destined to a recipient UE:

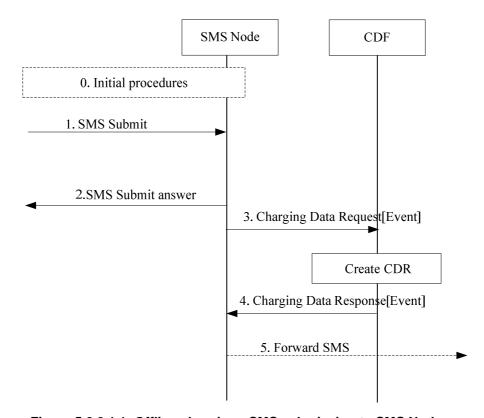


Figure 5.2.2.1.1: Offline charging - SMS submission to SMS Node

- 0) Initial procedures: see applicable Network scenario.
- 1) The SMS Node receives a "SMS Submit" incoming message originated by a UE or a third party application.
- 2) The SMS Node returns "SMS Submit Answer" with appropriate result associated to the reception of the SM: successfully received by SMS-SC or failed due to error at SMS Node.
- 3) The SMS Node triggers a *Charging Data Charging Data Request* with *Operation Type* indicating EVENT\_RECORD to record successful or unsuccessful reception of the SM, with originator identified as UE or as a third party application, depending on the scenario.

NOTE: In the scenario where a third party application is originator, sending application identification to the CDF allows to apply accurate charging model of Termination scenario, i.e. recipient UE to be charged for the delivered SM, instead of originator or both parties.

- 4) The CDF creates a SMO CDR and acknowledges the reception of the data.
- 5) Forward SMS per applicable Network scenario.

The table 5.2.2.1.1 describes the correspondence between the message in this scenario, and the message in the different Network scenario for which it is applicable.

Table 5.2.2.1.1: Messages mapping

Message	Message in Network scenario	Reference
1. SMS submit	10a. Message Transfer	TS 23.040[7]
	-	Figure 18a): Successful short
		message transfer attempt
	3. Message	TS 23.204[8]
		Figure 6.3: Successful encapsulated
		Short Message origination procedure
	3. Delivery report	TS 23.204[8]
		Figure 6.5: Delivery report procedure
2. SMS submit answer	10b. Delivery report	TS 23.040[7]
		Figure 18a): Successful short
		message transfer attempt
	4. Accepted	TS 23.204[8]
		Figure 6.3: Successful encapsulated
		Short Message origination procedure
	4. Accepted	TS 23.204[8]
		Figure 6.5: Delivery report procedure
5. Forward SMS	Not applicable	TS 23.040[7]
		Figure 18a): Successful short
		message transfer attempt
	6. Forward short message	TS 23.204[8]
		Figure 6.3: Successful encapsulated
		Short Message origination procedure
	6. Delivery report	TS 23.204[8]
		Figure 6.5: Delivery report procedure

## 5.2.2.2 SMS Delivery

Figure 5.2.2.2.1 describes the scenario where SMS Node originates SM transfer towards the receiving party.

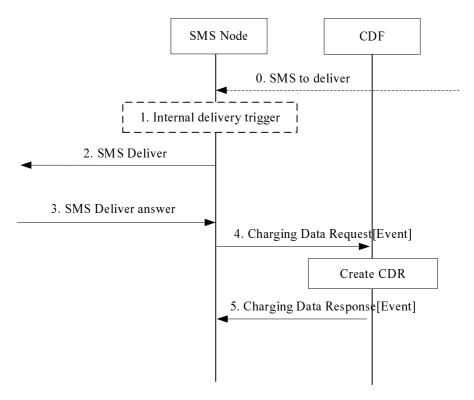


Figure 5.2.2.2.1: Offline charging SMS Transfer from SMS Node

- 0) "SMS to deliver" optionally received by SMS Node in order to deliver a MT SMS towards the UE: see applicable Network scenario.
- 1) The SMS Node decides to forward "SMS Deliver" message towards the receiving party, as a first attempt (based on step 0) or due to internal trigger for a retry delivery of a previously failed and stored SM.
- 2) The SMS Node forwards the "SMS Deliver" message towards the receiving party.
- 3) The SMS Node receives "SMS Deliver Answer" message as the delivery success or failure of the SM transfer attempt.
- 4) The SMS Node triggers a Charging Data Request[Event] to record successful or unsuccessful result of SM delivery.
- 5) The CDF creates a SMT CDR and acknowledges the reception of the data.

The table 5.2.2.2.1 describes the correspondence between the message in this scenario, and the message in the different Network scenario for which it is applicable.

Table 5.2.2.2.1: Messages mapping

Message	Message in Network scenario	Reference
1. SMS to deliver	Not applicable	TS 23.040[7]
		Figure 15a): Successful short
		message transfer attempt via the MSC
		or the SGSN
	Forward short message	TS 23.204 [8]
		Figure 6.4: Successful encapsulated
		Short Message termination procedure
	9. Submit report	TS 23.204[8]
	·	Figure 6.3: Successful encapsulated
		Short Message origination procedure
3. SMS deliver	1a. Message transfer	TS 23.040[7]
		Figure 15a): Successful short
		message transfer attempt via the MSC
		or the SGSN
	6. Message	TS 23.204[8]
		Figure 6.4: Successful encapsulated
		Short Message termination procedure
	10. Submit report	TS 23.204[8]
		Figure 6.3: Successful encapsulated
		Short Message origination procedure
4. SMS deliver answer	Not shown	TS 23.040[7]
		Figure 15a): Successful short
		message transfer attempt via the MSC
		or the SGSN
	9. OK	TS 23.204 [8]
		Figure 6.4: Successful encapsulated
		Short Message termination procedure
	13. OK	TS 23.204[8]
		Figure 6.3: Successful encapsulated
		Short Message origination procedure

## 5.2.2.3 Delivery Report

Delivery Report or Status Report (SC informing the originating UE of the delivery outcome of a previously submitted short message) issued by the SMS Node uses the same procedures as the "SMS Delivery from the SMS Node" described within clause 5.2.2.2, as it is contained within a new SM.

## 5.2.2.4 Device Triggering using T4

#### 5.2.2.4.1 SMS submission to SMS-SC for Device Triggering

Figure 5.2.2.4.1.1 describes the scenario where the MTC-IWF submits a request to SMS-SC for SM transfer towards the UE for Device Triggering purpose.

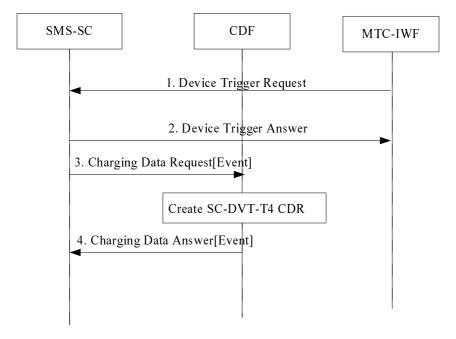


Figure 5.2.2.4.1.1: Offline charging - SMS submission to SMS-SC for Device Triggering

- 1) The SMS-SC receives an incoming "Device Trigger Request" from an MTC-IWF over T<sub>4</sub>, destined to a UE recipient.
- 2) The SMS-SC returns "Device Trigger Answer" with appropriate result associated to the reception of the trigger request: successfully received by SMS-SC or failed due to error at SMS-SC.
- 3) The SMS-SC triggers a *Charging Data Request* with *Operation Type* indicating EVENT\_RECORD to record successful or unsuccessful reception of the SM from the MTC-IWF, with originator identified as SCS Identity.
- 4) The CDF creates a SC- DVT-T4 CDR and acknowledges the reception of the data.

#### 5.2.2.4.2 SMS Delivery from SMS-SC for Device Triggering

Figure 5.2.2.4.2.1 describes the scenario where SMS-SC originates the SMS Device Triggering transfer towards the UE.

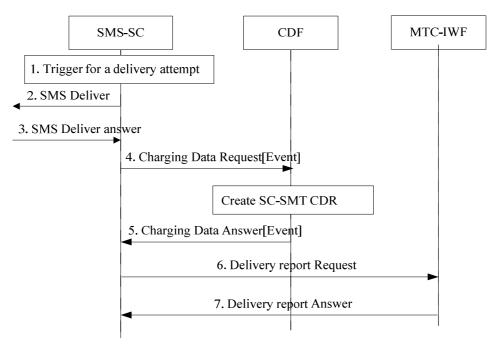


Figure 5.2.2.4.2.1: Offline charging - SMS delivery for Device Triggering

- 1) The SMS-SC decides to forward "SMS Deliver" message towards the receiving party, as a first attempt upon device trigger request received from MTC-IWF, or due to internal trigger for a retry delivery of a previously failed and stored SM for Device Triggering, or internal trigger for a first attempt of a previously stored SM.
- 2) The SMS-SC forwards the "SMS Deliver" message towards the receiving party.
- 3) The SMS-SC receives "SMS Deliver Answer" message as the delivery success or failure of the SM transfer attempt.
- 4) The SMS-SC triggers a Charging Data Request[Event] to record successful or unsuccessful result of SM delivery, including a value for "Device Triggering indication".
- 5) The CDF creates a SC-SMT CDR and acknowledges the reception of the data.
- 6) The SMS-SC sends "Delivery Report Request" to MTC-IWF with appropriate result associated to the successful delivery of the device trigger to the UE.
- 7) The MTC-IWF acknowledges by sending "Delivery Report Answer".

#### 5.2.2.4.3 SMS Device Triggering Delivery Report

The SMS Device Triggering Delivery Report corresponds to the SMS-SC reporting the Delivery Report of Device Trigger to the MTC-IWF in the scenario described in clause 5.2.2.4.2. The Delivery Report itself is not a trigger for a charging event.

#### 5.2.2.4.4 SMS submission to SMS-SC for Device Triggering - Replace procedure

Figure 5.2.2.4.4.1 describes the scenario where the MTC-IWF submits a request to SMS-SC for a replace procedure of Device Triggering:

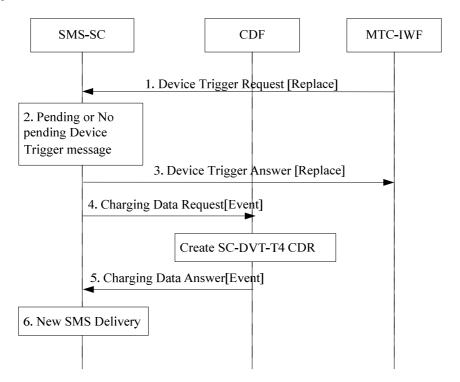


Figure 5.2.2.4.4.1: Offline charging - SMS submission to SMS-SC for replace Device Triggering

- 1) The SMS-SC receives an incoming "Device Trigger Request" indicating "Replace" from an MTC-IWF over T<sub>4</sub>.
- 2) If the SMS-SC determines the trigger message identified by the External Identifier or MSISDN, SCS Identifier, and old trigger reference number in the received Device Trigger Replace message, is pending at SMS-SC, the new trigger message replaces the previous one. If no trigger message is pending this corresponds to a failed replace procedure.
- 3) The SMS-SC returns "Device Trigger Answer" with appropriate result of the successful or unsuccessful replace procedure.
- 4) The SMS-SC triggers a Charging Data Request[Event] to record successful or unsuccessful result of the replace procedure.
- 5) The CDF creates a SC-DVT-T4 CDR and acknowledges the reception of the data.
- 6) In case of successful replace, the new SM to be delivered uses the same procedure as per clause 5.2.2.4.2.1.

#### 5.2.2.4.5 SMS submission to SMS-SC for Device Triggering - Recall procedure

Figure 5.2.2.4.5.1 describes the scenario where the MTC-IWF submits a request to SMS-SC for a recall procedure for Device Triggering:

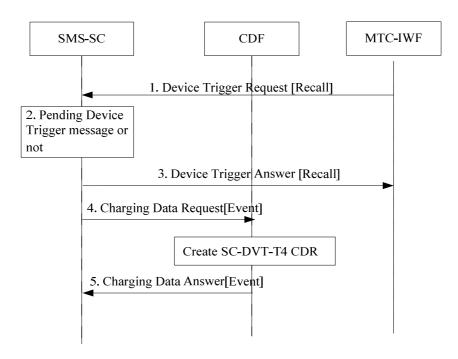


Figure 5.2.2.4.5.1: Offline charging - SMS submission to SMS-SC for recall Device Triggering

- 1) The SMS-SC receives an incoming "Device Trigger Request" indicating "Recall" from an MTC-IWF over T<sub>4</sub>.
- 2) The SMS-SC determines the trigger message identified by the External Identifier or MSISDN, SCS Identifier, and old trigger reference number in the received Device Trigger Recall message, is pending at SMS-SC. The stored trigger message is deleted.
- 3) The SMS-SC returns "Device Trigger Answer" with appropriate result of the recall procedure.
- 4) The SMS-SC triggers a Charging Data Request[Event] to record successful or unsuccessful result of the recall procedure.
- 5) The CDF creates a SC-DVT-T4 CDR and acknowledges the reception of the data.

#### 5.2.2.5 Offline charging error cases - Diameter procedures

The Offline Charging error cases in Diameter (Accounting) Related Procedures associated to *Charging Data Request /Response*, from SMS node as network element are specified in TS 32.299 [4] clause 6.1.3.

#### 5.2.2.6 MSISDN-less SMS MO via T4

#### 5.2.2.6.1 Introduction

The message flows associated to the MSISDN-less SMS MO via T4, illustrate the triggers occurring in the SMS-SC Node. As specified in TS 23.682 [17], the SMS delivery procedures to SMS-SC and SMS delivery report from SMS-SC are per TS 23.040 [12], therefore involving SMS-GMSC/SMS-IWMSC depending on the scenario. However, per this TS 23.040 [12], the interface between the SMS-GMSC/SMS-IWMSC and the SMS-SC is out of scope of 3GPP, therefore SMS-GMSC/SMS-IWMSC are assumed as internal to SMS-SC for the charging flows with triggers description.

#### 5.2.2.6.2 MSISDN-less SMS MO via T4 - successful case

Figure 5.2.2.6.2.1 describes the scenario where MSISDN-less UE originates SMS-MO destined to a recipient SCS/AS using MSISDN-less SMS MO via T4 procedure:

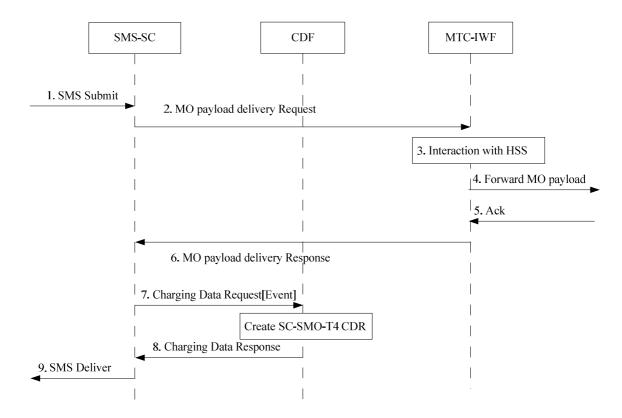


Figure 5.2.2.6.2.1: Offline charging MSISDN-less SMS MO via T4 - successful case

- 1) The SMS-SC receives a "SMS Submit" incoming message originated by a MSISDN-less UE to deliver small data to SCS/AS.
- 2) The SMS-SC sends the "MO payload delivery Request" message to the MTC-IWF address (as pre-configured in the SMS-SC for this SCS/AS), with the SMS payload and the destination SME address (long/short code of the SCS/AS).
- 3) The MTC-IWF retrieves the external ID from the HSS (based on the IMSI of the UE and application port ID).
- 4-5) The MTC-IWF forwards the SMS to the SCS/AS (received destination SME), and receives the successful or failure answer.
- 6) The MTC-IWF returns a success or failure delivery indication to SMS-SC, along with the external identifier associated to this transaction.
- 7) The SMS-SC triggers a *Charging Data Charging Data Request* with *Operation Type* indicating EVENT\_RECORD to record successful or unsuccessful delivery of the SM.
- 8) The CDF creates a SC-SMO-T4 CDR and acknowledges the reception of the data.
- 9) The SMS-SC indicates success/failure back to UE.

#### 5.2.2.6.3 MSISDN-less SMS MO via T4 - error cases

#### 5.2.2.6.3.1 MSISDN-less SMS MO via T4 - failure at submission to SMS-SC

Figure 5.2.2.6.3.1.1 describes the scenario where MSISDN-less UE originates SMS-MO destined to a recipient SCS/AS using MSISDN-less SMS MO via T4 procedure, and failure at submission to SMS-SC:

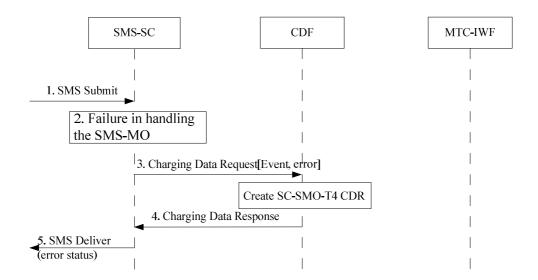


Figure 5.2.2.6.3.1.1: Offline charging MSISDN-less SMS MO via T4 – failure at submission

- 1) The SMS-SC receives a "SMS Submit" incoming message originated by a MSISDN-less UE to deliver small data to SCS/AS.
- 2) Failure in handling the submitted SMS-MO in the SMS-SC.
- 3) The SMS-SC triggers a *Charging Data Charging Data Request* with *Operation Type* indicating EVENT\_RECORD to record the unsuccessful delivery of the SM.
- 4) The CDF creates a SC-SMO-T4 CDR and acknowledges the reception of the data.
- 5) The SMS-SC indicates the failure back to UE.

#### 5.2.2.6.3.2 MSISDN-less SMS MO via T4 - failure at the MTC-IWF

Figure 5.2.2.6.3.2.1 describes the scenario where MSISDN-less UE originates SMS-MO destined to a recipient SCS/AS using MSISDN-less SMS MO via T4 procedure, and failure at the MTC-IWF:

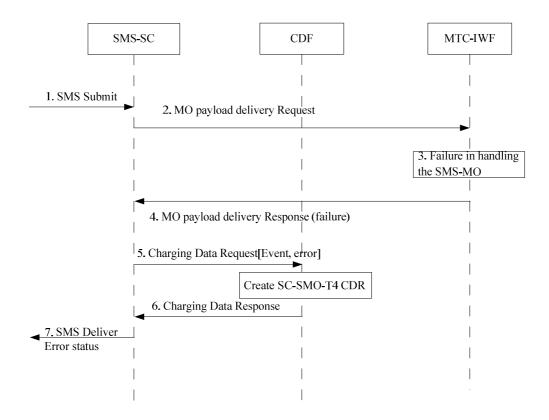


Figure 5.2.2.6.3.2.1; Offline charging MSISDN-less SMS MO via T4 - failure at the MTC-IWF

- 1) The SMS-SC receives a "SMS Submit" incoming message originated by a MSISDN-less UE to deliver small data to SCS/AS.
- 2) The SMS-SC sends the "MO payload delivery Request" message to the MTC-IWF address (as pre-configured in the SMS-SC for this SCS/AS), with the SMS payload and the destination SME address (long/short code of the SCS/AS).
- 3) Failure in handling the submitted SMS-MO in the MTC-IWF.
- 4) The MTC-IWF returns the failure delivery indication to SMS-SC.
- 5) The SMS-SC triggers a *Charging Data Charging Data Request* with *Operation Type* indicating EVENT\_RECORD to record the unsuccessful delivery of the SM.
- 6) The CDF creates a SC-SMO-T4 CDR and acknowledges the reception of the data.
- 7) The SMS-SC indicates the failure back to UE.

## 5.2.3 CDR generation

## 5.2.3.0 Triggers for SMS CDR generation

SMS related CDRs (i.e. SC-SMO, SC-SMT, ISM-SMO, ISM-SMT, SC-SMO-T4 and SC-DVT-T4 CDRs) are used to collect charging information related to individual Charging Data Request [Event]. A single CDR is generated by the CDF for each event, and subsequently transferred to the Charging Gateway Function (CGF).

## 5.2.3.1 Triggers for SMS CDR charging information collection

The triggers for CDR creation are described in clause 5.2.3.0.

## 5.2.3.2 Triggers for SMS CDR charging information addition

The triggers for CDR creation are described in clause 5.2.3.0.

## 5.2.3.3 Triggers for SMS CDR closure

The triggers for CDR creation are described in clause 5.2.3.0.

## 5.2.4 Ga record transfer flows

Details of the Ga protocol application are specified in TS 32.295 [6].

## 5.2.5 B<sub>sm</sub> CDR file transfer

Details of the Bsm protocol application are specified in TS 32.297 [5].

## 5.3 SMS online charging scenarios

## 5.3.1 Basic principles

SMS online charging uses the Credit-Control application as specified in TS 32.299 [4].

SMS charging may use the Immediate Event Charging (IEC) principle or the Event Charging with Unit Reservation (ECUR) principle as specified in TS 32.299 [4]. The chargeable events for subscriber charging are associated with SM transactions.

An implementation may use either IEC or ECUR for charging events based on operator configuration.

The units used for quota shall be service specific and based on an SM.

The selection of the OCS is implementation specific as there is no guaranteed means of providing the OCS address to the CTF.

In addition, SMS charging may use the Refund Account principle when the operation has not been successfully completed after an IIEC.

NOTE: For SMSIP, the IP-SM-GW may receive information relevant for online charging through signalling in IMS.

## 5.3.2 R<sub>o</sub> message flows

## 5.3.2.1 Simple submission

This clause contains message flows for the different operation models IEC (figure 5.3.2.1.1) and ECUR (figure 5.3.2.1.2).

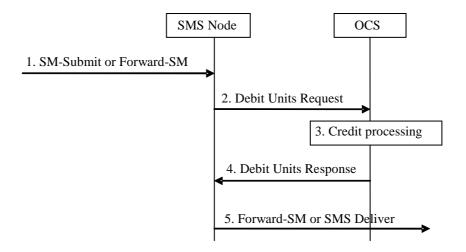


Figure 5.3.2.1.1: Online charging in simple submission for IEC

- 1) Depending on which SMS mechanism (i.e. SMS or SMSIP) is in operation, the SMS node receives an incoming SM-Submit or a MAP-Forward-SM.
- 2) The SMS node triggers a Debit Units Request message to the OCS.
- 3) The OCS performs the appropriate credit processing based on the received request.
- 4) The OCS responds with a Debit Units Response message to the SMS node.
- 5) If authorized, the SMS node continues the SM processing as appropriate for the origination procedures.

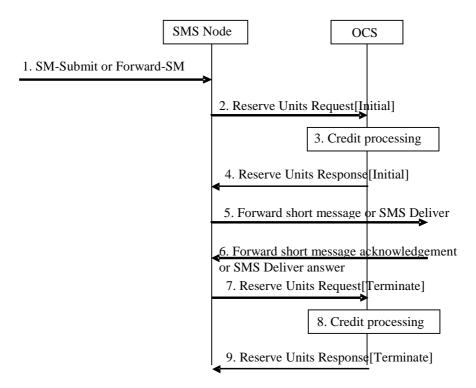


Figure 5.3.2.1.2: Online charging in simple submission for ECUR

- Depending on which SMS mechanism (i.e. SMS or SMSIP) is in operation, the SMS node receives an incoming SM-Submit or a MAP-Forward-SM.
- 2) The SMS node triggers a Reserve Units Request [Initial] message to the OCS.
- 3) The OCS performs the appropriate credit processing based on the received request.
- 4) The OCS responds with a Reserve Units Response message to the SMS node.
- 5) If authorized, the SMS node continues the SM processing as appropriate for the origination procedures.
- 6) The SM transaction is successfully acknowledged.
- 7) The SMS node triggers a Reserve Units Request [Terminate] message to the OCS reporting the successful event transaction.
- 8) The OCS performs the appropriate credit processing based on the received request.
- 9) The OCS responds with a Reserve Units Response message to the SMS node.

#### 5.3.2.2 Enhanced submission

The enhanced submission procedures are similar to the simple submission procedures using ECUR. However, the trigger for Reserve Units Request (Terminate) may be based on unsuccessful handling, e.g. negative acknowledgement and with or without successful storage of the message for future redelivery attempts. See failure scenarios defined in clause 5.3.2.7.

## 5.3.2.3 Delivery report

The origination of delivery reports use the same procedures as the simple submission procedures as described within clause 5.3.2.1. The delivery report itself is contained within a new SM.

## 5.3.2.4 Origination retry

This clause contains message flows for the different operation models IEC (figure 5.3.2.4.1) and ECUR (figure 5.3.2.4.2) for redelivery attempts in the origination direction.

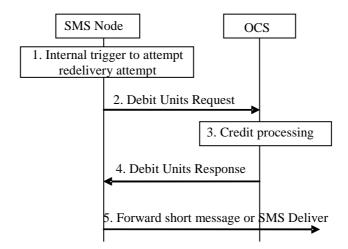


Figure 5.3.2.4.1: Online charging in origination redelivery attempt for IEC

- 1) An SMS node internal trigger occurs to attempt a redelivery of a previously failed and stored SM.
- 2) The SMS node triggers a Debit Units Request message to the OCS.
- 3) The OCS performs the appropriate credit processing based on the received request.
- 4) The OCS responds with a Debit Units Response message to the SMS node.
- 5) If authorized, the SMS node continues the SM processing as appropriate for the origination procedures.

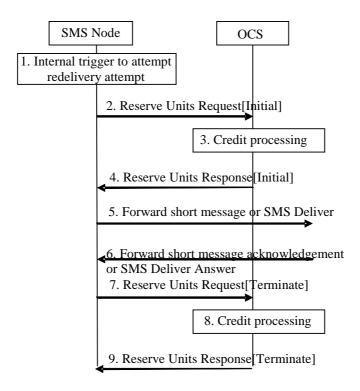


Figure 5.3.2.4.2: Online charging in origination redelivery attempt for ECUR

- 1) An SMS node internal trigger occurs to attempt a redelivery of a previously failed and stored SM.
- 2) The SMS node triggers a Reserve Units Request[Initial] message to the OCS.
- 3) The OCS performs the appropriate credit processing based on the received request.
- 4) The OCS responds with a Reserve Units Response message to the SMS node.
- 5) If authorized, the SMS node continues the SM processing as appropriate for the origination or termination procedures.
- 6) The SM transaction is successfully acknowledged.
- 7) The SMS node triggers a Reserve Units Request[Terminate] message to the OCS reporting the successful event transaction.
- 8) The OCS performs the appropriate credit processing based on the received request.
- 9) The OCS responds with a Reserve Units Response message to the SMS node.

## 5.3.2.5 Termination charge

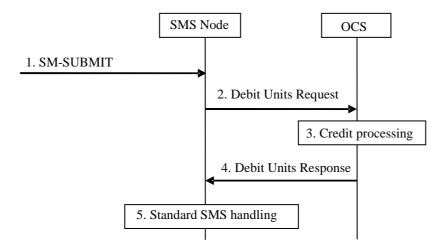


Figure 5.3.2.5.1: Online charging in termination for IEC

1) The SMS node receives an incoming SM-SUBMIT from an application destined for a mobile recipient.

NOTE: This scenario differs from simple submission charging as described in clause 5.3.2.1 in that typically the mobile recipient (instead of originator or both parties) will be charged for such a short message.

- 2) The SMS node triggers a Debit Units Request message to the OCS.
- 3) The OCS performs the appropriate credit processing based on the received request.
- 4) The OCS responds with a Debit Units Response message to the SMS node.
- 5) If authorized, the SMS node continues the SM processing as appropriate for the termination procedures.

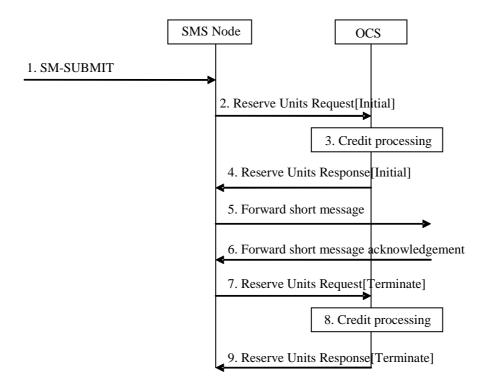


Figure 5.3.2.5.2: Online charging in termination for ECUR

1) The SMS node receives an incoming SM-SUBMIT from an application destined for a mobile recipient.

NOTE: This scenario differs from simple submission charging as described in clause 5.3.2.1 in that typically the mobile recipient (instead of originator or both parties) will be charged for such a short message.

- 2) The SMS node triggers a Reserve Units Request [Initial] message to the OCS.
- 3) The OCS performs the appropriate credit processing based on the received request.
- 4) The OCS responds with a Reserve Units Response message to the SMS node.
- 5) If authorized, the SMS node continues the SM processing as appropriate for the termination procedures.
- 6) The SM transaction is successfully acknowledged.
- 7) The SMS node triggers a Reserve Units Request [Terminate] message to the OCS reporting the successful event transaction.
- 8) The OCS performs the appropriate credit processing based on the received request.
- 9) The OCS responds with a Reserve Units Response message to the SMS node.

## 5.3.2.6 Termination charge retry

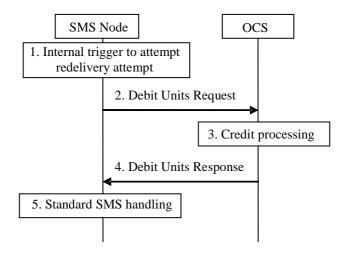


Figure 5.3.2.6.1: Online charging in termination redelivery attempt for IEC

- 1) An SMS node internal trigger occurs to attempt a redelivery of a previously failed and stored SM.
- 2) The SMS node triggers a Debit Units Request message to the OCS.
- 3) The OCS performs the appropriate credit processing based on the received request.
- 4) The OCS responds with a Debit Units Response message to the SMS node.
- 5) If authorized, the SMS node continues the SM processing as appropriate for the termination procedures.

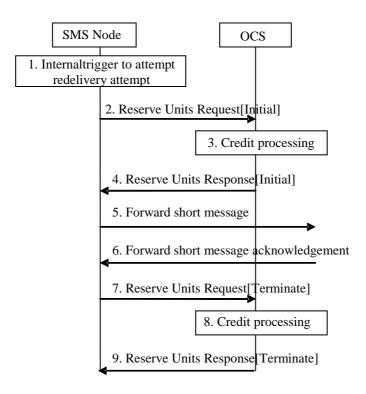


Figure 5.3.2.6.2: Online charging in termination redelivery attempt for ECUR

- 1) An SMS node internal trigger occurs to attempt a redelivery of a previously failed and stored SM.
- 2) The SMS node triggers a Reserve Units Request[Initial] message to the OCS.
- 3) The OCS performs the appropriate credit processing based on the received request.
- 4) The OCS responds with a Reserve Units Response message to the SMS node.
- 5) If authorized, the SMS node continues the SM processing as appropriate for the termination procedures.
- 6) The SM transaction is successfully acknowledged.
- 7) The SMS node triggers a Reserve Units Request[Terminate] message to the OCS reporting the successful event transaction.
- 8) The OCS performs the appropriate credit processing based on the received request.
- 9) The OCS responds with a Reserve Units Response message to the SMS node.

#### 5.3.2.7 Unsuccessful transaction

#### Unsuccessful transaction after IEC

Figure 5.3.2.7.1 only applies where a refund action is required for unsuccessful delivery.

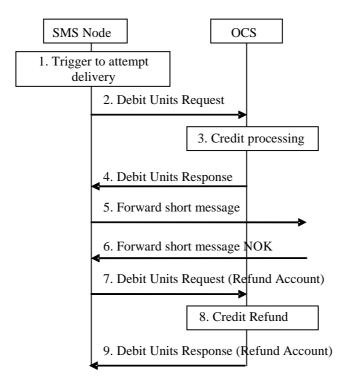


Figure 5.3.2.7.1: Unsuccessful transaction after IEC

- 1) The SMS node receives a trigger to attempt delivery of an SM. This may be for origination, termination or redelivery attempt.
- 2) The SMS node triggers a Debit Units Request message to the OCS.
- 3) The OCS performs the appropriate credit processing based on the received request.
- 4) The OCS responds with a Debit Units Response message to the SMS node.
- 5) If authorized, the SMS node continues the SM processing as appropriate for origination or termination procedures.
- 6) The SM transaction is acknowledged as an unsuccessful transaction (either via explicit signalling or an internal trigger).
- 7) The SMS node triggers a Debit Units Request (Refund Account) message to the OCS.
- 8) The OCS performs the appropriate refund processing based on the received request.
- 9) The OCS responds with a Debit Units Response (Refund Account) message to the SMS node.

#### **Unsuccessful transaction in ECUR**

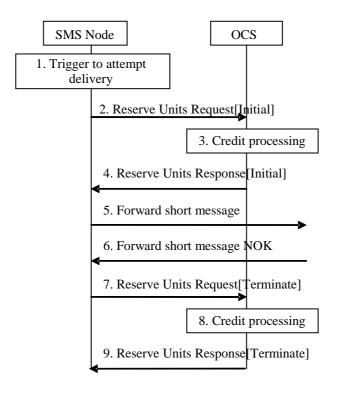


Figure 5.3.2.7.2: Unsuccessful transaction for ECUR

- 1) The SMS node receives a trigger occurs to attempt delivery of an SM. This may be for origination, termination or redelivery attempt.
- 2) The SMS node triggers a Reserve Units Request[Initial] message to the OCS.
- 3) The OCS performs the appropriate credit processing based on the received request.
- 4) The OCS responds with a Reserve Units Response message to the SMS node.
- 5) If authorized, the SMS node continues the SM processing as appropriate for the origination or termination procedures.
- 6) The SM transaction is acknowledged as an unsuccessful transaction (either via explicit signalling or an internal trigger).
- 7) The SMS node triggers a Reserve Units Request[Terminate] message to the OCS reporting the used unit for the service to zero. This characterizes the unsuccessful event transaction.
- 8) The OCS performs the appropriate credit processing based on the received request.
- 9) The OCS responds with a Reserve Units Response message to the SMS node.

# 5.3.2.8 IMS/SMS Interworking Messages Charging

This clause contains message flows for the different operation models IEC (figure 5.3.2.8.1) and ECUR (figure 5.3.2.8.2) for IMS/SMS Interworking messages in the origination direction.

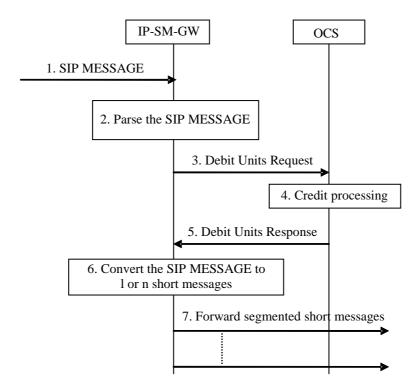


Figure 5.3.2.8.1: Online charging in origination IMS/SMS Interworking Messages for IEC

- 1) The IP-SM-GW receives an incoming SIP MESSAGE.
- 2) The IP-SM-GW parses the SIP MESSAGE.
- 3) The IP-SM-GW triggers a Debit Units Request message to the OCS.
- 4) The OCS performs the appropriate credit processing based on the received Debit Units Request.
- 5) The OCS responds with a Debit Units Response message to the IP-SM-GW.
- 6) IP-SM-GW converts the SIP MESSAGE to 1 or n (n>=1) short messages.
- 7) If authorized, the IP-SM-GW forwards the segmented short messages.

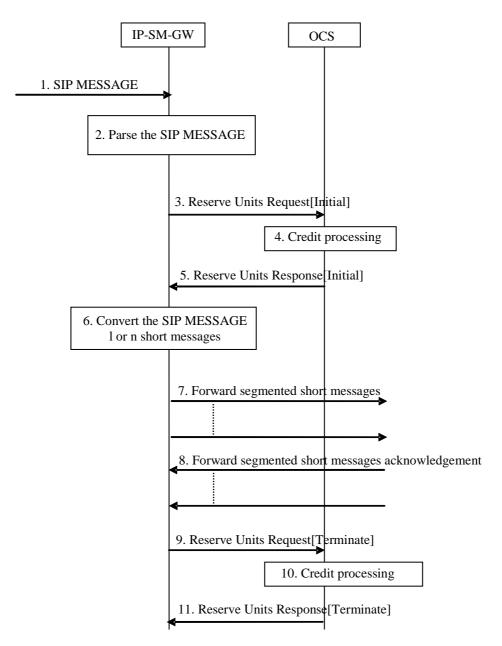


Figure 5.3.2.8.2: Online charging in origination IMS/SMS Interworking Messages for ECUR

- 1) The IP-SM-GW receives an incoming SIP MESSAGE.
- 2) The IP-SM-GW parses the SIP MESSAGE.
- 3) The IP-SM-GW triggers a Reserve Units Request[Initial] message to the OCS.
- 4) The OCS performs the appropriate credit processing based on the received Reserve Units Request.
- 5) The OCS responds with a Reserve Units Response message to the IP-SM-GW.
- 6) IP-SM-GW converts the SIP MESSAGE to 1 or n (n>=1) short messages.
- 7) If authorized, the IP-SM-GW forwards segmented short messages.
- 8) All the short messages transactions are successfully acknowledged.
- 9) The IP-SM-GW triggers a Reserve Units Request[Terminate] message to the OCS reporting the successful event transaction.
- 10) The OCS performs the appropriate credit processing based on the received request.

11) The OCS responds with a Reserve Units Response message to the IP-SM-GW.

# 5.3.2.9 Simple Submission with SM service request

This clause contains message flows for operation models IEC (figure 5.3.2.9-1) where application of a SM service is subject to charging independent from the SM submission.

Editors Note: Simple SM submission with SM service request for operation model ECUR is FFS.

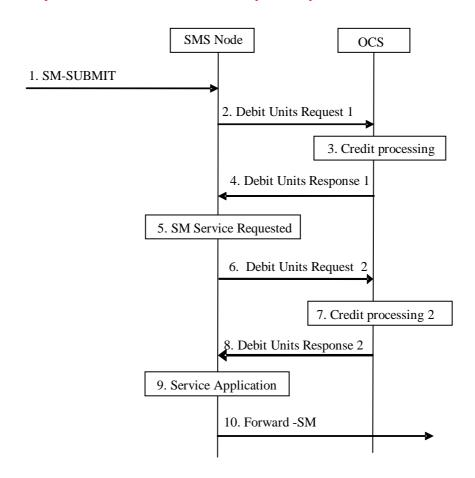


Figure 5.3.2.9.1: Online charging in simple submission with SM service request for IEC

- 1) Depending on which SMS mechanism (i.e. SMS or SMSIP) is in operation, the SMS node receives an incoming SM-Submit or a MAP-Forward-SM which includes a SM service request (such as forwarding or SM copy).
- 2) The SMS node triggers a Debit Units Request message to the OCS for the SM submission.
- 3) The OCS performs the appropriate credit processing based on the received request.
- 4) The OCS responds with a Debit Units Response message for the SM submission to the SMS node.
- 5) If normal SM processing is authorized in step 4, the SMS Node analyzes the SM and detects that a SM service shall be applied that is subject to charging.
- 6) If a SM service subject to charging is detected in step 5, the SMS node triggers an additional Debit Units Request message to the OCS for the requested SM service.
- 7) The OCS performs the appropriate credit processing based on the received request.
- 8) The OCS responds with a Debit Units Response message for the requested SM service to the SMS node.
- 9) If authorized in step 7, the SMS node applies the requested SM service.
- NOTE 1: Depending on the nature of the requested SM service, "service application" may involve creating additional messages (for example in case of a SM copy service). This is deemed part of step 9 and not otherwise shown in this diagram.

- 10) If authorized in step 4, the SMS node continues the SM processing as appropriate for the origination procedures.
- NOTE 2: Authorization of SM processing is independent of the authorization for application of a SM service.

  I.e. if authorization is for SM processing is granted in step 4 but authorization for SM service is refused in step 8 SM processing appropriate for the originating service continues without applying the requested SM service.

#### 5.3.2.10 Void

# 5.3.2.11 Device Triggering using T4

#### 5.3.2.11.1 SMS submission to SMS-SC for Device Triggering

This clause contains the message flows for the scenario where the MTC-IWF submits a request to SMS-SC for SM transfer towards the UE for Device Triggering purpose, in IEC operation model (figure 5.3.2.11.1.1):

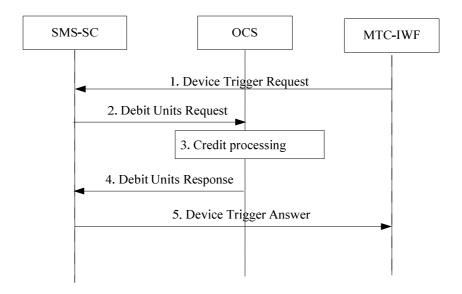


Figure 5.3.2.11.1.1: Online charging - SMS submission to SMS-SC for Device Triggering - IEC

- 1) The SMS-SC receives an incoming "Device Trigger Request" from an MTC-IWF over T<sub>4</sub>, destined to a UE recipient.
- 2) The SMS-SC triggers a Debit Units Request message to the OCS.
- 3) The OCS performs the appropriate credit processing based on the received request.
- 4) The OCS responds with a Debit Units Response message to the SMS-SC.
- 5) The SMS-SC returns "Device Trigger Answer" with appropriate result associated to the reception of the trigger request: successfully received by SMS-SC or failed due to error at SMS-SC.

## 5.3.2.11.2 SMS Delivery from SMS-SC for Device Triggering

This clause contains message flows for the different operation models IEC (figure 5.3.2.11.2.1) and ECUR (figure 5.3.2.11.2.2) for delivery attempts from SMS-SC for SM transfer towards the UE for Device Triggering.

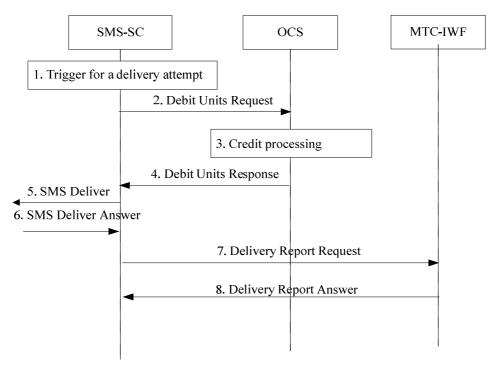


Figure 5.3.2.11.2.1: Online charging SMS Delivery retry from SMS-SC for Device Triggering – IEC

- 1) The SMS-SC decides to forward "SMS Deliver" message towards the receiving party, based on same trigger as step 1 of Figure 5.2.2.4.2.1.
- 2) The SMS-SC triggers a Debit Units Request message to the OCS.
- 3) The OCS performs the appropriate credit processing based on the internal trigger.
- 4) The OCS responds with a Debit Units Response message to the SMS-SC.
- 5) If authorized, the SMS-SC continues the SM processing for delivering the short message to the UE.
- 6) The SMS-SC receives "SMS Deliver Answer" message as the delivery success of the SM transfer.
- 7) The SMS-SC sends "Delivery Report Request" to MTC-IWF with appropriate result associated to the successful delivery of the device trigger to the UE.
- 8) The MTC-IWF acknowledges by sending "Delivery Report Answer".

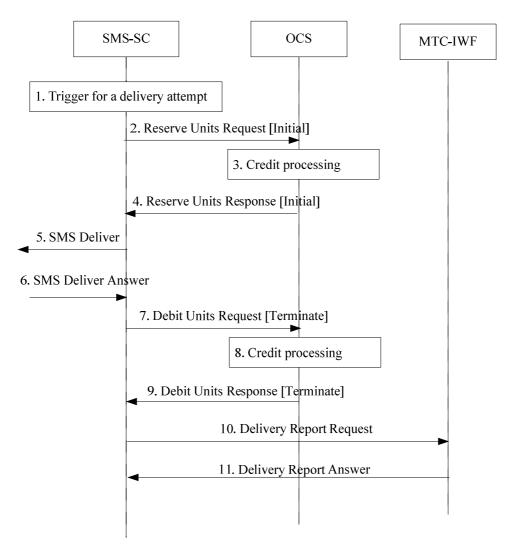


Figure 5.3.2.11.2.2: Online charging SMS Delivery retry from SMS-SC for Device Triggering - ECUR

- 1) The SMS-SC decides to forward "SMS Deliver" message towards the receiving party, based on same trigger as step 1 of Figure 5.2.2.4.2.1.
- 2) The SMS-SC triggers a Reserve Units Request [Initial] message to the OCS.
- 3) The OCS performs the appropriate credit processing based on the received request.
- 4) The OCS responds with a Reserve Units Response message to the SMS-SC.
- 5) If authorized, the SMS-SC continues the SM processing for delivering the short message to the UE.
- 6) The SMS-SC receives "SMS Deliver Answer" message as the delivery success of the SM transfer.
- 7) The SMS-SC triggers a Debit Units Request[Terminate] message to the OCS reporting the successful transaction.
- 8) The OCS performs the appropriate credit processing based on the received request.
- 9) The OCS responds with a Debit Units Response message to the SMS-SC.
- 10) The SMS-SC sends "Delivery Report Request" to MTC-IWF with appropriate result associated to the successful delivery of the device trigger to the UE.

11) The MTC-IWF acknowledges by sending "Delivery Report Answer".

#### 5.3.2.11.3 Unsuccessful SMS Delivery from SMS-SC for Device Triggering

This clause contains message flows for the different operation models IEC (figure 5.3.2.11.3.1) and ECUR (figure 5.3.2.11.3.2) for unsuccessful delivery from SMS-SC of a SM towards the UE for Device Triggering.

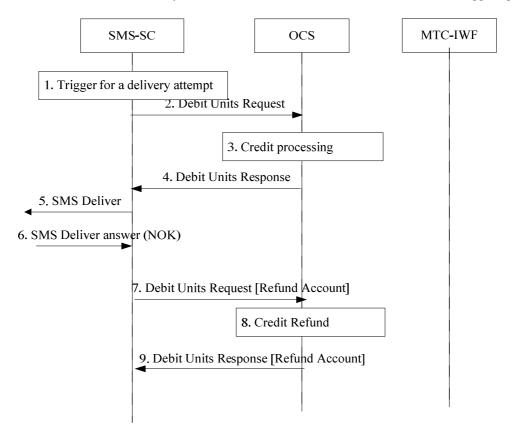


Figure 5.3.2.11.3.1: Online charging unsuccessful SMS Delivery from SMS-SC for Device Triggering after IEC

- 1) The SMS-SC decides to forward "SMS Deliver" message towards the receiving party, based on same trigger as step 1 of Figure 5.2.2.4.2.1.
- 2) The SMS-SC triggers a Debit Units Request message to the OCS.
- 3) The OCS performs the appropriate credit processing based on the internal trigger.
- 4) The OCS responds with a Debit Units Response message to the SMS-SC.
- 5) If authorized, the SMS-SC continues the SM processing for delivering the short message to the UE.
- 6) The SMS-SC receives "SMS Deliver Answer" message as the delivery failure of the SM transfer attempt, or an internal trigger indicating failure.
- 7) The SMS-SC triggers a Debit Units Request (Refund Account) message to the OCS.
- 8) The OCS performs the appropriate refund processing based on the received request.
- 9) The OCS responds with a Debit Units Response (Refund Account) message to the SMS-SC.

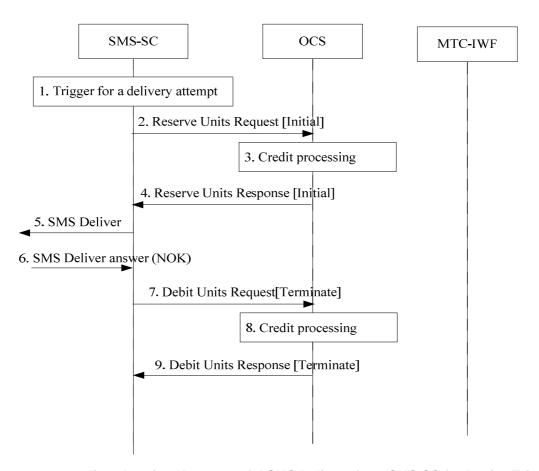


Figure 5.3.2.11.3.2: Online charging Unsuccessful SMS Delivery from SMS-SC for Device Triggering after ECUR

- 1) The SMS-SC decides to forward "SMS Deliver" message towards the receiving party, based on same trigger as step 1 of Figure 5.2.2.4.2.1.
- 2) The SMS-SC triggers a Reserve Units Request [Initial] message to the OCS.
- 3) The OCS performs the appropriate credit processing based on the received request.
- 4) The OCS responds with a Reserve Units Response message to the SMS-SC.
- 5) If authorized, the SMS-SC continues the SM processing for delivering the short message to the UE.
- 6) The SMS-SC receives "SMS Deliver Answer" message as the delivery failure of the SM transfer attempt, or an internal trigger indicating failure.
- 7) The SMS-SC triggers a Debit Units Request[Terminate] message to the OCS reporting the used unit for the service to zero, as a failed transaction.
- 8) The OCS performs the appropriate credit processing based on the received request.
- 9) The OCS responds with a Debit Units Response message to the SMS-SC.

## 5.3.2.11.4 SMS submission to SMS-SC for Device Triggering - Replace procedure

Figure 5.3.2.11.4.1 describes the scenario where the MTC-IWF submits a request to SMS-SC for a replace procedure of Device Triggering, in IEC operation model:

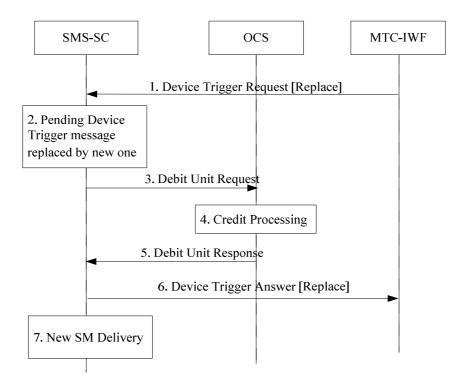


Figure 5.3.2.11.4.1: Online charging - SMS submission to SMS-SC for replace Device Triggering

- 1) The SMS-SC receives an incoming "Device Trigger Request" indicating "Replace" from an MTC-IWF over T<sub>4</sub>.
- 2) The SMS-SC determines the trigger message identified by the External Identifier or MSISDN, SCS Identifier, and old trigger reference number in the received Device Trigger Replace message, is pending at SMS-SC: the new trigger message replaces the previous one.
- 3) The SMS-SC triggers a Debit Units Request message to the OCS.
- 4) The OCS performs the appropriate credit processing based on the received replace request.
- 5) The OCS responds with a Debit Units Response message to the SMS-SC.
- 6) The SMS-SC returns "Device Trigger Answer" with appropriate result of the successful or unsuccessful replace procedure.
- 7) In case of successful replace, the new SM to be delivered uses the same procedure as per clause 5.3.2.x.2.

#### 5.3.2.11.5 SMS submission to SMS-SC for Device Triggering - Recall procedure

Figure 5.3.2.11.5.1 describes the scenario where the MTC-IWF submits a request to SMS-SC for a recall procedure for Device Triggering:

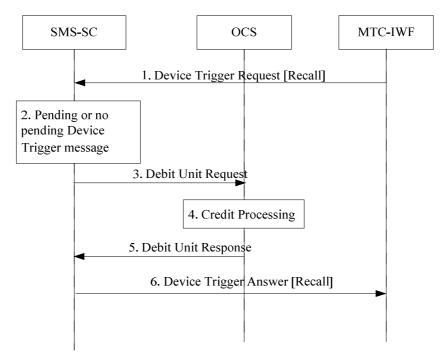


Figure 5.3.2.11.5.1: Online charging - SMS submission to SMS-SC for recall Device Triggering

- 1) The SMS-SC receives an incoming "Device Trigger Request" indicating "Recall" from an MTC-IWF over T<sub>4</sub>.
- 2) The SMS-SC determines the trigger message identified by the External Identifier or MSISDN, SCS Identifier, and old trigger reference number in the received Device Trigger Recall message, is pending at SMS-SC: the old trigger message is deleted.
- 3) The SMS-SC triggers a Debit Units Request message to the OCS.
- 4) The OCS performs the appropriate credit processing based on the received recall request.
- 5) The OCS responds with a Debit Units Response message to the SMS-SC.
- 6) The SMS-SC returns "Device Trigger Answer" with appropriate result of the recall procedure. In case in step 2 there was no pending Device trigger message, a failure is reported.

## 5.3.2.12 MSISDN-less SMS MO via T4

#### 5.3.2.12.1 Introduction

The message flows associated to the MSISDN-less SMS MO via T4, describe the triggers occurring in the SMS-SC Node. As specified in TS 23.682 [17], the SMS delivery procedures to SMS-SC and SMS delivery report from SMS-SC are per TS 23.040 [12], therefore involving SMS-GMSC/SMS-IWMSC depending on the scenario. However, per this TS 23.040 [12], the interface between the SMS-GMSC/SMS-IWMSC and the SMS-SC is out of scope of 3GPP, therefore SMS-GMSC/SMS-IWMSC are assumed as internal to SMS-SC for the charging flows with triggers description.

The network does not perform any storing and forwarding functionality for MO-SMS.

Only ECUR operation model is applicable to MSISDN-less SMS MO via T4.

NOTE: As specified in TS 23.682 [17], the external identifier associated to the transaction is not available before the when the MO payload delivery response is received by the SMS-SC, therefore the IEC operation model is considered as not relevant for successful scenario.

#### 5.3.2.12.2 MSISDN-less SMS MO via T4 - successful case

Figure 5.3.2.12.2.1 describes the scenario where MSISDN-less UE originates SMS-MO destined to a recipient SCS/AS using MSISDN-less SMS MO via T4 procedure, in ECUR operation model:

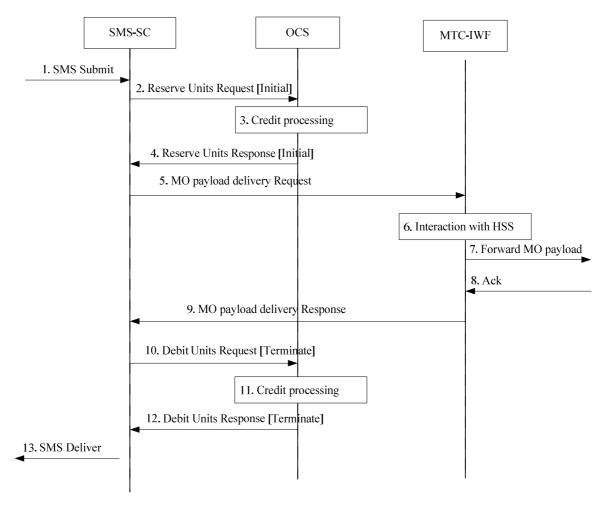


Figure 5.3.2.12.2.1: Online charging MSISDN-less SMS MO via T4 - successful case

- 1) The SMS-SC receives a "SMS Submit" incoming message originated by a MSISDN-less UE to deliver small data to SCS/AS.
- 2) The SMS-SC triggers a Reserve Units Request[Initial] message to the OCS.
- 3) The OCS performs the appropriate credit processing based on the received request.
- 4) The OCS responds with a Reserve Units Response message to the SMS-SC.
- 5) If authorized, the SMS-SC sends the "MO payload delivery Request" message to the MTC-IWF address (as preconfigured in the SMS-SC for this SCS/AS), with the SMS payload and the destination SME address (long/short code of the SCS/AS).
- 6) The MTC-IWF retrieves the external ID from the HSS (based on the IMSI of the UE and application port ID).
- 7\_8) The MTC-IWF forwards the SMS to the SCS/AS (received destination SME), and receives the successful answer.
- 9) The MTC-IWF returns the success indication to SMS-SC, along with the external identifier associated to this transaction.
- 10) The SMS-SC triggers a Debit Units Request[Terminate] message to the OCS.

- 11) The OCS performs the appropriate credit processing based on the received request.
- 12) The OCS responds with a Debit Units Response message to the SMS-SC.
- 13) The SMS-SC indicates success back to UE.

#### 5.3.2.12.3 MSISDN-less SMS MO via T4 - error cases

#### 5.3.2.12.3.1 MSISDN-less SMS MO via T4 - failure at submission to SMS-SC

Figure 5.3.2.12.3.1.1 describes the scenario where MSISDN-less UE originates SMS-MO destined to a recipient SCS/AS using MSISDN-less SMS MO via T4 procedure, and failure at submission to SMS-SC:

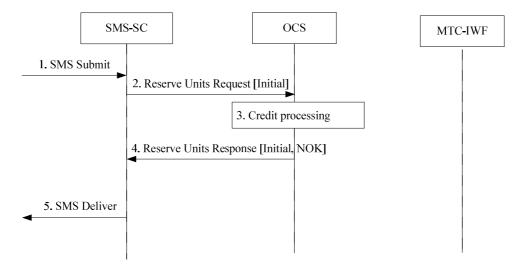


Figure 5.3.2.12.3.1.1: Online charging MSISDN-less SMS MO via T4 – failure at submission

- 1) The SMS-SC receives a "SMS Submit" incoming message originated by a MSISDN-less UE to deliver small data to SCS/AS.
- 2) The SMS-SC triggers a Reserve Units Request[Initial] message to the OCS.
- 3) The OCS performs the appropriate credit processing based on the received request and identified the transaction is not authorized.
- 4) The OCS responds with a Reserve Units Response [Initial, NOK] message to the SMS-SC.
- 5) The SMS-SC indicates failure back to UE, and will not initiate any message towards the MTC-IWF due to this failed attempt.

#### 5.3.2.12.3.2 MSISDN-less SMS MO via T4 - failure at the MTC-IWF

Figure 5.3.2.12.3.2.1 describes the scenario where MSISDN-less UE originates SMS-MO destined to a recipient SCS/AS using MSISDN-less SMS MO via T4 procedure, and failure at the MTC-IWF:

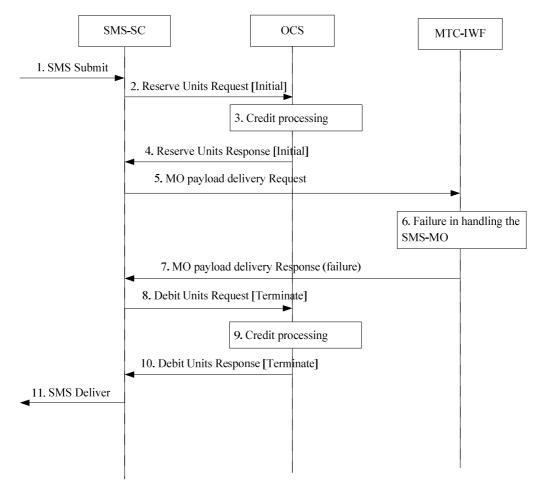


Figure 5.3.2.12.3.2.1; Online charging MSISDN-less SMS MO via T4 - failure at the MTC-IWF

- 1) The SMS-SC receives a "SMS Submit" incoming message originated by a MSISDN-less UE to deliver small data to SCS/AS.
- 2) The SMS-SC triggers a Reserve Units Request[Initial] message to the OCS.
- 3) The OCS performs the appropriate credit processing based on the received request.
- 4) The OCS responds with a Reserve Units Response [Initial] message to the SMS-SC.
- 5) If authorized, the SMS-SC sends the "MO payload delivery Request" message to the MTC-IWF address (as preconfigured in the SMS-SC for this SCS/AS), with the SMS payload and the destination SME address (long/short code of the SCS/AS).
- 6) Failure in handling the submitted SMS-MO in the MTC-IWF, including failure submission to the SCS/AS step 7 and 8 in Figure 5.3.2.y.2.1.
- 7) The MTC-IWF returns the failure delivery indication to SMS-SC.
- 8) The SMS-SC triggers a Debit Units Request[Terminate] message to the OCS, reporting the used unit for the service to zero.
- 9) The OCS performs the appropriate credit processing based on the received request.
- 10) The OCS responds with a Debit Units Response message to the SMS-SC.
- 11) The SMS-SC indicates failure back to UE.

## 5.3.3 Credit-Control related

# 5.3.3.1 Triggers for stopping for an SMS Credit-Control session

Used in ECUR only, a Debit / Reserve Units Request message to terminate the Credit-Control session is sent to OCS when:

- Validity time for granted quota expires;
- Granted quota runs out (i.e. a successful event has occurred);
- Abort-Session-Request is received from the OCS.

The expiration of the validity time for quota does not require the SMS procedures to be terminated. The CTF shall be configurable as to whether on expiration of validity time, the service should be aborted or not; i.e. whether the stored message should be deleted and no further (re-)delivery attempt should be made.

## 5.3.3.2 Triggers for providing interim information for a SMS Credit-Control session

The provision of interim information for Credit-Control is not used in this release of the specification, due to the use of IEC and ECUR.

# 5.4 SMS converged online and offline charging scenarios

# 5.4.1 Basic principles

#### 5.4.1.1 General

Converged charging may be performed by the SMSF interacting with CHF using Nchf specified in TS 32.290 [19] and TS 32.291 [20]. In order to provide the data required for the management activities outlined in TS 32.240 [2] (Credit-Control, accounting, billing, statistics etc.), the SMSF shall be able to perform converged charging for each of the SMS transactions.

The SMSF shall be able to perform convergent charging by interacting with CHF, for charging data related to SMS over NAS. The Charging Data Request and Charging Data Response are exchanged between the SMSF and the CHF, based on PEC, IEC or ECUR scenarios specified in TS 32.290 [19]. The Charging Data Request is issued by the SMSF towards the CHF when certain conditions (chargeable events) are met.

Converged charging uses centralized or decentralized unit determination and centralized rating scenarios for convergent charging IEC and ECUR specified in TS 32.290 [19].

The contents and purpose of each charging event that triggers interaction with CHF, as well as the chargeable events that trigger them, are described in the following sub-clauses.

A detailed formal description of the converged charging parameters defined in the present document is to be found in TS 32.291 [20].

A detailed formal description of the CDR parameters defined in the present document is to be found in TS 32.298 [3].

The chargeable events or messages exchanged between the SMSF and the other nodes are described with generic names (i.e SMS submit, SMS deliver), to reflect SMS reception or sending by/from the SMSF, independently from the protocol conveying the SMS.

## 5.4.1.2 Applicable Triggers in the SMSF

#### 5.4.1.2.1 General

When a charging event is issued towards the CHF, it includes details such as Subscriber identifier (e.g. SUPI).

Each trigger condition (i.e. chargeable event) defined for the SMS over NAS converged charging functionality, is specified with the associated behaviour when they are met.

When a MO or MT SMS is sent through the SMSF, and the converged charging is activated, the SMSF invokes a Charging Data Request [Initial] towards the CHF to get authorization to start in ECUR mode. In IEC mode, the Charging Data Request [Event] is sent towards the CHF.

Table 5.4.1.2.1 summarizes the set of default trigger conditions and their category which shall be supported by the SMSF. For "immediate report" category, the table also provides the corresponding Charging Data Request [Initial, Event, Termination] message sent from SMSF towards the CHF.

**Trigger Conditions** Trigger **Default category** CHF Message when "immediate allowed allowed to reporting" category level enable and to disable change category SMS Submit Not IEC: Charging Data Request **Immediate** Not [Event] Applicable **Applicable** ECUR: Charging Data Request [Initial] SMS to deliver Immediate Not IEC: Charging Data Request Not **Applicable** Applicable [Event] ECUR: Charging Data Request [Termination] SMS Submit Answer **Immediate** Not Not PEC: Charging Data Applicable Applicable Request [Event] SMS Deliver Answer Immediate PEC: Charging Data Not Not Applicable Applicable Request [Event]

Table 5.4.1.2.1: Default Trigger conditions in SMSF

For converged charging, the following details of chargeable events and corresponding actions in the SMSF are defined in Table 5.4.1.2.2:

Chargeable event **Conditions SMSF** action SMS Submit IEC: Charging Data Request [Event] ECUR: Charging Data Request [Initial] with a possible request quota for later use SMS to deliver IEC: Charging Data Request [Event] ECUR: Charging Data Request [Termination], indicating that charging session is terminated SMS Submit Answer PEC: Charging Data Request [Event] SMS Deliver Answer PEC: Charging Data Request [Event]

Table 5.4.1.2.2: Chargeable events and their related actions in SMSF

The CDR generation mechanism processed by the CHF upon receiving Charging Data Request [Event, Initial, Termination] issued by the SMSF for these chargeable events, is specified in clause 5.4.3.

## 5.4.1.3 CHF selection

The CHF to be used by the SMSF can be:

- Discovered via NRF upon SMS activation from AMF to SMSF.
- SMSF locally provisioned in charging characteristics.

The option depends on Operator's policies.

When CHF selection by SMSF is performed via NRF based discovery:

- For UE determined by SMSF as served by the same PLMN as the SMSF (i.e. non-roaming scenario), the CHF of the PLMN can be discovered based on the UE identifier.

- For UE determined by SMSF in V-PLMN as an in-bound roamer (i.e. roaming scenario), the CHF of the V-PLMN can be discovered based on the PLMN Id of the UE H-PLMN.

# 5.4.2 Message flows

#### 5.4.2.1 Introduction

The different scenarios below focus on the different messages from/to the SMS Node and corresponding interaction with the CHF, based on scenarios specified in TS 23.502 [202] clause 4.13.3.

#### 5.4.2.2 SMS Submission - IEC

Figure 5.4.2.2.1 describes the scenario where a SMS is submitted to the SMSF for IEC mode

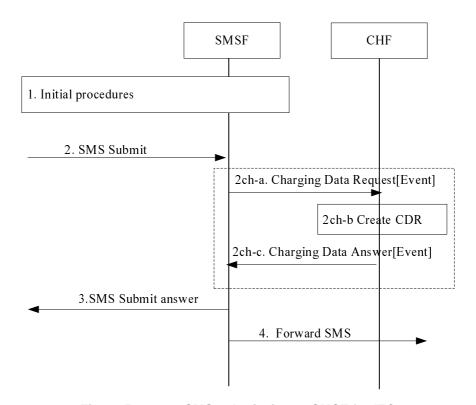


Figure 5.4.2.2.1: SMS submission to SMSF for IEC

- 1. Initial procedures: see applicable flows.
- 2. The SMSF receives a "SMS Submit" incoming message originated by a UE.

2ch-a. The SMSF sends Charging Data Request[Event] to CHF for the received MO SMS.

2ch-b. The CHF creates a CDR for this MO SMS.

2ch-c. The CHF acknowledges by sending Charging Data Response[Event] to the SMSF.

- 3. The SMSF returns "SMS Submit Answer" with appropriate result successful or unsuccessful reception of the SM by the SMSF.
- 4. Forward SMS per applicable flows.

The table 5.4.2.2.1 describes the correspondence between the message in this scenario, and the message in the different Network scenario for which it is applicable.

Figure 4.13.3.3-1: MO SMS over NAS

TS 23.502[202]
Figure 4.13.3.6-1: MT SMS over NAS in CM\_IDLE state via 3GPP access

Message	Message in Network scenario	Reference
2. SMS submit	2b. Nsmsf_SMService_UplinkSMS (SMS body)	TS 23.502[202]
		Figure 4.13.3.3-1: MO SMS over NAS
	6b. Nsmsf_SMService_UplinkSMS (Delivery report)	TS 23.502[202]
		Figure 4.13.3.6-1: MT SMS over NAS
		in CM_IDLE state via 3GPP access
<ol><li>SMS submit answer</li></ol>	2c. Namf_Communication_N1N2MessageTransfer	TS 23.502[202]
	(CP Ack)	Figure 4.13.3.3-1: MO SMS over NAS
	6c. Namf_Communication_N1N2MessageTransfer	TS 23.502[202]
	(CP Ack)	Figure 4.13.3.6-1: MT SMS over NAS
		in CM_IDLE state via 3GPP access
4. Forward SMS	3. Forward MO	TS 23.502[202]

7. Delivery report

Table 5.4.2.2.1: Messages mapping

# 5.4.2.3 SMS Delivery - IEC

Figure 5.4.2.3.1 describes the scenario where a SMS is delivered from the SMSF for IEC mode

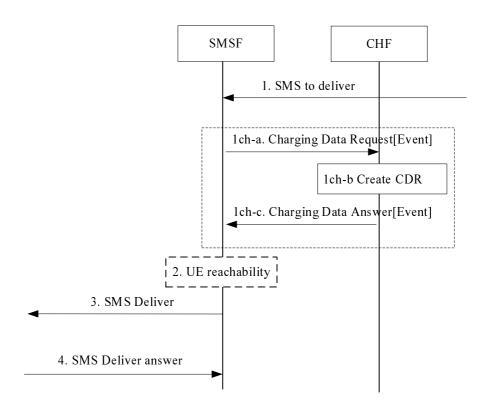


Figure 5.4.2.3.1 SMS delivery from SMSF for IEC

1. "SMS to deliver" received by SMSF in order to deliver a MT SMS over NAS towards the UE: see applicable flows.

1ch-a. The SMSF sends Charging Data Request[Event] to CHF for the MT SMS delivery.

1ch-b. The CHF creates a CDR for this MT SMS.

1ch-c. The CHF acknowledges by sending Charging Data Response[Event] to the SMSF.

2. UE reachability criteria met.

- 3. The SMSF forwards the "SMS Deliver" message towards the UE.
- 4. The SMSF receives "SMS Deliver Answer" message as the delivery success or failure of the SM transfer attempt.

The table 5.4.2.3.1 describes the correspondence between the message in this scenario, and the message in the different Network scenario for which it is applicable.

Table 5.4.2.3.1: Messages mapping

Message	Message in Network scenario	Reference
1. SMS to deliver	3. Forward MT SM	TS 23.502[202]
		Figure 4.13.3.6-1: MT SMS over NAS
		in CM_IDLE state via 3GPP access
	5. Submit report	TS 23.502[202]
		Figure 4.13.3.3-1: MO SMS over NAS
3. SMS deliver	5. Namf_Communication_N1N2MessageTransfer	TS 23.502[202]
	(SMS body)	Figure 4.13.3.6-1: MT SMS over NAS
		in CM_IDLE state via 3GPP access
	6a. Namf_Communication_N1N2MessageTransfer	TS 23.502[202]
	(Submit Report)	Figure 4.13.3.3-1: MO SMS over NAS
4. SMS deliver answer	5d. Nsmsf_SMService_UplinkSMS (CP Ack)	TS 23.502[202]
		Figure 4.13.3.6-1: MT SMS over NAS
		in CM_IDLE state via 3GPP access
	6d. Nsmsf_SMService_UplinkSMS (CP Ack)	TS 23.502[202]
		Figure 4.13.3.3-1: MO SMS over NAS

# 5.4.2.4 SMS Submission - ECUR

Figure 5.4.2.4.1 describes the scenario where a SMS is submitted to the SMSF for ECUR mode.

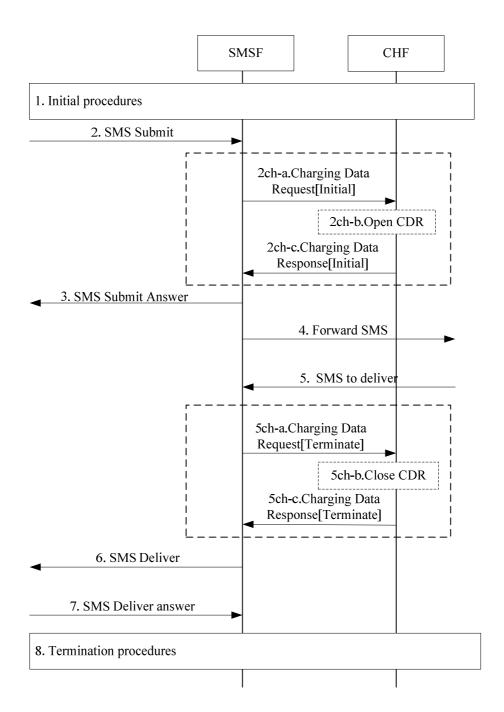


Figure 5.4.2.4.1: Converged charging SMS Submission using ECUR

- 1. Initial procedures: see applicable flows.
- 2. The SMSF receives a "SMS Submit" incoming message originated by a UE.
- 2ch-a. The SMSF sends Charging Data Request [Initial] to CHF for authorization for the UE to submit the SMS message.
- 2ch-b. The CHF opens CDR for this SMS submission.
- 2ch-c. The CHF acknowledges by sending Charging Data Response [Initial] to the SMSF
- 3. The SMSF returns "SMS Submit Answer" with appropriate result successful or unsuccessful reception of the SM by the SMSF.
- 4. Forward SMS per applicable flows.

5. "SMS to deliver" received by SMSF: see applicable flows.

5ch-a. The SMSF sends Charging Data Request [Termination] to the CHF for terminating the charging associated with SMS submission.

5ch-b. The CHF closes the CDR for this SMS submission.

5ch-c. The CHF acknowledges by sending Charging Data Response [Termination] to the SMSF.

- 6. The SMSF forwards the "SMS Deliver" message towards the UE.
- 7. The SMSF receives "SMS Deliver Answer" message as the delivery success or failure of the SM transfer attempt.
- 8. Termination procedures: see applicable flows

The correspondence between "SMS Submit/SMS Submit Answer" and "SMS to deliver/SMS Deliver/SMS Deliver Answer" messages in this scenario, and the messages in the different Network scenario for which they are applicable, is described in table 5.4.2.2.1 and table 5.4.2.3.1 respectively.

#### 5.4.2.5 SMS Submission - PEC

Figure 5.4.2.5.1 describes the scenario where a SMS is submitted to the SMSF for PEC mode

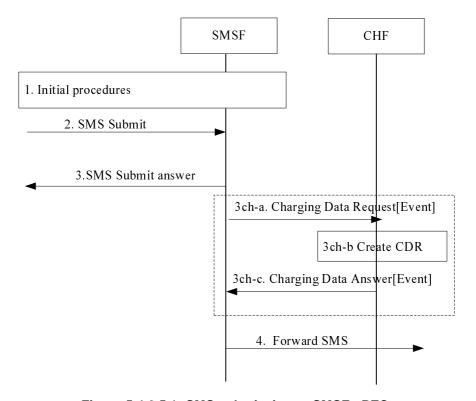


Figure 5.4.2.5.1: SMS submission to SMSF - PEC

- 1. Initial procedures: see applicable flows in table 5.4.2.2.1.
- 2. The SMSF receives a "SMS Submit" incoming message originated by a UE.
- 3. The SMSF returns "SMS Submit Answer" with appropriate result successful or unsuccessful reception of the SM by the SMSF.

3ch-a. The SMSF sends Charging Data Request [Event] to CHF for the received MO SMS.

3ch-b. The CHF creates a CDR for this MO SMS.

3ch-c. The CHF acknowledges by sending Charging Data Response [Event] to the SMSF.

4. Forward SMS per applicable flows table 5.4.2.2.1.

#### 5.4.2.6 SMS Delivery - PEC

Figure 5.4.2.6.1 describes the scenario where a SMS is delivered from the SMSF for PEC mode

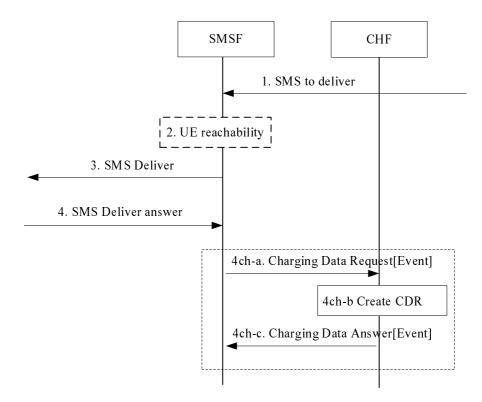


Figure 5.4.2.6.1 SMS delivery from SMSF - PEC

- 1. "SMS to deliver" received by SMSF in order to deliver a MT SMS over NAS towards the UE: see applicable flows in table 5.4.2.3.1.
- 2. UE reachability criteria met.
- 3. The SMSF forwards the "SMS Deliver" message towards the UE.
- 4. The SMSF receives "SMS Deliver Answer" message as the delivery success or failure of the SM transfer attempt.

4ch-a. The SMSF sends Charging Data Request [Event] to CHF for the MT SMS delivery.

4ch-b. The CHF creates a CDR for this MT SMS.

4ch-c. The CHF acknowledges by sending Charging Data Response [Event] to the SMSF.

# 5.4.3 CDR generation

#### 5.4.3.1 Introduction

The CHF CDRs for SMS charging are generated by the CHF to collect charging information that they subsequently transfer to the Charging Gateway Function (CGF).

The following clauses describe in details the conditions for generating, opening and closing the CHF CDR, which shall be supported by the CHF.

# 5.4.3.2 Triggers for CHF CDR

#### 5.4.3.2.1 General

A SMS charging CHF CDR is used to collect charging information related to SMS chargeable events for PEC, IEC and ECUR.

# 5.4.3.2.2 Triggers for CHF CDR generation

A CHF CDR is generated by the CHF for each received Charging Data Request[Event].

# 5.4.3.2.3 Triggers for CHF CDR opening

A CHF CDR shall be opened when the CHF receives Charging Data Request[Initial].

# 5.4.3.2.4 Triggers for CHF CDR closure

The CHF CDR shall be closed when the CHF receives Charging Data Request[Termination].

# 5.4.4 Ga record transfer flows

Details of the Ga protocol application are specified in TS 32.295 [6].

# 5.4.5 B<sub>sm</sub> CDR file transfer

Details of the Bsm protocol application are specified in TS 32.297 [5].

# 6 Definition of charging information

# 6.1 Data description for SMS offline charging

# 6.1.1 R<sub>f</sub> message contents

# 6.1.1.1 Summary of offline charging message formats

The SMS Node generates accounting information that can be transferred from the CTF to the CDF. For this purpose, SMS offline charging utilizes the *Charging Data Transfer Operation* that is specified in the 3GPP accounting application described in TS 32.299 [4].

The *Charging Data Transfer* operation employs the *Charging Data Request* and *Charging Data Response* messages. Table 6.1.1.1 describes the use of these messages for offline charging.

Table 6.1.1.1.1: Offline charging messages reference table

Command-Name	Source	Destination
Charging Data Request	CTF	CDF
Charging Data Response	CDF	CTF

This clause describes the different fields used in the Charging Data messages and the category in the tables are used according to the charging data configuration defined in clause 5.4 of TS 32.240 [2].

# 6.1.1.2 Structure for the offline charging message formats

## 6.1.1.2.1 Charging Data Request message

Table 6.1.1.2.1.1 illustrates the basic structure of a *Charging Data Request* message as used for SMS offline charging.

Table 6.1.1.2.1.1: Charging Data Request message contents

	Information Element	Category	Description
Ses	ssion Identifier	М	Described in TS 32.299 [4]
Ori	ginator Host	М	Described in TS 32.299 [4]
Ori	ginator Domain	М	Described in TS 32.299 [4]
De	stination Domain	М	Described in TS 32.299 [4]
Ор	eration Type	М	This field contains event type transfer (immediate event based charging).
	Operation Number	M	Described in TS 32.299 [4]
	Operation Identifier	Ом	Described in TS 32.299 [4]
	User Name	Oc	This field contains the identification of the source node.
	Origination Timestamp	Oc	Described in TS 32.299 [4]
	Proxy Information	Oc	Described in TS 32.299 [4]
	Route Information	Oc	Described in TS 32.299 [4]
	Operation Token	Ом	This field contains the service context, i.e. SMS charging.
	Service Information	Ом	This field holds the 3GPP specific SMS parameter.  Described in clause 6.3.

## 6.1.1.2.2 Charging Data Response message

Table 6.1.1.2.2.1 illustrates the basic structure of a Charging Data Response message as used for SMS offline charging.

**Table 6.1.1.2.2.1: Charging Data Response Message Contents** 

Information Element	Category	Description
Session Identifier	M	Described in TS 32.299 [4]
Operation Result	M	Described in TS 32.299 [4]
Originator Host	M	Described in TS 32.299 [4]
Originator Domain	M	Described in TS 32.299 [4]
On a setion To se	М	This field contains event type transfer
Operation Type		(immediate event based charging).
Operation Number	M	Described in TS 32.299 [4]
Operation Identifier	Ом	Described in TS 32.299 [4]
User Name	Oc	This field contains the identification of the source node.
Destination Host	Oc	Described in TS 32.299 [4]
Error Reporting Host	Oc	Described in TS 32.299 [4]
Origination Timestamp	Oc	Described in TS 32.299 [4]
Proxy Information	Oc	Described in TS 32.299 [4]

# 6.1.2 G<sub>a</sub> message contents

Refer to clause 5.2.4 for further information.

# 6.1.3 CDR description on the B<sub>sm</sub> interface

# 6.1.3.1 CDR field types

The following Standard CDR content and format are considered:

- generated from SMS-SC:
  - SC-SMO CDR;
  - SC-SMT CDR;
  - SC-SMO-T4 CDR;
  - SC-DVT-T4 CDR.
- generated from IP-SM-GW:
  - ISM-SMO CDR;
  - ISM-SMT CDR.

The content of each CDR type is defined in the tables in clauses 6.1.3.3 to 6.1.3.8.

For each CDR type the field definition includes the field name, category and description. The category in the tables are used according to the charging data configuration defined in clause 5.4 of TS 32.240 [2].

The detailed specification of the CDR parameters and their encoding is contained in TS 32.298 [3], while TS 32.297 [5] specifies the details of the CDR file transfer to the Billing Domain (BD). Additional CDR formats and contents may be available at the interface to the billing system to meet the requirements of the Billing System (BS), these are outside of the scope of 3GPP standardization.

# 6.1.3.2 CDR triggers

The generation of the SMS related CDRs is based on reception of Charging Data Request[Event] messages transferred from the SMS node to the CDF. One CDR is created in the CDF for each Charging Data Request[Event] message received.

# 6.1.3.3 SC-SMO CDR content

The content of SC-SMO CDR is defined in the table 6.1.3.3.1.

Table 6.1.3.3.1: SC-SMO record

Field	Category	Description
Record Type	M	SMS-SC SMS originated.
SMS Node Address	М	This field holds the address (e.g. E.164) of the SMS-service centre sending the
		Charging Data Request used for producing the record. (SMSC Address)
Originator Info Originator IMSI	Ом	This field is a grouped field and holds information on originator of the SM.  This field holds the IMSI of the subscriber sending the short message, in case
_	Ом	of Mobile Originating message, if available.
Originator MSISDN	Ос	This field holds the primary MSISDN of the subscriber sending the message, if available.
Originator Other		This field holds the address of the originator of the SM, when different from
Address	Ом	IMSI and MSISDN, if available: e.g. email, short code. Multiple addresses may be carried.
Originator SCCP Address	Ос	This field holds the SCCP calling address used to receive the SM at the SMS node, when applicable.
Originator Received		This field holds the original, unmodified address of the originator of the SM, as
Address	Ос	received by the SMS node, in case address manipulation (such as number plan corrections) have been applied in the SMS node.
SM Originator		This field contains information describing the interface on which the SM was
Interface		received by the SMS node.  In case the charging event is for application to person messaging or for
	Ом	application to application messaging (see clause 5.1.1) this field holds the identification of the application sending the SM.
SM Originator Protocol Id	Ос	This field holds the TP-PROTOCOL-ID (TP-PID) as defined in TS 23.040 [7] describing the protocol used for the SM by originator.
Recipient Info		This field is a grouped field and holds recipient information for the SM.
	Ом	Multiple occurrences of this field are allowed in case:
		- multiple recipients are associated with the charged event and - all other charging information is identical for all recipients.
Recipient IMSI		This field holds the IMSI of the recipient of the SM, as received by the SMS
. 100/p10/11 111/0	Oc	Node, if available.
Recipient MSISDN	Ос	This field holds the MSISDN of the recipient of the SM, as received by the SMS Node, if available.
Recipient Other Address	Oc	This field holds the address of the recipient of the SM, as received by the SMS Node, when different from IMSI and MSISDN, if available: e.g. email, short code, external identifier. Multiple addresses may be carried.
Recipient Received Address	Ос	This field holds the original, unmodified address of the recipient of the SM, as received by the SMS node, in case address manipulation (such as number plan corrections) have been applied in the SMS node.
SM Destination		This is a structured field containing information describing the interface on
Interface		which the SM is to be delivered (i.e. the next hop).
	Ом	In case the charging event is for person to application messaging or for application to application messaging (see clause 5.1.1) this field holds the identification of the application.
Served IMEI	Oc	The field holds IMEI or IMEISV of the UE, if available
Event Time stamp	М	This field holds the timestamp of when the submitted SM arrived at the SMS-SC.
Message Reference	М	This field holds the identity used to identify an SM in the SMS node associated with entity that submitted it, and corresponds to the TP-Message-Reference (TP-MR) as defined in TS 23.040 [7].
SM Total Number	Oc	This field holds the total number of short messages when this SM is part of concatenated short message. This field is present only in case of concatenated short message.
SM sequence Number	Oc	This field holds the sequence number of this SM within the concatenated short message when applicable. This field is present only in case of concatenated
		short message.
Message size	Ос	This field holds the length of the user data part of the SM, and corresponds to the TP-User-Data-Length (TP-UDL) as defined in TS 23.040 [7].
Message Class	Ом	Used as defined in TS 32.270 [13]. It is implementation dependent the value selected for a specific transaction.
1	I	position for a opposition transaction.

Field	Category	Description
SM Delivery Report Requested	Ос	This field holds indication whether a delivery report is requested by the SM originator, and corresponds to the TP-Status-Report-Request (TP-SRR) as defined in TS 23.040 [7].
SM Data Coding Scheme	Ом	This field holds the data coding scheme used within the SM. The information to populate this field is obtained from TP-DCS header.
SM Message Type	Ом	This field identifies the message that triggered the generation of charging information.
SM Reply Path Requested	Ос	This field holds an indication of whether a reply SM to an original SM shall follow the same path as identified by the TP-Reply-Path (TP-RP) flag.
SM User Data Header	Ос	This field carries the user data header extracted from the user data of the SM. The user data header (TP-UDH) is specified in TS 23.040 [7]
User Location Info	Ос	This field holds the information about the location of the subscriber as defined in TS 29.061 [203] "3GPP-User-Location-Info"during the SMS transaction, in case of Mobile Originating message, if available. "NCGI", "5GS TAI", "5GS TAI and NCGI", "NG-RAN Node ID" and "5GS TAI and NG-RAN Node ID" values are applicable.
RAT Type	Oc	This field holds the Radio Access Technology (RAT) type used for the SMS transaction, in case of Mobile Originating message, if available.
UE Time Zone	Ос	This field indicates the offset between universal time and local time in steps of 15 minutes of where the UE currently resides, in case of Mobile Originating message, if available.
SMS Result	С	The field holds the result of the attempted SM submission, if unsuccessful.
Record extensions	Oc	A set of network/ manufacturer specific extensions to the record, when available.

# 6.1.3.4 SC-SMT CDR content

The content of SC-SMT CDR is defined in table 6.1.3.4.1.

Table 6.1.3.4.1: SC-SMT record

Field	Category	Description
Record Type	М	SMS-SC SMS Terminated.
SMS Node Address	М	This field holds the address (e.g. E.164) of the SMS-service centre sending the Charging Data Request used for producing the record. (SMSC Address).
Recipient Info	Ом	This field is a grouped field and holds information on the recipient for the SM.
Recipient IMSI	Ом	The IMSI of the subscriber the short message was delivered to, in case of
		Mobile Terminating message, if available.
Recipient MSISDN	Ос	The primary MSISDN of the subscriber the short message was delivered to, if available.
Recipient Other	Ос	This field holds the address of the recipient of the SM, when different from IMSI
Address		and MSISDN, if available: e.g. email, short code. Multiple addresses may be
		carried.
		This field holds the external identifier of the recipient of the SM, when the SM is to be delivered for Device Trigger, if available.
Recipient SCCP	Oc	This field holds the SCCP called address used by the SMS node to onward
Address		deliver the SM.
Recipient Received	Oc	This field holds the original, unmodified address of the recipient of the SM, as
Address		received by the SMS node, in case address manipulation (such as number plan
2115		corrections) have been applied in the SMS node.
SM Destination Interface	Ом	This is a structured field containing information describing the interface on
interface		which the SM was requested to be delivered (i.e. the next hop).  In case the charging event is for person to application messaging or for
		application to application messaging (see clause 5.1.1) this field holds the
		identification of the application.
		In case the SM is for Device Trigger, thisfield is not present.
SM Recipient	Oc	This field holds the TP-PROTOCOL-ID (TP-PID) as defined in TS 23.040 [7].
Protocol Id		In case the SM is for Device Trigger, this field holds the "Device Triggering"
		Short Message code".
Originator Info	Ом	This field is a grouped field and holds information on the originator of the SM, if
		available.
Originator IMSI	Ом	This field holds the IMSI of the subscriber originator of the SM, if available.
Originator MSISDN	Oc	This field holds the MSISDN of the subscriber originator of the SM, if available.
Originator Other Address	Ом	This field holds the address of the originator of the SM, when different from IMSI and MSISDN, if available: e.g. short-code. Multiple addresses may be carried.
		In case the SM is for Device Trigger, this field holds the SME address of the
		Service Capability Server that is requesting a device trigger to the UE as
		specified in TS 29.337 [18].
Originator Received	Oc	This field holds the original, unmodified address of the originator of the SM, as
Address		received by the SMS node, in case address manipulation (such as number plan
		corrections) have been applied in the SMS node.
SM Originator	Oc	This field contains information describing the interface on which the SM was
Interface		received by the SMS node.
		In case the charging event is for application to person messaging or for
		application to application messaging (see clause 5.1.1) this field holds the identification of the application sending the SM.
		In case the SM is for Device Trigger, thisfield is not present.
Served IMEI	O <sub>C</sub>	The field holds IMEI or IMEISV of the UE, if available.
Submission Time	Oc	This field holds the timestamp of when the submitted SM arrived at the
Submission Time	00	originating SMS Node. The information to populate this field is obtained from the TP-Service-Center-Time-Stamp (TP-SCTS) as defined in TS 23.040 [7].
Event Time stamp	М	This field holds the timestamp of result (successful or unsuccessful) of SM
		delivery: last result in case of multiple retries.
SM Priority	Ос	This field holds any priority information associated with an SM, as defined in TS
		23.040 [7].
Message Reference	Ом	This field holds the identity used to identify an SM in the SMS node associated
		with entity that submitted it, and corresponds to the TP-Message-Reference
		(TP-MR) as defined in TS 23.040 [7]. This information is only applicable to
OM Tatal Nice 1	_	delivery report charging procedures.
SM Total Number	Oc	This field holds the total number of short messages when this SM is part of
		concatenated short message. This field is present only in case of concatenated short message.
SM Sequence Number	Oc	This field holds the sequence number of this SM within the concatenated short
Own Deducting Mailing	Oc.	message when applicable. This field is present only in case of concatenated
		short message.
<u> </u>	I	

Field	Category	Description
Message size	Oc	This field holds the length of the user data part of the SM, and corresponds to the TP-User-Data-Length (TP-UDL) as defined in TS 23.040 [7].
Message Class	Ом	Used as defined in TS 32.270 [13]. It is implementation dependent the value selected for a specific transaction.
SM Delivery Report Requested	Ос	This field holds indication whether a delivery report was requested by the SM originator, and corresponds to the TP-Status-Report-Indication (TP-SRI) as defined in TS 23.040 [7].
SM Data Coding Scheme	Ом	This field holds the data coding scheme used within the SM. The information to populate this field is obtained from TP-DCS header.
SM Message Type	Ом	This field identifies the message that triggered the generation of charging information.
SM Reply Path Requested	Ос	This field holds an indication of whether a reply SM to an original SM was requested to follow the same path as identified by the TP-Reply-Path (TP-RP) flag.
SM User Data Header	O <sub>c</sub>	This field carries the user data header extracted from the user data of the SM. The user data header (TP-UDH) is specified in TS 23.040 [7].
SM Status	Ос	This field holds the information from the TP-Status field in a Status-Report TPDU. This information is only applicable to delivery report charging procedures.
SM Discharge Time	Ос	This field holds the time associated with the event being reported in the SM Status field. This information is only applicable to delivery report charging procedures.
User Location Info	Ос	This field holds the information about the location of the subscriber as defined in TS 29.061 [203] "3GPP-User-Location-Info",during the SMS transaction, in case of Mobile Terminating message, if available. "NCGI", "5GS TAI", "5GS TAI and NCGI", "NG-RAN Node ID" and "5GS TAI and NG-RAN Node ID" values are applicable.
RAT Type	Ос	This field holds the Radio Access Technology (RAT) type as defined in TS 29.061 [203] "3GPP-RAT-type", used for the SMS transaction, in case of Mobile Terminating message, if available.  "NG-RAN" value is applicable.
UE Time Zone	Ос	This field indicates the offset between universal time and local time in steps of 15 minutes of where the UE currently resides, in case of Mobile Terminating message, if available.
SMS Result	С	The field holds the result of the attempted SM delivery, if unsuccessful.
SM Device Trigger information	Ос	This field holds the set of information related to SMS submission to SMS-SC for Device Trigger.
SM DT Reference Number	Ос	This field holds the Reference Number related to the device trigger request, if available.
SMS Application Port ID	Oc	This field holds the Application Port ID of the triggering application for the device trigger request, if available.
Record extensions	Ос	A set of network/ manufacturer specific extensions to the record, when available.

# 6.1.3.5 SC-DVT-T4 CDR content

The content of SC-DVT-T4 CDR is defined in the table 6.1.3.5.1.

Table 6.1.3.5.1: SC-DVT-T4 record

Field	Category	Description
Record Type	M	Device Trigger over T4.
SMS Node Address	М	This field holds the address (e.g. E.164) of the SMS-service centre sending the Charging Data Request used for producing the record. (SMSC Address)
Event Time stamp	М	This field holds the timestamp of when the Device Trigger request arrived at the SMS-SC.
Originator Info	Ом	This field is a grouped field and holds information on originator of the Device Trigger.
Originator Other Address	Ом	This field holds the SME address of the Service Capability Server that is requesting a device trigger to the UE as specified in TS 29.337 [18],
Recipient Info	Ом	This field is a grouped field and holds recipient information for the SM to be delivered.
Recipient IMSI	Ом	This field holds the IMSI of the recipient of the SM to be delivered for Device Trigger, as received in the User Identifier from MTC-IWF, specified in TS 29.337 [18].
Recipient MSISDN	Oc	This field holds the MSISDN of the recipient of the SM to be delivered for Device Trigger, as received in the User Identifier from MTC-IWF, specified in TS 29.337 [18], if available.
Recipient Other Address	Oc	This field holds the the external identifier of the recipient of the SM to be delivered for Device Trigger, as received in the User Identifier from MTC-IWF, specified in TS 29.337 [18], if available.
SM Device Trigger Indicator	Oc	This field holds indication on the device trigger submission to SMS-SC: trigger, replace or recall.
SM Device Trigger information	Ос	This field holds the set of information related to Device Trigger submission to SMS-SC.
MTC IWF Address	Oc	This field holds the MTC IWF address from which device trigger is received.
SM DT Reference Number	Ос	This field holds the Reference Number related to the device trigger request, if available.
SM Old DT Reference Number	Ос	This field holds the Reference Number related to the device trigger intended to be replaced or recalled in the request. This information element shall be present if SM Device Trigger Indicator is recall or replace.
SM Serving Node	Ос	This field holds the serving node identity, i.e. SGSN/MME/MSC identity serving the UE, as received from MTC-IWF, if available.
SM DT Validity Period	O <sub>c</sub>	This field holds the validity period of the device trigger request, if available.
SM DT Priority Indication	Ос	This field holds the priority of the device trigger request, if available.
SMS Application Port ID	Ос	This field holds the Application Port ID of the triggering application for the device trigger request, if available.
Result	М	This field holds the result of Device Trigger request to SMS-SC
Record extensions	Ос	A set of network/ manufacturer specific extensions to the record, when available.

# 6.1.3.6 SC-SMO-T4 CDR content

The content of SC-SMO-T4 CDR is defined in the table 6.1.3.6.1.

Table 6.1.3.6.1: SC-SMO-T4 record

Field	Category	Description
Record Type	M	SMS originated via T4.
SMS Node Address	М	This field holds the address (e.g. E.164) of the SMS-service centre sending the Charging Data Request used for producing the record. (SMSC Address)
Originator Info	Ом	This field is a grouped field and holds information on originator of the SM.
Originator IMSI	Ом	This field holds the IMSI of the subscriber sending the short message, if available.
Originator SCCP Address	Ос	This field holds the SCCP calling address used to receive the SM at the SMS node, when applicable.
SM Originator Protocol Id	Ос	This field holds the TP-PROTOCOL-ID (TP-PID) as defined in TS 23.040 [7] describing the protocol used for the SM by originator.
Recipient Info	Ом	This field is a grouped field and holds recipient information for the SM.
Recipient Other Address	Oc	This field holds the SME address of the SCS/AS, recipient of the SM, as received by the SMS-SC.
Served IMEI	Oc	The field holds IMEI or IMEISV of the UE, if available
Event Time stamp	М	This field holds the timestamp of when the submitted SM arrived at the SMS-SC.
Message Reference	М	This field holds the identity used to identify an SM in the SMS node associated with entity that submitted it, and corresponds to the TP-Message-Reference (TP-MR) as defined in TS 23.040 [7].
Message size	Ос	This field holds the length of the user data part of the SM, and corresponds to the TP-User-Data-Length (TP-UDL) as defined in TS 23.040 [7].
Message Class	Ом	Used as defined in TS 32.270 [13]. It is implementation dependent the value selected for a specific transaction.
SM Delivery Report Requested	Ос	This field holds indication whether a delivery report is requested by the SM originator, and corresponds to the TP-Status-Report-Request (TP-SRR) as defined in TS 23.040 [7].
SM Data Coding Scheme	Ом	This field holds the data coding scheme used within the SM. The information to populate this field is obtained from TP-DCS header.
SM Message Type	Ом	This field identifies the message that triggered the generation of charging information, indicating "MO-SMS via T4 submission"
SM Reply Path Requested	Ос	This field holds an indication of whether a reply SM to an original SM shall follow the same path as identified by the TP-Reply-Path (TP-RP) flag.
SM User Data Header	Ос	This field carries the user data header extracted from the user data of the SM. The user data header (TP-UDH) is specified in TS 23.040 [7]
User Location Info	Ос	This field holds the information about the location of the subscriber during the SMS transaction, if available.
RAT Type	Oc	This field holds the Radio Access Technology (RAT) type used for the SMS transaction, if available.
UE Time Zone	Ос	This field indicates the offset between universal time and local time in steps of 15 minutes of where the UE currently resides, if available.
SMS Result	С	The field holds the result of the attempted SM submission, if unsuccessful.
MTC IWF Address	Oc	This field holds the MTC IWF address used by the SMS-SC for the Mobile Originating message transfer to the SCS/AS.
SMS Application Port ID	Ос	This field holds the Application Port ID of the Mobile Originating message handled by the SMS-SC.
External Identifier	Ом	This field holds the External Identifier associated to the sender of the Mobile Originated short message, if available.
Record extensions	Ос	A set of network/ manufacturer specific extensions to the record, when available.

# 6.1.3.7 ISM-SMO CDR content

The content of ISM-SMO CDR is defined in the table 6.1.3.7.1.

Table 6.1.3.7.1: ISM-SMO record

Field	Category	Description
Record Type	M	IP-SM-GW SMS originated.
SMS Node Address	М	This field holds the address of the IP-SM-GW sending the Charging Data
	IVI	Request used for producing the record.
Originator Info	Ом	This field and sub-fields are described in table 6.1.3.3.1
Recipient Info	Ом	This field and sub-fields are described in table 6.1.3.3.1
Subscriber Equipment	Oc	This field holds the subscriber equipment information.
Number	Oc	
Event Time stamp	M	Described in table 6.1.3.3.1
Message Reference	M	Described in table 6.1.3.3.1
SM Total Number	Oc	Described in table 6.1.3.3.1
SM sequence Number	Oc	Described in table 6.1.3.3.1
Message size	Ос	Described in table 6.1.3.3.1
Message Class	Ом	Described in table 6.1.3.3.1
SM Delivery Report	Oc	Described in table 6.1.3.3.1
Requested	OC	
SM Data Coding Scheme	Ом	Described in table 6.1.3.3.1
SM Message Type	Ом	Described in table 6.1.3.3.1
SM Reply Path	Oc	Described in table 6.1.3.3.1
Requested	Οĉ	
SM User Data Header	Oc	Described in table 6.1.3.3.1
SMS Result	С	Described in table 6.1.3.3.1
User Location Info	Ос	Described in table 6.1.3.3.1
RAT Type	Oc	Described in table 6.1.3.3.1
UE Time Zone	Oc	Described in table 6.1.3.3.1
PDP Address	Oc	This field holds the IP address used by the subscriber for the SMS transaction.
User Session Id	Oc	This field holds the session identifier. For a SIP session the Session-ID
		contains the SIP Call ID.
Number Portability	Oc	This field includes information on number portability after DNS/ENUM request
routing information		from S-CSCF in the sms originator user's home network.
Carrier Select routing	Oc	This field includes information on carrier select after DNS/ENUM request from
information		S-CSCF in the sms originator user's home network.
Record extensions	Ос	A set of network/ manufacturer specific extensions to the record, when
		available.

### 6.1.3.8 ISM-SMT CDR content

The content of ISM-SMT CDR is defined in table 6.1.3.8.1.

Table 6.1.3.8.1: ISM-SMT record

Field	Category	Description
Record Type	M	IP-SM-GW SMS Terminated.
SMS Node Address	М	This field holds the address of the IP-SM-GW sending the Charging Data
		Request used for producing the record.
Recipient Info	Ом	This field and sub-fields are described in table 6.1.3.4.1, except for Device
		trigger which is not applicable.
Originator Info	Ом	This field and sub-fields are described in table 6.1.3.4.1, except for Device
		trigger which is not applicable.
Subscriber Equipment	Oc	This field holds the subscriber equipment information.
Number		
Submission Time	Oc	Described in table 6.1.3.4.1
Event Time stamp	M	Described in table 6.1.3.4.1
SM Priority	Ос	Described in table 6.1.3.4.1
Message Reference	Ом	Described in table 6.1.3.4.1
SM Total Number	Ос	Described in table 6.1.3.4.1
SM Sequence Number	Ос	Described in table 6.1.3.4.1
Message size	Oc	Described in table 6.1.3.4.1
Message Class	Ом	Described in table 6.1.3.4.1
SM Delivery Report	Oc	Described in table 6.1.3.4.1
Requested		
SM Data Coding	Ом	Described in table 6.1.3.4.1
Scheme		
SM Message Type	Ом	Described in table 6.1.3.4.1
SM Reply Path	Ос	Described in table 6.1.3.4.1
Requested		
SM User Data Header	Ос	Described in table 6.1.3.4.1
SM Status	Ос	Described in table 6.1.3.4.1
SM Discharge Time	Ос	Described in table 6.1.3.4.1
SMS Result	С	Described in table 6.1.3.4.1
User Location Info	Oc	Described in table 6.1.3.4.1
RAT Type	Oc	Described in table 6.1.3.4.1
UE Time Zone	Oc	Described in table 6.1.3.4.1
PDP Address	Ос	This field holds the IP address used by the subscriber for the SMS transaction.
User Session Id	Ос	This field holds the session identifier. For a SIP session the Session-ID
		contains the SIP Call ID.
Number Portability	Ос	This field includes information on number portability after DNS/ENUM request
routing information		from S-CSCF in the sms recipient user's home network.
Carrier Select routing	Ос	This field includes information on carrier select after DNS/ENUM request from
information		S-CSCF in the sms recipient user's home network.
Record extensions	Ос	A set of network/ manufacturer specific extensions to the record, when
		available.

# 6.2 Data description for SMS online charging

## 6.2.1 R₀ message contents

#### 6.2.1.0 Introduction

The SMS node generates Debit / Reserve Units information that can be transferred from the CTF to the OCF. For this purpose, SMS online charging utilizes the *Debit Units and Reserve Units* procedure that is specified in the 3GPP Debit / Reserve Units operation in TS 32.299 [4].

The SMS node generates refund information that can be transferred from the CTF to the OCF. For this purpose, it uses REFUND procedure defined in IETF RFC 4006 [12] with extended AVPs.

The *Debit / Reserve Units* procedure employs the *Debit / Reserve Units Request* and *Debit / Reserve Units Response* messages.

The Refund Account procedure employs the Debit Units Request (Refund Account) request and response messages.

Table 6.2.1.0.1 describes the use of these messages for SMS online charging.

Table 6.2.1.0.1: SMS online charging messages contents

Command-Name	Source	Destination
Debit / Reserve Units Request	CTF	ocs
Debit / Reserve Units Response	ocs	CTF

This clause describes the different fields used in the Debit / Reserve Units Request and Debit / Reserve Units Reponse messages and the category in the tables are used according to the charging data configuration defined in clause 5.4 of TS 32.240 [2].

Detailed descriptions of the fields are provided in TS 32.299 [4].

## 6.2.1.1 Summary of message formats

## 6.2.1.2 Structure for the Credit-Control message formats

### 6.2.1.2.1 Debit/Reserve Units Request message

Table 6.2.1.2.1.1 illustrates the basic structure of a *Debit / Reserve Units Request* message from SMS node as used for SMS online charging.

Table 6.2.1.2.1.1: Debit / Reserve Units Request message contents for SMS

Information Element	Category	Description			
Session Identifier	M	This field identifies the operation session.			
Originator Host	М	This field contains the identification of the source point of the operation.			
Originator Domain	M	This field contains the realm of the operation originator.			
Destination Domain	М	This field contains the realm of the operation destination.			
Operation Identifier	M	This field is a unique operation identifier.			
Operation Token	M	This field contains the service context, i.e. SMS charging.			
Operation Type	M	This field defines the transfer type: event for immediate event based charging and			
		initial, terminate for ECUR based charging.			
Operation Number	M	This field contains the sequence number of the transferred messages.			
Destination Host	Oc	This field contains the identification of the destination point of the operation.			
User Name	Oc	This field contains the identification of the source node.			
Origination State	Oc	Used for ECUR only.			
Origination Timestamp	Oc	This field contains the time when the operation is requested.			
Subscriber Identifier	Ом	This field contains the identification of the subscriber (i.e. MSISDN) that uses the			
		requested service.			
Termination Cause	Oc	This field contains information about the cause for termination of a Credit-Control			
		session. Used for terminating Credit-Control sessions in ECUR only.			
Requested-Action	Oc	This field contains the requested action, used for IEC only.			
Multiple Operation	O <sub>M</sub>	This field indicate the occurrence of multiple operations.			
Multiple Unit Operation	Oc	This field contains the parameter for the quota management.			
Subscriber Equipment Number	Oc	This field contains the identification of the user equipment used to access service.			
		Included if information is made available to the node.			
Proxy Information	Oc	This field contains the parameter of the proxy.			
Route Information	Oc	This field contains the parameter of the route.			
Service Information	O <sub>M</sub>	This field holds the SMS specific parameter and is described in clause 6.3.			

#### 6.2.1.2.2 Debit / Reserve Units Response message

Table 6.2.1.2.2.1 illustrates the basic structure of a Debit / Reserve Units Response message as used for SMS charging. This message is always used by the OCS as specified below, independent of the receiving SMS node and the operation type that is being replied to.

Table 6.2.1.2.2.1: Debit / Reserve Units Response message contents for SMS

Information Element	Category	Description
Session Identifier	М	This field identifies the operation session.
Operation Result	M	This field identifies the result of the operation.
Originator Host	М	This field contains the identification of the source point of the operation.
Originator Domain	M	This field contains the realm of the operation originator.
Operation Identifier	М	This field is a unique operation identifier.
Operation Type	M	This field defines the transfer type: event for event based charging and start, interim,
		stop for session based charging.
Operation Number	M	This field contains the sequence number of the transferred messages.
Operation Failover	-	Not used for SMS in 3GPP.
Multiple Unit Operation	Oc	This field contains the parameter for the quota management. Used in IEC for refund
		purpose and in ECUR.
Operation Failure Action	Oc	This field defines the resulting operation at the SMS node if a failure has occurred at
		the OCS for ECUR.
Operation Event Failure Action	$O_{C}$	This field defines the resulting operation at the SMS node if a failure has occurred at
		the OCS for IEC.
Redirection Host	O <sub>C</sub>	
Redirection Host Usage	Oc	
Redirection Cache Time	O <sub>C</sub>	
Proxy Information	Oc	This field contains the parameter of the proxy.
Route Information	Oc	This field contains the parameter of the route.
Failed parameter	Oc	This field contains missing and/or unsupported parameter that caused the failure.
Service Information	Oc	This field contains SMS specific information.

Editor's Note: The mechanism to carry refund information is For Future Study.

# 6.2a Data description for SMS converged charging

## 6.2a.1 Message contents

#### 6.2a.1.1 General

The Charging Data Request and Charging Data Response are specified in TS 32.290 [57] and include charging information. The Charging Data Request can be of type [Event, Initial, Termination].

Table 6.2a.1.1.1 describes the use of these messages for converged charging.

Table 6.2a.1.1.1: Converged charging messages reference table

Message	Source	Destination
Charging Data Request	SMSF	CHF
Charging Data Response	CHF	SMSF

The following clauses describe the different fields used in the Charging Data messages and the category in the tables is used according to the charging data configuration defined in clause 5.4 of TS 32.240 [2].

### 6.2a.1.2 Structure for the converged charging message formats

### 6.2a.1.2.1 Charging Data Request message

Table 6.2a.1.2.1.1 illustrates the basic structure of a Charging Data Request message as used for SMS converged charging.

Table 6.2a.1.2.1.1: Charging Data Request message contents

Information Element	Category	Description	
Session Identifier	Oc	Described in TS 32.290 [57]	
Subscriber Identifier	Ом	Described in TS 32.290 [57]	
NF Consumer Identification	M	Described in TS 32.290 [57]	
NF Functionality	M	Described in TS 32.290 [57]	
NF Name	Oc	Described in TS 32.290 [57]	
NF Address	Oc	Described in TS 32.290 [57]	
NF PLMN ID	Oc	Described in TS 32.290 [57]	
Invocation Timestamp	M	Described in TS 32.290 [57]	
Invocation Sequence Number	M	Described in TS 32.290 [57]	
Retransmission Indicator	-	This field is not applicable.	
One-time Event	O <sub>C</sub>	Described in TS 32.290 [57]	
One-time Event Type	O <sub>C</sub>	Described in TS 32.290 [57]	
Service Specification Information	Oc	Described in TS 32.290 [57]	
Notify URI	Oc	This field is not applicable.	
Triggers	Ос	This field is described in TS 32.290 [57] and holds the SMS specific triggers described in clause 5.x	
Multiple Unit Usage	Oc	This field is present when the number of units is beyond one (i.e. more than one SMS)	
Rating Group	M	Described in TS 32.290 [57]	
Requested Unit	Oc	Described in TS 32.290 [57]	
Used Unit Container	Oc This field holds SMS charging information when more than one SMS. It may have multiple occurrences.		
SMS Charging Information	Ом	This field holds the SMS specific information described in clause 6.5.2	

#### 6.2a.1.2.2 Charging Data Response message

Table 6.2a.1.2.2.1 illustrates the basic structure of a Charging Data Response message as used for SMS converged charging.

Table 6.2a.1.2.2.1: Charging Data Response Message Contents

Information Element	Category	Description
Session Identifier	Oc	Described in TS 32.290 [57]
Invocation Timestamp	M	Described in TS 32.290 [57]
Invocation Result	Oc	Described in TS 32.290 [57]
Result code	Oc	Described in TS 32.290 [57]
Failed parameter	Oc	Described in TS 32.290 [57]
Failure Handling	Oc	Described in TS 32.290 [57]
Invocation Sequence Number	M	Described in TS 32.290 [57]
Session Failover	Oc	Described in TS 32.290 [57]
Triggers	Oc	This field is not applicable.
Multiple Unit information	Oc	This field is applicable for ECUR.
Result Code	Oc	Described in TS 32.290 [57]
Rating Group	Ом	Described in TS 32.290 [57]
Granted Unit	Oc	Described in TS 32.290 [57]
Validity Time	Oc	Described in TS 32.290 [57]

## 6.2a.2 Ga message contents

Refer to clause 5.4.4.

## 6.2a.3 CDR description on the B<sub>sm</sub> interface

#### 6.2a.3.1 General

This clause describes the CDR content and format generated for SMS converged charging.

The following tables provide a brief description of each CDR parameter. The category in the tables is used according to the charging data configuration defined in clause 5.4 of TS 32.240 [2]. Full definitions of the CDR parameters, sorted by the name in alphabetical order, are provided in TS 32.298 [3].

#### 6.2a.3.2 SMS charging CHF CDR data

If enabled, CHF CDRs for SMS charging shall be produced for SMS chargeable events.

The fields of SMS charging CHF CDR are specified in table 6.2x.3.2.1.

Table 6.2a.3.2.1: SMS charging CHF record data

Field	Category	Description
Record Type	М	Described in TS 32.298 [3]
Recording Network Function ID	$O_{M}$	Described in TS 32.298 [3]
Subscriber Identifier	М	This field holds the 5G Subscription Permanent Identifier (SUPI) of the served party.
NF Consumer Information	М	This field holds the information of the SMSF that used the charging service.
NF Functionality	М	This field contains the function of the node (i.e. SMSF)
NF Name	O <sub>C</sub>	This field holds the name of the SMSF used.
NF Address	O <sub>C</sub>	This fields holds the IP Address of the SMSF used.
NF PLMN ID	Oc	This field holds the PLMN identifier (MCC MNC) of the SMSF.
Triggers	O <sub>C</sub>	This field is described in TS 32.298 [3] and holds the SMS specific triggers described in clause 5.x
List of Multiple Unit Usage	O <sub>M</sub>	This field is present when the number of units is beyond one (i.e. more than one SMS)
Record Opening Time	O <sub>C</sub>	Described in TS 32.298 [3]
Duration	М	Described in TS 32.298 [3]
Record Sequence Number	С	Described in TS 32.298 [3]
Cause for Record Closing	М	Described in TS 32.298 [3]
Local Record Sequence Number	O <sub>M</sub>	Described in TS 32.298 [3]
Record Extensions	O <sub>C</sub>	Described in TS 32.298 [3]
SMS Charging Information	Ом	This field holds the SMS specific information defined in clause 6.x

# 6.3 SMS charging specific parameters

# 6.3.1 Definition of the SMS charging information

## 6.3.1.1 SMS charging information assignment for Service Information

The components in the Service-Information that are use for SMS charging can be found in table 6.3.1.1.1

Table 6.3.1.1.1: Service-Information used for SMS Charging

Information Element	Category	Description
Service Information	Ом	This is a structured field and holds the 3GPP specific parameter as defined in TS 32.299 [4]. For SMS Charging the SMS-Information and selected parameters of MMS Information, PS-Information and IMS information are used.
SMS Information	Ом	This is a structured field and holds the SMS specific parameters. The details are defined in table 6.3.1.2.
MMS Information	Ом	This is a structure field and the following parameters are specific to SMS. The complete structure is defined in TS 32.270 [13]
Originator Address	Ом	This field holds the address of the originator of the SM. This is typically an E.164 number or a short-code. Multiple addresses may be carried if additional information is available, e.g. IMSI and E.164 number.  This field holds the SME address of the SCS requesting a device trigger to the UE as specified in TS 29.337 [18], in case of SM for Device Trigger.
Submission Time	Oc	This field holds the timestamp of when the submitted SM arrived at the originating SMS Node. The information to populate this field is obtained from the TP-Service-Center-Time-Stamp (TP-SCTS) as defined in TS 23.040 [7]. If a refund or retransmission is required, the timestamp carries the timestamp associated with the original submitted SM.
Priority	Oc	This field holds any priority information associated with an SM. Applicable to terminating procedures only. Priority handling is defined in TS 23.040 [7]. The value "low" is not applicable.
Message Id	Ом	This field carries the identity used to identify an SM in the SMS node associated with entity that submitted it. The information to populate this field is obtained from the TP-Message-Reference (TP-MR) as defined in TS 23.040 [7].
Message Size	Ом	This field carries the length of the user data part of the SM. The information to populate this field is obtained from the TP-User-Data-Length (TP-UDL) as defined in TS 23.040 [7]
Message Class	Ом	Used as defined in TS 32.270 [13]. It is implementation dependent the value selected for a specific transaction.
Delivery Report Requested	Oc	This field indicates whether a delivery report is requested by the SM originator. The information to populate this field is obtained from the TP-Status-Report-Request (TP-SRR) as defined in TS 23.040 [7]
PS Information	Oc	This is a structured field and the following parameters are specific to SMS. The complete structure is defined in TS 32.251 [10].
PDP Address	Oc	This field holds the IP address used by the subscriber for the SMS transaction. Included if the SMS node is the IP-SM-GW.
3GPP User Location Info	Ос	This field holds the information about the location of the subscriber as defined in TS 29.061 [203] "3GPP-User-Location-Info", during the SMS transaction. "NCGI", "5GS TAI", "5GS TAI and NCGI", "NG-RAN Node ID" and "5GS TAI and NG-RAN Node ID" values are applicable.
3GPP RAT Type	Oc	This field holds information about the radio access technology as defined in TS 29.061 [203] "3GPP-RAT-type", used for the SMS transaction.  "NG-RAN" value is applicable.
MS Time Zone	Oc	This field indicates the offset between universal time and local time in steps of 15 minutes of where the MS currently resides.
User Equipment Info	Oc	This field holds the identification of the terminal (IMEI or IMEISV)
IMS Information	Oc	This is a structured field and the following parameters are specific to SMS. The complete structure is defined in TS 32.260 [15].
User Session Id	Oc	This field holds the session identifier. For a SIP session the Session-ID contains the SIP Call ID.
Number Portability routing information	Oc	This field includes information on number portability after DNS/ENUM request from S-CSCF in the calling user's home network.
Carrier Select routing information	Oc	This field includes information on carrier select after DNS/ENUM request from S-CSCF in the calling user's home network.

# 6.3.1.2 Definition of the SMS Information

The components in the SMS Information that are used for SMS charging can be found in table 6.3.1.2.1

Table 6.3.1.2.1: SMS Information used for SMS Charging

SMS Node  Ou Identifies the SMS Node as IP-SM-GW or SMS Router or a combined IP-SM-GW / SMS Router or as SMS-SC.  SM Client Address  Ou This field holds the address of the SMS node to which the charging system is connected to. This may be the same as the SMS-CAddress field.  Originator SCCP Address  Originator Received Address  Origi	Information Element	Category	Description
SM-GW / SMS Router or as SMS-SC.  SM Client Address  Out in the field holds the address of the SMS node to which the charging system is connected to. This may be the same as the SMSC Address field.  Originator SCCP Address  Originator Received Address  Recipient Info  Originator Received Address  Recipient Info  Originator Received Address  Recipient Info  Originator Received Address  Originator Received Address  Originator Received Address  Recipient Info  Originator Received Address  Recipient Address  Recipient Address  Originator Received Address  Recipient Address  Originator Received Address  Recipient Received Address  Originator Received Received Address Address Received Rec	SMS Node		
Onginator SCCP Address Orginator SCCP Address Orginator SCCP Address Orginator Received Address Description orgination orgination orgination orgination of the orginator of the SMS node. This is typically an E-164 number or a short-code. Multiple addresses may be carried if additional information is available, e.g. IMSI and E-164 number.  This field holds the recipient information for the SM. Each occurrence of this field dense and information is available, e.g. IMSI and E-164 number.  Multiple occurrences of this field are allowed in case:  - multiple recipients are associated with the charged event and - all other charging information is dentical for all recipients.  In case the SM contains a Delivery Report, and secretized in clause 5.3.2.3, this field identifies the recipient of this Delivery Report. This recipient information shall correspond to the orginator information of the message that triggered this Delivery Report, and secretized in additional information is available, e.g. short-code, IMISI, E-164 number, long/short code of the SCS/AS, or external identifier for Device Trigger.  Recipient Received Address  Recipient SCCP Address  Complete the Science of the Science and public addresses may be carried if additional information is available, e.g. short-code, IMISI, e.g. the recipient of the SM, as received by the SMS node, in case address manipulation (such as number plan corrections) have been applied in the SMS node. This is typically an E-164 number or a short-code and public the SMS node to onward deliver the SM. Only present if SMSIP is not used for the outward connection.  SM Destination Interface  Orginator Interface  Orginator Interface  O		<u> </u>	SM-GW / SMS Router or as SMS-SC.
Originator SCCP Address Originator SCCP Address Originator Received Address Recipient Info Originator Received Address Recipient Info Originator Received Address Originator Received Originator Recei	SM Client Address	Ом	
Originator Received Address Oc. This field holds the original, unmodified address of the originator of the SM, as received by the SMS node, in case address manipulation (such as number plan corrections) have been applied in the SMS node. This is typically an E.164 number or a short-code. Multiple addresses may be carried if additional information is available, e.g. IMSI and E.164 number.  Recipient Info Oc. This field holds recipient information for the SM. Each occurrence of this field are allowed in case:  - multiple recipients are associated with the charged event and - all other charging information is identicated with the charged event and - all other charging information is identicated with the charged event and - all other charging information is identicated with the charged event and - all other charging information is identicated with the charged event and - all other charging information is identicated with the charged event and - all other charging information is identicated with the charged event and - all other charging information is identicated with the charged event and - all other charging information is identicated with the charged event and - all other charging information is identicated with the charged event and - all other charging information is identicated with the charged event and include addresses may be carried if additional information is wailable, e.g. short-code, IMSI, E.164 number, long/short code of the SCS/AS, or external identifier for Device Trigger.  Recipient Received Address  Co. This field holds the foriginal, unmodified address of the recipient of the SM, as received by the SMS node, in case address manipulation (such as number plan corrections) have been applied in the SMS node. This is typically an E.164 number or a short-code. Multiple addresses may be carried if additional information is available, e.g. short-code, IMSI, or E.164 number.  SM Destination Interface  Oc. This field holds the SCCP called address used by the SMS node to onward deliver the SM. Only present			
Originator Received Address  Originator Received Address  Sa received by the SMS node, in case address manipulation (such as number plan corrections) have been applied in the SMS node. This is typically an E. 164 number or a short-code. Multiple addresses may be carried if additional information is available, e.g., IMSI and E.164 number.  Recipient Info  Or This field holds the recipient information is available, e.g., IMSI and E.164 number.  Multiple occurrences of this field are allowed in case:  - multiple recipients are associated with the charged event and - all other charging information is identical for all recipients, in case the SM contains a Delivery Report, as described in clause 5.3.2.3, this field identifies the recipient of this Delivery Report. This recipient information shall correspond to the originator information of the message that triggered this Delivery Report. (Note 2)  Recipient Address  Or This field holds the address of the recipient of the SM. This is typically an E.164 number or a short-code, Multiple addresses may be carried if additional information is available, e.g., short-code, IMSI, E.164 number or a short-code. Address of the recipient of the SM. Address are received by the SMS node, or external identifier for Device Trigger.  Recipient Received  Address  Address  Address  Address  Address  Address  Address  Or This field holds the original, unmodified address of the recipient of the SM, as received by the SMS node, and such as number plan corrections) have been applied in the SMS node. This is typically an E.164 number or a short-code. Multiple addresses may be carried if additional information is available, e.g., short-code, IMSI, or E.164 number or a short-code. Multiple addresses may be carried if additional information is available, e.g., short-code, IMSI, or E.164 number or a short-code. Multiple addresses may be carried if additional information is available, e.g., short-code, IMSI, or E.164 number or a short-code. Multiple addresses may be carried if additional informa	Originator SCCP Address	Oc	
as received by the SMS node, in case address manipulation (such as number plan corrections) have been applied in the SMS node. This is typically an E.164 number or a short-code. Multiple addresses may be carried if additional information is available, e.g., IMSI and E.164 number.  Recipient Info  Oc. This field holds recipient information for the SM. Each occurrence of this field acrea allowed in case: - multiple recipients are associated with the charged event and - all other charging information is identicated with the charged event and - all other charging information is identicated for all recipients. In case the SM contains a Delivery Report, a described in clause 6.3.2.3, this field identifies the recipient of this Delivery Report. This recipient information shall correspond to the originator information of the message that information shall correspond to the originator information of the message that information is available, e.g. short-code, IMSI, E.164 number or a short-code. Multiple addresses may be carried if additional information is available, e.g. short-code, IMSI, E.164 number or a short-code. Address of the recipient of the SCS/AS, or external identifier for Device Trigger.  Recipient Received Address are ceived by the SMS node, in case address manipulation (such as number plan corrections) have been applied in the SMS node. This is typically an E.164 number or a short-code. IMSI, or E.164 number or a short-code. IMSI, or E.164 number or a short-code in the SCS/AS, or external identifier for Device Trigger.  Recipient SCCP Address Oc.  This field holds the SCCP called address used by the SMS node to more addressed to the state of the outber of the state of the outber of the stat			node. Only present if SMSIP is not used for the inward connection.
number plan corrections) have been applied in the SMS node. This is typically an E. 164 number or a short-code. Multiple addresses may be carried if additional information is available, e.g., IMSI and E. 164 number.  Recipient Info  Oc. This field holds the septient information is available, e.g., IMSI and E. 164 number.  Multiple occurrences of this field are allowed in case:  - multiple recipients are associated with the charged event and - all other charging information is identical for all recipients. In case the SM contains a Delivery Report, as described in clause 5.3.2.3, this field identifies the recipient of this Delivery Report. This recipient information shall correspond to the originator information shall be addressed by the recipient of the SM. This is typically an E.164 number or a short-code. Multiple addresses may be carried if additional information is available, e.g. short-code, IMSI, E.164 number, long/short code of the SCS/AS, or external identifier for Device Trigger.  Recipient Received Address  Address  Co. This field holds the original, unmodified address of the recipient of the SM, as received by the SMS node, in case address manipulation (such as number plan corrections) have been applied in the SMS node. This is typically an E.164 number or a short-code. Multiple addresses may be carried if additional information is available, e.g. short-code, IMSI, or E.164 number.  Recipient SCCP Address  Oc. This field holds the SCCP called address used by the SMS node to onward deliver the SM. Only present if SMSIP is not used for the outward connection.  SM Destination Interface  Od. This is a structured field containing information describing the interface on which the SMI is obtained in Tay 32.040 [7]. This field holds the identification of the application. (See also Note 3)  SM Protocol Id  Od. This field holds the Te-PROTOCOL-ID (TP-PID) as defined in TS	Originator Received Address	Oc	
International Content of the Conte			
Recipient Info Oct This field holds recipient information for the SM. Each occurrence of this field denotes a different recipient.  Multiple occurrences of this field are allowed in case: - multiple recipients are associated with the charged event and - all other of ranging information is identical for all recipients. In case the SM contains a Delivery Report, as described in clause 5.3.2.3, this field identifies the recipient of this Delivery Report. This recipient information shall correspond to the originator information of the message that triggered this Delivery Report. Report, as described in clause 5.3.2.3, this field identifies the recipient of this Delivery Report. This recipient information shall correspond to the originator information of the message that triggered this Delivery Report. (Note 2).  Recipient Address  Oct This field holds the address of the recipient of the SM. This is typically an E.164 number or a short-code. [MSIL, E164 number or a short-code, IMSIL, E164 number or a short-code, IMSIL, and the sumber plan corrections) have been applied in the SMS node. This is received by the SMS node, in case address of the recipient of the SM, as received by the SMS node, in case address manipulation (such as number plan corrections) have been applied in the SMS node. This is typically an E.164 number or a short-code. Multiple addresses may be carried if additional information is available, e.g. short-code, [MSIL, or E.164 number.]  Recipient SCCP Address  Oct This field holds the SCCP called address used by the SMS node to onward deliver the SM. Only present if SMSIP is not used for the outward connection.  SM Destination Interface  Om This is a structured field containing information describing the interface on which the SM is to be delivered (i.e. the next hop).  In case the charging event is for person to application messaging or for application to application to application of seasue 5.1.1) this field holds the identification of the application. (See also Note 3)  SM Protocol Id  Om This fiel			
Recipient Info  Oc This field holds recipient information for the SM. Each occurrence of this field denotes a different recipient.  Multiple occurrences of this field are allowed in case:  - multiple recipients are associated with the charged event and - all other charging information is identical for all recipients.  In case the SM contains a Delivery Report, as described in clause 5.3.2.3, this field identifies the recipient of this Delivery Report. This recipient information shall correspond to the originator information of the message that triggered this Delivery Report. Note 2)  Recipient Address  Oc This field holds the address of the recipient of the SM. This is typically an E.164 number or a short-code. Multiple addresses may be carried if additional information is available, e.g., short-code, IMSI, E.164 number, long/short code of the SCS/AS, or external identifier for Device Trigger.  Recipient Received Address  Address  Address  Address  Address  Address  Address  Oc This field holds the original, unmodified address of the recipient of the SM, as received by the SMS node, in case address manipulation (such as number plan corrections) have been applied in the SMS node. This is typically an E.164 number or a short-code, Multiple addresses may be carried if additional information is available, e.g. short-code, IMSI, or E.164 number or a short-code while plae address may be carried if additional information is available, e.g. short-code, IMSI, or E.164 number or a short-code, Multiple address may be carried if additional information is available, e.g. short-code, IMSI, or E.164 number or a short-code, Multiple address may be carried if additional information is available, e.g. short-code, IMSI, or E.164 number or a short-code, Multiple address may be carried if additional information is available, e.g. short-code, IMSI, or E.164 number or a short-code while the address of the start in the			
denotes a different recipient.  Multiple occurrences of this field are allowed in case:  - multiple recipients are associated with the charged event and - all other charging information is identical for all recipients.  In case the SM contains a Delivery Report, as described in clause 5.3.2.3, this field identifies the recipient of this Delivery Report. This recipient information information in shall correspond to the origination information of the message that triggered this Delivery Report. (Note 2)  Recipient Address  Oc. This field holds the address of the recipient of the SM. This is typically an E.164 number or a short-code. Multiple addresses may be carried if additional information is available, e.g. short-code, IMSI, E.164 number, long/short code of the SCS/AS, or external identifier for Device Trigger.  Recipient Received  Oc. This field holds the original, unmodified address of the recipient of the SM, as received by the SMS node, in case address an impulation (such as number plan corrections) have been applied in the SMS node. This is typically an E.164 number or a short-code. Multiple addresses may be carried if additional information is available, e.g. short-code, IMSI, or E.164 number.  Recipient SCCP Address  Oc. This field holds the SCCP called address used by the SMS node to onward deliver the SM. Only present if SMSIP is not used for the outward connection.  This is a structured field containing information describing the interface on which the SM is to be delivered (i.e. the next hop).  In case the charging event is for person to application messaging or for application to application on application messaging or for application to application the application. (See also Note 3)  This field holds the TP-PROTOCOL-ID (TP-PID) as defined in TS 23.040 [7]. This field relates to the recipient when charging MT SMS messages as specified in TS 32.240 [2].  SMSC Address  Om. This field identifies the message that triggered the generation of charging information.  This field holds the address of the SMS	Recipient Info	Oc	
Multiple occurrences of this field are allowed in case:	Tecipient inio	OC	
- multiple recipients are associated with the charged event and all other charging information is identical for all recipients. In case the SM contains a Delivery Report, as described in clause 5.3.2.3, this field identifies the recipient of this Delivery Report. This recipient information shall correspond to the originator information of the message that indigered this Delivery Report. (Note 2)  Recipient Address  Oc. This field holds the address of the recipient of the SM. This is typically an E. 164 number or a short-code. Multiple addresses may be carried if additional information is available, e.g., short-code, Infection or the SM, as received by the SMS node, in case address of the recipient of the SM, as received by the SMS node, in case address manipulation (such as number plan corrections) have been applied in the SMS node. This is typically an E. 164 number or a short-code. Multiple addresses may be carried if additional information is available, e.g., short-code, IMSI, or E.164 number.  Recipient SCCP Address  Oc. This field holds the SCCP called address used by the SMS node to onward deliver the SM. Only present if SMSIP is not used for the outward connection.  SM Destination Interface  Mark Protocol Id  Oc. This field holds the SCCP called address used by the SMS node to onward deliver the SM. Only present in for person to application messaging or for application to application of the application of application messaging (see clause 5.1.1) this field holds the identification of the application. (See also Note 3)  SM Protocol Id  Or. This field holds the darkes of the SMSC to which the originating or terminating SM is directed to.  This field holds the fata coding scheme used within the SM. The information to populate this field is obtained from TP-DCS header.  This field relates to the recipient when charging MD SMS messages as specified in TS 3.2.40 [2].  This field relates to the originator when chargin			
- all other charging information is identical for all recipients. In case the SM contains a Delivery Report, as described in clause 5.3.2.3, this field identifies the recipient of this Delivery Report. This recipient information shall correspond to the originator information of the message that triggered this Delivery Report. (Note 2)  Recipient Address  Oc. This field holds the address of the recipient of the SM. This is typically an E. 164 number or a short-code. Multiple addresses may be carried if additional information is available, e.g. short-code, IMSI, E.164 number, long/short code of the SCS/AS, or external identifier for bevice Trigger.  Recipient Received Address  Address  Recipient Received Address  Address  Oc. This field holds the original, unmodified address of the recipient of the SM, as received by the SMS node, in case address manipute (such as number plan corrections) have been applied in the SMS node. This is typically an E.164 number or a short-code. Multiple addresses may be carried if additional information is available, e.g. short-code, IMSI, or E.164 number.  Recipient SCCP Address  Oc. This field holds the SCCP called address used by the SMS node to onward deliver the SM. Only present if SMSIP is not used for the outward connection.  SM Destination Interface  May a structured field containing information describing the interface on which the SM is to be delivered (i.e. the next hop). In case the charging event is for person to application messaging or for application or the application. (See also Note 3)  SM Protocol Id  Oc. This field holds the TP-PROTOCO-ID (TP-PID) as defined in TS 23.040 [7]. This field relates to the recipient when charging MT SMS messages as specified in TS 32.240 [2].  This field holds the datac coding scheme used within the SM. The information. Deputate this field is obtained from TP-DCS header.  M Message Type  Om. This field indefites the message that triggered the generation of charging information.  This field relates to the recipient when charging MO SMS m			
In case the SM contains a Delivery Report, as described in clause 5.3.2.3, this field identifies the recipient of this Delivery Report. This recipient information shall correspond to the originator information of the message that triggered this Delivery Report. (Note 2)  Recipient Address  Oc. This field holds the address of the recipient of the SM. This is typically an E.164 number or a short-code. Multiple addresses may be carried if additional information is available, e.g. short-code, Inc. 164 number, long/short code of the SCS/AS, or external identifier for Device Trigger.  This field holds the original, unmodified address of the recipient of the SM, as received by the SMS node, in case address manipulation (such as number plan corrections) have been applied in the SMS node. This is typically an E.164 number or a short-code. Multiple addresses may be carried if additional information is available, e.g. short-code, IMSI, or E.164 number.  Recipient SCCP Address  Oc. This field holds the SCCP called address used by the SMS node to onward deliver the SM. Only present if SMSIP is not used for the outward connection.  SM Destination Interface  SM Protocol Id  Oc. This field holds the SCCP called address used by the outward connection.  This is a structured field containing information describing the interface on which the SM is to be delivered (i.e. the next hop). In case the charging event is for person to application messaging or for application to application messaging sec clause 5.1.1) this field holds the identification of the application. (See also Note 3).  This field holds the TexPROTOCOL-ID (TP-PID) as defined in TS 23.040 [7]. This field holds the address of the SMSC to which the originating or terminating SM is directed to.  SM Data Coding Scheme  OM This field holds the address of the SMSC to which the originating or terminating SM is directed to.  SM Message Type  OM This field holds the date containing information describing the interface on which the SM was received by the SMS node (i.e. the prev			
Information shall correspond to the originator information of the message that triggered this Delivery Report. (Note 2)  Recipient Address  Oc. This field holds the address of the recipient of the SM. This is typically an E.164 number or a short-code. Multiple addresses may be carried if additional information is available, e.g., short-code, IMSI, E.164 number, long/short code of the SCS/AS, or external identifier for Device Trigger.  Recipient Received Address  Co. This field holds the original, unmodified address of the recipient of the SM, as received by the SMS node, in case address manipulation (such as number plan corrections) have been applied in the SMS node. This is typically an E.164 number or a short-code. Multiple addresses may be carried if additional information is available, e.g. short-code, IMSI, or E.164 number.  Recipient SCCP Address  Oc. This field holds the SCCP called address used by the SMS node to onward deliver the SM. Only present if SMSIP is not used for the outward connection.  SM Destination Interface  Om. This field holds the SCCP called address used by the SMS node to onward deliver the SM. Only present if SMSIP is not used for the outward connection.  This is a structured field containing information describing the interface on which the SM is to be delivered (i.e. the next hop). In case the charging event is for person to application messaging or for application to application or papplication in pessaging (see clause 5.1.1) this field holds the identification of the application. (See also Note 3)  SM Protocol Id  Oc. This field holds the address of the SMSC to which the originating or terminating SM is directed to.  This field holds the date coding scheme used within the SM. The information to populate this field is obtained from TP-DCS header.  This field holds the date coding scheme used within the SM. The information.  SM Originator Interface  Om. This field holds the date coding scheme used within the SM. The information.  This is a structured field containing information de			
Recipient Address  Oc. This field holds the address of the recipient of the SM. This is typically an E.164 number or a short-code. Multiple addresses may be carried if additional information is available, e.g. short-code, IMSI, E.164 number, long/short code of the SCS/AS, or external identifier for Device Trigger. Recipient Received Address  Recipient Received Address  Recipient Received Address  Oc. This field holds the original, unmodified address of the recipient of the SM, as received by the SMS node, in case address majulation (such as number plan corrections) have been applied in the SMS node. This is typically an E.164 number or a short-code. Multiple addresses may be carried if additional information is available, e.g. shallable, e.g. short-code, IMSI, or E.164 number.  Recipient SCCP Address  Oc. This field holds the SCCP called address used by the SMS node to onward deliver the SM. Only present if SMSIP is not used for the outward connection.  SM Destination Interface  Modern This is a structured field containing information describing the interface on which the SM is to be delivered (i.e. the next hop). In case the charging event is for person to application messaging or for application to application of the application. (See also Note 3)  SM Protocol Id  Oc. This field holds the TP-PROTOCOL-ID (TP-PID) as defined in TS 23.040 [7]. This field holds the address of the SMSC to which the originating or terminating SM is directed to.  SM Data Coding Scheme  Om. This field holds the data coding scheme used within the SM. The information to populate this field is obtained from TP-DCS header.  This field holds the data coding scheme used within the SM. The information to application in describing the interface on which the SM was received by the SMS node (i.e. the previous hop) In case the charging event is for application to person measing or for application to application messaging (see clause 5.1.1) this field holds the identification of the application. (See also Note 3)  SM Protocol Id  Oc. This field			
Recipient Address  Oc. This field holds the address of the recipient of the SM. This is typically an E.164 number or a short-code. Multiple addresses may be carried if additional information is available, e.g. short-code, IMSI, E.164 number, long/short code of the SCS/AS, or external identifier for Device Trigger.  Recipient Received Address  Address  Oc. This field holds the original, unmodified address of the recipient of the SM, as received by the SMS node, in case address manipulation (such as number plan corrections) have been applied in the SM node. This is typically an E.164 number or a short-code. Multiple addresses may be carried if additional information is available, e.g. short-code, IMSI, or E.164 number.  Recipient SCCP Address  Oc. This field holds the SCCP called address used by the SMS node to onward deliver the SM. Only present if SMSIP is not used for the outward connection.  SM Destination Interface  Om. This field holds the SCCP called address used by the SMS node to onward deliver the SM. Only present if SMSIP is not used for the outward connection.  This field structured field containing information describing the interface on which the SM is to be delivered (i.e. the next hop).  In case the charging event is for person to application messaging or for application to application messaging (see clause 5.1.1) this field holds the identification of the application. (See also Note 3)  SMSC Address  Om. This field holds the T-PROTOCOL-1D (TP-PID) as defined in TS 23.040 [7]. This field holds the address of the SMSC to which the originating or terminating SM is directed to.  This field identifies the message that triggered the generation of charging information.  SM Originator Interface  Om. This field identifies the message that triggered the generation of charging information to application to application messaging or for application to application in person messaging or for application to application in person messaging or for application to application in person person person person person pe			
E.164 number or a short-code. Multiple addresses may be carried if additional information is available, e.g. short-code, IMSI, E.164 number, long/short code of the SCS/AS, or external identifier for Device Trigger.  Recipient Received Address  Ad			
additional information is available, e.g. short-code, IMSI, E.164 number, long/short code of the SCS/AS, or external identifier for Device Trigger.  Recipient Received Address  Recipient Received by the SMS node, in case address of the recipient of the SM, as received by the SMS node, in case address manipulation (such as number plan corrections) have been applied in the SMS node. This is typically an E.164 number or a short-code, Multiple addresses may be carried if additional information is available, e.g. short-code, IMSI, or E.164 number.  Recipient SCCP Address  Oc. This field holds the SCCP called address used by the SMS node to onward deliver the SM. Only present if SMSIP is not used for the outward connection.  SM Destination Interface  SM Destination Interface  Minimum SM is a structured field containing information describing the interface on which the SM is to be delivered (i.e. the next hop).  In case the charging event is for person to application messaging or for application to application messaging (see clause 5.1.1) this field holds the identification of the application. (See also Note 3)  SM Protocol Id  Oc. This field holds the TP-PROTOCOL-ID (TP-PID) as defined in TS 23.040 [7]. This field holds the trecipient when charging MT SMS messages as specified in TS 32.240 [2].  SM Data Coding Scheme  Om. This field holds the data coding scheme used within the SM. The information to populate this field is obtained from TP-DCS header.  SM Message Type  Om. This field donable the message that triggered the generation of charging information.  SM Originator Interface  Om. This field holds the message that triggered the generation of charging information.  This field holds the population to person messaging or for application to application messaging or for application to application on the previous hop) In case the charging event is for application to person messaging or for application to application on the previous hop) In case the charging event is for application to person messaging or for applicati	Recipient Address	Oc	
Icong/short code of the SCS/AS, or external identifier for Device Trigger.   Recipient Received Address   This field holds the original, unmodified address of the recipient of the SM, as received by the SMS node, in case address manipulation (such as number plan corrections) have been applied in the SMS node. This is typically an E.164 number or a short-code. Multiple addresses may be carried if additional information is available, e.g. short-code, IMSI, or E.164 number.   Recipient SCCP Address   Oc   This field holds the SCCP called address used by the SMS node to onward deliver the SM. Only present if SMSIP is not used for the outward connection.   SM Destination Interface   O <sub>M</sub>   This field holds the SCCP called address used by the SMS node to onward deliver the SM. Only present if SMSIP is not used for the outward connection.   SM Destination Interface   O <sub>M</sub>   This field holds the SCCP called address used by the SMS node to onward deliver the SM. Only present if SMSIP is not used for the outward connection.   SM Destination Interface   O <sub>M</sub>   This field containing information describing the interface on which the SM is to be delivered (i.e. the next hop). In case the charging event is for person to application messaging or for application to application messaging (see clause 5.1.1) this field holds the identification of the application. (See also Note 3)   SM Protocol Id   Oc   This field holds the TP-PROTOCOL-ID (TP-PID) as defined in TS 23.040 [7]. This field holds the address of the SMSC to which the originating or terminating SM is directed to.			
Recipient Received Address  Address  This field holds the original, unmodified address of the recipient of the SM, as received by the SMS node, in case address manipulation (such as number plan corrections) have been applied in the SMS node. This is typically an E. 164 number or a short-code. Multiple addresses may be carried if additional information is available, e.g. short-code, IMSI, or E.164 number.  Recipient SCCP Address  Oc. This field holds the SCCP called address used by the SMS node to onward deliver the SM. Only present if SMSIP is not used for the outward connection.  SM Destination Interface  SM Destination Interface  O <sub>M</sub> This is a structured field containing information describing the interface on which the SM is to be delivered (i.e. the next hop). In case the charging event is for person to application messaging or for application to application of the application of the application messaging (see clause 5.1.1) this field holds the identification of the application. (See also Note 3)  SM Protocol Id  Oc. This field holds the TP-PROTOCOL-ID (TP-ID) as defined in TS 23.040 [7]. This field holds the address of the SMSC to which the originating or terminating SM is directed to.  SM Data Coding Scheme  O <sub>M</sub> This field holds the data coding scheme used within the SM. The information to populate this field is obtained from TP-DCS header.  This field identifies the message that triggered the generation of charging information.  SM Originator Interface  O <sub>M</sub> This field identifies the message that triggered the generation of charging information. (See also Note 3)  This field holds the application to person messaging of for application to application messaging (see clause 5.1.1) this field holds the identification of the application to person messaging or for application to application messaging (see clause 5.1.1) this field holds the identification of the application. (See also Note 3)  SM Protocol Id  Oc. This field holds the TP-PROTOCOL-ID (TP-PID) as defined in TS 23.040 [7]. This field carries t			
Address as received by the SMS node, in case address manipulation (such as number plan corrections) have been applied in the SMS node. This is typically an E.164 number or a short-code. Multiple addresses may be carried if additional information is available, e.g. short-code, IMSI, or E.164 number.  Recipient SCCP Address  Oc. This field holds the SCCP called address used by the SMS node to onward deliver the SM. Only present if SMSIP is not used for the outward connection.  SM Destination Interface  O <sub>M</sub> This field holds the SCCP called address used by the SMS node to onward deliver the SM. Only present if SMSIP is not used for the outward connection.  This is a structured field containing information describing the interface on which the SM is to be delivered (i.e. the next hop). In case the charging event is for person to application messaging or for application to application messaging (see clause 5.1.1) this field holds the identification of the application. (See also Note 3)  SM Protocol Id Oc. This field holds the TP-PROTOCOL-ID (TP-PID) as defined in TS 23.040 [7]. This field holds the application. (See also Note 3)  This field holds the address of the SMSC to which the originating or terminating SM is directed to.  SM Data Coding Scheme O <sub>M</sub> This field holds the data coding scheme used within the SM. The information to populate this field is obtained from TP-DCS header.  This field identifies the message that triggered the generation of charging information.  SM Originator Interface O <sub>M</sub> This is a structured field containing information describing the interface on which the SM was received by the SMS node (i.e. the previous hop) In case the charging event is for application to person messaging or for application to application messaging (see clause 5.1.1) this field holds the identification of the application. (See also Note 3)  SM Protocol Id Oc This field bolds the TP-PROTOCOL-ID (TP-PID) as defined in TS 23.040 [7]. This field relates to the originator when charging MO SMS messages as specified in T	Paciniant Pacaived	Oo	
number plan corrections) have been applied in the SMS node. This is typically an E.164 number or a short-code. Multiple addresses may be carried if additional information is available, e.g. short-code, IMSI, or E.164 number.  Recipient SCCP Address  Oc. This field holds the SCCP called address used by the SMS node to onward deliver the SM. Only present if SMSIP is not used for the outward connection.  SM Destination Interface  Om. This is a structured field containing information describing the interface on which the SM is to be delivered (i.e. the next hop).  In case the charging event is for person to application messaging or for application to application of the application of the application messaging or for application to application of the application of the application messaging or for application to application of the application. (See also Note 3)  SM Protocol Id  Oc. This field holds the TP-PROTOCOL-ID (TP-PID) as defined in TS 23.040 [7]. This field holds the TP-PROTOCOL-ID (TP-PID) as defined in TS 23.040 [7]. This field holds the address of the SMSC to which the originating or terminating SM is directed to.  SM Data Coding Scheme  Om. This field holds the data coding scheme used within the SM. The information to populate this field is obtained from TP-DCS header.  This field identifies the message that triggered the generation of charging information.  SM Originator Interface  Om. This is a structured field containing information describing the interface on which the SM was received by the SMS node (i.e. the previous hop) In case the charging event is for application to person messaging or for application to application to application to application to the application to the application to person messaging or for application to application to application to the application to the application to the application to person messaging or for application to application to application to the application to the application to the province of the identification of the application of the province of the iden	1	Oc	
Itypically an E. 164 number or a short-code. Multiple addresses may be carried if additional information is available, e.g. short-code, IMSI, or E.164 number.    Recipient SCCP Address   Color	ridaress		
Recipient SCCP Address Oc This field holds the SCCP called address used by the SMS node to onward deliver the SM. Only present if SMSIP is not used for the outward connection.  SM Destination Interface Om This is a structured field containing information describing the interface on which the SM is to be delivered (i.e. the next hop). In case the charging event is for person to application messaging or for application to application of the application. (See also Note 3)  SM Protocol Id Oc This field holds the TP-PROTOCOL-ID (TP-PID) as defined in TS 23.040 [7]. This field relates to the recipient when charging MT SMS messages as specified in TS 32.240 [2].  SMSC Address Om This field holds the address of the SMSC to which the originating or terminating SM is directed to.  SM Data Coding Scheme Om This field holds the data coding scheme used within the SM. The information to populate this field is obtained from TP-DCS header.  SM Originator Interface Om This field dentifies the message that triggered the generation of charging information.  SM Originator Interface Om This is a structured field containing information describing the interface on which the SM was received by the SMS node (i.e. the previous hop) In case the charging event is for application to person messaging or for application to application to person messaging or for application to person messagin			
Recipient SCCP Address Oc This field holds the SCCP called address used by the SMS node to onward deliver the SM. Only present if SMSIP is not used for the outward connection.  SM Destination Interface  SM Destination Interface  OM This is a structured field containing information describing the interface on which the SM is to be delivered (i.e. the next hop).  In case the charging event is for person to application messaging or for application to application. (See also Note 3)  SM Protocol Id  Oc This field holds the TP-PROTOCOL-ID (TP-PID) as defined in TS 23.040 [7]. This field relates to the recipient when charging MT SMS messages as specified in TS 32.240 [2].  SMSC Address  OM This field holds the address of the SMSC to which the originating or terminating SM is directed to.  SM Data Coding Scheme  OM This field holds the data coding scheme used within the SM. The information to populate this field is obtained from TP-DCS header.  SM Originator Interface  OM This is a structured field containing information describing the interface on which the SM was received by the SMS node (i.e. the previous hop) In case the charging event is for application to person messaging or for application to application messaging (see clause 5.1.1) this field holds the identification of the application. (See also Note 3)  SM Protocol Id  Oc This field relates to the originator when charging MO SMS messages as specified in TS 32.240 [2].  SM Reply Path Requested  Oc This field carries an indication of whether a reply SM to an original SM shall follow the same path as identified by the TP-Reply-Path (TP-RP) flag.  SM User Data Header  Oc This field carries the user data header extracted from the user data of the SM. The user data header (TP-UDH) is specified in TS 23.040 [7]. This field holds the information from the TP-Status field in a Status-Report TPDU. This information is only applicable to delivery report charging procedures or where ECUR is employed.			
deliver the SM. Only present if SMSIP is not used for the outward connection.  SM Destination Interface  O <sub>M</sub> This is a structured field containing information describing the interface on which the SM is to be delivered (i.e. the next hop). In case the charging event is for person to application messaging or for application to application messaging (see clause 5.1.1) this field holds the identification of the application. (See also Note 3)  SM Protocol Id Oc This field holds the TP-PROTOCOL-ID (TP-PID) as defined in TS 23.040 [7]. This field relates to the recipient when charging MT SMS messages as specified in TS 32.240 [2].  SMSC Address O <sub>M</sub> This field holds the address of the SMSC to which the originating or terminating SM is directed to.  SM Data Coding Scheme O <sub>M</sub> This field holds the data coding scheme used within the SM. The information to populate this field is obtained from TP-DCS header.  SM Message Type O <sub>M</sub> This is a structured field containing information describing the interface on which the SM was received by the SMS node (i.e. the previous hop) In case the charging event is for application to person messaging or for application to application messaging (see clause 5.1.1) this field holds the identification of the application. (See also Note 3)  SM Protocol Id Oc This field holds the TP-PROTOCOL-ID (TP-PID) as defined in TS 23.040 [7]. This field relates to the originator when charging MO SMS messages as specified in TS 32.240 [2].  SM Reply Path Requested Oc This field carries an indication of whether a reply SM to an original SM shall follow the same path as identified by the TP-Reply-Path (TP-RP) flag.  SM User Data Header Oc This field carries the user data header extracted from the user data of the SM. The user data header (TP-UDH) is specified in TS 23.040 [7]. This field holds the information from the TP-Status field in a Status-Report TPDU. This information is only applicable to delivery report charging procedures or where ECUR is employed.  SM Discharge Time			number.
Connection.  SM Destination Interface  SM Destination Interface  Om This is a structured field containing information describing the interface on which the SM is to be delivered (i.e. the next hop).  In case the charging event is for person to application messaging or for application to application messaging (see clause 5.1.1) this field holds the identification of the application. (See also Note 3)  SM Protocol Id  Oc This field holds the TP-PROTOCOL-ID (TP-PID) as defined in TS 23.040 [7]. This field holds the address of the SMSC to which the originating or terminating SM is directed to.  SM Data Coding Scheme  Om This field holds the address of the SMSC to which the originating or terminating SM is directed to.  SM Message Type  Om This field identifies the message that triggered the generation of charging information.  SM Originator Interface  Om This is a structured field containing information describing the interface on which the SM was received by the SMS node (i.e. the previous hop) In case the charging event is for application to person messaging or for application to application. (See also Note 3)  SM Protocol Id  Oc This field holds the TP-PROTOCOL-ID (TP-PID) as defined in TS 23.040 [7]. This field relates to the originator when charging MO SMS messages as specified in TS 32.240 [2].  SM Reply Path Requested  Oc This field carries an indication of whether a reply SM to an original SM shall follow the same path as identified by the TP-Reply-Path (TP-RP) flag.  SM User Data Header  Oc This field carries an indication from the TP-Status field in a Status-Report TPDU. This information is only applicable to delivery report charging procedures or where ECUR is employed.  SM Discharge Time  Oc This field holds the information from the tevent being reported in the SM	Recipient SCCP Address	Oc	This field holds the SCCP called address used by the SMS node to onward
SM Destination Interface  Mis is a structured field containing information describing the interface on which the SM is to be delivered (i.e. the next hop).  In case the charging event is for person to application messaging or for application to application to application messaging (see clause 5.1.1) this field holds the identification of the application. (See also Note 3)  SM Protocol Id  Oc  This field holds the TP-PROTOCOL-ID (TP-PID) as defined in TS 23.040 [7]. This field relates to the recipient when charging MT SMS messages as specified in TS 32.240 [2].  SMSC Address  Om  This field holds the address of the SMSC to which the originating or terminating SM is directed to.  SM Data Coding Scheme  Om  This field holds the data coding scheme used within the SM. The information to populate this field is obtained from TP-DCS header.  SM Message Type  Om  This field identifies the message that triggered the generation of charging information.  SM Originator Interface  Om  This is a structured field containing information describing the interface on which the SM was received by the SMS node (i.e. the previous hop) In case the charging event is for application to person messaging or for application to application to application to person messaging or for application to application to application to person messaging or for application to application to application. (See also Note 3)  SM Protocol Id  Oc  This field holds the TP-PROTOCOL-ID (TP-PID) as defined in TS 23.040 [7]. This field relates to the originator when charging MO SMS messages as specified in TS 32.240 [2].  SM Reply Path Requested  Oc  This field carries an indication of whether a reply SM to an original SM shall follow the same path as identified by the TP-Reply-Path (TP-RP) flag.  SM User Data Header  Oc  This field carries the user data header extracted from the user data of the SM. The user data header (TP-UDH) is specified in TS 23.040 [7].  SM Status  Oc  This field holds the information from the TP-Status field in a Status-Report TPDU. This i	·		
which the SM is to be delivered (i.e. the next hop). In case the charging event is for person to application messaging or for application to application to application to application. (See also Note 3)  SM Protocol Id  Oc  This field holds the TP-PROTOCOL-ID (TP-PID) as defined in TS 23.040 [7]. This field holds the recipient when charging MT SMS messages as specified in TS 32.240 [2].  SMSC Address  OM  This field holds the address of the SMSC to which the originating or terminating SM is directed to.  M This field holds the data coding scheme used within the SM. The information to populate this field is obtained from TP-DCS header.  SM Message Type  OM  This field identifies the message that triggered the generation of charging information.  SM Originator Interface  OM  This is a structured field containing information describing the interface on which the SM was received by the SMS node (i.e. the previous hop) In case the charging event is for application to person messaging or for application to application messaging (see clause 5.1.1) this field holds the identification of the application. (See also Note 3)  SM Protocol Id  Oc  This field holds the TP-PROTOCOL-ID (TP-PID) as defined in TS 23.040 [7]. This field relates to the originator when charging MO SMS messages as specified in TS 32.240 [2].  SM Reply Path Requested  Oc  This field carries an indication of whether a reply SM to an original SM shall follow the same path as identified by the TP-Reply-Path (TP-RP) flag.  SM User Data Header  Oc  This field carries the user data header extracted from the user data of the SM. The user data header (TP-UDH) is specified in TS 23.040 [7].  SM Status  Oc  This field holds the information from the TP-Status field in a Status-Report TPDU. This information is only applicable to delivery report charging procedures or where ECUR is employed.  SM Discharge Time			
In case the charging event is for person to application messaging or for application to application messaging (see clause 5.1.1) this field holds the identification of the application. (See also Note 3)  SM Protocol Id  Oc This field holds the TP-PROTOCOL-ID (TP-PID) as defined in TS 23.040 [7]. This field relates to the recipient when charging MT SMS messages as specified in TS 32.240 [2].  SMSC Address  OM This field holds the address of the SMSC to which the originating or terminating SM is directed to.  SM Data Coding Scheme  OM This field holds the data coding scheme used within the SM. The information to populate this field is obtained from TP-DCS header.  SM Message Type  OM This field identifies the message that triggered the generation of charging information.  SM Originator Interface  OM This is a structured field containing information describing the interface on which the SM was received by the SMS node (i.e. the previous hop) In case the charging event is for application to person messaging or for application to application messaging (see clause 5.1.1) this field holds the identification of the application. (See also Note 3)  SM Protocol Id  Oc This field holds the TP-PROTOCOL-ID (TP-PID) as defined in TS 23.040 [7]. This field relates to the originator when charging MO SMS messages as specified in TS 32.240 [2].  SM Reply Path Requested  Oc This field carries an indication of whether a reply SM to an original SM shall follow the same path as identified by the TP-Reply-Path (TP-RP) flag.  SM User Data Header  Oc This field carries the user data header extracted from the user data of the SM. The user data header extracted from the user data of the SM. The user data header extracted from the user data of the SM. The user data header extracted from the user data of the SM. The user data header extracted from the user data of the SM. The user data header extracted from the user data of the SM. The user data header extracted from the user data of the SM. The user data header extracted from the user data	SM Destination Interface	Ом	
application to application messaging (see clause 5.1.1) this field holds the identification of the application. (See also Note 3)  SM Protocol Id  Oc This field holds the TP-PROTOCOL-ID (TP-PID) as defined in TS 23.040 [7]. This field relates to the recipient when charging MT SMS messages as specified in TS 32.240 [2].  SMSC Address  OM This field holds the address of the SMSC to which the originating or terminating SM is directed to.  SM Data Coding Scheme  OM This field holds the data coding scheme used within the SM. The information to populate this field is obtained from TP-DCS header.  SM Message Type  OM This field identifies the message that triggered the generation of charging information.  SM Originator Interface  OM This is a structured field containing information describing the interface on which the SM was received by the SMS node (i.e. the previous hop) In case the charging event is for application to person messaging or for application to application messaging (see clause 5.1.1) this field holds the identification of the application. (See also Note 3)  SM Protocol Id  Oc This field holds the TP-PROTOCOL-ID (TP-PID) as defined in TS 23.040 [7]. This field relates to the originator when charging MO SMS messages as specified in TS 32.240 [2].  SM Reply Path Requested  Oc This field carries an indication of whether a reply SM to an original SM shall follow the same path as identified by the TP-Reply-Path (TP-RP) flag.  SM User Data Header  Oc This field carries the user data header extracted from the user data of the SM. The user data header (TP-UDH) is specified in TS 23.040 [7]  SM Status  Oc This field holds the information from the TP-Status field in a Status-Report TPDU. This information is only applicable to delivery report charging procedures or where ECUR is employed.  SM Discharge Time  Oc This field holds the time associated with the event being reported in the SM			
SM Protocol Id  Oc  This field holds the TP-PROTOCOL-ID (TP-PID) as defined in TS 23.040 [7]. This field relates to the recipient when charging MT SMS messages as specified in TS 32.240 [2].  SMSC Address  Om  This field holds the address of the SMSC to which the originating or terminating SM is directed to.  SM Data Coding Scheme  Om  This field holds the address of the SMSC to which the originating or terminating SM is directed to.  SM Message Type  Om  This field is obtained from TP-DCS header.  SM Originator Interface  Om  This field identifies the message that triggered the generation of charging information.  SM Originator Interface  Om  This is a structured field containing information describing the interface on which the SM was received by the SMS node (i.e. the previous hop) In case the charging event is for application to person messaging or for application to application messaging (see clause 5.1.1) this field holds the identification of the application. (See also Note 3)  SM Protocol Id  Oc  This field holds the TP-PROTOCOL-ID (TP-PID) as defined in TS 23.040 [7]. This field relates to the originator when charging MO SMS messages as specified in TS 32.240 [2].  SM Reply Path Requested  Oc  This field carries an indication of whether a reply SM to an original SM shall follow the same path as identified by the TP-Reply-Path (TP-RP) flag.  SM User Data Header  Oc  This field carries the user data header extracted from the user data of the SM. The user data header (TP-UDH) is specified in TS 23.040 [7]  SM Status  Oc  This field holds the information from the TP-Status field in a Status-Report TPDU. This information is only applicable to delivery report charging procedures or where ECUR is employed.  SM Discharge Time			
SM Protocol Id  Oc This field holds the TP-PROTOCOL-ID (TP-PID) as defined in TS 23.040 [7]. This field relates to the recipient when charging MT SMS messages as specified in TS 32.240 [2].  SMSC Address  OM This field holds the address of the SMSC to which the originating or terminating SM is directed to.  SM Data Coding Scheme  OM This field holds the data coding scheme used within the SM. The information to populate this field is obtained from TP-DCS header.  SM Message Type  OM This field identifies the message that triggered the generation of charging information.  SM Originator Interface  OM This is a structured field containing information describing the interface on which the SM was received by the SMS node (i.e. the previous hop) In case the charging event is for application to person messaging or for application to application messaging (see clause 5.1.1) this field holds the identification of the application. (See also Note 3)  SM Protocol Id  Oc This field holds the TP-PROTOCOL-ID (TP-PID) as defined in TS 23.040 [7]. This field relates to the originator when charging MO SMS messages as specified in TS 32.240 [2].  SM Reply Path Requested  Oc This field carries an indication of whether a reply SM to an original SM shall follow the same path as identified by the TP-Reply-Path (TP-RP) flag.  SM User Data Header  Oc This field carries the user data header extracted from the user data of the SM. The user data header (TP-UDH) is specified in TS 23.040 [7]  SM Status  Oc This field holds the information from the TP-Status field in a Status-Report TPDU. This information is only applicable to delivery report charging procedures or where ECUR is employed.  SM Discharge Time  Oc This field holds the time associated with the event being reported in the SM			
This field relates to the recipient when charging MT SMS messages as specified in TS 32.240 [2].  SMSC Address  O <sub>M</sub> This field holds the address of the SMSC to which the originating or terminating SM is directed to.  SM Data Coding Scheme  O <sub>M</sub> This field holds the data coding scheme used within the SM. The information to populate this field is obtained from TP-DCS header.  SM Message Type  O <sub>M</sub> This field identifies the message that triggered the generation of charging information.  SM Originator Interface  O <sub>M</sub> This is a structured field containing information describing the interface on which the SM was received by the SMS node (i.e. the previous hop)  In case the charging event is for application to person messaging or for application to application messaging (see clause 5.1.1) this field holds the identification of the application. (See also Note 3)  SM Protocol Id  O <sub>C</sub> This field holds the TP-PROTOCOL-ID (TP-PID) as defined in TS 23.040 [7]. This field relates to the originator when charging MO SMS messages as specified in TS 32.240 [2].  SM Reply Path Requested  O <sub>C</sub> This field carries an indication of whether a reply SM to an original SM shall follow the same path as identified by the TP-Reply-Path (TP-RP) flag.  SM User Data Header  O <sub>C</sub> This field carries the user data header extracted from the user data of the SM. The user data header (TP-UDH) is specified in TS 23.040 [7]  SM Status  O <sub>C</sub> This field holds the information from the TP-Status field in a Status-Report TPDU. This information is only applicable to delivery report charging procedures or where ECUR is employed.  SM Discharge Time	SM Protocol Id	Oc	
SMSC Address  Om This field holds the address of the SMSC to which the originating or terminating SM is directed to.  SM Data Coding Scheme  Om This field holds the data coding scheme used within the SM. The information to populate this field is obtained from TP-DCS header.  SM Message Type  Om This field identifies the message that triggered the generation of charging information.  SM Originator Interface  Om This is a structured field containing information describing the interface on which the SM was received by the SMS node (i.e. the previous hop) In case the charging event is for application to person messaging or for application to application messaging (see clause 5.1.1) this field holds the identification of the application. (See also Note 3)  SM Protocol Id  Oc This field holds the TP-PROTOCOL-ID (TP-PID) as defined in TS 23.040 [7]. This field relates to the originator when charging MO SMS messages as specified in TS 32.240 [2].  SM Reply Path Requested  Oc This field carries an indication of whether a reply SM to an original SM shall follow the same path as identified by the TP-Reply-Path (TP-RP) flag.  SM User Data Header  Oc This field carries the user data header extracted from the user data of the SM. The user data header (TP-UDH) is specified in TS 23.040 [7]  This field holds the information from the TP-Status field in a Status-Report TPDU. This information is only applicable to delivery report charging procedures or where ECUR is employed.  SM Discharge Time  Oc This field holds the time associated with the event being reported in the SM	SWITIOLOCOTIC	00	
SMSC Address  Om This field holds the address of the SMSC to which the originating or terminating SM is directed to.  SM Data Coding Scheme  Om This field holds the data coding scheme used within the SM. The information to populate this field is obtained from TP-DCS header.  SM Message Type  Om This field identifies the message that triggered the generation of charging information.  SM Originator Interface  Om This is a structured field containing information describing the interface on which the SM was received by the SMS node (i.e. the previous hop) In case the charging event is for application to person messaging or for application to application messaging (see clause 5.1.1) this field holds the identification of the application. (See also Note 3)  SM Protocol Id  Oc This field holds the TP-PROTOCOL-ID (TP-PID) as defined in TS 23.040 [7]. This field relates to the originator when charging MO SMS messages as specified in TS 32.240 [2].  SM Reply Path Requested  Oc This field carries an indication of whether a reply SM to an original SM shall follow the same path as identified by the TP-Reply-Path (TP-RP) flag.  SM User Data Header  Oc This field carries the user data header extracted from the user data of the SM. The user data header (TP-UDH) is specified in TS 23.040 [7]  This field holds the information from the TP-Status field in a Status-Report TPDU. This information is only applicable to delivery report charging procedures or where ECUR is employed.  SM Discharge Time  Oc This field holds the time associated with the event being reported in the SM			
terminating SM is directed to.  SM Data Coding Scheme  O <sub>M</sub> This field holds the data coding scheme used within the SM. The information to populate this field is obtained from TP-DCS header.  SM Message Type  O <sub>M</sub> This field identifies the message that triggered the generation of charging information.  SM Originator Interface  O <sub>M</sub> This is a structured field containing information describing the interface on which the SM was received by the SMS node (i.e. the previous hop) In case the charging event is for application to person messaging or for application to application messaging (see clause 5.1.1) this field holds the identification of the application. (See also Note 3)  SM Protocol Id  O <sub>C</sub> This field holds the TP-PROTOCOL-ID (TP-PID) as defined in TS 23.040 [7]. This field relates to the originator when charging MO SMS messages as specified in TS 32.240 [2].  SM Reply Path Requested  O <sub>C</sub> This field carries an indication of whether a reply SM to an original SM shall follow the same path as identified by the TP-Reply-Path (TP-RP) flag.  SM User Data Header  O <sub>C</sub> This field carries the user data header extracted from the user data of the SM. The user data header (TP-UDH) is specified in TS 23.040 [7]  SM Status  O <sub>C</sub> This field holds the information from the TP-Status field in a Status-Report TPDU. This information is only applicable to delivery report charging procedures or where ECUR is employed.  SM Discharge Time  O <sub>C</sub> This field holds the time associated with the event being reported in the SM	SMSC Address	Ом	
SM Data Coding Scheme  Om This field holds the data coding scheme used within the SM. The information to populate this field is obtained from TP-DCS header.  SM Message Type  Om This field identifies the message that triggered the generation of charging information.  SM Originator Interface  Om This is a structured field containing information describing the interface on which the SM was received by the SMS node (i.e. the previous hop) In case the charging event is for application to person messaging or for application to application messaging (see clause 5.1.1) this field holds the identification of the application. (See also Note 3)  SM Protocol Id  Oc This field holds the TP-PROTOCOL-ID (TP-PID) as defined in TS 23.040 [7]. This field relates to the originator when charging MO SMS messages as specified in TS 32.240 [2].  SM Reply Path Requested  Oc This field carries an indication of whether a reply SM to an original SM shall follow the same path as identified by the TP-Reply-Path (TP-RP) flag.  SM User Data Header  Oc This field carries the user data header extracted from the user data of the SM. The user data header (TP-UDH) is specified in TS 23.040 [7].  SM Status  Oc This field holds the information from the TP-Status field in a Status-Report TPDU. This information is only applicable to delivery report charging procedures or where ECUR is employed.  SM Discharge Time  Oc This field holds the time associated with the event being reported in the SM			
SM Message Type  OM This field identifies the message that triggered the generation of charging information.  SM Originator Interface  OM This is a structured field containing information describing the interface on which the SM was received by the SMS node (i.e. the previous hop) In case the charging event is for application to person messaging or for application to application to application. (See also Note 3)  SM Protocol Id  Oc This field holds the TP-PROTOCOL-ID (TP-PID) as defined in TS 23.040 [7]. This field relates to the originator when charging MO SMS messages as specified in TS 32.240 [2].  SM Reply Path Requested  Oc This field carries an indication of whether a reply SM to an original SM shall follow the same path as identified by the TP-Reply-Path (TP-RP) flag.  SM User Data Header  Oc This field carries the user data header extracted from the user data of the SM. The user data header (TP-UDH) is specified in TS 23.040 [7]  SM Status  Oc This field holds the information from the TP-Status field in a Status-Report TPDU. This information is only applicable to delivery report charging procedures or where ECUR is employed.  SM Discharge Time  Oc This field holds the time associated with the event being reported in the SM	SM Data Coding Scheme	Ом	
information.  SM Originator Interface  Om This is a structured field containing information describing the interface on which the SM was received by the SMS node (i.e. the previous hop) In case the charging event is for application to person messaging or for application to application to application messaging (see clause 5.1.1) this field holds the identification of the application. (See also Note 3)  SM Protocol Id  Oc This field holds the TP-PROTOCOL-ID (TP-PID) as defined in TS 23.040 [7]. This field relates to the originator when charging MO SMS messages as specified in TS 32.240 [2].  SM Reply Path Requested  Oc This field carries an indication of whether a reply SM to an original SM shall follow the same path as identified by the TP-Reply-Path (TP-RP) flag.  SM User Data Header  Oc This field carries the user data header extracted from the user data of the SM. The user data header (TP-UDH) is specified in TS 23.040 [7]  SM Status  Oc This field holds the information from the TP-Status field in a Status-Report TPDU. This information is only applicable to delivery report charging procedures or where ECUR is employed.  SM Discharge Time  Oc This field holds the time associated with the event being reported in the SM	_		to populate this field is obtained from TP-DCS header.
SM Originator Interface  OM This is a structured field containing information describing the interface on which the SM was received by the SMS node (i.e. the previous hop) In case the charging event is for application to person messaging or for application to application messaging (see clause 5.1.1) this field holds the identification of the application. (See also Note 3)  SM Protocol Id  Oc This field holds the TP-PROTOCOL-ID (TP-PID) as defined in TS 23.040 [7]. This field relates to the originator when charging MO SMS messages as specified in TS 32.240 [2].  SM Reply Path Requested  Oc This field carries an indication of whether a reply SM to an original SM shall follow the same path as identified by the TP-Reply-Path (TP-RP) flag.  SM User Data Header  Oc This field carries the user data header extracted from the user data of the SM. The user data header (TP-UDH) is specified in TS 23.040 [7]  SM Status  Oc This field holds the information from the TP-Status field in a Status-Report TPDU. This information is only applicable to delivery report charging procedures or where ECUR is employed.  SM Discharge Time  Oc This field holds the time associated with the event being reported in the SM	SM Message Type	Ом	
which the SM was received by the SMS node (i.e. the previous hop) In case the charging event is for application to person messaging or for application to application messaging (see clause 5.1.1) this field holds the identification of the application. (See also Note 3)  SM Protocol Id  Oc This field holds the TP-PROTOCOL-ID (TP-PID) as defined in TS 23.040 [7]. This field relates to the originator when charging MO SMS messages as specified in TS 32.240 [2].  SM Reply Path Requested Oc This field carries an indication of whether a reply SM to an original SM shall follow the same path as identified by the TP-Reply-Path (TP-RP) flag.  SM User Data Header Oc This field carries the user data header extracted from the user data of the SM. The user data header (TP-UDH) is specified in TS 23.040 [7]  SM Status Oc This field holds the information from the TP-Status field in a Status-Report TPDU. This information is only applicable to delivery report charging procedures or where ECUR is employed.  SM Discharge Time Oc This field holds the time associated with the event being reported in the SM			
In case the charging event is for application to person messaging or for application to application messaging (see clause 5.1.1) this field holds the identification of the application. (See also Note 3)  SM Protocol Id  Oc This field holds the TP-PROTOCOL-ID (TP-PID) as defined in TS 23.040 [7]. This field relates to the originator when charging MO SMS messages as specified in TS 32.240 [2].  SM Reply Path Requested  Oc This field carries an indication of whether a reply SM to an original SM shall follow the same path as identified by the TP-Reply-Path (TP-RP) flag.  SM User Data Header  Oc This field carries the user data header extracted from the user data of the SM. The user data header (TP-UDH) is specified in TS 23.040 [7]  SM Status  Oc This field holds the information from the TP-Status field in a Status-Report TPDU. This information is only applicable to delivery report charging procedures or where ECUR is employed.  SM Discharge Time  Oc This field holds the time associated with the event being reported in the SM	SM Originator Interface	Ом	
application to application messaging (see clause 5.1.1) this field holds the identification of the application. (See also Note 3)  SM Protocol Id  Oc This field holds the TP-PROTOCOL-ID (TP-PID) as defined in TS 23.040 [7]. This field relates to the originator when charging MO SMS messages as specified in TS 32.240 [2].  SM Reply Path Requested  Oc This field carries an indication of whether a reply SM to an original SM shall follow the same path as identified by the TP-Reply-Path (TP-RP) flag.  SM User Data Header  Oc This field carries the user data header extracted from the user data of the SM. The user data header (TP-UDH) is specified in TS 23.040 [7]  SM Status  Oc This field holds the information from the TP-Status field in a Status-Report TPDU. This information is only applicable to delivery report charging procedures or where ECUR is employed.  SM Discharge Time  Oc This field holds the time associated with the event being reported in the SM			
identification of the application. (See also Note 3)  SM Protocol Id  Oc This field holds the TP-PROTOCOL-ID (TP-PID) as defined in TS 23.040 [7]. This field relates to the originator when charging MO SMS messages as specified in TS 32.240 [2].  SM Reply Path Requested  Oc This field carries an indication of whether a reply SM to an original SM shall follow the same path as identified by the TP-Reply-Path (TP-RP) flag.  SM User Data Header  Oc This field carries the user data header extracted from the user data of the SM. The user data header (TP-UDH) is specified in TS 23.040 [7]  SM Status  Oc This field holds the information from the TP-Status field in a Status-Report TPDU. This information is only applicable to delivery report charging procedures or where ECUR is employed.  SM Discharge Time  Oc This field holds the time associated with the event being reported in the SM			
SM Protocol Id  Oc This field holds the TP-PROTOCOL-ID (TP-PID) as defined in TS 23.040 [7]. This field relates to the originator when charging MO SMS messages as specified in TS 32.240 [2].  SM Reply Path Requested  Oc This field carries an indication of whether a reply SM to an original SM shall follow the same path as identified by the TP-Reply-Path (TP-RP) flag.  SM User Data Header  Oc This field carries the user data header extracted from the user data of the SM. The user data header (TP-UDH) is specified in TS 23.040 [7]  SM Status  Oc This field holds the information from the TP-Status field in a Status-Report TPDU. This information is only applicable to delivery report charging procedures or where ECUR is employed.  SM Discharge Time  Oc This field holds the time associated with the event being reported in the SM			
This field relates to the originator when charging MO SMS messages as specified in TS 32.240 [2].  SM Reply Path Requested  Oc This field carries an indication of whether a reply SM to an original SM shall follow the same path as identified by the TP-Reply-Path (TP-RP) flag.  SM User Data Header  Oc This field carries the user data header extracted from the user data of the SM. The user data header (TP-UDH) is specified in TS 23.040 [7]  SM Status  Oc This field holds the information from the TP-Status field in a Status-Report TPDU. This information is only applicable to delivery report charging procedures or where ECUR is employed.  SM Discharge Time  Oc This field holds the time associated with the event being reported in the SM	SM Protocol Id	00	This field holds the TP-PROTOCOL-ID (TP-PID) as defined in TS 23 040 [7]
specified in TS 32.240 [2].  SM Reply Path Requested  Oc This field carries an indication of whether a reply SM to an original SM shall follow the same path as identified by the TP-Reply-Path (TP-RP) flag.  SM User Data Header  Oc This field carries the user data header extracted from the user data of the SM. The user data header (TP-UDH) is specified in TS 23.040 [7]  SM Status  Oc This field holds the information from the TP-Status field in a Status-Report TPDU. This information is only applicable to delivery report charging procedures or where ECUR is employed.  SM Discharge Time  Oc This field holds the time associated with the event being reported in the SM	OW F TOLOGOFIA	00	This field relates to the originator when charging MO SMS massages as
SM Reply Path Requested  Oc This field carries an indication of whether a reply SM to an original SM shall follow the same path as identified by the TP-Reply-Path (TP-RP) flag.  SM User Data Header  Oc This field carries the user data header extracted from the user data of the SM. The user data header (TP-UDH) is specified in TS 23.040 [7]  SM Status  Oc This field holds the information from the TP-Status field in a Status-Report TPDU. This information is only applicable to delivery report charging procedures or where ECUR is employed.  SM Discharge Time  Oc This field holds the time associated with the event being reported in the SM			
follow the same path as identified by the TP-Reply-Path (TP-RP) flag.  SM User Data Header  Oc This field carries the user data header extracted from the user data of the SM. The user data header (TP-UDH) is specified in TS 23.040 [7]  SM Status  Oc This field holds the information from the TP-Status field in a Status-Report TPDU. This information is only applicable to delivery report charging procedures or where ECUR is employed.  SM Discharge Time  Oc This field holds the time associated with the event being reported in the SM	SM Reply Path Requested	Oc	
SM User Data Header  Oc This field carries the user data header extracted from the user data of the SM. The user data header (TP-UDH) is specified in TS 23.040 [7]  SM Status  Oc This field holds the information from the TP-Status field in a Status-Report TPDU. This information is only applicable to delivery report charging procedures or where ECUR is employed.  SM Discharge Time  Oc This field holds the time associated with the event being reported in the SM			follow the same path as identified by the TP-Reply-Path (TP-RP) flag.
SM Status  Oc This field holds the information from the TP-Status field in a Status-Report TPDU. This information is only applicable to delivery report charging procedures or where ECUR is employed.  SM Discharge Time  Oc This field holds the time associated with the event being reported in the SM	SM User Data Header	Oc	This field carries the user data header extracted from the user data of the
TPDU. This information is only applicable to delivery report charging procedures or where ECUR is employed.  SM Discharge Time  Oc This field holds the time associated with the event being reported in the SM			
procedures or where ECUR is employed.  SM Discharge Time Oc This field holds the time associated with the event being reported in the SM	SM Status	Oc	
SM Discharge Time O <sub>C</sub> This field holds the time associated with the event being reported in the SM			
	OM B: 1 T		procedures or where ECUR is employed.
	SIVI Discharge Time	Oc	
procedures.	L	L	procedures.

Number of Messages Sent	Oc	Indicates the number of SMSs sent by the IMS application or the total number of short messages when this SM is part of concatenated short message, if applicable.
SM Service Type	Oc	This field indicates the type of SM service that caused the charging interaction. It is only applicable for SM supplementary service procedures.
SM Sequence Number	Oc	This field holds the sequence number of this SM within the concatenated short message when applicable. This field is present only in case of concatenated short message.  This field is only for offline charging.
SMS result	С	The field holds the result of the attempted SM transaction, if unsuccessful. This field is only for offline charging.
SM Device Trigger Indicator	Oc	This field holds indication on the device trigger submission to SMS-SC: request, replace or recall.
SM Device Trigger information	Oc	This field holds the set of information related to SMS transaction for Device Trigger.
MTC IWF Address	Oc	This field holds the MTC IWF address which originated the device trigger.
SM DT Reference Number	Oc	This field holds the Reference Number related to the device trigger request, if available.
SM Serving Node	Oc	This field holds the serving node identity, i.e. SGSN/MME/MSC identity serving the UE, as received from MTC-IWF, if available.
SM DT Validity Period	Oc	This field holds the validity period of the device trigger request, if available.
SM DT Priority Indication	Oc	This field holds the priority of the device trigger request, if available.
SMS Application Port ID	Oc	This field holds the Application Port ID of the triggering application for the device trigger request, if available.
MTC IWF Address	Oc	This field holds the MTC IWF address used by the SMS-SC for the Mobile Originating message transfer to the SCS/AS.
SMS Application Port ID	Oc	This field holds the Application Port ID of the Mobile Originating message handled by the SMS-SC.
External Identifier	Ом	This field holds the External Identifier associated to the sender of the Mobile Originated short message, if available.

- NOTE 1: The case of multi-destinations of SMS refers to SMS and Internet Electronic Mail interworking as specified in clause 3.8 of TS 23.040 [7].
- NOTE 2: Implementations vary as to the originator address that is presented to an end user for a Delivery Report.

  Typically the originator address either identifies the SMS node that generated the Delivery Report or the originator address of a Delivery Report identifies the recipient of the original message that triggered this Report. It is expected that the charging event contains the information presented to the end user.
- NOTE 3: There is a distinction between short numbers (as conveyed in originator and/or recipient address fields) and the identification of SM applications (as carried in SM Originator Interface and/or SM Destination Interface). Short numbers are used by end users to address a service of an applications. Multiple short numbers may map to one application capable of multiple services. The identification of an application is how an application is know to the operator.

# 6.3.1A Detailed message format for offline charging

This clause specifies the charging data that are sent by the SMS Node in the Charging Data Request, with [Event] Operation Type.

When a particular field is not supported, this field is marked with "-".

Table 6.3.1A.1 illustrates the basic structure of the supported fields in Service Information of the *Charging Data Request* message for SMS offline charging.

Table 6.3.1A.1: Supported fields in Charging Data Request message

	Node Type		CM	S-C		IP-SM	CW
	CDR Type	SC-	SC-	SC-	SC-	ISM-SMO	ISM-SMT
Information	ODIX Type	SMO	SMT	DVT-T4	SMO-T4	13IVI-3IVIO	IOW-OW I
Element	Supported Operation	E	E	E	E	Е	E
	Types						
Session Identifier		Е	Е	E	E	Е	Е
Originator Host		Е	Е	Е	Е	Е	Е
Originator Realm		Е	E	Е	E	Е	Е
<b>Destination Domain</b>		Е	Е	Е	Е	E	Е
Operation Type		Е	Е	Е	Е	Е	Е
Operation Number		E	Е	E	E	Е	Е
Operation Identifier		E	Е	Е	Е	E	Е
User Name		Е	E	E	E	E	E
Destination Host		E	E	Е	E	E	E
Operation Interval		-	-	-	-	-	-
Origination State		E	Е	Е	E	E	E
Origination Timestan	np	E	Е	Е	E	E	E
Proxy Information		E	Е	Е	E	E	E
Route Information		E	Е	Е	E	E	E
Operation Token		E	E	Е	Е	E	E
	n with MMS, PS, IMS and	d SMS Info	ormation		•		
SMS Node		-	-	-	E	-	-
SM Client Address		E	E	E	E	Е	Е
Originator SCCP Ad		Е	Е	-	E	E	E
Originator Received	Address	Е	Е	-	E	E	Е
Recipient Info		E	E	E	E	Е	E
SMSC Address		-	-	-	-	-	-
SM Data Coding Sch	neme	Е	E	-	E	E	E
SM Message Type		Е	E	E	E	E	Е
SM Originator Interfa	ace	-	E	-	-	-	Е
SM Protocol Id		Е	-	-	E	Е	-
SM Reply Path Requ		Е	E	-	E	E	E
SM User Data Head	er	Е	E	-	E	E	E
SM Status		-	E	-	E	-	E
SM Discharge Time		-	E	-	-	-	E
Number of Message	s Sent	Е	E	-	-	E	E
SM Service Type		-	-	-	-	-	-
SMS result		Е	E	E	E	Е	Е
SM Sequence Numb		Е	E	-	-	E	E
SM Device Trigger Ir		-	-	E	E	-	-
SM Device Trigger in	nformation	-	E	E	E	-	E
Originator Address		Е	E	E	E	Е	Е
Submission Time		Е	E	Е	E	E	E
Priority		-	E	-	-	-	Е
Message Id		E	E	-	E	E	Е
Message Size		Е	E	-	E	E	Е
Message Class		E	E	-	E	Е	E
Delivery Report Req	uested	Е	Е	-	Е	E	Е
PDP Address		-	-	-	-	E	E
3GPP User Location	ı Info	Е	Е	-	E	E	E
3GPP RAT Type		E	E	-	E	E	E
MS Time Zone		Е	E	-	E	Е	Е
User Equipment Info	)	E	Е	-	E	E	Е
User Session Id		-	-	-	-	E	Е
Number Portability ro		-	-	-	-	E	Е
Carrier Select routing	g information	-	-	-	-	E	E
MTC IWF Address			-	-	E	-	-
SMS Application Por	rt ID	-	-	-	E	-	-
External Identifier		-	-	-	E	-	-

### 6.3.2 Formal parameter description

## 6.3.2.1 SMS charging information for CDRs

The detailed definitions, abstract syntax and encoding of the SMS CDR parameters are specified in TS 32.298 [3].

#### 6.3.2.2 SMS charging information for charging events

The detailed charging event parameter definitions are specified in TS 32.299 [50].

# 6.3.3 Detailed message format for online charging

The Operation types are listed in the following order: I [initial]/ T [terminate]/E [event]. Therefore, when all Operation types are possible it is marked as ITE. If only some Operation types are allowed for a node, only the appropriate letters are used (i.e. IT or E) as indicated in the table heading. The omission of an Operation type for a particular field is marked with "-" (i.e. I-E). Also, when an entire field is not allowed in a node the entire cell is marked as "-".

Table 6.3.3.1 illustrates the basic structure of the supported fields in the Debit / Reserve Units Request for SMS, T4 Device Triggering, and for MO-SMS via T4 submission, online charging.

Table 6.3.3.1: Supported fields in Debit / Reserve Units Request message

Information Element	Service Type	SMS	T4 Device Triggering	MO-SMS T4
	Supported Operation Types	I/T/E	E	I/T
Session Identifier		ITE	E	IT
Originator Host		ITE	E	ΙΤ
Originator Domain		ITE	Е	IT
Destination Domain		ITE	E	ΙΤ
Operation Identifier		ITE	E	IT
Operation Token		ITE	E	IT
Operation Type		ITE	E	IT
Operation Number		ITE	E	IT
Destination Host		ITE	Е	IT
User Name		ITE	Е	ΙΤ
Origination State		ITE	-	ΙΤ
Origination Timestamp		ITE	Е	ΙΤ
Subscriber Identifier		ITE	E	ΙΤ
Termination Cause		-T-	-	-T
Requested Action		E	E	-
Multiple Operation		ITE	Е	IT
Multiple Unit Operation		ITE	Е	IT
Subscriber Equipment Nu	umber	ITE	-	IT
Proxy Information		ITE	Е	IT
Route Information		ITE	Ē	İT
Service Information		ITE	E	İT
	h MMS, PS, IMS and SMS Info		_	
SMS Node		ITE	-	ΙΤ
SM Client Address		ITE	E	iT
Originator Info		ITE	E	IT
Recipient Info		ITE	E	IT
SMSC Address		ITE	<del>                                     </del>	
		ITE	-	- IT
SM Data Coding Scheme	<del>)</del>	ITE	E E	IT
SM Message Type			E	IT
SM Originator Interface		ITE	-	-
SM Protocol Id	.1	ITE	-	IT
SM Reply Path Requeste	ea	ITE	-	IT IT
SM User Data Header		ITE	-	IT IT
SM Status		ITE	-	IT
SM Discharge Time		ITE	-	-
Number of Messages Se	nt	ITE	-	-
SM Service Type		ITE	<u>-</u>	
SMS result		-	E	IT
SM Sequence Number			-	-
SM Device Trigger Indica		ITE	E	-
SM Device Trigger inform	nation	ITE	E	-
Originator Address		ITE	-	IT
Submission Time		ITE	E	IT
Priority		ITE	-	IT
Message Id		ITE	-	IT
Message Size		ITE	-	IT
Message Class		ITE	-	IT
Delivery Report Requeste	ed	ITE	-	IT
PDP Address		ITE	-	-
3GPP User Location Info		ITE	-	ΙΤ
3GPP RAT Type		ITE	-	ΙΤ
MS Time Zone		ITE	-	ΙΤ
User Equipment Info		-	-	-
User Session Id		ITE	-	-
Number Portability routing	g information	ITE	-	-
Carrier Select routing info		ITE	-	-
MTC IWF Address		-	_	IT
SMS Application Port ID		-	_	IT
External Identifier		-	-	-T
LAGINAL IUGIIIIIIGI		-	1	-1

# 6.4 Bindings for SMS charging

This clause describes the mapping between the Service Information fields, AVPs and CDR parameters for SMS charging.

Table 6.4.1 describes the mapping of the Information Element, AVP and CDR parameter of SC-SMO and SC-SMT CDRs in SMS charging.

Table 6.4.1: Bindings of CDR parameter, Information Element and AVP

CDR parameter	Information Element	AVP
	Service Information	Service-Information
	SMS Information	SMS-Information
	SMS Node	SMS-Node
SMS Node Address	SM Client Address	Client-Address
Originator SCCP Address	Originator SCCP Address	Originator-SCCP-Address
Originator Received Address	Originator Received Address	Originator-Received-Address
Recipient Info	Recipient Info	Recipient-Info
Recipient IMSI	Recipient Address	Recipient-Address
Recipient MSISDN	Recipient Address	Recipient-Address
Recipient Other Address	Recipient Address	Recipient-Address
Recipient Received Address	Recipient Received Address	Recipient-Received-Address
Recipient SCCP Address	Recipient SCCP Address	Recipient-SCCP-Address
SM Destination Interface	SM Destination Interface	Destination-Interface
SM Recipient Protocol Id	SM Protocol Id	SM-Protocol-Id
SM Data Coding Scheme	SMSC Address SM Data Coding Scheme	SMSC-Address Data-Coding-Scheme
SM Message Type	SM Message Type	SM-Message-Type
SM Originator Interface	SM Originator Interface	Originator-Interface
SM Originator Protocol Id	SM Protocol Id	SM-Protocol-Id
SM Reply Path Requested	SM Reply Path Requested	Reply-Path-Requested
SM User Data Header	SM User Data Header	SM-User-Data-Header
SM Status	SM Status	SM-Status
SM Discharge Time	SM Discharge Time	SM-Discharge-Time
SM Total Number	Number of Messages Sent	Number-of-Messages-Sent
-	SM Service Type	SM-Service-Type
SMS result	SMS result	SMS-result
SM Sequence Number	SM Sequence Number	SM-Sequence-Number
SM Device Trigger Indicator	SM Device Trigger Indicator	SM-Device-Trigger-Indicator
SM Device Trigger information	SM Device Trigger information	SM-Device-Trigger-information
MTC IWF Address	MTC IWF Address	MTC-IWF-Address
SM DT Reference Number	SM DT Reference Number	Reference-Number
SM Serving Node	SM Serving Node	Serving-Node
SM DT Validity Period	SM DT Validity Period	Validity-Time
SM DT Priority Indication	SM DT Priority Indication	Priority-Indication
SMS Application Port ID	SMS Application Port ID	Application-Port-Identifier
MTC IWF Address	MTC IWF Address	MTC-IWF-Address
SMS Application Port ID	SMS Application Port ID	Application-Port-Identifier
External Identifier	External Identifier	External-Identifier
Originator IMSI	MMS Information	MMS-Information
Originator MSISDN	Originator Address Originator Address	Originator-Address Originator-Address
Originator Other Address	Originator Address Originator Address	Originator-Address Originator-Address
Event Time stamp	Submission Time	Submission-Time
Submission Time	Submission Time	Submission-Time Submission-Time
SM Priority	Priority	Priority
Message Reference	Message Id	Message-ID
Message size	Message Size	Message-Size
Message Class	Message Class	Message-Class
SM Delivery Report Requested	Delivery Report Requested	Delivery-Report-Requested
-	PS Information	PS-Information
PDP Address	PDP Address	PDP-Address
User Location Info	3GPP User Location Info	3GPP-User-Location-Info
RAT Type	3GPP RAT Type	3GPP-RAT-Type
UE Time Zone	MS Time Zone	3GPP-MS-Time-Zone
Served IMEI	User Equipment Info	User-Equipment-Info
Subscriber Equipment Number	User Equipment Info	User-Equipment-Info
-	IMS Information	IMS-Information
User Session Id	User Session Id	User-Session-Id
Number Portability routing	Number Portability routing	Number-Portability-routing-
information	information	information
Carrier Select routing information	Carrier Select routing information	Carrier-Select-routing- information
IIIIOIIIIalioii	monnation	וווטוווומווטוו

# 6.5 Definition of the SMS converged charging information

## 6.5.1 General

The Charging Information parameter used for SMS converged charging is provided in the following sub-clauses.

# 6.5.2 Definition of SMS charging information

SMS specific charging information used for SMS converged charging is provided within the SMS charging Information.

Table 6.5.2.1: Structure of SMS Charging information

Information Element	Category	Description
Originator Info		This field is a grouped field and holds information on originator of
	Ом	the SMS
Originator SUPI	Ом	This field holds the SUPI of the originator of the SMS, if available.
		This field is present if different from subscriber identifier field.
Originator GPSI	Oc	This field holds the GPSI of the originator of the SMS, if available.
Originator Other Address		This field holds the address of the originator of the SMS, when
	Ом	different from SUPI and GPSI, if available: e.g. email, short code.
	_	This field may have multiple occurences.
Originator Received Address	Oc	Described in table 6.3.1.2.1
Originator SCCP Address	Oc	Described in table 6.3.1.2.1
SM Originator Interface	Ом	Described in table 6.3.1.2.1
SM Originator Protocol Id	Ос	Described in table 6.3.1.2.1: SM Protocol Id information element
Recipient Info	Oc	Described in table 6.3.1.2.1
Recipient SUPI	Ом	This field holds the SUPI of the recipient of the SMS, if available.
		This field is present if different from subscriber identifier field.
Recipient GPSI	Oc	This field holds the GPSI of the recipient of the SMS, if available.
Recipient Other Address	Oc	This field holds the address of the recipient of the SMS, when
		different from SUPI and GPSI, if available: e.g. email, short code.
D :: 1D : 1A11		This field may have multiple occurences
Recipient Received Address	Oc	Described in table 6.3.1.2.1
Recipient SCCP Address	Oc	Described in table 6.3.1.2.1
SM Destination Interface	Ом	Described in table 6.3.1.2.1
SM Recipient Protocol Id	Oc	Described in table 6.3.1.2.1: SM Protocol Id information element.
User Equipment Info	Oc	This field holds the identification of the terminal (i.e. PEI, MAC
Decreas la Out	<del></del>	Address) used by the UE the SMS transaction, if available.  This field holds an indication of the UE is an in-bound roamer. This
Roamer In Out	Oc	
User Location Info	Oc	field is present only if UE is identified as a roamer.  Described in table 6.3.1.2.1
UE Time Zone	Oc	Described in table 6.3.1.2.1
	Oc	
RAT Type SMSC Address	Ом	Described in table 6.3.1.2.1 Described in table 6.3.1.2.1
SM Data Coding Scheme	Ом	Described in table 6.3.1.2.1
SM Message Type	Ом	Described in table 6.3.1.2.1
SM Reply Path Requested	O <sub>C</sub>	Described in table 6.3.1.2.1
SM User Data Header	Oc	Described in table 6.3.1.2.1
SM Status	Oc	Described in table 6.3.1.2.1
SM Discharge Time	Oc	Described in table 6.3.1.2.1
Number of Messages Sent	Oc	Described in table 6.3.1.2.1
SM Service Type	Oc	Described in table 6.3.1.2.1
SM Sequence Number	Oc	Described in table 6.3.1.2.1
<u>'</u>		
SMS result	С	Described in table 6.3.1.2.1
Submission Time	Oc	Described in table 6.3.1.2.1
SM Priority	Oc	Described in table 6.3.1.2.1
Message Reference	Ом	Described in table 6.3.1.2.1
Message Size	Ом	Described in table 6.3.1.2.1
Message Class	Ом	Described in table 6.3.1.2.1
Delivery Report Requested	Oc	Described in table 6.3.1.2.1

# 6.5.3 Detailed message format for converged charging

The following clause specifies per Operation Type the charging data that are sent by SMS Node for 5G SMS converged charging.

The Operation Types are listed in the following order: I (Initial)/T (Termination)/E (Event). Therefore, when all Operation Types are possible it is marked as ITE. If only some Operation Types are allowed for a node, only the

appropriate letters are used (i.e. IT or E) as indicated in the table heading. The omission of an Operation Type for a particular field is marked with "-" (i.e. I-E). Also, when an entire field is not allowed in a node the entire cell is marked as "-".

Table 6.5.3.1 defines the basic structure of the supported fields in the *Charging Data Request* message for SMS converged charging.

Table 6.5.3.1: Supported fields in Charging Data Request message

Information Element	Node Type	SMSF				
	Supported Operation	ITE				
	Types					
Session Identifier	ITE					
Subscriber Identifier						
NF Consumer Identification						
Invocation Timestamp						
Invocation Sequence Number						
Retransmission Indicator						
One-time Event		E				
One-time Event Type		E				
Service Specification Information	1	ITE				
Notify URI		-				
Triggers		ITE				
Multiple Unit Usage		ITE				
Rating Group		IT-				
Requested Unit		l				
Used Unit Container		IT-				
SMS Charging Information						
Originator Info						
Recipient Info						
User Equipment Info						
Roamer In Out						
User Location Info						
UE Time Zone						
RAT Type						
SMSC Address						
SM Data Coding Scheme						
SM Message Type						
SM Reply Path Requested		ITE				
SM User Data Header		ITE				
SM Status		ITE				
SM Discharge Time		ITE				
Number of Messages Sent						
SM Service Type						
SM Sequence Number						
SMS result						
Submission Time						
SMPriority						
Message Reference						
Message Size						
Message Class		ITE				
Delivery Report Requested						

Table 6.5.3.2 defines the basic structure of the supported fields in the *Charging Data Response* message for SMS converged charging.

Table 6.5.3.2: Supported fields in Charging Data Response message

Information Element	Node Type	SMSF
	Supported Operation Types	ITE
Session Identifier		ITE
Invocation Timestamp		ITE
Invocation Result		ITE
Invocation Sequence Number		ITE
Session Failover		
Triggers		-
Multiple Unit information		I-E
Result Code		I
Rating Group		I
Granted Unit		I
Validity Time		

# 6.5.4 Formal SMS converged charging parameter description

### 6.5.4.1 SMS charging CHF CDR parameters

The detailed definitions, abstract syntax and encoding of the SMS charging CHF CDR parameters are specified in TS 32.298 [51].

## 6.5.4.2 SMS charging resources attributes

The detailed definitions of resources attributes used for SMS charging are specified in TS 32.291 [58].

# 6.6 Bindings for SMS converged charging

This mapping between the Information Elements, resource attributes and CHF CDR parameters for SMS converged charging is described in clause 7 of TS 32.291 [58].

# Annex A (informative): Bibliography

This Annex is a placeholder for documents which are not explicitly cited in this specification.

# Annex B (informative): Change history

	Change history							
Date	TSG #	TSG Doc.	CR	Re v	Subject/Comment	C at	Old	New
Sep 2007	SP-37	SP-070620			Submitted to TSG SA#37 for Information		1.0.0	
Dec 2007	SP-38	SP-070748			Submitted to TSG SA#38 for Approval		2.0.0	8.0.0
Dec 2007					editHelp: the figures are now visible in normal view		8.0.0	8.0.1
	SP-39	SP-080074	000 1		Correction on Service Information for SMS Charging	F	8.0.1	8.1.0
Jun 2008	SP-40	SP-080330	000		Support of Number Portability and Carrier Selection in SMS Online Charging	В	8.1.0	8.2.0
Sep 2008	SP-41	SP-081216	000		Multiple SMS destination – Alignment with TS 23.040	С	8.2.0	8.3.0
Sep 2008	SP-41	SP-081224	000		Introduce Online Charging from SMS-SC into 3GPP TS 32.274	В	8.2.0	8.3.0
Dec 2008	SP-42	SP-080706	000		Correction on Multiple Unit Operation category	F	8.3.0	8.4.0
Dec 2008	SP-42	SP-080706			Add SMS-SC as SMS node type	В	8.3.0	8.4.0
Dec 2008	SP-42	SP-080706	_		Additional Address Info for SMS charging	В	8.3.0	8.4.0
Dec 2008	SP-42	SP-080706	000		Add charging of SMS services to 32.274	В	8.3.0	8.4.0
	SP-43	SP-090045	,		SMS IE structure alignment	F	8.4.0	8.5.0
Jun 2009	SP-44	SP-090293	001		Clarification of "Termination charge" and application addressing	F	8.5.0	8.6.0
Sep 2009	SP-45	SP-090536	001		IE usage for Delivery Reports and Application Identifiers	F	8.6.0	8.7.0
Dec 2009	-	-	-	-	Update to Rel-9 version (MCC)	-	8.7.0	9.0.0
Mar 2011	-	-	-	-	Update to Rel-10 version (MCC)	-	9.0.0	10.0.0
Sep- 2012	SP-57	SP-120575	001 4	-	Addition of MS Timezone for NetLoc	В	10.0.0	11.0.0
	SP-59	SP-130055	001 7	1	Introduction of SMS-SC Offline Charging Architecture	В	11.0.0	12.0.0
Mar 2013					Editorial changes on CDR tables (MCC)		12.0.0	12.0.1
Jun-2013	SP-60	SP-130274	001 8	1	Introduction SMS Offline charging principles and flows	В	12.0.1	12.1.0
Dec- 2013	SP-62	SP-130628	002 0	1	Introduce Charging Data Request/Response in flow description	В	12.1.0	12.2.0
			002 1	-	Introduction of offline charging Diameter error cases	В		
			002 2	1	Introduction of Rf message content	В		
Mar- 2014	SP-63	SP-140045	002 4	1	Introduction of information for SMS offline Charging	В	12.2.0	12.3.0
			002 7	-	SCS Identity identified as Originator for Device Triggering	В		
			002 8	1	Introduction of new SC-SMO and SC-SMT CDRs description	В		
2014-07	-	-	-	-	Rapporteur/MCC: General editorial changes and clean-up.	-	12.3.0	12.3.1
2014-09	SP-65	SP-140564	002 9	1	Corrections for alignment between charging specifications	F	12.3.1	12.4.0
2014-12	SP-66	SP-140805	003 0	-	Corrections on definition for parameter category	F	12.4.0	12.5.0
2015-06	SP-68	SP-150327	003 1	-	Correction on category for MSISDN from Om to Oc for SMS CDRs	F	12.5.0	12.6.0
2016-01					Update to Rel-13 (MCC)		12.6.0	13.0.0

MO-SMS via T4   Remove Editor's Note in clause 5.2.3, 5.2.4, 5.2.5, and   14.1.0   6.1.2   14.2.0							Change history	
2016-09   SA#73   SP-160622   0032   1   F   Correction on use of Multiple Operation and Multiple Unit Operation for IEC   O	Date	Meeting	TDoc	CR	Rev	Cat		-
Operation for IEC	2016.00	C \ #72	SD 160622	0033	1		Correction on use of Multiple Operation and Multiple Unit	
2017-03   SA874   SP-160847   0033   1   F   Correction SMS Delivery handling   14.0.0   2017-03   SA875   SP-170138   0034   1   D   Remove reference to RFC 3588   14.1.0   2017-03   SA875   SP-170135   0036   1   B   Introduce charging principle for MSISDN-less MO-SMS via   2017-03   SA875   SP-170135   0036   - B   Introduce Message flows offline charging for MSISDN-less   14.1.0   2017-03   SA875   SP-170135   0036   - B   Introduce Message flows offline charging for MSISDN-less   14.1.0   2017-04   SA876   SP-170800   0038   1   B   Remove Editor's Note in clause 5.2.3, 5.2.4, 5.2.5, and   6.1.2   6.1.2   6.1.2   6.1.2   2017-05   SA876   SP-170800   0038   1   B   Introduce Message flows offline charging for MSISDN-less   14.2.0   2017-06   SA876   SP-170800   0041   1   B   Introduce Message flows online charging for Device   17/10/2014   2017-06   SA876   SP-170800   0041   1   B   Introduce Message flows online charging for Device   17/10/2014   2017-06   SA876   SP-170800   0046   1   B   Introduce Message flows online charging for MSISDN-less   14.2.0   2017-06   SA876   SP-170800   0046   1   B   Introduce Message flows online charging for MSISDN-less   14.2.0   2017-06   SA876   SP-170800   0048   - B   Introduce Message flows online charging for MSISDN-less   14.2.0   2017-06   SA876   SP-170800   0048   - B   Introduce New CDR for Device Triggering   14.2.0   2017-06   SA876   SP-170800   0048   - B   Remove T4 Device Trigger and SMS MO via T4   14.2.0   2018-06   SA876   SP-170800   0049   1   B   Introduce Device Trigger and SMS MO via T4   14.2.0   2018-12   SA882   SP-181052   0056   1   B   Introduce MCDR for SMS MO via T4   14.2.0   2018-12   SA882   SP-181052   0056   1   B   Introduce MCDR for SMS MO via T4   14.2.0   2018-12   SA882   SP-181052   0056   1   B   Introduce MCDR for SMS MO via T4   14.2.0   2018-12   SA882   SP-181052   0056   1   B   Introduce MCDR for SMS MO via T4   14.2.0   2018-12   SA882   SP-181052   0056   1   B   Introduce MCDR for SMS MO via T4   14.2.0   2018-1	2010-09	SA#13	SF-100022	0032	'		Operation for IEC	
2017-03   SA#75   SP-170138   O034   1   D   Remove reference to RFC 3588   14.1.0	2016-12	SA#74	SP-160847	0033	1	F		14 0 0
2017-03   SA#75   SP-170135   0035   1   B   Introduce charging principle for MSISDN-less MO-SMS via   14.1.0   T4   T4   T2   T4   T4   T4   T4   T4						1.		
T4								
MO-SMS via T4   Remove Editor's Note in clause 5.2.3, 5.2.4, 5.2.5, and   14.1.0							• • • • • • • • • • • • • • • • • • • •	
1.2	2017-03	SA#75	SP-170135	0036	=	В		14.1.0
2017-06   SA#76   SP-170500   0039   1   B   Introduce additional Message flows offline charging for   14.2.0   Device Triggering   14.2.0	2017-03	SA#75	SP-170135	0037	1	В		14.1.0
Device Triggering     Device Triggering	2017-06	SA#76		0038	1	В		14.2.0
Triggering	2017-06	SA#76	SP-170500	0039	1	В		14.2.0
MO-SMS via T4     MO-SMS via T4       MO-SMS via T4	2017-06	SA#76	SP-170500	0040	1	В		14.2.0
2017-06   SA#76   SP-170500   0047   -   B   Clarify the chargeable events for SMS via T4   14.2.0	2017-06	SA#76	SP-170500	0041	1	В		14.2.0
2017-06   SA#76   SP-170500   0048   -   B   Remove T4 Device Trigger dedicated fields from SC-SMO and SC-SMT CDRs   Introduce Device Trigger and SMS MO via T4 in SMS   Introduce Device Trigger and SMS MO via T4 in SMS   Introduce Device Trigger and SMS MO via T4 in SMS   Introduce Device Trigger and SMS MO via T4 in SMS   Introduce Device Trigger and SMS MO via T4   Introduce Device Trigger Addition of SMS Care Introduction Of SMS Introduction Of Introduction Of I	2017-06	SA#76	SP-170500	0046	1	В	Introduce new CDR for Device Triggering	14.2.0
SA#76   SP-170500   O049   1   B   Introduce Device Trigger and SMS MO via T4 in SMS   14.2.0	2017-06	SA#76	SP-170500	0047	-	В	Clarify the chargeable events for SMS via T4	14.2.0
Introduction of SMS as a new Node for SMS SMS   15.10	2017-06	SA#76	SP-170500	0048	-	В	Remove T4 Device Trigger dedicated fields from SC-SMO 14.	
2018-06         -         -         -         -         -         -         -         15.0.0           2018-12         SA#82         SP-181052         0053         1         B         Addition of Converged Charging         15.1.0           2018-12         SA#82         SP-181052         0054         1         B         Introduction of SMSF as a new Node for SMS charging         15.1.0           2018-12         SA#82         SP-181052         0056         1         B         Introduction of CHF CDR generation for SMSF         15.1.0           2018-12         SA#82         SP-181052         0057         2         B         Introduction of Message content charging SMSF         15.1.0           2018-12         SA#82         SP-181052         0058         2         B         Introduction of CHF CDR description for SMSF         15.1.0           2018-12         SA#82         SP-181052         0059         3         B         Introduction of SMS information converged charging         15.1.0           2018-12         SA#82         SP-181052         0060         -         B         Introduction of SMS information converged charging on the stage of the stage of the stage of the stage of the stage of the stage of the stage of the stage of the stage of the stage of the stage of the stage of the stage of the stage of the stage of	2017-06	SA#76	SP-170500	0049	1	В		14.2.0
2018-12   SA#82   SP-181052   0053   1   B   Addition of Converged Charging   15.1.0	2017-06	SA#76	SP-170500	0050	-	В	Introduce new CDR for SMS MO via T4	14.2.0
2018-12         SA#82         SP-181052         0054         1         B         Introduction of SMSF as a new Node for SMS charging         15.1.0           2018-12         SA#82         SP-181052         0056         1         B         Introduction of CHF CDR generation for SMSF         15.1.0           2018-12         SA#82         SP-181052         0057         2         B         Introduction of Message content charging SMSF         15.1.0           2018-12         SA#82         SP-181052         0058         2         B         Introduction of CHF CDR description for SMSF         15.1.0           2018-12         SA#82         SP-181052         0059         3         B         Introduction of CHF CDR description for SMSF         15.1.0           2018-12         SA#82         SP-181052         0059         3         B         Introduction of SMS information converged charging         15.1.0           2018-12         SA#82         SP-181052         0060         -         B         Introduction of SMS information converged charging         15.1.0           2018-12         SA#82         SP-181052         0060         -         B         Introduction of SMS charging for IP-SM-GW CDRs         15.1.0           2018-12         SA#82         SP-181052         0063 <td>2018-06</td> <td>-</td> <td>-</td> <td>-</td> <td>-</td> <td>-</td> <td>Update to Rel-15 version (MCC)</td> <td>15.0.0</td>	2018-06	-	-	-	-	-	Update to Rel-15 version (MCC)	15.0.0
2018-12   SA#82   SP-181052   0056   1   B   Introduction of CHF CDR generation for SMSF   15.1.0	2018-12	SA#82	SP-181052	0053	1	В	Addition of Converged Charging	15.1.0
2018-12   SA#82   SP-181052   0057   2   B   Introduction of Message content charging SMSF   15.1.0	2018-12	SA#82	SP-181052	0054	1	В	Introduction of SMSF as a new Node for SMS charging	15.1.0
2018-12         SA#82         SP-181052         0058         2         B         Introduction of CHF CDR description for SMSF         15.1.0           2018-12         SA#82         SP-181052         0059         3         B         Introduction of SMS information converged charging         15.1.0           2018-12         SA#82         SP-181052         0060         -         B         Introduction of 5GS for SMS charging via Ro Rf         15.1.0           2018-12         SA#82         SP-181052         0061         1         B         Introduction of offline charging for IP-SM-GW architecture and flows         15.1.0           2018-12         SA#82         SP-181052         0062         1         B         Introduction of offline charging for IP-SM-GW architecture and flows         15.1.0           2018-12         SA#82         SP-181052         0063         1         B         Introduction of offline charging for IP-SM-GW architecture and flows         15.1.0           2018-12         SA#82         SP-181052         0063         1         B         Introduction of Detailed message format         15.1.0           2018-12         SA#82         SP-181052         0064         -         B         Introduction of Caluses on formal description and binding         15.1.0           2018-12	2018-12	SA#82	SP-181052	0056	1	В	Introduction of CHF CDR generation for SMSF	15.1.0
2018-12         SA#82         SP-181052         0059         3         B         Introduction of SMS information converged charging         15.1.0           2018-12         SA#82         SP-181052         0060         -         B         Introduction of 5GS for SMS charging via Ro Rf         15.1.0           2018-12         SA#82         SP-181052         0061         1         B         Introduction of offline charging for IP-SM-GW architecture and flows         15.1.0           2018-12         SA#82         SP-181052         0062         1         B         Introduction of offline charging for IP-SM-GW CDRs         15.1.0           2018-12         SA#82         SP-181052         0063         1         B         Introduction of Detailed message format         15.1.0           2018-12         SA#82         SP-181052         0064         -         B         Introduction of Clauses on formal description and binding         15.1.0           2018-12         SA#82         SP-181052         0680         1         B         Addition of SMS Charging to CHF CDR         15.1.0           2019-03         SA#83         SP-190117         0065         -         F         Correction of NF Consumer Information         15.2.0           2019-12         SA#86         SP-191163 <t< td=""><td>2018-12</td><td>SA#82</td><td>SP-181052</td><td>0057</td><td>2</td><td>В</td><td>Introduction of Message content charging SMSF</td><td>15.1.0</td></t<>	2018-12	SA#82	SP-181052	0057	2	В	Introduction of Message content charging SMSF	15.1.0
2018-12         SA#82         SP-181052         0059         3         B         Introduction of SMS information converged charging         15.1.0           2018-12         SA#82         SP-181052         0060         -         B         Introduction of 5GS for SMS charging via Ro Rf         15.1.0           2018-12         SA#82         SP-181052         0061         1         B         Introduction of offline charging for IP-SM-GW architecture and flows         15.1.0           2018-12         SA#82         SP-181052         0062         1         B         Introduction of offline charging for IP-SM-GW CDRs         15.1.0           2018-12         SA#82         SP-181052         0063         1         B         Introduction of Detailed message format         15.1.0           2018-12         SA#82         SP-181052         0063         1         B         Introduction of Caluses on formal description and binding         15.1.0           2018-12         SA#82         SP-181052         0660         1         B         Addition of SMS Charging to CHF CDR         15.1.0           2019-03         SA#83         SP-190117         0065         -         F         Correction of NF Consumer Information         15.2.0           2019-03         SA#86         SP-191163 <t< td=""><td>2018-12</td><td>SA#82</td><td>SP-181052</td><td>0058</td><td>2</td><td>В</td><td>Introduction of CHF CDR description for SMSF</td><td>15.1.0</td></t<>	2018-12	SA#82	SP-181052	0058	2	В	Introduction of CHF CDR description for SMSF	15.1.0
2018-12         SA#82         SP-181052         0060         -         B         Introduction of 5GS for SMS charging via Ro Rf         15.1.0           2018-12         SA#82         SP-181052         0061         1         B         Introduction of offline charging for IP-SM-GW architecture and flows         15.1.0           2018-12         SA#82         SP-181052         0062         1         B         Introduction of offline charging for IP-SM-GW CDRs         15.1.0           2018-12         SA#82         SP-181052         0063         1         B         Introduction of Detailed message format         15.1.0           2018-12         SA#82         SP-181052         0064         -         B         Introduction of clauses on formal description and binding         15.1.0           2018-12         SA#82         SP-181052         0680         1         B         Addition of SMS Charging to CHF CDR         15.1.0           2019-03         SA#83         SP-190117         0065         -         F         Correction of NF Consumer Information         15.2.0           2019-03         SA#83         SP-190117         0066         -         F         Correction of category Invocation result         15.2.0           2019-12         SA#86         SP-191163         0067 <td>2018-12</td> <td>SA#82</td> <td>SP-181052</td> <td>0059</td> <td>3</td> <td>В</td> <td>Introduction of SMS information converged charging</td> <td>15.1.0</td>	2018-12	SA#82	SP-181052	0059	3	В	Introduction of SMS information converged charging	15.1.0
2018-12         SA#82         SP-181052         0061         1         B         Introduction of offline charging for IP-SM-GW architecture and flows         15.1.0           2018-12         SA#82         SP-181052         0062         1         B         Introduction of offline charging for IP-SM-GW CDRs         15.1.0           2018-12         SA#82         SP-181052         0063         1         B         Introduction of Detailed message format         15.1.0           2018-12         SA#82         SP-181052         0064         -         B         Introduction of clauses on formal description and binding         15.1.0           2018-12         SA#82         SP-181052         0680         1         B         Addition of SMS Charging to CHF CDR         15.1.0           2019-03         SA#83         SP-190117         0065         -         F         Correction of NF Consumer Information         15.2.0           2019-03         SA#83         SP-190117         0066         -         F         Correction of category Invocation result         15.2.0           2019-12         SA#86         SP-191163         0067         1         F         Addition of Post Event Charging flows         15.3.0           2019-12         SA#86         SP-191163         0068	2018-12	SA#82	SP-181052	0060	-	В		15.1.0
2018-12         SA#82         SP-181052         0063         1         B         Introduction of Detailed message format         15.1.0           2018-12         SA#82         SP-181052         0064         -         B         Introduction of clauses on formal description and binding         15.1.0           2018-12         SA#82         SP-181052         0680         1         B         Addition of SMS Charging to CHF CDR         15.1.0           2019-03         SA#83         SP-190117         0065         -         F         Correction of NF Consumer Information         15.2.0           2019-03         SA#83         SP-190117         0066         -         F         Correction of category Invocation result         15.2.0           2019-12         SA#86         SP-191163         0067         1         F         Addition of Post Event Charging flows         15.3.0           2019-12         SA#86         SP-191163         0068         -         F         Correction of Service Specification Information         15.3.0           2019-12         SA#86         SP-191163         0070         1         F         Clarify CHF selection via NRF and roaming         15.3.0           2019-12         SA#86         SP-191163         0071         1         F	2018-12	SA#82	SP-181052	0061	1	В	Introduction of offline charging for IP-SM-GW architecture	15.1.0
2018-12         SA#82         SP-181052         0063         1         B         Introduction of Detailed message format         15.1.0           2018-12         SA#82         SP-181052         0064         -         B         Introduction of clauses on formal description and binding         15.1.0           2018-12         SA#82         SP-181052         0680         1         B         Addition of SMS Charging to CHF CDR         15.1.0           2019-03         SA#83         SP-190117         0065         -         F         Correction of NF Consumer Information         15.2.0           2019-03         SA#83         SP-190117         0066         -         F         Correction of category Invocation result         15.2.0           2019-12         SA#86         SP-191163         0067         1         F         Addition of Post Event Charging flows         15.3.0           2019-12         SA#86         SP-191163         0068         -         F         Correction of Service Specification Information         15.3.0           2019-12         SA#86         SP-191163         0070         1         F         Clarify CHF selection via NRF and roaming         15.3.0           2019-12         SA#86         SP-191163         0071         1         F	2018-12	SA#82	SP-181052	0062	1	В	Introduction of offline charging for IP-SM-GW CDRs	15.1.0
2018-12         SA#82         SP-181052         0064         -         B         Introduction of clauses on formal description and binding         15.1.0           2018-12         SA#82         SP-181052         0680         1         B         Addition of SMS Charging to CHF CDR         15.1.0           2019-03         SA#83         SP-190117         0065         -         F         Correction of NF Consumer Information         15.2.0           2019-03         SA#83         SP-190117         0066         -         F         Correction of category Invocation result         15.2.0           2019-12         SA#86         SP-191163         0067         1         F         Addition of Post Event Charging flows         15.3.0           2019-12         SA#86         SP-191163         0068         -         F         Correction of Service Specification Information         15.3.0           2019-12         SA#86         SP-191163         0070         1         F         Clarify CHF selection via NRF and roaming         15.3.0           2019-12         SA#86         SP-191163         0071         1         F         Correction of Multiple Unit Information         15.3.0           2019-12         SA#86         SP-191163         0071         1         F	2018-12	SA#82	SP-181052	0063	1	В		15.1.0
2018-12         SA#82         SP-181052         0680         1         B         Addition of SMS Charging to CHF CDR         15.1.0           2019-03         SA#83         SP-190117         0065         -         F         Correction of NF Consumer Information         15.2.0           2019-03         SA#83         SP-190117         0066         -         F         Correction of category Invocation result         15.2.0           2019-12         SA#86         SP-191163         0067         1         F         Addition of Post Event Charging flows         15.3.0           2019-12         SA#86         SP-191163         0068         -         F         Correction of message content for Post Event Charging         15.3.0           2019-12         SA#86         SP-191160         0069         -         F         Correction of Service Specification Information         15.3.0           2019-12         SA#86         SP-191163         0070         1         F         Clarify CHF selection via NRF and roaming         15.3.0           2019-12         SA#86         SP-191163         0071         1         F         Correction of Multiple Unit Information         15.3.0           2020-07         -         -         -         -         -         Update	2018-12	SA#82	SP-181052	0064	Ī-	В	· · · · · · · · · · · · · · · · · · ·	15.1.0
2019-03         SA#83         SP-190117         0065         -         F         Correction of NF Consumer Information         15.2.0           2019-03         SA#83         SP-190117         0066         -         F         Correction of category Invocation result         15.2.0           2019-12         SA#86         SP-191163         0067         1         F         Addition of Post Event Charging flows         15.3.0           2019-12         SA#86         SP-191163         0068         -         F         Correction of message content for Post Event Charging         15.3.0           2019-12         SA#86         SP-191160         0069         -         F         Correction of Service Specification Information         15.3.0           2019-12         SA#86         SP-191163         0070         1         F         Clarify CHF selection via NRF and roaming         15.3.0           2019-12         SA#86         SP-191163         0071         1         F         Correction of Multiple Unit Information         15.3.0           2020-07         -         -         -         -         -         Update to Rel-16 version (MCC)         16.0.0	2018-12	SA#82	SP-181052	0680	1	В	·	15.1.0
2019-03         SA#83         SP-190117         0066         -         F         Correction of category Invocation result         15.2.0           2019-12         SA#86         SP-191163         0067         1         F         Addition of Post Event Charging flows         15.3.0           2019-12         SA#86         SP-191163         0068         -         F         Correction of message content for Post Event Charging         15.3.0           2019-12         SA#86         SP-191160         0069         -         F         Correction of Service Specification Information         15.3.0           2019-12         SA#86         SP-191163         0070         1         F         Clarify CHF selection via NRF and roaming         15.3.0           2019-12         SA#86         SP-191163         0071         1         F         Correction of Multiple Unit Information         15.3.0           2020-07         -         -         -         -         -         Update to Rel-16 version (MCC)         16.0.0	2019-03		SP-190117	0065	ļ-	F		15.2.0
2019-12         SA#86         SP-191163         0067         1         F         Addition of Post Event Charging flows         15.3.0           2019-12         SA#86         SP-191163         0068         -         F         Correction of message content for Post Event Charging         15.3.0           2019-12         SA#86         SP-191160         0069         -         F         Correction of Service Specification Information         15.3.0           2019-12         SA#86         SP-191163         0070         1         F         Clarify CHF selection via NRF and roaming         15.3.0           2019-12         SA#86         SP-191163         0071         1         F         Correction of Multiple Unit Information         15.3.0           2020-07         -         -         -         -         Update to Rel-16 version (MCC)         16.0.0	2019-03		SP-190117	_	-	F		
2019-12         SA#86         SP-191163         0068         -         F         Correction of message content for Post Event Charging         15.3.0           2019-12         SA#86         SP-191160         0069         -         F         Correction of Service Specification Information         15.3.0           2019-12         SA#86         SP-191163         0070         1         F         Clarify CHF selection via NRF and roaming         15.3.0           2019-12         SA#86         SP-191163         0071         1         F         Correction of Multiple Unit Information         15.3.0           2020-07         -         -         -         -         Update to Rel-16 version (MCC)         16.0.0	2019-12			_	1	F		
2019-12         SA#86         SP-191160         0069         -         F         Correction of Service Specification Information         15.3.0           2019-12         SA#86         SP-191163         0070         1         F         Clarify CHF selection via NRF and roaming         15.3.0           2019-12         SA#86         SP-191163         0071         1         F         Correction of Multiple Unit Information         15.3.0           2020-07         -         -         -         -         Update to Rel-16 version (MCC)         16.0.0	2019-12				1-	F		
2019-12         SA#86         SP-191163         0070         1         F         Clarify CHF selection via NRF and roaming         15.3.0           2019-12         SA#86         SP-191163         0071         1         F         Correction of Multiple Unit Information         15.3.0           2020-07         -         -         -         -         Update to Rel-16 version (MCC)         16.0.0					-			
2019-12         SA#86         SP-191163         0071         1         F         Correction of Multiple Unit Information         15.3.0           2020-07         -         -         -         -         Update to Rel-16 version (MCC)         16.0.0				_	1	4	<del>`</del>	
2020-07 Update to Rel-16 version (MCC) 16.0.0				_	+		, ,	
		-	-	-	† <u>·</u>	<del> </del> -		
	2020-09	SA#89e	SP-200813	0076	<del>                                     </del>	F	Add Retransmission IE - non applicable	16.1.0

# History

	Document history							
V16.0.0	August 2020	Publication						
V16.1.0	November 2020	Publication						