ETSI TS 132 299 V12.6.0 (2014-10)



Digital cellular telecommunications system (Phase 2+); Universal Mobile Telecommunications System (UMTS); LTE;

Telecommunication management;
Charging management;
Diameter charging applications
(3GPP TS 32.299 version 12.6.0 Release 12)



Reference RTS/TSGS-0532299vc60 Keywords GSM,LTE,UMTS

ETSI

650 Route des Lucioles F-06921 Sophia Antipolis Cedex - FRANCE

Tel.: +33 4 92 94 42 00 Fax: +33 4 93 65 47 16

Siret N° 348 623 562 00017 - NAF 742 C Association à but non lucratif enregistrée à la Sous-Préfecture de Grasse (06) N° 7803/88

Important notice

The present document can be downloaded from: http://www.etsi.org

The present document may be made available in electronic versions and/or in print. The content of any electronic and/or print versions of the present document shall not be modified without the prior written authorization of ETSI. In case of any existing or perceived difference in contents between such versions and/or in print, the only prevailing document is the print of the Portable Document Format (PDF) version kept on a specific network drive within ETSI Secretariat.

Users of the present document should be aware that the document may be subject to revision or change of status.

Information on the current status of this and other ETSI documents is available at

http://portal.etsi.org/tb/status/status.asp

If you find errors in the present document, please send your comment to one of the following services: http://portal.etsi.org/chaircor/ETSI_support.asp

Copyright Notification

No part may be reproduced or utilized in any form or by any means, electronic or mechanical, including photocopying and microfilm except as authorized by written permission of ETSI.

The content of the PDF version shall not be modified without the written authorization of ETSI.

The copyright and the foregoing restriction extend to reproduction in all media.

© European Telecommunications Standards Institute 2014.
All rights reserved.

DECTTM, **PLUGTESTS**TM, **UMTS**TM and the ETSI logo are Trade Marks of ETSI registered for the benefit of its Members. **3GPP**TM and **LTE**TM are Trade Marks of ETSI registered for the benefit of its Members and of the 3GPP Organizational Partners.

GSM® and the GSM logo are Trade Marks registered and owned by the GSM Association.

Intellectual Property Rights

IPRs essential or potentially essential to the present document may have been declared to ETSI. The information pertaining to these essential IPRs, if any, is publicly available for **ETSI members and non-members**, and can be found in ETSI SR 000 314: "Intellectual Property Rights (IPRs); Essential, or potentially Essential, IPRs notified to ETSI in respect of ETSI standards", which is available from the ETSI Secretariat. Latest updates are available on the ETSI Web server (http://ipr.etsi.org).

Pursuant to the ETSI IPR Policy, no investigation, including IPR searches, has been carried out by ETSI. No guarantee can be given as to the existence of other IPRs not referenced in ETSI SR 000 314 (or the updates on the ETSI Web server) which are, or may be, or may become, essential to the present document.

Foreword

This Technical Specification (TS) has been produced by ETSI 3rd Generation Partnership Project (3GPP).

The present document may refer to technical specifications or reports using their 3GPP identities, UMTS identities or GSM identities. These should be interpreted as being references to the corresponding ETSI deliverables.

The cross reference between GSM, UMTS, 3GPP and ETSI identities can be found under http://webapp.etsi.org/key/queryform.asp.

Modal verbs terminology

In the present document "shall", "shall not", "should", "should not", "may", "may not", "need", "need not", "will", "will not", "can" and "cannot" are to be interpreted as described in clause 3.2 of the ETSI Drafting Rules (Verbal forms for the expression of provisions).

"must" and "must not" are NOT allowed in ETSI deliverables except when used in direct citation.

Contents

Intellectual Property Rights	2
Foreword	2
Modal verbs terminology	2
Foreword	11
1 Scope	12
2 References	13
3 Definitions, symbols and abbreviations	
3.1 Definitions	15
3.2 Symbols	15
3.3 Abbreviations	15
4 Architecture considerations	
4.1 High level architecture	17
4.1.0 General	17
4.1.1 Charging related transfer requirements	18
5 3GPP charging applications requirements	19
5.1 Offline charging scenarios	19
5.1.1 Basic principles	19
5.1.1.0 Introduction	19
5.1.1.1 Event based charging	
5.1.1.2 Session based charging	
5.1.2 Basic operation	
5.2 Online charging scenarios	
5.2.0 Introduction	
5.2.1 Basic principles	
5.2.2 Charging scenarios.	
5.2.2.0 Introduction	
5.2.2.1 Immediate Event Charging (IEC)	
5.2.2.1.1 Decentralized Unit Determination and Centralized Rating	
5.2.2.1.2 Centralized Unit Determination and Centralized Rating	
5.2.2.1.3 Decentralized Unit Determination and Decentralized Rating	
5.2.2.1.4 Further options	
1	
č č	
5.2.2.2.1 Decentralized Unit Determination and Centralized Rating	
5.2.2.2.2 Centralized Unit Determination and Centralized Rating	
5.2.2.2.3 Decentralized Unit Determination and Decentralized Rating	
5.2.2.3 Session charging with Reservation	
5.2.2.3.1 Decentralized Unit Determination and Centralized Rating	
5.2.2.3.2 Centralized Unit Determination and Centralized Rating	
5.2.2.3.3 Decentralized Unit Determination and Decentralized Rating	
5.2.3 Basic operations	
5.3 Other requirements	45
5.3.1 Re-authorization	
5.3.2 Threshold based re-authorization triggers	45
5.3.3 Termination action	45
5.3.4 Account expiration	45
6 3GPP charging applications – Protocol aspects	46
6.1 Basic principles for Diameter offline charging	
6.1.0 Introduction	
6.1.1 Event based charging	
6.1.2 Session based charging	
6.1.3 Offline charging error cases - Diameter procedures	

6.1.3.1	CDF connection failure	50
6.1.3.2	No reply from CDF	50
6.1.3.3	Duplicate detection	50
6.1.3.4	CDF detected failure	50
6.2	Message contents for offline charging	51
6.2.1	Summary of offline charging message formats	
6.2.1.1	General	
6.2.1.2	Structure for the Accounting message formats	
6.2.2	Accounting-Request message	
6.2.3	Accounting-Answer (ACA) message	54
6.3	Basic principles for Diameter online charging	
6.3.1	Online Specific Credit-Control application requirements	
6.3.2	Diameter description on the Ro reference point	
6.3.2.1	Basic principles	
6.3.3	Immediate Event Charging (IEC)	
6.3.4	Event Charging with Unit Reservation (ECUR)	
6.3.5	Session Charging with Unit Reservation (SCUR)	
6.3.6	Error cases and scenarios	
6.3.6.0	Introduction	
6.3.6.1	Duplicate detection	
6.3.6.2	Reserve Units / Debit Units operation failure	
6.3.7	Support of tariff changes during an active user session	
6.3.7.1	Support of tariff changes using the tariff switch mechanism	
6.3.7.2	Support of tariff changes using Validity-Time AVP	
6.3.8	Support of re-authorization	
6.3.9	Support of failure handling	
6.3.10	Support of failover	
6.3.11	Credit pooling	
6.4	Message formats for online charging	
6.4.1	Summary of online charging message formats	65
6.4.1.1	General	
6.4.1.2	Structure for the Credit-Control message formats	
6.4.2	Credit-Control-Request message	
6.4.3	Credit-Control-Answer message	
6.4.4	Re-Auth-Request message	
6.4.5	Re-Auth-Answer message	
6.4.6	Capabilities-Exchange-Request message	
6.4.7	Capabilities-Exchange-Answer message	
6.4.8 6.4.9	Device-Watchdog-Request message	
6.4.9 6.4.10	Device-Watchdog-Answer message	
	Disconnect-Peer-Request message	
6.4.11 6.4.12	Abort-Session-Request message	
6.4.13	Abort-Session-Answer message	
6.5	Other procedural description of the 3GPP charging applications	
6.5.1	Re-Authorization	
6.5.1.1	Idle timeout	
6.5.1.2	Change of charging conditions	
6.5.1.3	Reporting quota usage	
6.5.1.4	Quota consumption	
6.5.2	Threshold based Re-Authorization triggers	
6.5.3	Termination action	
6.5.4	Quota consumption time	
6.5.5	Service termination	
6.5.6	Envelope reporting	
6.5.7	Combinational quota	
6.5.8	Online control of offline charging information	
6.5.9	Support of multiple service	
6.6	Bindings of the operation to protocol application	
6.6.0	General	
6.6.1	Bindings of Charging Data Transfer to Accounting	
662	Rindings of Dehit / Reserve Units to Credit-Control	82

7	Summary of used Attribute Value Pairs	
7.1	Diameter AVPs	83
7.1.0	General	83
7.1.1	Accounting-Input-Octets AVP	84
7.1.2	Void	
7.1.3	Accounting-Output-Octets AVP	
7.1.4	Void	
7.1.5	Acct-Application-Id AVP	
7.1.6	Auth-Application-Id AVP	
7.1.7	Called-Station-Id AVP	
7.1.8	Event-Timestamp AVP	
7.1.9	Multiple-Services-Credit-Control AVP	
7.1.10		
7.1.10	6 1	
7.1.11		
7.1.12		
7.1.13		
7.1.14		
7.1.13		
7.1.17	1 1	
7.2	3GPP specific AVPs	
7.2.0	General	
7.2.1	Access-Network-Information AVP	
7.2.1A		
7.2.1B	71	
7.2.2	Account-Expiration AVP	
7.2.3	Accumulated-Cost AVP	
7.2.4	Adaptations AVP	
7.2.5	Additional-Content-Information AVP	
7.2.6	Additional-Type-Information AVP	
7.2.7	Address-Data AVP	
7.2.8	Address-Domain AVP	
7.2.9	Address-Type AVP	
7.2.10	7 1	
7.2.11		
7.2.12		
7.2.13		
7.2.14		
7.2.15		
7.2.16	AoC-Request-Type AVP	98
7.2.17	AoC-Service AVP	98
7.2.18	AoC-Service-Obligatory-Type AVP	98
7.2.19	AoC-Service-Type AVP	99
7.2.20	AoC-Subscription-Information AVP	99
7.2.21	Applic-ID AVP	99
7.2.22	Application-provided-Called-Party-Address AVP	99
7.2.23	Application-Server AVP	99
7.2.24		
7.2.25	11	
7.2.26	·	
7.2.27		
7.2.28		
7.2.29		
7.2.29		
7.2.29		
7.2.30	1 2	
7.2.30		
7.2.31		
7.2.32		
7.2.32	· · · · · · · · · · · · · · · · · · ·	
7.2.34	6 ,	
7.2.34		

7.2.36	CG-Address AVP	103
7.2.37	Change-Condition AVP	
7.2.38	Change-Time AVP	
7.2.38A	Charge-Reason-Code AVP	
7.2.39	Charged-Party AVP	
7.2.39A	Charging-Characteristics-Selection-Mode AVP.	
7.2.40	Class-Identifier AVP	
7.2.41	Client-Address AVP	
7.2.41 7.2.41A	CN-Operator-Selection-Entity AVP	
7.2.41A 7.2.42	Content-Class AVP	
7.2.42	Content-Class AVF	
	•	
7.2.44	Content-Length AVP	
7.2.45	Content-Size AVP	
7.2.46	Content-Type AVP	
7.2.46A	CSG-Access-Mode AVP	
7.2.46B	CSG-Membership-Indication AVP	
7.2.47	Current-Tariff AVP	
7.2.48	CUG-Information AVP	
7.2.49	Data-Coding-Scheme AVP	
7.2.50	DCD-Information AVP	
7.2.51	Deferred-Location-Event-Type AVP	
7.2.52	Delivery-Report-Requested AVP	
7.2.53	Destination-Interface AVP	106
7.2.54	Diagnostics AVP	107
7.2.55	Domain-Name AVP	107
7.2.56	DRM-Content AVP	107
7.2.57	Dynamic-Address-Flag AVP	107
7.2.57A	Dynamic-Address-Flag-Extension AVP	107
7.2.58	Early-Media-Description AVP	
7.2.59	Envelope AVP	
7.2.60	Envelope-End-Time AVP	
7.2.61	Envelope-Reporting AVP	
7.2.62	Envelope-Start-Time AVP	
7.2.62A	ePDG-Address AVP	
7.2.63	Event AVP	
7.2.64	Event-Charging-TimeStamp AVP	
7.2.65	Event-Type AVP	
7.2.66	Expires AVP	
7.2.67	File-Repair-Supported AVP.	
7.2.67aA	Forwarding-Pending AVP	
7.2.67A 7.2.67A	From-Address AVP	
7.2.68	GGSN-Address AVP	
7.2.69	IM-Information AVP	
7.2.70	Incremental-Cost AVP	
7.2.70A	Instance-Id AVP	
7.2.71	Interface-Id AVP	
7.2.72	Interface-Port AVP	
7.2.73	Interface-Text AVP	
7.2.74	Interface-Type AVP	
7.2.74A	IMS-Application-Reference-Identifier AVP	
7.2.75	IMS-Charging-Identifier AVP	
7.2.76	IMS-Communication-Service-Identifier AVP	
7.2.76A	IMS-Emergency-Indicator AVP	
7.2.77	IMS-Information AVP	112
7.2.77A	IMS-Visited-Network-Identifier AVP	113
7.2.78	IMSI-Unauthenticated-Flag AVP	
7.2.79	Incoming-Trunk-Group-ID AVP	
7.2.79A	Initial-IMS-Charging-Identifier AVP	
7.2.80	Inter-Operator-Identifier AVP	
7.2.80A	IP-Realm-Default-Indication AVP	
7.2.80B	ISUP-Cause AVP	
7.2.80 D	ISUP-Cause-Diagnostics AVP	114

7.2.80D	ISUP-Cause-Location AVP	114
7.2.80E	ISUP-Cause-Value AVP	
7.2.80F	ISUP-Location-Number AVP	114
7.2.81	LCS-APN AVP	
7.2.82	LCS-Client-Dialed-By-MS AVP	114
7.2.83	LCS-Client-External-ID AVP	114
7.2.84	LCS-Client-ID AVP	114
7.2.85	LCS-Client-Name AVP	115
7.2.86	LCS-Client-Type AVP	115
7.2.87	LCS-Data-Coding-Scheme AVP	
7.2.88	LCS-Format-Indicator AVP	115
7.2.89	LCS-Information AVP	115
7.2.90	LCS-Name-String AVP	115
7.2.91	LCS-Requestor-ID AVP	116
7.2.92	LCS-Requestor-ID-String AVP	
7.2.92A	Local-GW-Inserted-Indication AVP	116
7.2.93	Local-Sequence-Number AVP	116
7.2.94	Location-Estimate AVP	
7.2.95	Location-Estimate-Type AVP	
7.2.96	Location-Type AVP	116
7.2.97	Low-Balance-Indication AVP	
7.2.97A	Low-Priority-Indicator AVP	
7.2.97B	MBMS-Charged-Party AVP	
7.2.98	MBMS-GW-Address AVP	
7.2.99	MBMS-Information AVP	
7.2.100	MBMS-User-Service-Type AVP	117
7.2.101	Media-Initiator-Flag AVP	
7.2.102	Media-Initiator-Party AVP	
7.2.103	Message-Body AVP	
7.2.104	Message-Class AVP	
7.2.105	Message-ID AVP	
7.2.106	Message-Size AVP	
7.2.107	Message-Type AVP	
7.2.108	MM-Content-Type AVP	
7.2.109	MMBox-Storage-Requested AVP	
7.2.110	MMS-Information AVP	
7.2.111	MMTel-Information AVP	
7.2.111A	MMTel-SService-Type AVP	
7.2.111B	MSC-Address AVP	
7.2.111C	MTC-IWF-Address AVP	
7.2.111D	Neighbour-Node-Address AVP	
7.2.112	Next-Tariff AVP	
7.2.112A	NNI-Information AVP	
7.2.112B	NNI-Type AVP	
7.2.113	Node-Functionality AVP	
7.2.114	Node-Id AVP	123
7.2.115	Number-Of-Diversions AVP	
7.2.116	Number-Of-Messages-Sent AVP	
7.2.117	Number-Of-Participants AVP	
7.2.118	Number-Of-Received-Talk-Bursts AVP	
7.2.119	Number-Of-Talk-Bursts AVP	
7.2.120	Number-Portability-Routing-Information AVP	
7.2.121	Offline-Charging AVP	
7.2.122	Online-Charging-Flag AVP	
7.2.123	Originating-IOI AVP	
7.2.124	Originator AVP	
7.2.125	Originator-Address AVP	
7.2.126	Originator-Interface AVP	
7.2.127 7.2.128	Originator-Received-Address AVP	
	Originator-SCCP-Address	
7.2.128A 7.2.129	Outgoing-Session-Id AVP Outgoing-Trunk-Group-ID AVP	
1.4.147	Outgoing-Trunk-Oroup-ID AVF	120

7.2.130	Participants-Involved AVP	126
7.2.131	Participant-Group AVP	
7.2.132	Participant-Access-Priority AVP	
7.2.133	Participant-Action-Type AVP	
7.2.134	Void	
7.2.135	Void	
7.2.136	PDN-Connection-Charging-ID AVP	
7.2.137	PDP-Address AVP	
7.2.137A	PDP-Address-Prefix-Length AVP	
7.2.138	PDP-Context-Type AVP	
7.2.139	PoC-Change-Condition AVP	
7.2.140	PoC-Change-Time AVP	
7.2.141	PoC-Controlling-Address AVP	
7.2.142	PoC-Event-Type AVP	
7.2.143	PoC-Group-Name AVP	
7.2.144	PoC-Information AVP	
7.2.145	PoC-Server-Role AVP	
7.2.146	PoC-Session-Id AVP	
7.2.147	PoC-Session-Initiation-Type AVP	
7.2.148	PoC-Session-Type AVP	
7.2.149	PoC-User-Role AVP	
7.2.150	PoC-User-Role-IDs AVP	
7.2.151	PoC-User-Role-info-Units AVP	
7.2.152	Positioning-Data AVP	
7.2.153	Preferred-AoC-Currency AVP	
7.2.154	Priority AVP	
7.2.155	PS-Append-Free-Format-Data AVP	
7.2.156	PS-Free-Format-Data AVP	
7.2.157	PS-Furnish-Charging-Information AVP	
7.2.158	PS-Information AVP	
7.2.159	Quota-Consumption-Time AVP	
7.2.160	Quota-Holding-Time AVP	
7.2.161	Rate-Element AVP	
7.2.162	Read-Reply-Report-Requested AVP	
7.2.163	Void	
7.2.164 7.2.164A	Real-Time-Tariff-Information AVP	
	Reason-Header AVPReceived-Talk-Burst-Time AVP	
7.2.165		
7.2.166	Received-Talk-Burst-Volume AVPRecipient-Address AVP	
7.2.167 7.2.168	Recipient-Info AVP	
	Recipient-Received-Address AVP	
7.2.169 7.2.170	Recipient-SCCP-Address	
7.2.170	Refund-Information AVP	
7.2.171 7.2.171A	Relationship-Mode AVP	
7.2.171A 7.2.171B	Related-IMS-Charging-Identifier AVP.	
7.2.171B 7.2.171C	Related-IMS-Charging-Identifier-Node AVP	
7.2.1710	Remaining-Balance AVP	
7.2.172	Reply-Applic-ID AVP	
7.2.174	Reply-Path-Requested AVP	
7.2.175	Reporting-Reason AVP	
7.2.176	Requested-Party-Address AVP	
7.2.177	Role-Of-Node AVP	
7.2.177A	Route-Header-Received AVP	
7.2.177B	Route-Header-Transmitted AVP	
7.2.1778	Scale-Factor AVP	
7.2.179	SDP-Answer-Timestamp AVP	
7.2.180	SDP-Media-Component AVP	
7.2.181	SDP-Media-Description AVP	
7.2.182	SDP-Media-Name AVP	
7.2.183	SDP-Offer-Timestamp AVP	
7.2.184	SDP-Session-Description AVP	

7.2.185	SDP-TimeStamps AVP	139
7.2.186	SDP-Type AVP	
7.2.186A	Session-Direction AVP	
7.2.187	Served-Party-IP-Address AVP	140
7.2.188	Void	
7.2.189	Service-Data-Container AVP	
7.2.190	Service-ID AVP	
7.2.191	Service-Generic-Information AVP	
7.2.192	Service-Information AVP	
7.2.193	Service-Mode AVP	
7.2.194	Service-Specific-Data AVP	
7.2.195	Service-Specific-Info AVP	
7.2.196	Service-Specific-Type AVP	
7.2.197	Void	
7.2.198	Serving-Node-Type AVP	
7.2.199	SGSN-Address AVP	
7.2.199A	SGW-Address AVP	
7.2.200	SGW-Change AVP	
7.2.201	SIP-Method AVP	
7.2.202	SIP-Request-Timestamp AVP	
7.2.203	SIP-Request-Timestamp-Fraction AVP	
7.2.204	SIP-Response-Timestamp AVP	
7.2.205	SIP-Response-Timestamp-Fraction AVP	143
7.2.205A	SM-Device-Trigger-Indicator AVP	
7.2.205B	SM-Device-Trigger-Information AVP	
7.2.206	SM-Discharge-Time AVP	
7.2.207	SM-Message-Type AVP	
7.2.208	SM-Protocol-Id AVP	
7.2.208A	SM-Sequence-Number AVP	
7.2.209	SM-Status AVP	
7.2.210	SM-User-Data-Header AVP	
7.2.211	SMS-Information AVP	
7.2.212	SMS-Node AVP	
7.2.212A	SMS-Result AVP	
7.2.213	SM-Service-Type AVP	
7.2.214	SMSC-Address AVP	
7.2.214A	Start-of-Charging AVP	
7.2.215	Start-Time AVP	
7.2.215A	Status-Code AVP	
7.2.216	Stop-Time AVP	
7.2.217	Submission-Time AVP	
7.2.218 7.2.219	Subscriber-Role AVP	
7.2.219 7.2.219A	Supplementary-Service AVP	
7.2.219A 7.2.220	TAD-Identifier AVPTalk-Burst-Exchange AVP	
7.2.220	Talk-Burst-Time AVP	
7.2.221	Talk-Burst-Volume AVP	
7.2.222	Tariff-Information AVP	
7.2.223	Tariff-XML AVP	
7.2.224 7.2.224A	Teleservice AVP	
7.2.2247	Terminating-IOI AVP	
7.2.225	Time-First-Usage AVP	
7.2.227	Time-Last-Usage AVP	
7.2.227	Time-Quota-Mechanism	
7.2.229	Time-Quota-Threshold AVP	
7.2.239	Time-Quota-Type AVP	
7.2.230	Time-Stamps AVP	
7.2.231	Time-Usage AVP	
7.2.232	Traffic-Data-Volumes AVP	
7.2.233A	Transcoder-Inserted-Indication AVP	
7.2.233B	Transit-IOI-List AVP	
7.2.233	Token-Text AVP	

History			165
Annex B	(informative):	Change history	161
Annex A	(informative):	Bibliography	159
7.4	Fixed access specifi	ic AVPs	158
7.3		ific AVPs	
7.2.250			
7.2.249			
7.2.248			
7.2.247			
7.2.246			
7.2.245			
7.2.244			
7.2.243	-	Threshold AVP	
7.2.242B		AVP	
7.2.242A		on AVP	
7.2.242		I AVP	
7.2.241		ng-Type AVP	
7.2.240A		mation AVP	
7.2.240	~	eshold AVP	
7.2.239			
7.2.238	• 1	AVP	
7.2.237C		ocation-Info AVP	
7.2.237B			
7.2.237A			
7.2.237	114mii 0104p 12 1171		
7.2.236	Trigger-Type A	VP	151
7.2.235	Trigger AVP		

Foreword

This Technical Specification has been produced by the 3rd Generation Partnership Project (3GPP).

The contents of the present document are subject to continuing work within the TSG and may change following formal TSG approval. Should the TSG modify the contents of the present document, it will be re-released by the TSG with an identifying change of release date and an increase in version number as follows:

Version x.y.z

where:

- x the first digit:
 - 1 presented to TSG for information;
 - 2 presented to TSG for approval;
 - 3 or greater indicates TSG approved document under change control.
- y the second digit is incremented for all changes of substance, i.e. technical enhancements, corrections, updates, etc.
- z the third digit is incremented when editorial only changes have been incorporated in the document.

1 Scope

The present document is part of a series of Technical Specifications (TSs) that specify charging functionality and charging management in GSM/UMTS networks. The GSM/UMTS core network-charging architecture and principles are specified in TS 32.240 [1], which provides an umbrella for other charging management documents that specify.

- The content of the CDRs' per domain and subsystem (offline charging);
- The content of real-time charging messages per domain / subsystem (online charging);
- The functionality of online and offline charging for those domains and subsystems;
- The interfaces that are used in the charging framework to transfer the charging information (i.e. CDRs or charging events).

The complete document structure for these TSs is defined in TS 32.240 [1].

The present document specifies in detail the Diameter based offline and online charging applications for 3GPP networks. It includes all charging parameters, scenarios and message flows..

All terms, definitions and, abbreviations used in the present document, that are common across 3GPP TSs, are defined in TR 21.905 [100]. Those that are common across charging management in GSM/UMTS domains, services or subsystems are provided in the umbrella document TS 32.240 [1] and are copied into clause 3 of the present document for ease of reading. Finally, those items that are specific to the present document are defined exclusively in the present document.

Furthermore, requirements that govern the charging work are specified in TS 22.115 [101].

2 References

The following documents contain provisions which, through reference in this text, constitute provisions of the present document.

- References are either specific (identified by date of publication, edition number, version number, etc.) or non-specific.
- For a specific reference, subsequent revisions do not apply.
- For a non-specific reference, the latest version applies. In the case of a reference to a 3GPP document (including a GSM document), a non-specific reference implicitly refers to the latest version of that document *in the same Release as the present document*.

[1]		3GPP TS 32.240: "Telecommunication management; Charging management; Charging architecture and principles".
[2]-[9	99]	Void.
[100]		3GPP TR 21.905: "Vocabulary for 3GPP Specifications".
[101]		3GPP TS 22.115: "Service aspects; Charging and billing".
[102]	-[199]	Void.
[200]		3GPP TS 23.207: "End to end quality of service concept and architecture".
[201]		3GPP TS 23.228: "IP Multimedia Subsystem (IMS); Stage 2".
[202]		3GPP TS 24.229: "IP Multimedia Call Control Protocol based on SIP and SDP; Stage 3."
[203]		3GPP TS 29.207: "Policy control over Go interface".
[204]		3GPP TS 29.229: "Cx and Dx Interfaces based on the Diameter protocol; Protocol Details".
[205]		Void.
[206]		3GPP TS 29.230: "3GPP specific codes and identifiers".
[207]		3GPP TS 29.061: "Interworking between the Public Land Mobile Network (PLMN) supporting packet based services and Packet Data Networks (PDN)".
[208]		3GPP TS 23.140: " Multimedia Messaging Service (MMS); Functional description; Stage 2".
[209]		OMA "Multimedia Messaging Service; Encapsulation Protocol".
[210]		OMNA WSP Content Type Numbers http://www.openmobilealliance.org/tech/omna/omna-wsp-content-type.aspx
[211]		OMA-CP-POC: "OMA PoC Control Plane".
[212]		Void.
[213]		3GPP TS 29.140: "MM10 interface based on Diameter protocol; Stage 3".
[214]		3GPP TS 29.214: "Policy and Charging Control over Rx reference point; Stage 3".
[215]		3GPP TS 29.212: "Policy and Charging Control (PCC); Reference points".
[216]		3GPP TS 23.040: "Technical realization of Short Message Service (SMS)".
[217]		3GPP TS 22.142: "Value Added Services (VAS) for Short Message Service (SMS) requirements".
[218]		3GPP TS 23.203: "Policy and Charging control architecture".

[219]	3GPP TS 29.272: "Mobility Management Entity (MME) and Serving GPRS Support Node (SGSN) related interfaces based on Diameter protocol".
[220]	3GPP TS 24.605: "Conference (CONF) using IP Multimedia (IM) Core Network (CN) subsystem; Protocol specification".
[221]	3GPP TS 29.329: "Sh Interface based on the Diameter protocol; Protocol details".
[222]	3GPP TS 29.658: "SIP Transfer of IP Multimedia Service Tariff Information".
[223]	OMA-DDS-Charging_Data: "Charging Data".
[224]	3GPP TS 23.003: "Numbering, Addressing and Identification".
[225]	3GPP TS 29.060: "General Packet Radio Service (GPRS); GPRS Tunnelling Protocol (GTP) across the Gn and Gp interface".
[226]	3GPP TS 29.274: "Evolved GPRS Tunnelling Protocol for Control Plane (GTPv2-C); Stage 3".
[227]	3GPP TS 23.032: "Universal Geographical Area Description (GAD)".
[228]	3GPP TS 23.167: "IP Multimedia Subsystem (IMS) emergency sessions".
[229]	3GPP TS 29.173: "Location Services (LCS); Diameter-based SLh interface for Control Plane LCS".
[230]	3GPP TS 29.272: "Evolved Packet System (EPS); Mobility Management Entity (MME) and Serving GPRS Support Node (SGSN) related interfaces based on Diameter protocol".
[231]	3GPP TS 29.337: "Diameter-based T4 interface for communications with packet data networks and applications ".
[232]	3GPP TS 29.002: "Mobile Application Part (MAP) specification".
[233]	3GPP TS 29.078: "Customised Applications for Mobile network Enhanced Logic (CAMEL); CAMEL Application Part (CAP) specification".
[234]	3GPP TS 29.163: "Interworking between the IP Multimedia (IM) Core Network (CN) subsystem and Circuit Switched (CS) networks".
[235]-[236]	Void.
[237]	3GPP TS 29.273: "Evolved Packet System (EPS); 3GPP EPS AAA Interfaces".
[238]-[299]	Void.
[300]	ETSI TS 283 034 v2.2.0: "Telecommunications and Internet converged Services and Protocols for Advanced Networking (TISPAN); Network Attachment Sub-System (NASS); e4 interface based on the DIAMETER protocol".
[301] - [400]	Void.
[401]	IETF RFC 3588 (2003): "Diameter Base Protocol".
[402]	IETF RFC 4006 (2005): "Diameter Credit-Control Application".
[403]	IETF RFC 5580 (2009): "Carrying Location Objects in RADIUS"
[404]	IETF RFC 3455 (2003): "Private Extensions to the Session Initiation Protocol (SIP) for the 3 rd Generation Partnership Projects (3GPP)".
[405]	IETF RFC 3261 (2002): "SIP: Session Initiation Protocol".
[406]	IETF RFC 4566 (2006): "SDP: Session Description Protocol".
[407]	IETF RFC 4005 (2005): "Diameter Network Access Server Application".
[408]	IETF RFC 3264 (2002): An Offer/Answer Model with the Session Description Protocol (SDP).

[409]

IEEE 802.11-2012: "IEEE Standard for Information technology - Telecommunications and information exchange between systems - Local and metropolitan area networks - Specific requirements - Part 11: Wireless LAN Medium Access Control (MAC) and Physical Layer (PHY) Specifications".

3 Definitions, symbols and abbreviations

3.1 Definitions

For the purposes of the present document, the terms and definitions given in TR 21.905 [100] and the following apply. A term defined in the present document takes precedence over the definition of the same term, if any, in TR 21.905 [100].

middle tier TS: term used for the 3GPP charging TSs that specify the domain / subsystem / service specific, online and offline, charging functionality. These are all the TSs in the numbering range from TS 32.250 to TS 32.27x, e.g. TS 32.250 [10] for the CS domain, or TS 32.270 [30] for the MMS service. Currently, there is only one "tier 1" TS in 3GPP, which is the TS 32.240 that specifies the charging architecture and principles. Finally, there are a number of top tier TSs in the 32.29x numbering range ([50] ff) that specify common charging aspects such as parameter definitions, encoding rules, the common billing domain interface or common charging applications.

offline charging: charging mechanism where charging information does not affect, in real-time, the service rendered

online charging: charging mechanism where charging information can affect, in real-time, the service rendered and therefore a direct interaction of the charging mechanism with session/service control is required

3.2 Symbols

DRM

For the purposes of the present document, the following symbols apply:

Rf Offline Charging Reference Point between a 3G network element and the CDF.

Ro Online Charging Reference Point between a 3G network element and the OCS.

3.3 Abbreviations

For the purposes of the present document, the following abbreviations apply:

ACA	ACcounting-Answer
ACR	ACcounting-Request
ADC	Application Detection and Control
AoC	Advice of Charge
AS	Application Server
ASA	Abort-Session-Answer
ASR	Abort-Session- Request
AVP	Attribute Value Pair
CCA	Credit-Control-Answer
CCR	Credit-Control-Request
CDF	Charging Data Function
CDR	Charging Data Record
CEA	Capabilities-Exchange-Answer
CER	Capabilities-Exchange-Request
CGI	Cell Global Identification
CI	Cost-Information
CSG	Closed Subscriber Group
CSG ID	Closed Subscriber Group Identity
DBPA	Diameter Base Protocol Accounting
DCD	Dynamic Content Delivery
DPA	Disconnect-Peer-Answer
DPR	Disconnect-Peer-Request

Digital Rights Management

DWA Device-Watchdog-Answer
DWR Device-Watchdog-Request
ECGI E-UTRAN Cell Global Identifier
ECUR Event Charging with Unit Reservation

FQDN Fully Qualified Domain Name

FUI Final-Unit-Indication
HSGW HRPD Serving GateWay
GSU Granted-Service-Unit
IEC Immediate Event Charging

IM Instant Messaging

IMSIP Multimedia SubsystemIMS-AGWIMS Access Media GatewayMSCCMultiple Services Credit-ControlNetLocNetwork provided Location information

NNI Network to Network Interface OCS Online Charging System

RAA Re-Auth-Answer
RAI Routeing Area Identity
RAR Re-Auth-Request

RAVEL Roaming Architecture for VoicE over IMS with Local breakout

SAI Service Area Identifier

SCCP Signalling Connection Control Part
SDP Session Description Protocol
TAI Tracking Area Identity
TDF Traffic Detection Function
TrGW Transition GateWay

TWAG Trusted WLAN Access Gateway
TWAN Trusted WLAN Access Network

VCS Voice Call Service

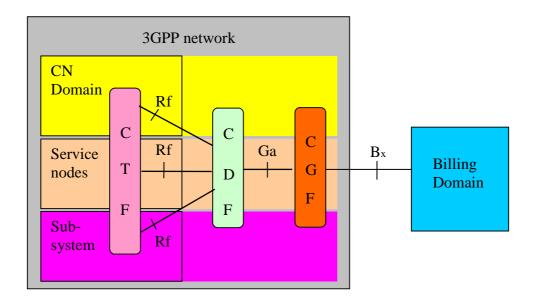
4 Architecture considerations

4.1 High level architecture

4.1.0 General

The Rf and the Ro are reference points from the Charging Trigger Function (CTF) to the Charging Data Function (CDF) and the Online Charging Function (OCF) respectively, and are intended for the transport of charging events. Rf is used for offline charging whereas Ro is used for online charging.

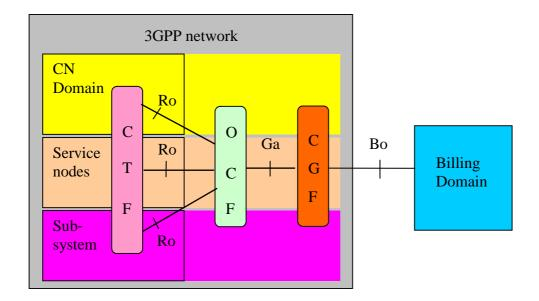
Figure 4.1.0.1 and figure 4.1.0.2 depict the position of the Rf and Ro reference points within the overall 3GPP online and offline charging architecture.



CTF: Charging Trigger Function
CDF: Charging Data Function
CGF: Charging Gateway Function

BD: Billing Domain. This may also be a billing mediation device / post-processing system.

Figure 4.1.0.1: Logical ubiquitous offline charging architecture



CTF: Charging Trigger Function
OCF: Online Charging Function
CGF: Charging Gateway Function

BD: Billing Domain. This may also be a billing mediation device / post-processing system.

Figure 4.1.0.2: Logical ubiquitous online charging architecture

Different mappings of the ubiquitous offline charging functions, CTF, CDF and CGF, onto physical implementations are possible. Further details of the configuration refer toTS 32.240 [1]. Details of the implementation options per domain / subsystem / service (usually a subset of the overall possible variants described above) are specified in the respective middle tier TSs.

4.1.1 Charging related transfer requirements

Each CTF would have CDF and OCF address list to which it can send its charging events and/or charging requests. The list is organized in address priority order. If the primary charging function is not available (e.g. out of service) then the CTF shall send the charging information to the secondary charging function and so on.

Within the scope of this release, each Network Element that generates charging information sends the information only to the charging entities of the same PLMN, and not to charging entities in other PLMNs.

To implement roaming unbundling for EU roaming regulation III, an architectural solution known as the Single IMSI architecture has been defined. In this architecture a specific Service-NE (known as a Proxy Function) uses the Ro reference point for sending charging information to an OCF in another network. The details of this architecture are defined in Annex B of TS 32.240 [1].

Each CDF in the PLMN may know of other CDFs' network addresses (e.g., for redundancy reasons, to be able to recommend another CDF address with the Redirection Request message). This is achieved by OAM&P configuration facilities that enables each CDF to have a configurable list of peer CDF addresses.

5 3GPP charging applications requirements

5.1 Offline charging scenarios

5.1.1 Basic principles

5.1.1.0 Introduction

Offline charging for both events and sessions between CTF and the CDF is performed using the Rf reference point as defined in TS 32.240 [1].

Two basic scenarios are used:

- Event based charging;
- Session based charging.

5.1.1.1 Event based charging

In scenario figure 5.1.1.1.1, CTF asks the CDF to store event related charging data.

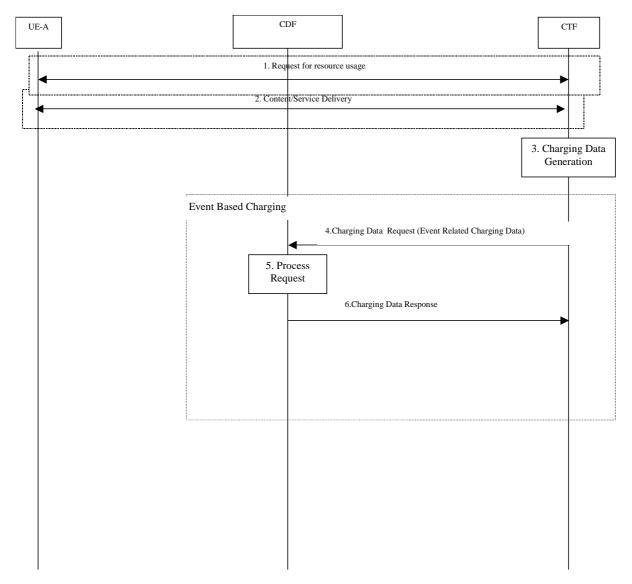


Figure 5.1.1.1.1: Event based charging

- 1. **Request for resource usage:** UE-A requests the desired resource from the Network Element.
- 2. **Content/Service Delivery:** the Network Element delivers the content/service.
- 3. Charging Data Generation: the CTF generates charging data related to service delivery.
- 4. **Record Charging Data Request:** the CTF requests the CDF to store event related charging data for CDR generation purposes.
- 5. **Process Request:** CDF stores received information. Whether the CDR is generated or not depends on CDR generation configuration.
- 6. **Record Charging Data Response:** the CDF informs the CTF that charging data was stored.

5.1.1.2 Session based charging

In scenario figure 5.1.1.2.1, CTF asks the CDF to store session related charging data.

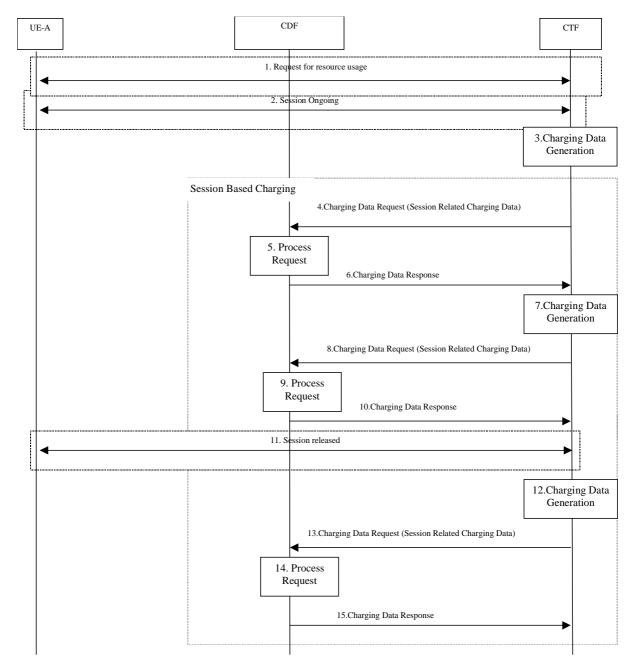


Figure 5.1.1.2.1: Session based charging

- 1. **Request for resource usage:** UE-A requests the desired session from the Network Element.
- 2. **Session ongoing:** the Network Element establish the session.
- 3. Charging Data Generation: the CTF generates charging data related to session.
- 4. **Record Charging Data Request:** the CTF requests the CDF to store session related charging data for CDR generation purposes.
- 5. **Process Request:** CDF stores received information. Whether the CDR is generated or not depends on CDR generation configuration.
- 6. **Record Charging Data Response:** the CDF informs the CTF that charging data was stored.
- 7. **Charging Data Generation:** the CTF generates charging data related to session due of e.g. intermediate timer expiry.

- 8. **Record Charging Data Request:** the CTF requests the CDF to store session related charging data for CDR generation purposes.
- 9. **Process Request:** CDF stores received information. Whether the CDR is generated or not depends on CDR generation configuration.
- 10. Record Charging Data Response: the CDF informs the CTF that charging data was stored.
- 11. **Session release:** the session is released.
- 12. Charging Data Generation: the CTF generates charging data related to session due of session termination.
- 13. **Record Charging Data Request:** the CTF requests the CDF to store session related charging data for CDR generation purposes.
- 14. **Process Request:** CDF stores received information. Whether the CDR is generated or not depends on CDR generation configuration.
- 15. **Record Charging Data Response:** the CDF informs the CTF that charging data was stored.

5.1.2 Basic operation

Event and session based Charging are performed by the use of the "Charging Data Transfer" operation:

- "Charging Data Request"; sent from CTF → CDF

 After detecting a chargeable event, the CTF sends a Charging Data Request to the CDF.
- "Charging Data Response"; sent from CDF → CTF
 The CDF replies with a Charging Data Response, which informs the CTF that charging data was received.

Table 5.1.2.1 and table 5.1.2.2 describe the content of these operations.

Table 5.1.2.1: Charging Data Request content

Information Element	Category	Description
Session Identifier	M	This field identifies the operation session.
Originator Host	М	This field contains the identification of the source point of the
		operation and the realm of the operation originator.
Originator Domain	M	This field contains the realm of the operation originator.
Destination Domain	M	This field contains the realm of the operation destination.
Operation Type	M	This field defines the transfer type: event for event based charging
		and start, interim, stop for session based charging.
Operation Number	М	This field contains the sequence number of the transferred
		messages.
Operation Identifier	Ом	The field corresponds to the unique operation identification.
User Name	O _C	The field contains the identification of the service user.
Destination Host	O _C	This field contains the identification of the destination point of the operation.
Operation Interval	Oc	
Origination State	O _C	
Origination Timestamp	O _C	This field contains the time when the operation is requested.
Proxy Information	O _C	This field contains the parameter of the proxy.
Route Information	O _C	This field contains the parameter of the route.
Operation Token	O_{M}	This field identifies the domain, subsystem or service and release.
Service information	Ом	This parameter holds the individual service specific parameters as
		defined in the corresponding 'middle tier' TS.

Table 5.1.2.2: Charging Data Response content

Information Element	Category	Description
Session Identifier	M	This field identifies the operation session.
Operation Result	M	This field identifies the result of the operation.
Originator Host	M	This field contains the identification of the source point of the
		operation and the realm of the operation originator.
Originator Domain	M	This field contains the realm of the operation originator.
Operation Type	M	This field defines the transfer type: event for event based charging
		and start, interim, stop for session based charging.
Operation Number	M	This field contains the sequence number of the transferred
		messages.
Operation Identifier	Ом	The field corresponds to the unique operation identification.
Operation Interval	Oc	
Error Reporting Host	Oc	If proxies exist between the accounting client and the accounting
		server this field contains the identity of the proxy that sent a
		response other than 2001 (Success).
Origination State	Oc	
Origination Timestamp	Oc	This field contains the time when the operation is requested.
Proxy Information	Oc	This field contains the parameter of the proxy.

5.2 Online charging scenarios

5.2.0 Introduction

Online charging for both events and sessions between CTF and the OCF is performed using the Ro reference point. The Ro reference point supports integrity protection and authentication for the case that the CTF is outside the operator domain.

5.2.1 Basic principles

There are two sub-functions for online charging that affect online charging principles and require a more detailed description: rating and unit determination. Both rating and unit determination can be implemented centralized, i.e. on the OCF, or decentralized, that is, on the CTF.

Unit determination refers to the calculation of the number of non-monetary units (service units, data volume, time and events) that shall be assigned prior to starting service delivery.

- With Centralized Unit Determination, the OCF determines the number of non-monetary units that a certain service user can consume based on a service key received from the CTF.
- With the Decentralized Unit Determination approach, the CTF determines itself how many units are required to start service delivery, and requests these units from the OCF.

After checking the service user's account balance, the OCF returns the number of granted units to the CTF. The CTF is then responsible for the supervision of service delivery. Particularly, the CTF shall limit service delivery to the corresponding number of granted units.

Rating refers to the calculation of a price out of the non-monetary units calculated by the unit determination function.

- With the Centralized Rating approach, the CTF and the OCF exchange information about non-monetary units. The OCF translates these units into monetary units.
- With the Decentralized Rating approach, the corresponding rating control is performed within the CTF. Consequently, CTF and OCF exchange information about monetary units.

Three cases for online charging can be distinguished: Immediate Event Charging (IEC), Event Charging with Unit Reservation (ECUR) and Session Charging with Unit Reservation (SCUR). These cases are further described in TS 32.240 [1].

5.2.2 Charging scenarios

5.2.2.0 Introduction

In order to perform event charging via Ro, the scenarios between the involved entities UE-A, OCF and CTF need to be defined. The charging flows shown in this subclause include scenarios with immediate event charging and event charging with reservation. In particular, the following cases are shown:

- 1 Immediate Event Charging
 - a) Decentralized Unit Determination and Centralized Rating
 - b) Centralized Unit Determination and Centralized Rating
 - c) Decentralized Unit Determination and Decentralized Rating
- 2 Event charging with Unit Reservation
 - a) Decentralized Unit Determination and Centralized Rating
 - b) Centralized Unit Determination and Centralized Rating
 - c) Decentralized Unit Determination and Decentralized Rating
- 3 Session charging with Unit Reservation
 - a) Decentralized Unit Determination and Centralized Rating
 - b) Centralized Unit Determination and Centralized Rating
 - c) Decentralized Unit Determination and Decentralized Rating

The combination of Centralized Unit Determination with Decentralized Rating is not possible.

5.2.2.1 Immediate Event Charging (IEC)

5.2.2.1.1 Decentralized Unit Determination and Centralized Rating

In scenario figure 5.2.2.1.1.1, CTF asks the OCF to assign a defined number of units.

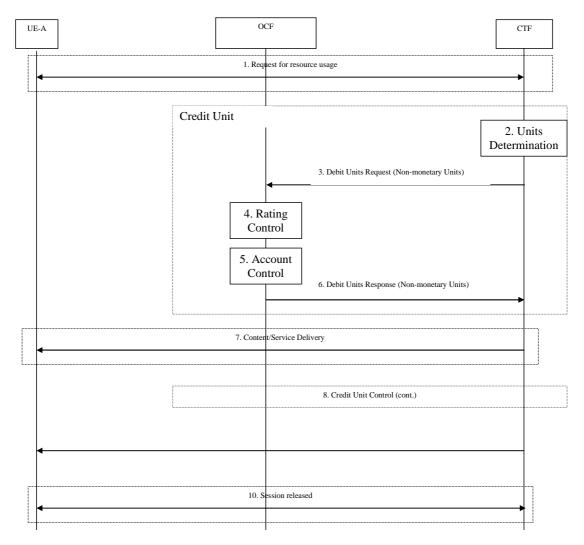


Figure 5.2.2.1.1.1: IEC - Centralized Rating and Decentralized Unit Determination

- 1. **Request for resource usage:** UE-A requests the desired resource from the Network Element.
- 2. **Units Determination:** depending on the requested service the CTF determines the number of units accordingly.
- 3. **Debit Units Request:** the CTF requests the OCF to assign the defined number of units.
- 4. **Rating Control:** assisted by the rating entity the OCF calculates the number of monetary units that represents the price for the number of units determined in item 2.
- 5. **Account Control:** provided that the user's credit balance is sufficient, the OCF triggers the deduction of the calculated amount from the subscriber's account.
- 6. **Debit Units Response:** the OCF informs the CTF of the number of granted units.
- 7. **Content/Service Delivery:** the CTF delivers the content/service at once, in fractions or in individually chargeable items, corresponding to the number of granted units.
- 8. **Credit Unit Control (cont.):** this function block is optional and a replication of items 2 to 6.
- 9. **Content/Service Delivery (cont.):** the continuation of content delivery occurs in correspondence with the occurrence of item 8.
- 10. **Session released:** Session is released.

5.2.2.1.2 Centralized Unit Determination and Centralized Rating

In scenario figure 5.2.2.1.2.1, CTF asks the OCF to assign units based on the service key specified by the CTF.

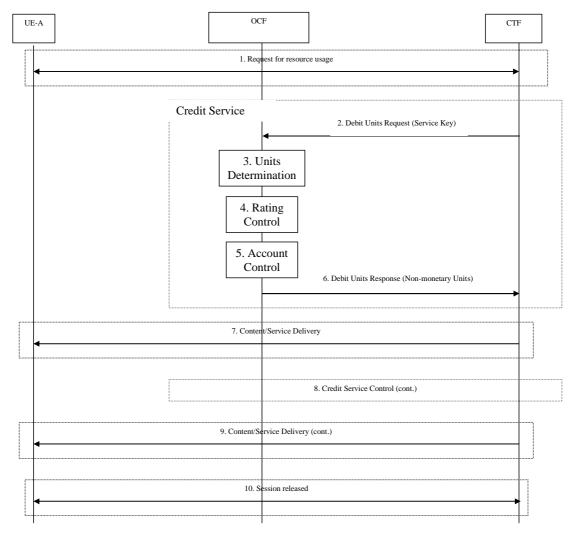


Figure 5.2.2.1.2.1: IEC - Centralized Rating and Centralized Unit Determination

- 1. Request for resource usage: The UE-A requests the desired resource or content from the Network Element.
- 2. **Debit Units Request:** depending on the service requested by the UE-A, the CTF determines the service key and forwards the Debit Units Request with service key to the OCF.
- 3. **Units Determination:** the OCF determines the number of non-monetary units needed for the content/service delivery, based on the received service key.
- 4. **Rating Control:** assisted by the rating entity the OCF calculates the number of monetary units that represent the price for the number of units determined in item 3.
- 5. **Account Control:** provided that the user's credit balance is sufficient, the OCF triggers the deduction of the calculated amount from the subscriber's account.
- 6. **Debit Units Response:** the OCF informs the CTF of the number of granted units. This includes the case where the number of units granted indicates the permission to render the service that was identified by the received service key.
- 7. **Content/Service Delivery:** the CTF delivers the content/service at once, in fractions or in individually chargeable items, corresponding to the number of granted units.
- 8. Credit Service Control (cont.): this function block is optional and a replication of items 2 to 6.
- 9. **Content/Service Delivery (cont.):** the continuation of content delivery occurs in correspondence with the occurrence of item 8.
- 10. **Session released:** the session is released.

5.2.2.1.3 Decentralized Unit Determination and Decentralized Rating

In scenario figure 5.2.2.1.3.1, the CTF asks the OCF to assure the deduction of an amount of the specified number of monetary units from the subscriber's account.

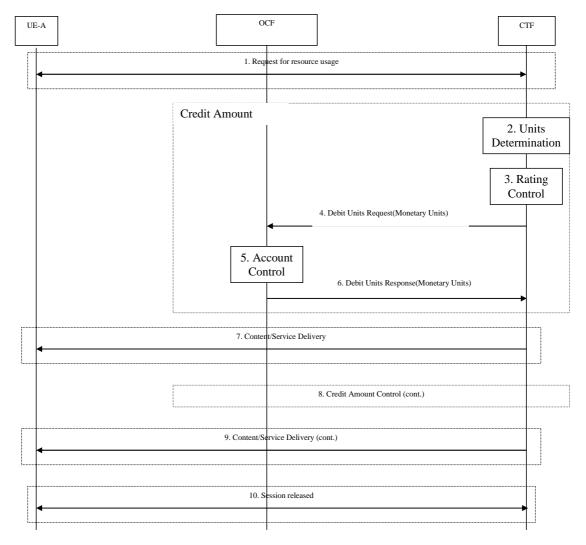


Figure 5.2.2.1.3.1: IEC - Decentralized Rating and Decentralized Unit Determination

- 1. Request for resource usage: The UE-A requests the desired content from the Network Element.
- 2. **Units Determination:** depending on the service requested by the UE-A, the CTF determines the number of units accordingly.
- 3. **Rating Control:** the CTF calculates the number of monetary units that represent the price for the number of units determined in item 2.
- 4. **Debit Units Request:** the CTF requests the OCF to assure the deduction of an amount corresponding to the calculated number of monetary units from the subscriber's account.
- 5. **Account Control:** provided that the user's credit balance is sufficient, the OCF triggers the deduction of the calculated amount from the subscriber's account.
- 6. **Debit Units Response:** the OCF indicates to the CTF the number of deducted monetary units.
- 7. **Content/Service Delivery:** the CTF delivers the content/service at once, in fractions or in individually chargeable items, corresponding to the number of units as specified in items 2 and 3.
- 8. Credit Amount Control (cont.): this function block is optional and a replication of items 2 to 6.
- 9. **Content/Service Delivery (cont.):** the continuation of content delivery occurs in correspondence with the occurrence of item 8.
- 10. **Session released:** the session is released.

5.2.2.1.4 Further options

In addition to the flows that are specified in the previous subclauses, the Debit Unit operation may alternatively be carried out concurrently with service delivery, or after completion of service delivery.

5.2.2.2 Event Charging with Unit Reservation (ECUR)

5.2.2.2.1 Decentralized Unit Determination and Centralized Rating

In scenario figure 5.2.2.2.1.1, the CTF requests the reservation of units prior to service delivery. An account debit operation is carried out following the conclusion of service delivery.

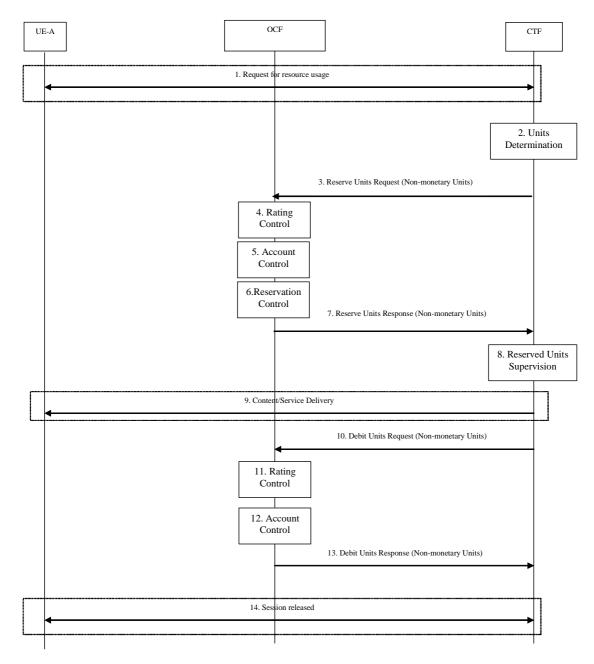


Figure 5.2.2.1.1: ECUR - Decentralized Unit Determination and Centralized Rating

- 1. **Request for resource usage:** The UE-A requests the desired content/service from the NE.
- 2. Units Determination: depending on the requested service the CTF determines the number of units accordingly.
- 3. **Reserve Units Request:** the CTF requests the OCF to reserve the number of units determined in item 2.
- 4. **Rating Control:** assisted by the rating entity the OCF calculates the number of monetary units that represents the price for the number of units determined in item 2.
- 5. **Account Control:** the OCF checks whether the user's account balance is sufficient for the requested reservation.
- 6. **Reservation Control:** if the user's account balance is sufficient then the corresponding reservation is made.
- 7. **Reserve Units Response:** the OCF informs the CTF of the reserved number of units.

- 8. **Reserved Units Supervision:** simultaneously with the service delivery, the CTF monitors the consumption of the reserved units.
- 9. **Content/Service Delivery:** the CTF delivers the content/service at once, in fractions or in individually chargeable items, corresponding to the reserved number of units.
- 10. **Debit Units Request:** the CTF requests the OCF to assure the deduction of an amount corresponding to the consumed number of units from the subscriber's account. In the case that no further units are required for this service, an appropriate indication triggering the release of the remaining reservation is given.
- 11. **Rating Control:** assisted by the rating entity the OCF calculates the number of monetary units to deduct from the subscriber's account.
- 12. **Account Control:** the OCF triggers the deduction of the calculated amount from the subscriber's account.
- 13. **Debit Units Response:** the OCF informs the CTF of the actually deducted units.
- 14. **Session Release:** the session is released.

5.2.2.2.2 Centralized Unit Determination and Centralized Rating

In scenario figure 5.2.2.2.2.1, the CTF requests the OCF to reserve units based on the service key specified by the CTF. An account debit operation is carried out following the conclusion of service delivery.

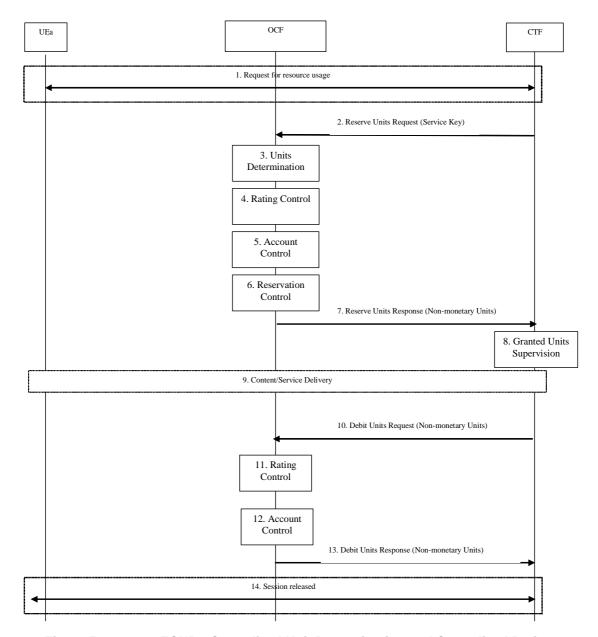


Figure 5.2.2.2.1: ECUR - Centralized Unit Determination and Centralized Rating

- 1. **Request for resource usage:** The UE-A requests the desired content from the CTF.
- 2. **Reserve Units Request:** depending on the service requested by the UE-A, the CTF determines the service key and forwards the Reserve Units Request with service key to the OCF.
- 3. **Units Determination:** the OCF determines the number of non-monetary units needed for the content/service delivery, based on the received service key.
- 4. **Rating Control:** assisted by the rating entity the OCF calculates the number of monetary units that represent the price for the number of units determined in item 3.
- 5. **Account Control:** the OCF checks whether the user's account balance is sufficient for the requested reservation.
- 6. **Reservation Control:** if the user's account balance is sufficient, then the corresponding reservation is made.
- 7. **Reserve Units Response:** the OCF informs the CTF of the reserved number of units. This includes the case where the number of units reserved indicates the permission to render the service that was identified by the received service key.

- 8. **Granted Units** Supervision: simultaneously with the service delivery, the CTF monitors the consumption of the reserved units.
- 9. **Content/Service Delivery:** the CTF delivers the content/service at once, in fractions or in individually chargeable items, corresponding to the reserved number of units.
- 10. **Debit Units Request:** the CTF provides according to previous Reserve Units Response the request to deduct the amount of units corresponding to the consumed number of units.
- 11. Rating Control: assisted by the rating entity the OCF calculates the number of monetary units to deduct from the subscriber's account.
- 12. **Account Control:** the OCF triggers the deduction of the calculated amount from the subscriber's account.
- 13. Debit Units Response: the OCF informs the CTF of the actually deducted units.
- 14. **Session Released:** the session is released.

5.2.2.2.3 Decentralized Unit Determination and Decentralized Rating

In scenario figure 5.2.2.2.3.1, the CTF request the OCF to assure the reservation of an amount of the specified number of monetary units from the subscriber's account. An account debit operation that triggers the deduction the amount from the subscriber's account is carried out following the conclusion of service delivery.

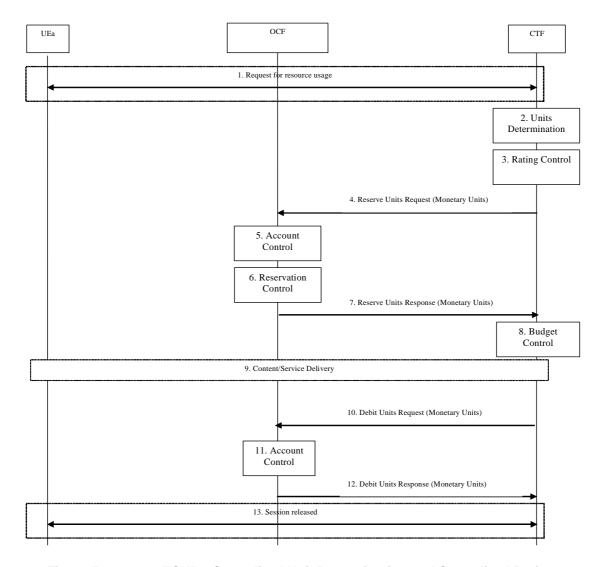


Figure 5.2.2.3.1: ECUR - Centralized Unit Determination and Centralized Rating

- 1. **Request for resource usage:** The UE-A requests the desired content from the CTF.
- 2. **Units Determination:** depending on the service requested by the UE-A, the CTF determines the number of units accordingly.
- 3. **Rating Control:** the CTF calculates the number of monetary units that represent the price for the number of units determined in item 2.
- 4. **Reserve Units Request:** the CTF requests the OCF to assure the reservation of an amount corresponding to the calculated number of monetary units from the subscriber's account.
- 5. Account Control: the OCF checks whether the user's account balance is sufficient for the requested reservation.
- 6. **Reservation Control:** if the user's credit balance is sufficient, then the corresponding reservation is made.
- 7. **Reserve Units Response:** the OCF informs the CTF of the reserved number of monetary units.
- 8. **Budget Control:** simultaneously with the service delivery, the CTF monitors the consumption of the granted amount.
- 9. **Content/Service Delivery:** the CTF delivers the content/service at once, in fractions or in individually chargeable items, corresponding to the number of units.

- **10. Debit Units Request:** the CTF requests the OCF to assure the deduction of an amount corresponding to the consumed number of monetary units from the subscriber's account.
- 11. **Account Control:** the OCF triggers the deduction of the consumed amount from the subscriber's account.
- 12. Debit Units Response: the OCF indicates to the CTF the number of deducted monetary units.
- 13. **Session Released:** the session is released.

5.2.2.3 Session charging with Reservation

5.2.2.3.1 Decentralized Unit Determination and Centralized Rating

In scenario figure 5.2.2.3.1.1, the CTF requests the reservation of units prior to session supervision. An account debit operation is carried out following the conclusion of session termination.

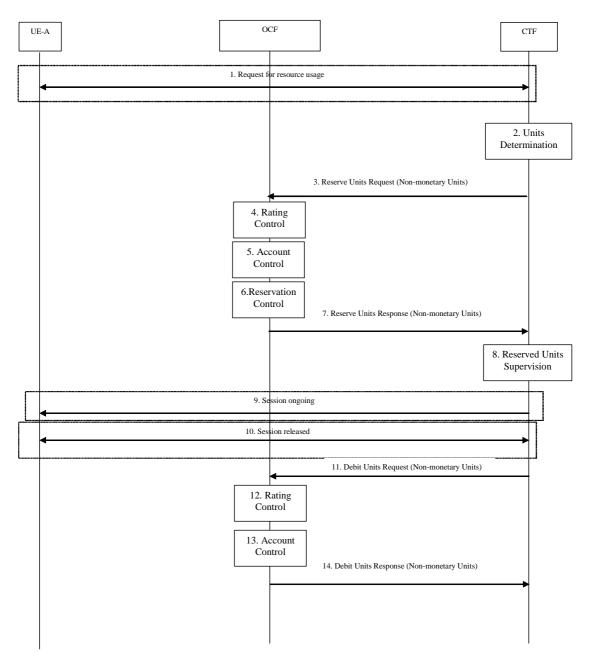


Figure 5.2.2.3.1.1: SCUR - Decentralized Unit Determination and Centralized Rating

- 1. **Request for resource usage:** The UE-A requests session establishment from the CTF.
- 2. **Units Determination:** depending on the requested type of the session the CTF determines the number of units accordingly.
- 3. **Reserve Units Request:** the CTF requests the OCF to reserve the number of units determined in item 2
- 4. **Rating Control:** assisted by the rating entity the OCF calculates the number of monetary units that represents the price for the number of units determined in item 2.
- 5. **Account Control:** the OCF checks whether the user's account balance is sufficient for the requested reservation.
- 6. **Reservation Control:** if the user's account balance is sufficient then the corresponding reservation is made.

- 7. **Reserve Units Response:** the OCF informs the CTF of the reserved number of units.
- 8. **Reserved Units Supervision:** simultaneously with the ongoing session, the CTF monitors the consumption of the reserved units.
- 9. **Session ongoing:** the CTF maintains the session. One or more debit and reserve operations may be performed when the session is ongoing.
- 10. **Session Release:** the session is released
- 11. **Debit Units Request:** the CTF requests the OCF to assure the deduction of an amount corresponding to the consumed number of units from the subscriber's account.
- 12. **Rating Control:** assisted by the rating entity the OCF calculates the number of monetary units to deduct from the subscriber's account.
- 13. Account Control: the OCF triggers the deduction of the calculated amount from the subscriber's account.
- 14. **Debit Units Response:** the OCF informs the CTF of the actually deducted units.

5.2.2.3.2 Centralized Unit Determination and Centralized Rating

In scenario figure 5.2.2.3.2.1, the CTF requests the OCF to reserve units based on the service key specified by the CTF. An account debit operation is carried out following the conclusion of session.

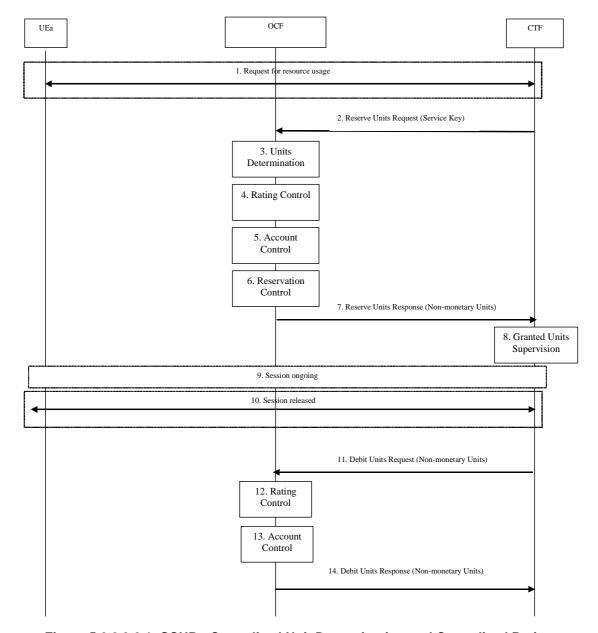


Figure 5.2.2.3.2.1: SCUR - Centralized Unit Determination and Centralized Rating

- 1. **Request for resource usage:** The UE-A requests the session establishment from the CTF.
- 2. **Reserve Units Request:** depending on the requested type of the session by the UE-A, the CTF determines the service key identifier and forwards the Reserve Un with service key its Request to the OCF.
- 3. **Units Determination:** the OCF determines the number of non-monetary units needed for the content/service delivery, based on the received service key.
- 4. **Rating Control:** assisted by the rating entity the OCF calculates the number of monetary units that represent the price for the number of units determined in item 3.
- 5. Account Control: the OCF checks whether the user's account balance is sufficient for the requested reservation.
- 6. **Reservation Control:** if the user's account balance is sufficient, then the corresponding reservation is made.

- 7. **Reserve Units Response:** the OCF informs the CTF of the reserved number of units. This includes the case where the number of units reserved indicates the permission to render the service that was identified by the received service key.
- 8. **Granted Units** Supervision: simultaneously with the ongoing session, the CTF monitors the consumption of the reserved units.
- 9. **Session ongoing:** the CTF maintains the session. One or more debit and reserve operations may be performed when the session is ongoing.
- 10. Session Released: the session is released.
- 11. **Debit Units Request:** the CTF requests the OCF to assure the deduction of an amount corresponding to the consumed number of units from the subscriber's account
- 12. **Rating Control:** assisted by the rating entity the OCF calculates the number of monetary units to deduct from the subscriber's account.
- 13. Account Control: the OCF triggers the deduction of the calculated amount from the subscriber's account.
- **14. Debit Units Response:** the OCF informs the CTF of the actually deducted units.

5.2.2.3.3 Decentralized Unit Determination and Decentralized Rating

In scenario figure 5.2.2.3.3.1, the CTF request the OCF to assure the reservation of an amount of the specified number of monetary units from the subscriber's account. An account debit operation that triggers the deduction the amount from the subscriber's account is carried out following the conclusion of session establishment.

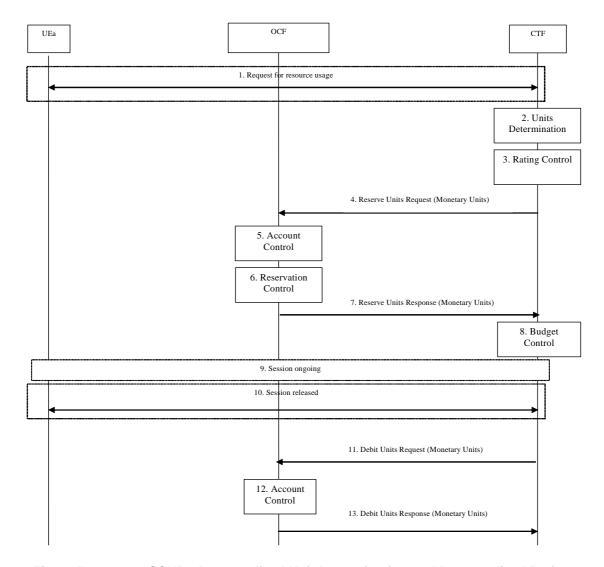


Figure 5.2.2.3.3.1: SCUR - Decentralized Unit Determination and Decentralized Rating

- 1. **Request for resource usage:** The UE-A requests the session establishment from the CTF.
- 2. **Units Determination:** depending on the requested type of the session by the UE-A, the CTF determines the number of units accordingly.
- 3. **Rating Control:** the CTF calculates the number of monetary units that represent the price for the number of units determined in item 2.
- 4. **Reserve Units Request:** the CTF requests the OCF to assure the reservation of an amount corresponding to the calculated number of monetary units from the subscriber's account.
- 5. **Account Control:** the OCF checks whether the user's account balance is sufficient for the requested reservation.
- 6. **Reservation Control:** if the user's credit balance is sufficient, then the corresponding reservation is made.
- 7. Reserve Units Response: the OCF informs the CTF of the reserved number of monetary units.
- 8. **Budget Control:** simultaneously with the ongoing session, the CTF monitors the consumption of the granted amount.
- 9. **Session ongoing:** the CTF maintains the session. One or more debit and reserve operations may be performed when the session is ongoing.
- 10. **Session Released:** the session is released.

- **11. Debit Units Request:** the CTF requests the OCF to assure the deduction of an amount corresponding to the consumed number of monetary units from the subscriber's account.
- 12. **Account Control:** the OCF triggers the deduction of the consumed amount from the subscriber's account.
- 13. **Debit Units Response:** the OCF indicates to the CTF the number of deducted monetary units.

5.2.3 Basic operations

Online Credit-Control uses two basic logical operations: Debit Units and Reserve Units.

- "Debit Units Request"; sent from CTF → OCF
 After receiving a service request from the subscriber, the CTF sends a Debit Units Request to the OCF.
 The CTF may either specify a service key (centralised unit determination) or the number of units requested (decentralised unit determination).
 - For refund purpose, the CTF sends a *Debit Units Request* to the OCF as well.
- "Debit Units Response"; sent from OCF → CTF

The OCF replies with a *Debit Units Response*, which informs the CTF of the number of units granted as a result of the *Debit Units Request*. This includes the case where the number of units granted indicates the permission to render the requested service.

For refund purpose, the OCF replies with a *Debit Units Response*.

- "Reserve Units Request"; sent from CTF → OCF
 Request to reserve a number of units for the service to be provided by an CTF. In case of centralized unit
 determination, the CTF specifies a service key in the Reserve Unit Request, and the OCF determines the number of
 units requested. In case of decentralised unit determination, the number of units requested is specified by the CTF.
- "Reserve Units Response"; sent from OCF → CTF
 Response from the OCF which informs the CTF of the number of units that were reserved as a result of the
 "Reserve Units Request".

IEC uses the Direct Debiting One Time Event procedure specified in RFC 4006 [402] and therefore is performed by the use of the logical "Debit Units" operation, as specified in clause 6.3.3.

SCUR and ECUR use both the "Debit Units" and "Reserve Units" operations.

SCUR uses the Session Based Credit-Control procedure specified in RFC 4006 [402]. In session charging with unit reservation, when the "Debit Units" and "Reserve Units" operations are both needed, they shall be combined in one message, as specified in clause 6.3.5.

For SCUR and ECUR the consumed units are deducted from the subscriber's account after service delivery. Thus, the reserved and consumed units are not necessarily the same. Using this operation, it is also possible for the CTF to modify the current reservation, including the return of previously reserved units.

Table 5.2.3.1 and table 5.2.3.2 describe the content of these operations.

Table 5.2.3.1: Debit / Reserve Units Request content

Information Element	Category	Description
Session Identifier	М	This field identifies the operation session.
Originator Host	M	This field contains the identification of the source point of the operation.
Originator Domain	M	This field contains the realm of the operation originator.
Destination Domain	M	This field contains the realm of the operation destination.
Operation Identifier	M	This field is a unique operation identifier.
Operation Token	M	This field contains the service identifier.
Operation Type	M	This field defines the transfer type: event for event based charging and start, interim,
		stop for session based charging.
Operation Number	M	This field contains the sequence number of the transferred messages.
Destination Host	Oc	This field contains the identification of the destination point of the operation.
User Name	Oc	This field contains the identification of the user.
Origination State	Oc	Tbd.
Origination	Oc	This field contains the time when the operation is requested.
Timestamp		
Subscriber Identifier	O _M	This field contains the identification of the mobile subscriber (i.e. MSISDN) or the fixed
		user (i.e. fixed device or residential gateway) that uses the requested service.
Termination Cause	Oc	This field contains the termination reason of the service.
Requested Action	Oc	This field contains the requested action.
Multiple Operation	Ом	This field indicate the occurrence of multiple operations.
Multiple Unit	Oc	This field contains the parameter for the quota management.
Operation		
Subscriber	Oc	This field contains the identification of the mobile device (i.e. IMEI) that uses the
Equipment Number		subscriber.
Proxy Information	Oc	This field contains the parameter of the proxy.
Route Information	Oc	This field contains the parameter of the route.
Service Information	Ом	This parameter holds the individual service specific parameters as defined in the corresponding 'middle tier' TS.

Table 5.2.3.2: Debit / Reserve Units Response content

Information Element	Category	Description
Session Identifier	M	This field identifies the operation session.
Operation Result	M	This field identifies the result of the operation.
Originator Host	M	This field contains the identification of the source point of the
		operation.
Originator Domain	M	This field contains the realm of the operation originator.
Operation Identifier	M	This field is a unique operation identifier.
Operation Type	M	This field defines the transfer type: event for event based charging and start, interim, stop for session based charging.
Operation Number	М	This field contains the sequence number of the transferred
		messages.
Operation Failover	O _C	This field contains an indication to the CTF whether or not a failover
		handling is to be used when necessary.
Multiple Unit Operation	O _C	This field contains the parameter for the quota management.
Operation Failure Action	Oc	For Credit-Control sessions the content of this field enables the
		credit-control client to decide what to do if sending credit-control
		messages to the credit-control server has been temporarily
		prevented.
Operation Event Failure Action	Oc	For one time event direct debiting the content of this field enables the credit-control client to decide what to do if sending credit-control
		messages to the credit-control server has been temporarily
		prevented.
Redirection Host	Oc	Tbd.
Redirection Host Usage	Oc	Tbd.
Redirection Cache Time	Oc	Tbd.
Proxy Information	Oc	This field contains the parameter of the proxy.
Route Information	O _C	This field contains the parameter of the route.
Failed parameter	Oc	This field contains missing and/or unsupported parameter that
		caused the failure.
Service Information	Oc	This parameter holds the individual service specific parameters as
		defined in the corresponding 'middle tier' TS.

5.3 Other requirements

5.3.1 Re-authorization

The server may specify an idle timeout associated with a granted quota. Alternatively, the client may have a configurable default value. The expiry of that timer shall trigger a re-authorization request.

Mid-session service events (re-authorization triggers) may affect the rating of the current service usage. The server may instruct the Credit-Control client to re-authorize the quota upon a number of different session related triggers that can affect the rating conditions.

When a re-authorization is trigger, the client shall reports quota usage. The reason for the quota being reported shall be notified to the server.

5.3.2 Threshold based re-authorization triggers

The server may optionally include an indication to the client of the remaining quota threshold that shall trigger a quota re-authorization.

5.3.3 Termination action

The server may specify to the client the behaviour on consumption of the final granted units, or zero units granted in the first place; this is known as termination action.

5.3.4 Account expiration

The server may provide to the client the date and time of account expiration, which the client may use depending on operator policy.

6 3GPP charging applications – Protocol aspects

6.1 Basic principles for Diameter offline charging

6.1.0 Introduction

In order to support the offline charging principles described in the present document, the Diameter client and server shall implement at least the following Diameter options listed in RFC 3588 [401], i.e. the basic functionality of Diameter accounting, as defined by the Diameter Base Protocol (RFC 3588 [401]) is re-used.

The charging architecture implementing Diameter adheres to the structure where all communications for offline charging purposes between the CTF (Diameter client) and the CDF (Diameter server) are carried out on the Diameter Rf reference point, where the CTF reports charging information to the Charging Data Function (CDF). The CDF uses this information to construct and format CDRs. The above-mentioned reference points are defined in TS 32.240 [1].

A configurable timer is supported in the CDF to supervise the reception of the ACR[Interim] and/or ACR[Stop]. An instance of the "Timer" is started at the beginning of the accounting session, reset on the receipt of an ACR[Interim] and stopped at the reception of the ACR[Stop]. Upon expiration of the timer, the CDF stops the accounting session with the appropriate error indication.

For offline charging, the CTF implements the accounting state machine described in RFC 3588 [401]. The server (CDF) implements the accounting state machine "SERVER, STATELESS ACCOUNTING" as specified in RFC 3588 [401], i.e. there is no order in which the server expects to receive the accounting information.

The offline charging functionality is based on the Network Elements reporting accounting information upon reception of various messages which trigger charging generation, as most of the accounting relevant information is contained in these messages. This reporting is achieved by sending Diameter *Accounting Requests* (ACR) [Start, Interim, Stop and Event] from the Network Elements to the CDF.

Following the Diameter base protocol specification, the following "types" of accounting data may be sent with regard to offline charging:

- START session accounting data.
- INTERIM session accounting data.
- STOP session accounting data.
- EVENT accounting data.

Two cases are currently distinguished for offline charging purposes:

- Event based charging; and
- · Session based charging.

ACR types START, INTERIM and STOP are used for accounting data related to successful sessions. In contrast, EVENT accounting data is unrelated to sessions, and is used e.g. for a simple registration or interrogation and successful service event triggered by a Network Element. In addition, EVENT accounting data is also used for unsuccessful session establishment attempts.

The flows and scenarios for the above two described cases are further detailed below.

6.1.1 Event based charging

In the case of event based charging, the network reports the usage or the service rendered where the service offering is rendered in a single operation. It is reported using the ACR[Event].

Figure 6.1.1.1 shows the transactions that are required on the Diameter offline interface in order to perform event based charging. The operation may alternatively be carried out prior to, concurrently with or after service/content delivery.

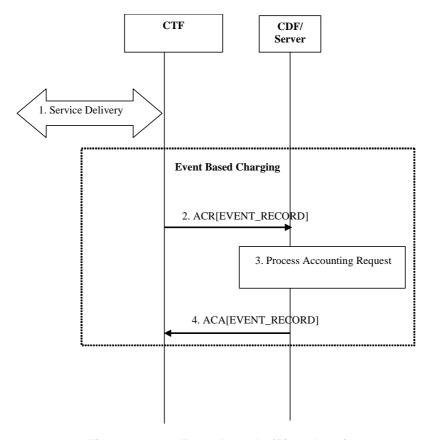


Figure 6.1.1.1: Event based offline charging

- Step 1:The Network Element receives indication that service has been used/delivered.
- Step 2:The Network Element (acting as client) sends Accounting-Request (ACR) with Accounting-Record-Type AVP set to EVENT_RECORD to indicate service specific information to the CDF (acting as server).
- Step 3:The CDF receives the relevant service charging parameters and processes accounting request.
- Step 4: The CDF returns Accounting-Answer message with Accounting-Record-Type AVP set to EVENT_RECORD to the Network Element in order to inform that charging information was received.

6.1.2 Session based charging

Session based charging is the process of reporting usage reports for a session and uses the START, INTERIM and STOP accounting data. During a session, a Network Element may transmit multiple ACR Interims' depending on the proceeding of the session.

Figure 6.1.2.1 shows the transactions that are required on the Diameter offline interface in order to perform session based charging.

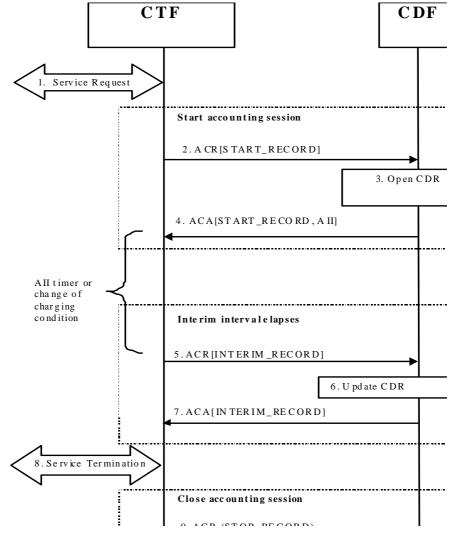


Figure 6.1.2.1: Session based offline charging

- Step 1:The Network Element receives a service request. The service request may be initiated either by the user or the other Network Element.
- Step 2:In order to start accounting session, the Network Element sends a Accounting-Request (ACR) with Accounting-Record-Type AVP set to START_RECORD to the CDF.
- Step 3: The CDF opens a CDR for current session.
- Step 4: The CDF returns Accounting-Answer (ACA) message with Accounting-Record-Type set to START_RECORD to the Network Element and possibly Acct-Interim-Interval AVP (AII) set to non-zero value indicating the desired intermediate charging interval.
- Step 5: When either AII elapses or charging conditions changes are recognized at Network Element (NE), the NE sends an Accounting-Request (ACR) with Accounting-Record-Type AVP set to INTERIM_RECORD to the CDF.
- Step 6: The CDF updates the CDR in question.

- Step 7:The CDF returns Accounting-Answer (ACA) message with Accounting-Record-Type set to INTERIM_RECORD to the Network Element.
- Step 8:The service is terminated.
- Step 9: The Network Element sends a Accounting-Request (ACR) with Accounting-Record-Type AVP set to STOP_RECORD to the CDF.
- Step 10: The CDF updates the CDR accordingly and closes the CDR.
- Step 11: The CDF returns Accounting-Answer (ACA) message with Accounting-Record-Type set to STOP_RECORD to the Network Element.

6.1.3 Offline charging error cases - Diameter procedures

6.1.3.1 CDF connection failure

When the connection towards the primary CDF is broken, the process of sending accounting information should continue towards a secondary CDF (if such a CDF is configured). For further CDF connection failure functionality, see clause "*Transport Failure Detection*" in the RFC 3588 [401].

If no CDF is reachable the Network Element may buffer the generated accounting data in non-volatile memory. Once the CDF connection is working again, all accounting messages stored in the buffer is sent to the CDF, in the order they were stored in the buffer.

6.1.3.2 No reply from CDF

In case a Network Element does not receive an ACA in response to an ACR, it may retransmit the ACR message. The waiting time until a retransmission is sent, and the maximum number of repetitions are both configurable by the operator. When the maximum number of retransmissions is reached and still no ACA reply has been received, the Network Element executes the CDF connection failure procedure as specified above.

If retransmitted ACRs' are sent, they are marked with the T-flag as described in RFC 3588 [401], in order to allow duplicate detection in the CDF, as specified in the next clause 6.1.3.3.

6.1.3.3 Duplicate detection

A Diameter client marks possible duplicate request messages (e.g. retransmission due to the link fail over process) with the T-flag as described in RFC 3588 [401].

If the CDF receives a message that is marked as retransmitted and this message was already received, then it discards the duplicate message. However, if the original of the re-transmitted message was not yet received, it is the information in the marked message that is taken into account when generating the CDR. The CDRs are marked if information from duplicated message(s) is used.

6.1.3.4 CDF detected failure

The CDF closes a CDR when it detects that expected Diameter ACRs for a particular session have not been received for a period of time. The exact behaviour of the CDF is operator configurable.

6.2 Message contents for offline charging

6.2.1 Summary of offline charging message formats

6.2.1.1 General

The corresponding Diameter accounting application messages for the Charging Data Transfer operation is Accounting-Request (ACR) and Accounting-Answer (ACA) as specified in the Diameter Base Protocol Accounting (DBPA) application in RFC 3588 [401].

Table 6.2.1.1.1 describes the use of these messages which are adapted for 3GPP offline charging.

Table 6.2.1.1.1: Offline charging messages reference table

Command-Name	Source	Destination	Abbreviation
Accounting-Request	CTF	CDF	ACR
Accounting-Answer	CDF	CTF	ACA
Capabilities-Exchange-Request	CTF	CDF	CER
Capabilities-Exchange-Answer	CDF	CTF	CEA

Additional Diameter messages (i.e. DPR/DPA, DWR/DWA) are used according to the Diameter Base Protocol Accounting (DBPA) specification in RFC 3588 [401].

6.2.1.2 Structure for the Accounting message formats

The following is the basic structure shared by all offline charging messages. This is based directly on the format of the messages defined in the Diameter Base Protocol Application specification in RFC 3588 [401].

Those Diameter Accounting AVPs that are used for 3GPP offline charging are marked in table 6.2.2.1 and table 6.2.3.1 with a category as specified in TS 32.240 [1].

An AVP in grey strikethrough in the message format (in grey in the tables) is not used by 3GPP.

The following symbols are used in the message format definition:

- <AVP> indicates a mandatory AVP with a fixed position in the message.
- {AVP} indicates a mandatory AVP in the message.
- [AVP] indicates an optional AVP in the message.
- *AVP indicates that multiple occurrences of an AVP is possible.

6.2.2 Accounting-Request message

The ACR messages, indicated by the Command-Code field set to 271 is sent by the CTF to the CDF in order to send charging information for the requested bearer / subsystem /service.

The ACR message format is defined according to the Diameter Base Protocol in RFC 3588 [401] as follows:

```
<ACR> ::= < Diameter Header: 271, REQ, PXY >
          < Session-Id >
           Origin-Host }
           Origin-Realm }
          { Destination-Realm }
          { Accounting-Record-Type }
          { Accounting-Record-Number }
          [ Acct-Application-Id ]
          [ Vendor-Specific-Application-Id ]
          [ User-Name ]
         [ Destination-Host ]
         [ Accounting-Sub-Session-Id ]
         [ Acct Session Id ]
          [ Acct Multi Session Id ]
          [ Acct-Interim-Interval ]
          { Accounting-Realtime-Required }
          [ Origin-State-Id ]
          [ Event-Timestamp ]
         [ Proxy-Info ]
        * [ Route-Record ]
          [ Service-Context-Id ]
          [ Service-Information ]
        * [ AVP ]
```

NOTE: Similar information as in subscription_id should be added as 3GPP parameter, IMEI.

Table 6.2.2.1 illustrates the basic structure of a 3GPP Diameter *Accounting-Request* message as used for 3GPP offline charging.

Table 6.2.2.1: 3GPP Accounting-Request message contents

AVP	Category	Description
Session-Id	М	This field identifies the operation session.
Origin-Host	М	This field contains the identification of the source point of the operation and
		the realm of the operation originator.
Origin-Realm	M	This field contains the realm of the operation originator.
Destination-Realm	М	This field contains the realm of the operator domain. The realm will be addressed with the domain address of the corresponding public URI.
Accounting-Record-Type	M	This field defines the transfer type: event for event based charging and start,
Accounting-Necord-Type	IVI	interim, stop for session based charging.
Accounting-Record-Number	М	This field contains the sequence number of the transferred messages.
Acct-Application-Id	Ом	The field corresponds to the application ID of the Diameter Accounting Application and is defined with the value 3.
Vendor-Specific-Application-Id	-	Not used in 3GPP.
Vendor-Id	-	Not used in 3GPP.
Auth-Application-Id	-	Not used in 3GPP.
Acct-Application-Id	-	Not used in 3GPP.
User-Name	O _C	Contains the user name determined by the domain: bearer, sub-system or service as described in middle tier TS.
Destination-Host	O _C	This field contains the destination address of the CDF.
Accounting-Sub-Session-Id	-	Not used in 3GPP.
Accounting-Session-Id	-	Not used in 3GPP.
Acct-Multi-Session-Id	-	Not used in 3GPP.
Acct-Interim-Interval	Oc	
Accounting-Realtime-Required	-	Not used in 3GPP.
Origin-State-Id	Oc	This field contains the state associated to the CTF.
Event-Timestamp	O _C	This field corresponds to the exact time the accounting is requested.
Proxy-Info	O _C	This field contains information of the host.
Proxy-Host	M	This field contains the identity of the host that added the Proxy-Info field.
Proxy-State	М	This field contains state local information.
Route-Record	Ос	This field contains an identifier inserted by a relaying or proxying node to identify the node it received the message from.
Service-Context-Id	Ом	This field indicates the service and the corresponding 'middle tier' TS.
Service-Information	O _M	This parameter holds the individual service specific parameters as defined in the corresponding 'middle tier' TS.
AVP	Oc	

NOTE: A detailed description of the AVPs is provided in clause 7.

6.2.3 Accounting-Answer (ACA) message

The ACA messages, indicated by the Command-Code field set to 271 is sent by the CDF to the CTF in order to reply to the ACR.

The ACA message format is defined according to the Diameter Base Protocol in RFC 3588 [401] as follows:

```
<ACA> ::= < Diameter Header: 271, PXY >
          < Session-Id >
           Result-Code }
Origin-Host }
          { Origin-Realm }
          { Accounting-Record-Type }
          { Accounting-Record-Number }
          [ Acct-Application-Id ]
          [ Vendor-Specific-Application-Id ]
          [ User-Name ]
          [ Accounting-Sub-Session-Id ]
          [ Acct-Session-Id ]
          [ Acct-Multi-Session-Id ]
          [ Error-Reporting-Host ]
          [ Acct-Interim-Interval ]
          { Accounting-Realtime-Required }
          [ Origin-State-Id ]
          [ Event-Timestamp ]
        * [ Proxy-Info ]
        * [ AVP ]
```

Table 6.2.3.1 illustrates the basic structure of a 3GPP Diameter *Accounting-Answer* message as used for offline charging. This message is always used by the CDF as specified below, regardless of the CTF it is received from and the ACR record type that is being replied to.

Table 6.2.3.1: 3GPP Accounting-Answer (ACA) message content

AVP	Category	Description
Session-Id	M	This field identifies the operation session.
Result-Code	M	This field contains the result of the specific query.
Origin-Host	М	This field contains the identification of the source point of the operation and the realm of the operation originator.
Origin-Realm	M	This field contains the realm of the operation originator.
Accounting-Record-Type	М	This field defines the transfer type: event for event based charging and start, interim, stop for session based charging.
Accounting-Record-Number	M	This field contains the sequence number of the transferred messages.
Acct-Application-Id	Ом	The field corresponds to the application ID of the Diameter Accounting Application and is defined with the value 3.
Vendor-Specific-Application-Id	-	Not used in 3GPP
Vendor-Id	-	Not used in 3GPP
Auth-Application-Id	-	Not used in 3GPP
Acct-Application-Id	-	Not used in 3GPP
User-Name	O _C	Contains the user name determined by the domain: bearer, sub-system or service as described in middle tier TS.
Accounting-Sub-Session-Id	-	Not used in 3GPP
Accounting-RADIUS-Session-Id	-	Not used in 3GPP
Acct-Multi-Session-Id	-	Not used in 3GPP
Error-Reporting-Host	O _C	This field contains the identity of the Diameter host that sent the Result-Code AVP to a value other than 2001 (Success) if the host setting the Result-Code is different from the one encoded in the Origin-Host AVP.
Acct-Interim-Interval	Oc	
Accounting-Realtime-Required	-	Not used in 3GPP
Origin-State-Id	Oc	
Event-Timestamp	Oc	This field contains the time when the operation is requested.
Proxy-Info	Oc	This field contains information of the host.
Proxy-Host	М	This field contains the identity of the host that added the Proxy-Info field.
Proxy-State	M	This field contains state local information.
AVP	Oc	Not used in 3GPP

6.3 Basic principles for Diameter online charging

6.3.1 Online Specific Credit-Control application requirements

For online charging, the basic functionality as defined by the IETF Diameter Credit-Control Application is used. The basic structure follows a mechanism where the online client (CTF) requests resource allocation and reports Credit-Control information to the Online Charging System (OCS).

The usage and values of *Validity-Time* AVP and the timer "Tcc" are under the sole control of the Credit-Control server (OCS) and determined by operator configuration of the OCS.

The online client implements the state machine described in RFC 4006 [402] for "CLIENT, EVENT BASED" and/or "CLIENT, SESSION BASED". I.e. when the client applies IEC it uses the "CLIENT, EVENT BASED" state machine, and when the client applies ECUR defined in 3GPP it uses the "CLIENT, SESSION BASED" state machine for the first and final interrogations.

The OCS implements the state machine described in RFC 4006 [402] for the "SERVER, SESSION AND EVENT BASED" in order to support Immediate Event Charging and Event Charging with Unit Reservation.

6.3.2 Diameter description on the Ro reference point

6.3.2.1 Basic principles

For online charging the Diameter Credit-Control Application (DCCA) defined in RFC 4006 [402] is used with additional AVPs defined in the present document.

Three cases for control of user credit for online charging are distinguished:

- Immediate Event Charging IEC; and
- Event Charging with Unit Reservation (ECUR).
- Session Charging with Unit Reservation (SCUR)

In the case of Immediate Event Charging (IEC), the Credit-Control process for events is controlled by the corresponding *CC-Requested-Type* EVENT_REQUEST that is sent with Credit-Control-Request (CCR) for a given Credit-Control event.

In the case of Event Charging with Unit Reservation (ECUR) the *CC-Request-Type* INITIAL / TERMINATION_REQUEST are used for charging for a given Credit-Control event, however, where a reservation is made prior to service delivery and committed on execution of a successful delivery.

Session Charging with Unit Reservation is used for Credit-Control of sessions and uses the *CC-Request-Type* INITIAL / UPDATE and TERMINATION_REQUEST.

The Network Element may apply IEC, where CCR Event messages are generated, or ECUR, using CCR Initial and Termination. The decision whether to apply IEC or ECUR is based on the service and/or operator's policy.

6.3.3 Immediate Event Charging (IEC)

Figure 6.3.3.1 shows the transactions that are required on the Ro reference point in order to perform event based Direct Debiting operation. The Direct Debiting operation may alternatively be carried out prior to service/content delivery. The Network Element shall ensure that the requested service execution is successful, when this scenario is used.

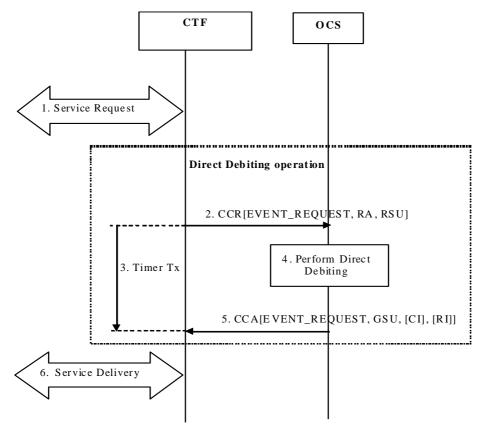


Figure 6.3.3.1: IEC - Direct Debiting operation

- Step 1. The Network Element receives a service request.

 The Direct Debiting operation is performed as described in RFC 4006 [402].
- Step 2. The Network Element performs direct debiting prior to service execution. Network element (acting as DCCA client) sends CCR with CC-Request-Type AVP set to EVENT_REQUEST to indicate service specific information to the OCS (acting as DCCA server). The Requested-Action AVP (RA) is set to DIRECT_DEBITING. If known, the Network Element may include Requested-Service-Unit AVP (RSU) (monetary or non-monetary units) in the request message.
- Step 3. Having transmitted the CCR message the Network Element starts the communication supervision timer 'Tx' (RFC 4006 [402]). Upon receipt of the Credit-Control- Answer (CCA) message the Network Element shall stop timer Tx.
- Step 4. The OCS determines the relevant service charging parameters.
- Step 5. The OCS returns CCA message with CC-Request-Type AVP set to EVENT_REQUEST to the Network Element in order to authorize the service execution (Granted-Service-Unit AVP (GSU) and possibly Cost-Information AVP (CI) indicating the cost of the service and Remaining-Balance AVP are included in the CCA message). The CCA message has to be checked by the Network Element accordingly and the requested service is

controlled concurrently with service delivery. The Refund-Information AVP may be included in the CCA message in order to be sent during the REFUND-ACCOUNT mechanism, see below scenario.

Step 6. Service is being delivered.

NOTE: It is possible to perform also, CHECK_BALANCE and PRICE_ENQUIRY using above described mechanism RFC 4006 [402].

Figure 6.3.3.2 shows the transactions for refund purpose.

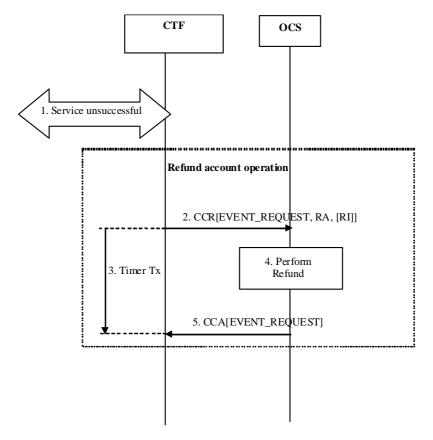


Figure 6.3.3.2: IEC - Direct Debiting operation for refund purpose

The Direct debiting operation is performed, previously, as described in RFC 4006 [402].

- Step 1.The service charged previously through Direct Debiting Operation is finally proved to be unsuccessfully delivered.
- Step 2. As a consequence, the Network Element performs direct debiting operation in order to perform the related refund. Network element (acting as DCCA client) sends CCR with CC-Request-Type AVP set to EVENT_REQUEST to indicate service specific information to the OCS (acting as DCCA server). The Requested-Action AVP (RA) is set to REFUND-ACCOUNT.

 The Network Element includes Refund-Information AVP if received in the previous IEC CCA.
- Step 3. Having transmitted the CCR message the Network Element starts the communication supervision timer 'Tx' (RFC 4006 [402]). Upon receipt of the Credit-Control- Answer (CCA) message the Network Element shall stop timer Tx.
- Step 4. The OCS reads the AVPs included in the CCR and performs the refund accordingly.
- Step 5. The OCS returns CCA message with CC-Request-Type AVP set to EVENT_REQUEST and the related result code.

6.3.4 Event Charging with Unit Reservation (ECUR)

Figure 6.3.4.1 shows the transactions that are required on the Ro reference point in order to perform the ECUR. ECUR is used when event charging needs separate reserve and commit actions.

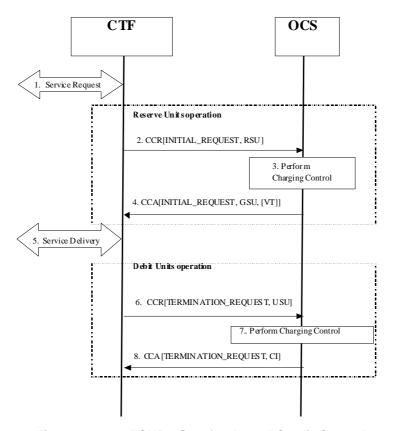


Figure 6.3.4.1: ECUR - Session based Credit-Control

- Step 1.The Network Element receives a service request. The service request may be initiated either by the user or the other Network Element.
- Step 2. In order to perform Reserve Units operation for a number of units (monetary or non-monetary units), the Network Element sends a CCR with CC-Request-Type AVP set to INITIAL_REQUEST to the OCS. If known, the Network Element may include Requested-Service-Unit (RSU) AVP (monetary or non monetary units) in the request message.
- Step 3. If the service cost information is not received by the OCS, the OCS determines the price of the desired service according to the service specific information received by issuing a rating request to the Rating Function. If the cost of the service is included in the request, the OCS directly reserves the specified monetary amount. If the credit balance is sufficient, the OCS reserves the corresponding amount from the users account.
- Step 4.Once the reservation has been made, the OCS returns CCA message with CC-Request-Type set to INITIAL_REQUEST to the Network Element in order to authorize the service execution (Granted-Service-Unit and possibly Cost-Information indicating the cost of the service and Remaining-Balance AVP are included in the CCA message). The OCS may return the Validity-Time (VT) AVP with value field set to a non-zero value. The OCS may indicate in the Low-Balance-Indication AVP that the subscriber account balance has fallen below a predefined treshold of this account.
- Step 5. Content/service delivery starts and the reserved units are concurrently controlled.
- Step 6. When content/service delivery is completed, the Network Element sends CCR with CC-Request-Type AVP set to TERMINATION_REQUEST to terminate the active Credit-Control session and report the used units.
- Step 7. The OCS deducts the amount used from the account. Unused reserved units are released, if applicable.

Step 8. The OCS acknowledges the reception of the CCR message by sending CCA message with CC-Request-Type AVP indicating TERMINATION_REQUEST (possibly Cost-Information AVP indicating the cumulative cost of the service and Remaining-Balance AVP are included in the CCA message).

NOTE: This scenario is supervised by corresponding timers (e.g. validity time timer) that are not shown in the figure 6.3.4.1.

6.3.5 Session Charging with Unit Reservation (SCUR)

Figure 6.3.5.1 shows the transactions that are required on the Ro reference point in order to perform the SCUR.

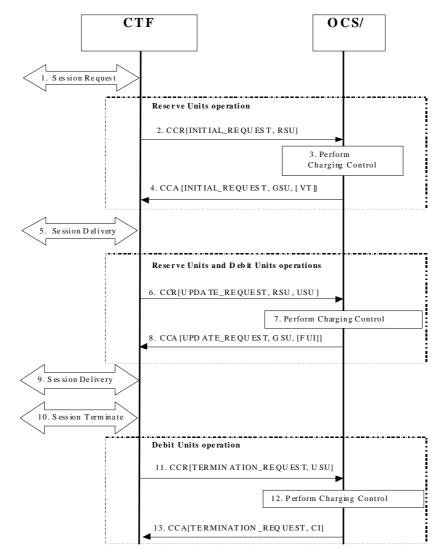


Figure 6.3.5.1: SCUR - Session based CCredit-Control

- Step 1.The Network Element receives a session initiation. The session initiation may be done either by the user or the other Network Element.
- Step 2. In order to perform Reserve Units operation for a number of units (monetary or non-monetary units), the Network Element sends a CCR with CC-Request-Type AVP set to INITIAL_REQUEST to the OCS. If known, the Network Element may include Requested-Service-Unit (RSU) AVP (monetary or non monetary units) in the request message.
- Step 3. If the service cost information is not received by the OCS, the OCS determines the price of the desired service according to the service specific information received by issuing a rating request to the Rating Function. If the cost of the service is included in the request, the OCS directly reserves the specified monetary amount. If the credit balance is sufficient, the OCS reserves the corresponding amount from the users account.
- Step 4. Once the reservation has been made, the OCS returns CCA message with CC-Request-Type set to INITIAL_REQUEST to the Network Element in order to authorize the service execution (Granted-Service-Unit and possibly Cost-Information indicating the cost of the service and Remaining-Balance AVP are included in the CCA message). The OCS may return the Validity-Time (VT) AVP with value field set to a non-zero value. The OCS may indicate in the Low-Balance-Indication AVP that the subscriber account balance has fallen below a predefined threshold of this account.

- Step 5. Content/service delivery starts and the reserved units are concurrently controlled.
- Step 6. During session delivery, in order to perform Debit Units and subsequent Reserve Units operations, the Network Element sends a CCR with CC-Request-Type AVP set to UPDATE_REQUEST, to report the units used and request additional units, respectively. The CCR message with CC-Request-Type AVP set to UPDATE_REQUEST shall be sent by the Network Element between the INITIAL_REQUEST and TERMINATION_REQUEST either on request of the Credit-Control application within the validity time or if the validity time is elapsed. If known, the Network Element may include Requested-Service-Unit AVP (monetary or non monetary units) in the request message. The Used-Service-Unit (USU) AVP is complemented in the CCR message to deduct units from both the user's account and the reserved units, respectively.
- Step 7. The OCS deducts the amount used from the account. If the service cost information is not received by the OCS, the OCS determines the price of the desired service according to the service specific information received by issuing a rating request to the Rating Function. If the cost of the service is included in the request, the OCS directly reserves the specified monetary amount. If the credit balance is sufficient, the OCS reserves the corresponding amount from the users account.
- Step 8. Once the deduction and reservation have been made, the OCS returns CCA message with CC-Request-Type set to UPDATE_REQUEST to the Network Element, in order to allow the content/service delivery to continue (new Granted-Service-Unit (GSU) AVP and possibly Cost-Information (CI) AVP indicating the cumulative cost of the service and Remaining-Balance AVP are included in the CCA message). The OCS may include in the CCA message the Final-Unit-Indication (FUI) AVP to indicate the final granted units. The OCS may indicate in the Low-Balance-Indication AVP that the subscriber account balance has fallen below a predefined threshold of this account.
- Step 9. Session delivery continues and the reserved units are concurrently controlled.
- Step 10. The session is terminated at the Network Element.
- Step 11. The Network Element sends CCR with CC-Request-Type AVP set to TERMINATION_REQUEST to terminate the active Credit-Control session and report the used units.
- Step 12. The OCS deducts the amount used from the account. Unused reserved units are released, if applicable.
- Step 13. The OCS acknowledges the reception of the CCR message by sending CCA message with CC-Request-Type AVP indicating TERMINATION_REQUEST (possibly Cost-Information AVP indicating the cumulative cost of the service and Remaining-Balance AVP are included in the CCA message).
- NOTE: This scenario is supervised by corresponding timers (e.g. validity time timer) that are not shown in figure 6.3.5.1.

6.3.6 Error cases and scenarios

6.3.6.0 Introduction

This clause describes various error cases and how these should be handled.

The failure handling behaviour is locally configurable in the Network Element. If the *Direct-Debiting-Failure-Handling* or *Credit-Control-Failure-Handling* AVP is not used, the locally configured values are used instead.

6.3.6.1 Duplicate detection

The detection of duplicate request is needed and shall be enabled. To speed up and simplify as much as possible the duplicate detection, the all-against-all record checking should be avoided and just those records marked as potential duplicates need to be checked against other received requests (in real-time) by the receiver entity.

The Network Element marks the request messages that are retransmitted after a link fail over as possible duplicates with the T-flag as described in RFC 3588 [401]. For optimized performance, uniqueness checking against other received requests is only necessary for those records marked with the T-flag received within a reasonable time window. This focused check is based on the inspection of the *Session-Id* and *CC-Request-Number* AVP pairs.

Note that for EBCC the duplicate detection is performed in the Correlation Function that is part of the OCS. The OCS that receives the possible duplicate request should mark as possible duplicate the corresponding request that is sent over the 'Rc' reference point. However, this assumption above is for further study and needs to be clarified.

For Credit-Control duplicate detection, please refer to the Diameter Credit-Control.

6.3.6.2 Reserve Units / Debit Units operation failure

In the case of an OCS connection failure, and/or receiving error responses from the OCS, please refer to RFC 3588 [401] and RFC 4006 [402] for failure handling descriptions.

6.3.7 Support of tariff changes during an active user session

6.3.7.1 Support of tariff changes using the tariff switch mechanism

After a tariff switch has been reached, all the active user sessions shall report their session usage by the end of the validity period of the current request and receive new quota for resource usage for the new tariff period.

In order to avoid the need for mass simultaneous quota refresh, the traffic usage can be split into resource usage before a tariff switch and resources used after a tariff switch.

The Tariff-Time-Change AVP is used to determine the tariff switch time as described by RFC 4006 [402]. In addition to the scenarios described in RFC 4006 [402], the Tariff-Time-Change AVP may also be used in the context of continuously time-based charging.

The Tariff-Change-Usage AVP is used within the Used-Service-Units AVP to distinguish reported usage before and after the tariff time change.

The Tariff-Change-Usage AVP is not used directly within the Multiple-Services-Credit-Control AVP.

6.3.7.2 Support of tariff changes using Validity-Time AVP

Changes to the tariffs pertaining to the service during active user sessions may also be handled using the Validity Time AVP.

NOTE: RFC 4006 [402] does not directly describe how tariff changes are handled with validity time. If validity time is used for tariff time changes it might overload the client and the server.

6.3.8 Support of re-authorization

Mid Diameter CC session re-authorizations of multiple active resource quotas within a DCC session can be achieved using a single Diameter *Credit-Control- Request/ Credit-Control- Answer* message sequence.

The OCS may also re-authorize multiple active resource quotas within a DCC session by using a single Diameter *Re-Auth-Request/Answer* message sequence.

New quota allocations received by the Network Element override any remaining held quota resources after accounting for any resource usage while the re-authorization was in progress.

6.3.9 Support of failure handling

The Credit-Control-Failure-Handling AVP as defined in RFC 4006 [402] determines what to do if the sending of Diameter credit-control messages to the OCS has been temporarily prevented. The usage of Credit-Control-Failure-Handling AVP gives flexibility to have different failure handling for credit-control session.

This AVP may be received from the OCS or may be locally configured. The value received from the OCS in the Diameter CCA message always override any already existing value.

As defined in RFC 4006 [402], the Tx timer is introduced to limit the waiting time in the CTF for an answer to the CCR sent to the OCS. When the Tx timer elapses the CTF takes an action to the end user according to the value of the Credit-Control-Failure-Handling AVP.

It is possible that several concurrent CCR messages are triggered for the same online charging session. In this case, each CCR message shall reset the Tx timer as defined in RFC 4006 [402].

6.3.10 Support of failover

As defined in RFC 4006 [402] if a failure occurs during an ongoing credit-control session, the CTF may move the Credit-Control message stream to an alternative OCS if the primary OCS indicated FAILOVER_SUPPORTED in the CC-Session-Failover AVP. In case CC-Session-Failover AVP is set to FAILOVER_NOT SUPPORTED the Credit-Control message stream is not moved to a backup OCS.

For new Credit-Control sessions, failover to an alternative OCS should be performed if possible. For instance, if an implementation of the CTF can determine primary OCS unavailability it can establish the new Credit-Control sessions with a possibly available secondary OCS.

Since the OCS has to maintain session states, moving the credit-control message stream to a backup OCS requires a complex charging context transfer solution. This charging context transfer mechanism by OCS is out of the scope of the 3GPP standardization work.

6.3.11 Credit pooling

Credit pooling shall be supported as described in TS 32.240 [1].

NOTE: Credit pooling is not applicable to IEC since there is no quota management between CTF and OCF.

6.4 Message formats for online charging

6.4.1 Summary of online charging message formats

6.4.1.1 General

The corresponding Diameter Credit-Control application messages for the Debit / Reserve Unit Request operation is Credit-Control-Request (CCR) and for the Debit / Reserve Unit Response operation is Credit-Control-Answer (CCA) as specified in RFC 4006 [402].

The Diameter Credit-Control Application (DCCA) specifies an approach based on a series of "interrogations":

- 1. Initial interrogation.
- 2. Zero, one or more interim interrogations.
- 3. Final interrogation.

In addition to a series of interrogations, also a one time event (interrogation) can be used e.g. in the case when service execution is always successful.

All of these interrogations use CCR and CCA messages. The CCR for the "interim interrogation" and "final interrogation" reports the actual number of "units" that were used, from what was previously reserved. This determines the actual amount debited from the subscriber's account.

Table 6.4.1.1.1 describes the use of these Diameter messages which are adapted for 3GPP online charging.

Table 6.4.1.1.1: Online charging messages reference table

Command-Name	Source	Destination	Abbreviation
Credit-Control-Request	CTF	ocs	CCR
Credit-Control-Answer	ocs	CTF	CCA
Capabilities-Exchange-Request	CTF	ocs	CER
Capabilities-Exchange-Answer	ocs	CTF	CEA

Additional Diameter messages (i.e. ASR/ASA, DPR/DPA, DWR/DWA, RAR/RAA) are used according to the Diameter Base Protocol Accounting (DBPA) specification in RFC 3588 [401] and to the DCCA specification in RFC 4006 [402].

6.4.1.2 Structure for the Credit-Control message formats

The following is the basic structure shared by all online charging messages. This is based directly on the format of the messages defined in RFC 4006 [402].

Those Diameter accounting AVPs that are used for 3GPP online charging are marked in the table of contents 6.4.2 and 6.4.3 with a category as specified in TS 32.240 [1].

In the definition of the Diameter commands, the AVPs that are specified in the referenced specifications but not used by the 3GPP charging specifications are marked with strikethrough, e.g. [Acct Multi Session Id].

The following symbols are used in the message format definitions:

- <AVP> indicates a mandatory AVP with a fixed position in the message.
- {AVP} indicates a mandatory AVP in the message.
- [AVP] indicates an optional AVP in the message.
- *AVP indicates that multiple occurrences of an AVP is possible.

6.4.2 Credit-Control-Request message

The CCR messages, indicated by the Command-Code field set to 272 is sent by the CTF to the OCF in order to request credits for the request bearer / subsystem /service.

The CCR message format is defined according to RFC 4006 [402] as follows:

```
<CCR> ::= < Diameter Header: 272, REQ, PXY >
          < Session-Id >
           { Origin-Host }
           Origin-Realm }
           { Destination-Realm ]
           { Auth-Application-Id }
           { Service-Context-Id }

    CC-Request-Type }
    CC-Request-Number }

           [ Destination-Host ]
          [ User-Name ]
          [ CC-Sub-Session-Id ]
          [ Acct-Multi-Session-Id ]
          [ Origin-State-Id ]
           [ Event-Timestamp ]
         *[ Subscription-Id ]
          [ Service-Identifier ]
          [ Termination-Cause ]
          [ Requested-Service-Unit ]
          [ Requested-Action ]
         * [ Used-Service-Unit ]
          [ AoC-Request-Type ]
          [ Multiple-Services-Indicator ]
         *[ Multiple-Services-Credit-Control ]
         *[ Service Parameter Info ]
          [ CC-Correlation-Id ]
          [ User-Equipment-Info ]
         *[ Proxy-Info ]
         *[ Route-Record ]
          [ Service-Information ]
         *[ AVP ]
```

Table 6.4.2.1 illustrates the basic structure of a 3GPP Diameter CCR message as used for online charging.

Table 6.4.2.1: 3GPP CCR message content

AVD	Catamami	Description
AVP	Category	Description This field identifies the enserting assign
Session-Id	M	This field identifies the operation session.
Origin-Host	M	This field contains the identification of the source point of the operation and the realm of the operation originator.
Origin-Realm	М	This field contains the realm of the operation originator.
Destination-Realm	M	This field contains the realm of the operator domain. The realm will be
Destination-Realin	IVI	addressed with the domain address of the corresponding public URI.
Auth-Application-Id	М	The field corresponds to the application ID of the Diameter Credit-Control
Turi Application 1a		Application and is defined with the value 4.
Service-Context-Id	M	This field indicates the supported protocol version.
CC Dequest Type	М	This field defines the transfer type: event for event based charging and
CC-Request-Type		initial, update, terminate for session based charging.
CC-Request-Number	M	This field contains the sequence number of the transferred messages.
Destination-Host	Oc	This field contains the destination peer address of the OCS identity.
User-Name	Oc	Contains the user name determined by the domain: bearer, sub-system or
		service as described in middle tier TS.
CC-Sub-Session-Id	-	Not used in 3GPP.
Acct-Multi-Session-Id	-	Not used in 3GPP.
Origin-State-Id	O _C	This field contains the state associated to the CTF.
Event-Timestamp	O _C	This field corresponds to the exact time the quota is requested.
Subscription-Id	O _M	This field contains the identification of the user that is going to access the
- Cabbonption id		service in order to be identified by the OCS.
Subscription-Id-Type	M	This field determines the type of the identifier, e.g. t value 0 is used for the
		international E.164 format according to ITU-T E.164 numbering plan.
Subscription-Id-Data	M	This field contains the user data content e.g. the MSISDN.
Service-Identifier	-	Not used in 3GPP.
Termination-Cause	Oc	This field contains the reason the Credit-Control session was terminated.
Requested-Service-Unit	-	Not used in 3GPP, see Multiple-Services-Credit-Control.
CC-Time	-	Not used in 3GPP.
CC-Money	-	Not used in 3GPP.
Unit-Value	-	Not used in 3GPP.
Value-Digits	-	Not used in 3GPP.
Exponent	-	Not used in 3GPP.
Currency-Code	-	Not used in 3GPP.
CC-Total-Octets	-	Not used in 3GPP.
CC-Input-Octets	-	Not used in 3GPP.
CC-Output-Octets	-	Not used in 3GPP.
CC-Service-Specific-Units	-	Not used in 3GPP.
AVP	-	Not used in 3GPP.
Requested-Action	Oc	The field defines the type of action if the CC-Request-Type indicates
Requested-Action		EVENT.
AoC-Request-Type	Ос	This field denotes if AoC Information is requested and what type of
		information is needed.
Used-Service-Unit	-	Not used in 3GPP, see Multiple-Services-Credit-Control.
Tariff-Change-Usage	-	Not used in 3GPP.
CC-Time	-	Not used in 3GPP.
CC-Money	-	Not used in 3GPP.
Unit-Value	-	Not used in 3GPP.
Value-Digits	-	Not used in 3GPP.
Exponent	-	Not used in 3GPP.
Currency-Code	-	Not used in 3GPP.
CC-Total-Octets	-	Not used in 3GPP.
CC-Input-Octets	-	Not used in 3GPP.
CC-Output-Octets	-	Not used in 3GPP.
CC-Service-Specific-Units	-	Not used in 3GPP.
AVP	-	Not used in 3GPP.
Multiple-Services-Indicator	Ом	This field indicates whether the CTF is capable of handling multiple services independently.
Multiple-Services-Credit-Control	Oc	This field contains all parameters for the CTF quota management and defines the quotas to allow traffic to flow.
Granted-Service-Unit	-	Not used in CCR.
Tariff-Time-Change	-	Not used in CCR.
CC-Time	-	Not used in CCR.
CC-Money	-	Not used in CCR.
Unit-Value	-	Not used in CCR.
Value-Digits	_	Not used in CCR.
valdo Digito	I	

Evpanant		Not used in CCR.
Exponent Currency-Code	-	Not used in CCR. Not used in CCR.
CC-Total-Octets	_	Not used in CCR.
CC-Input-Octets	_	Not used in CCR.
CC-Output-Octets	_	Not used in CCR.
CC-Service-Specific-Units	_	Not used in CCR.
AVP	_	Not used in 3GPP.
7.001	Oc	This field contains the amount of requested service units for a particular
Requested-Service-Unit		category or an indication that units are needed for a particular category, as defined in DCCA [402].
CC-Time	O _C	This field contains the amount of requested time.
CC-Money	-	Not used in 3GPP.
Unit-Value	-	Not used in 3GPP.
Value-Digits	-	Not used in 3GPP.
Exponent	-	Not used in 3GPP.
Currency-Code	-	Not used in 3GPP.
CC-Total-Octets	Oc	This field contains the requested amount of octets to be sent and received.
CC-Input-Octets	Oc	This field contains the requested amount of octets to be received.
CC-Output-Octets	O _C	This field contains the requested amount of octets to be sent.
CC-Service-Specific-Units	Oc	This field contains the requested amount of service specific units, e.g. number of events.
AVP	_	Not used in 3GPP.
	Oc	This field contains the amount of used non-monetary service units
Used-Service-Unit		measured for a particular category to a particular quota type.
Reporting-Reason	O _C	Used as defined in clause 7.2.
Tariff-Change-Usage	Oc	This field identifies the reporting period for the used service unit, i.e.
• •		before, after or during tariff change.
CC-Time	Oc	This field contains the amount of used time.
CC-Money	-	Not used in 3GPP. Not used in 3GPP.
Unit-Value	-	Not used in 3GPP. Not used in 3GPP.
Value-Digits	-	Not used in 3GPP. Not used in 3GPP.
Exponent Currency-Code	-	Not used in 3GPP.
CC-Total-Octets	Oc	This field contains the amount of sent and received octets.
CC-Input-Octets	O _C	This field contains the amount of received octets.
CC-Output-Octets	Oc	This field contains the amount of sent octets.
	Oc	This field contains the amount of service specific units, e.g. number of
CC-Service-Specific-Units		events.
Event-Charging-TimeStamp	Oc	Used as defined in clause 7.2.
AVP	-	Not used in 3GPP. Not used in CCR.
Tariff-Change-Usage	-	This field contains identity of the used service. This ID with the Service-
Service-Identifier	Oc	Context-ID together forms an unique identification of the service.
Rating-Group	Oc	This field contains the identifier of a rating group.
G-S-U-Pool-Reference	-	Not used in CCR.
G-S-U-Pool-Identifier	-	Not used in CCR.
CC-Unit-Type	-	Not used in CCR.
Unit-Value	-	Not used in CCR.
Value-Digits	-	Not used in CCR.
Exponent	-	Not used in CCR.
Validity-Time	-	Not used in CCR.
Result-Code	-	Not used in CCR.
Final-Unit-Indication	-	Not used in CCR.
Final-Unit-Action	-	Not used in CCR.
Restriction-Filter-Rule	-	Not used in CCR.
Filter-Id	-	Not used in CCR.
Redirect-Server	-	Not used in CCR.
Redirect-Address-Type	-	Not used in CCR.
Redirect-Server-Address	-	Not used in CCR.
Time-Quota-Threshold	-	Not used in CCR.
Volume-Quota-Threshold	-	Not used in CCR.
Quota-Holding-Time	-	Not used in CCR. Not used in CCR.
Quota-Consumption-Time	-	Used as defined in clause 7.2.
Reporting-Reason Trigger	Oc	Used as defined in clause 7.2. Used as defined in clause 7.2.
Trigger-Type	O _C	Used as defined in clause 7.2.

Refund-Information	Oc	Used as defined in clause 7.2.
Envelope	O _C	Used as defined in clause 7.2.
Envelope-Start-Time	M	Used as defined in clause 7.2.
Envelope-State-Time Envelope-End-Time	Oc	Used as defined in clause 7.2.
CC-Total-Octets	O _C	Used as defined in clause 7.2.
CC-Input-Octets	Oc	Used as defined in clause 7.2.
CC-Output-Octets	Oc	Used as defined in clause 7.2.
CC-Service-Specific-Units	Oc	Used as defined in clause 7.2
AVP	Oc	
AF-Correlation-Information	O _C	Used as defined in clause 7.2.
Service-Specific-Info	Oc	Used as defined in clause 7.2.
Service-Specific-Type	O _C	Used as defined in clause 7.2.
Service-Specific-Data	Oc	Used as defined in clause 7.2.
QoS-Information	Oc	This field contains authorized QoS applicable for service data flow, which initially triggers the activation of this MSCC instance. Included in first quota request to rating group if service data flow specific QoS control is in use, see TS 29.212 [215] for more information. For IP-CAN bearer specific Rating Group/Service Identifier this field is not included. For TDF, this field contains bandwidth limitation applicable for application traffic and only the Max-Requested-Bandwidth-UL and the Max-Requested-Bandwidth-DL are used.
QoS-Class-Identifier	М	See TS 29.212 [215] for more information.
Max-Requested-Bandwidth-UL	Oc	See TS 29.212 [215] for more information.
Max-Requested-Bandwidth-DL	Oc	See TS 29.212 [215] for more information.
Guaranteed-Bitrate-UL	Oc	See TS 29.212 [215] for more information.
Guaranteed-Bitrate-DL	Oc	See TS 29.212 [215] for more information.
Bearer-Identifier	O _C	See TS 29.212 [215] for more information.
Allocation-Retention-Priority	Oc	See TS 29.212 [215] for more information.
Priority-Level	Oc	See TS 29.212 [215] for more information.
Pre-emption-Capability	Oc	See TS 29.212 [215] for more information.
Pre-emption-Vulnerability	Oc	See TS 29.212 [215] for more information.
APN-Aggregate-Max-Bitrate-UL	Oc	See TS 29.212 [215] for more information.
APN-Aggregate-Max-Bitrate-DL	O _C	See TS 29.212 [215] for more information.
AVP	-	Not used in 3GPP.
Service-Parameter-Info	-	Not used in 3GPP.
Service-Parameter-Type	_	Not used in 3GPP.
Service-Parameter-Value	_	Not used in 3GPP.
CC-Correlation-Id	Oc	This field contains information to correlate CCRs generated for different components of the service, e.g., transport and service level.
User-Equipment-Info	O _C	This field contains the identification of the identity and terminal capability the subscriber is using for the connection to mobile network if available.
User-Equipment-Info-Type	М	This field determines the type of the identifier. The used value is 0 for the international mobile equipment identifier and software version according to TS 23.003[224].
User-Equipment-Info-Value	M	This field contains the user IMEI.
Proxy-Info	O _C	This field contains information of the host.
Proxy-Host	М	This field contains the identity of the host that added the Proxy-Info field.
Proxy-State	М	This field contains state local information.
Route-Record	O _C	This field contains an identifier inserted by a relaying or proxying node to identify the node it received the message from.
Service-Information	Ом	This parameter holds the individual service specific parameters as defined in the corresponding 'middle tier' TS.
AVP	O _C	

6.4.3 Credit-Control-Answer message

The CCA messages, indicated by the Command-Code field set to 272 is sent by the OCF to the CTF in order to reply to the CCR.

The CCA message format is defined according to RFC 4006 [402] as follows:

```
<CCA> ::= < Diameter Header: 272, PXY >
           < Session-Id >
            { Result-Code }
            { Origin-Host }
           { Origin-Realm } { Auth-Application-Id }
           { CC-Request-Type } { CC-Request-Number }
           [ User-Name ]
           [ CC-Session-Failover ]
           [ CC-Sub-Session-Id ]
           [ Acct-Multi-Session-Id ]
           { Origin-State-Id }
           [ Event-Timestamp ]
           [ Granted-Service-Unit ]
          *[ Multiple-Services-Credit-Control ]
           [ Cost-Information]
           [ Low-Balance-Indication ]
           [ Remaining-Balance ]
           [ Final Unit Indication ]
           [ Check-Balance-Result ]
           [ Credit-Control-Failure-Handling ]
           [ Direct-Debiting-Failure-Handling ]
            Validity-Time
          *[ Redirect-Host]
           [ Redirect-Host-Usage ]
           [ Redirect-Max-Cache-Time ]
          *[ Proxy-Info ]
          *[ Route-Record ]
          *[ Failed-AVP ]
           [ Service-Information ]
          *[ AVP ]
```

Table 6.4.3.1 illustrates the basic structure of a 3GPP Diameter CCA message as used for online charging. This message is always used by the OCF as specified below, independent of the receiving CTF and the CCR record type that is being replied to.

Table 6.4.3.1: 3GPP CCA message content

AVP	Category	Description
Session-Id	M	This field identifies the operation session.
Result-Code	М	This field contains the result of the specific query.
Origin-Host	М	This field contains the identification of the source point of the operation and
		the realm of the operation originator.
Origin-Realm	M	This field contains the realm of the operation originator.
Auth-Application-Id	M	The field corresponds to the application ID of the Diameter Credit-Control Application and is defined with the value 4.
CC-Request-Type	М	This field defines the transfer type: initial, update, terminate for session based charging and event for event based charging.
CC-Request-Number	М	This field contains the sequence number of the transferred messages.
User-Name	-	Not used in 3GPP.
CC-Session Failover	O _C	This field contains an indication to the CTF whether or not a failover handling is to be used when necessary.
CC-Sub-session-Id	-	Not used in 3GPP.
Acct-Multi-Session-Id	-	Not used in 3GPP.
Origin-State-Id	-	Not used in 3GPP.
Event-Timestamp	-	Not used in 3GPP.
Granted-Service-Unit	-	Not used in 3GPP, see Multiple-Services-Credit-Control.
Tariff-Time-Change	-	Not used in 3GPP.
CC-Time	-	Not used in 3GPP.
CC-Money	-	Not used in 3GPP.
Unit-Value	-	Not used in 3GPP.
Value-Digits	-	Not used in 3GPP.
Exponent	-	Not used in 3GPP.
Currency-Code	-	Not used in 3GPP.
CC-Total-Octets	-	Not used in 3GPP.
CC-Input-Octets	-	Not used in 3GPP.
CC-Output-Octets	-	Not used in 3GPP.
CC-Service-Specific-Units	-	Not used in 3GPP.
AVP	-	Not used in 3GPP.
Multiple-Services-Credit-Control	Oc	This field contains all parameters for the CTF quota management and defines the quotas to allow traffic to flow.
Granted-Service-Unit	O _C	This field contains the amount of granted service units for a particular category.
Tariff-Time-Change	Oc	This field contains the switch time when the tariff will be changed.
CC-Time	Oc	This field contains the amount of granted time.
CC-Money	-	Not used in 3GPP.
Unit-Value	-	Not used in 3GPP.
Value-Digits	-	Not used in 3GPP.
Exponent	-	Not used in 3GPP.
Currency-Code	-	Not used in 3GPP.
CC-Total-Octets	Oc	This field contains the amount for sent and received octets.
CC-Input-Octets	Oc	This field contains the amount for received octets.
CC-Output-Octets	Oc	This field contains the amount for sent octets.
CC-Service-Specific-Units	Oc	This field contains the amount for service specific units, e.g. number of events.
AVP	-	Not used in CCA.
Requested-Service-Unit	-	Not used in CCA.
CC-Time	-	Not used in CCA.
CC-Money	-	Not used in CCA.
Unit-Value	-	Not used in CCA.
Value-Digits	-	Not used in CCA.
Exponent	-	Not used in CCA.
Currency-Code	-	Not used in CCA.
CC-Total-Octets	-	Not used in CCA.
CC-Input-Octets	-	Not used in CCA.
CC-Output-Octets	-	Not used in CCA.
CC-Service-Specific-Units	-	Not used in CCA.
Used-Service-Unit	-	Not used in CCA.

AVP	Category	Description
Tariff-Change-Usage	-	Not used in CCA.
CC-Time	-	Not used in CCA.
CC-Money	_	Not used in CCA.
Unit-Value	_	Not used in CCA.
Value-Digits	-	Not used in CCA.
Exponent	_	Not used in CCA.
Currency-Code	_	Not used in CCA.
CC-Total-Octets	_	Not used in CCA.
CC-Input-Octets	_	Not used in CCA.
CC-Output-Octets	_	Not used in CCA.
CC-Service-Specific-Units	_	Not used in CCA.
Tariff-Change-Usage	_	Not used in 3GPP.
Service-Identifier	Oc	This field contains identity of the used service. This ID with the Service-
		Context-ID together forms an unique identification of the service.
Rating-Group	Oc	This field contains the identifier of a rating group.
G-S-U-Pool-Reference	O _C	Only used in ECUR and SCUR.
G-S-U-Pool-Identifier	M	
CC-Unit-Type	M	
Unit-Value	M	
Value-Digits	M	
Exponent	O _C	This field defines the time in audente limit the well-life of the grounded system for
Validity-Time	O _C	This field defines the time in order to limit the validity of the granted quota for a given category instance.
Result-Code	Oc	This field contains the result of the query.
	Oc	This field indicates that the Granted-Service-Unit AVP containing the final
Final-Unit-Indication	O C	units for the service.
Final-Unit-Action	М	
Restriction-Filter-Rule	Oc	
Filter-Id	Oc	
Redirect-Server	Oc	
Redirect-Address-Type	M	
Redirect-Server-Address	M	
Time-Quota-Threshold	O _C	Used as defined in clause 7.2.
Volume-Quota-Threshold	Oc	Used as defined in clause 7.2.
Unit-Quota-Threshold	Oc	Used as defined in clause 7.2.
Quota-Holding-Time	O _C	Used as defined in clause 7.2.
Quota-Consumption-Time	O _C	Used as defined in clause 7.2.
Reporting-Reason	-	Not used in CCA.
Trigger	Ос	Used as defined in clause 7.2.
Trigger-Type	O _C	Used as defined in clause 7.2.
PS-Furnish-Charging-Information	Oc	Used as defined in clause 7.2.
Refund-Information	Oc	Used as defined in clause 7.2.
Envelope-Reporting	Oc	Used as defined in clause 7.2.
Time-Quota-Mechanism	Oc	Used as defined in clause 7.2.
Time-Quota-Type	M	Used as defined in clause 7.2.
Base-Time-Interval	M	Used as defined in clause 7.2.
AF-Correlation-Information	-	Not used in CCA.
AVP	-	Not used in 3GPP.
Cost-Information	Oc	Used as defined in DCCA [402].
Unit-Value	M	Used as defined in DCCA [402].
Value-Digits	M	Used as defined in DCCA [402].
Exponent	O _C	Used as defined in DCCA [402].
Currency-Code	M	Used as defined in DCCA [402].
Cost-Unit	O _C	Used as defined in DCCA [402].
Low-Balance-Indication	Oc	This field indicates whether the subscriber account balance went below a designated threshold set by his account.
Remaining-Balance	Oc	This field contains the remaining balance of the subscriber.
Unit-Value	M	Used as defined in DCCA [402].
Value-Digits	M	Used as defined in DCCA [402].
Exponent	O _C	Used as defined in DCCA [402].
Currency-Code	M	Used as defined in DCCA [402].
Final-Unit-Indication	-	Not used in 3GPP, see Multiple-Services-Credit-Control.
Final-Unit-Action	-	Not used in 3GPP.
Restriction-Filter-Rule	-	Not used in 3GPP.
Filter-Id	-	Not used in 3GPP.
	1	

AVP	Category	Description
Redirect-Server	-	Not used in 3GPP.
Redirect-Address-Type	-	Not used in 3GPP.
Redirect-Server-Address	-	Not used in 3GPP.
Check-Balance-Result	-	Not used in 3GPP.
Credit-Control-Failure-Handling	Oc	Used as defined in DCCA [402].
Direct-Debiting-Failure-Handling	Oc	Used as defined in DCCA [402].
Validity-Time	-	Not used in 3GPP.
Redirect-Host	O _C	
Redirect-Host-Usage	O _C	
Redirect-Max-Cache-Time	Oc	
Proxy-Info	Oc	This field contains information of the host.
Proxy-Host	M	This field contains the identity of the host that added the Proxy-Info field.
Proxy-State	M	This field contains state local information.
Route-Record	Oc	This field contains an identifier inserted by a relaying or proxying node to identify the node it received the message from.
Failed-AVP	O _C	, and the second
Service-Information	Oc	This parameter holds the individual service specific parameters as defined in the corresponding 'middle tier' TS.
AVP	Oc	

6.4.4 Re-Auth-Request message

The DCCA RAR message format is defined according to the Diameter Base Protocol in RFC 3588 [401] and DCCA specification in RFC 4006 [402]:

```
<RAR> ::= < Diameter Header: 258, REQ, PXY >
           < Session-Id >
           { Origin-Host }
             Origin-Realm }
            Destination-Realm }
            \r Destination-Host 
brace
            \hat{\{} Auth-Application-Id \}
           { Re-Auth-Request-Type }
           [ User-Name ]
           [ Origin-State-Id ]
          *[ Proxy-Info ]
          *[ Route-Record ]
           [ CC-Sub-Session-Id ]
           [ G-S-U-Pool-Identifier ]
           [ Service-Identifier ]
           [ Rating-Group ]
          *[ AVP ]
```

Table 6.4.4.1 illustrates the basic structure of a Diameter Credit-Control *Re-Auth-Request* message as used for online charging.

Table 6.4.4.1: RAR message conf	itents for online charging
---------------------------------	----------------------------

AVP	Category	Description
Session-Id	M	This field identifies the operation session.
Origin-Host	M	This field contains the identification of the source point of the operation and
		the realm of the operation originator.
Origin-Realm	M	This field contains the realm of the operation originator.
Destination-Realm	M	This field contains the realm of the operator domain. The realm will be
		addressed with the domain address of the corresponding public URI.
Destination-Host	M	This field contains the destination peer address of the OCS identity.
Auth-Application-Id	M	The field corresponds to the application ID of the Diameter Credit-Control
		Application and is defined with the value 4.
Re-Auth-Request-Type	M	This field is used to inform the CTF of the action expected upon expiration of
Ne-Adili-Nequest-Type		the Authorization-Lifetime
User-Name	Oc	This field contains the username.
Origin-State-Id	Oc	This field contains the state associated to the CTF.
Proxy-Info	Oc	This field contains information of the host.
Proxy-Host	M	This field contains the identity of the host that added the Proxy-Info field.
Proxy-State	М	This field contains state local information.
Route-Record	Oc	This field contains an identifier inserted by a relaying or proxying node to
		identify the node it received the message from.
CC-Sub-Session-Id	-	Not used in 3GPP.
G-S-U-Pool-Identifier	Oc	This field contains an identifier to indicate the credit pool.
Service-Identifier	Oc	
Rating-Group	O _C	
AVP	O _C	

6.4.5 Re-Auth-Answer message

The DCCA RAA message format is defined according to the Diameter Base Protocol in RFC 3588 [401] and DCCA specification in RFC 4006 [402]:

```
<RAA> ::= < Diameter Header: 258, PXY >
           < Session-Id >
           { Result-Code }
            Origin-Host }
            Origin-Realm }
           [ User-Name ]
           [ Origin-State-Id ]
           [ Error-Message ]
           [ Error-Reporting-Host ]
          *[ Failed-AVP ]
          *[ Redirect-Host ]
           [ Redirect-Host-Usage ]
           [ Redirect-Host-Cache-Time ]
          *[ Proxy-Info ]
           [ CC-Sub-Session-Id ]
           [ G-S-U-Pool-Identifier ]
           { Service-Identifier }
           [ Rating-Group ]
          *[ AVP ]
```

Table 6.4.5.1 illustrates the basic structure of a Diameter Credit-Control *Re-Auth-Answer* message as used for online charging.

AVP	Category	Description							
Session-Id	M	This field identifies the operation session.							
Result-Code	M	This field contains the result of the specific query.							
Origin-Host	M	This field contains the identification of the source point of the operation and the realm of the operation originator.							
Origin-Realm	M	This field contains the realm of the operation originator.							
User-Name	O _C	This field contains the username.							
Origin-State-Id	Oc	This field contains the state associated to the source point of the operation.							
Error-Message	O _C								
Error-Reporting-Host	Oc								
Failed-AVP	Oc								
Redirect-Host	Oc								
Redirect-Host-Usage	O _C								
Redirect-Max-Cache-Time	Oc								
Proxy-Info	O _C	This field contains information of the host.							
Proxy-Host	M	This field contains the identity of the host that added the Proxy-Info field.							
Proxy-State	M	This field contains state local information.							
CC-Sub-Session-Id	-	Not used in 3GPP.							
G-S-U-Pool-Identifier	-	Not used in 3GPP.							
Service-Identifier	-	Not used in 3GPP.							
Rating-Group	-	Not used in 3GPP.							
AVP	Oc								

Table 6.4.5.1: RAA message contents for online charging

6.4.6 Capabilities-Exchange-Request message

The Capabilities-Exchange-Request message structure is described in RFC 3588 [401].

6.4.7 Capabilities-Exchange-Answer message

The Capabilities-Exchange-Answer message structure is described in RFC 3588 [401].

6.4.8 Device-Watchdog-Request message

The Device-Watchdog-Request message structure is described in RFC 3588 [401].

6.4.9 Device-Watchdog-Answer message

The Device-Watchdog-Answer message structure is described in RFC 3588 [401].

6.4.10 Disconnect-Peer-Request message

The Disconnect-Peer-Request message structure is described in RFC 3588 [401].

6.4.11 Disconnect-Peer-Answer message

The Disconnect-Peer-Answer message structure is described in RFC 3588 [401].

6.4.12 Abort-Session-Request message

The Abort-Session-Request message structure is described in RFC 3588 [401].

6.4.13 Abort-Session -Answer message

The Abort-Session-Answer message structure is described in RFC 3588 [401].

6.5 Other procedural description of the 3GPP charging applications

6.5.1 Re-Authorization

6.5.1.1 Idle timeout

The server may specify an idle timeout associated with a granted quota using the Quota-Holding-Time AVP. If no traffic associated with the quota is observed for this time, the client shall understand that the traffic has stopped and the quota is returned to the server. The client shall start the quota holding timer when quota consumption ceases. This is always when traffic ceases, i.e. the timer is re-started at the end of each packet. It applies equally to the granted time quota and to the granted volume quota. The timer is stopped on sending a CCR and re-initialised on receiving a CCA with the previous used value or a new value of Quota-Holding-Time AVP if received.

Alternatively, if this AVP is not present, a locally configurable default value in the client shall be used. A Quota-Holding-Time AVP value of zero indicates that this mechanism shall not be used.

6.5.1.2 Change of charging conditions

There are a number of mid-session service events (re-authorization triggers), which could affect the rating of the current service usage, e.g. end user QoS changes or location updates. When allocating resources, the server may instruct the Credit-Control client to re-authorize the quota upon a number of different session related triggers that can affect the rating conditions. The server instruct the Network Element to monitor for such events by using the Trigger AVP containing one or more Trigger-Type AVPs in the CCA command. These events are in addition to the static triggers defined in the service specific document (middle tier TS).

Once the OCS has armed one or more triggers using the Trigger AVP at the Network Element, these triggers shall remain in effect until another Trigger AVP is received for the same Rating Group, where the Network Element shall arm all triggers present in the Trigger AVP and reset all other triggers. The presence of the Trigger AVP without any Trigger-Type AVPs in a CCA allows OCS to disable all the triggers that were armed in a previous Trigger AVP.

NOTE: This removes the need for the OCS to send trigger information in every CCA message when they have not changed.

When one of the armed triggers happen, a credit re-authorization shall be sent to the server including information related to the service event even if all the granted service units have not been used. The quota is also being reported.

For example, if the Trigger AVP is used, then the client shall only re-authorize the quota for the service usage associated with events which were included in the last received Trigger AVP.

If the server does not control the events for re-authorization using the Trigger AVP, the Network Element shall only monitor for default events defined in the relevant service specific document (middle tier TS).

6.5.1.3 Reporting quota usage

The Credit-Control client shall report the quota usage under a number of circumstances. When this happens, the reason for the quota being reported is notified to the server through the use of the Reporting-Reason AVP in the CCR. The reason for reporting credit usage can occur directly in the Multiple-Services-Credit-Control AVP, or in the Used-Service-Units AVP, depending on whether it applies for all quota types or a particular quota type respectively. It shall not be used at command level. It shall always and shall only be sent when usage is being reported.

When the reason is RATING_CONDITION_CHANGE, the Trigger AVP shall also be included to indicate the specific armed trigger events which caused the reporting and re-authorization request.

6.5.1.4 Quota consumption

The consumption of quota is captured using mechanisms described in clause 6.5.1.3.

Volume quota is considered used or consumed in the normal way, corresponding to actual traffic.

The consumption of time quota may be controlled by Quota-Consumption-Time as described in clause 6.5.4, or by extended mechanisms as described in clause 6.5.7.

6.5.2 Threshold based Re-Authorization triggers

The server may optionally include as part of the Multiple-Services-Credit-Control AVP, when it is providing a quota, an indication to the client of the remaining quota threshold that shall trigger a quota re-authorization.

The Time-Quota-Threshold AVP indicates the threshold in seconds when the granted quota is time, and the Volume-Quota-Threshold AVP indicates the threshold in octets when the granted quota is volume.

The Unit-Quota-Threshold AVP indicates the threshold in service specific units, that are defined in the service specific documents, when the granted quota is service specific.

If the threshold triggers were included along with the quota granted, the Credit-Control client, then, shall seek reauthorization from the server for the quota when the quota contents fall below the supplied threshold. The client shall allow service to continue whilst the re-authorization is progress, until the original quota had been consumed.

6.5.3 Termination action

The termination action is sent over the Ro reference point. Two different approaches are specified:

- The Final-Unit-Indication AVP with Final-Unit-Action TERMINATE does not include any other information. When the user has consumed the final granted units or zero quota has been granted by the OCS, the Network Element shall terminate the service. This is the default handling applicable whenever the client receives an unsupported Final-Unit-Action value. The Network Element shall send CCR message with CC-Request-Type AVP set to the value UPDATE_REQUEST and report the Used-Service-Unit AVP for the service that has terminated, as defined in RFC 4006 [402].
- Another termination action consists in re-directing packets corresponding to a terminated service (consumption of the final granted units or zero quota has been granted by the OCS) to an application server. This allows the client to redirect user originated requests to a top-up server so that network access can be re-instated. This functionality is achieved with the server returning a "REDIRECT" and redirect-to URL in the Final-Units-Action AVP of the Multiple-Services-Credit-Control AVP. Upon receiving this result code, the Network Element shall apply the redirection. The URL should be categorized so that the End-User's ability to reach it is guaranteed.

When zero quota has been granted by the OCS, the termination action shall be enforced at the reception of the CCA message.

6.5.4 Quota consumption time

The server may optionally indicate to the client that the quota consumption shall be stopped after a period equal to the Quota Consumption Time in which no packets are received or at session termination, whichever is sooner. This is indicated by including the Quota-Consumption-Time AVP in the CCA. The idle period equal to the Quota Consumption Time is included in the reported usage. The quota is consumed normally during gaps in traffic of duration less than or equal to the Quota-Consumption-Time. Quota consumption resumes on receipt of a further packet belonging to the service data flow.

If packets are allowed to flow during a CCR/CCA[Update]C exchange, and the Quota-Consumption-Time AVP value in the provided quota is the same as in the previously provided quota, then the Quota-Consumption-Time runs normally through this procedure. For example, if 5 seconds of a 10 second QCT timer have passed when a CCR[Update] is triggered, and the CCA[Update] returns 2 seconds later, then the QCT timer will expire 3 seconds after the receipt of the CCA and the remaining unaccounted 5 seconds of usage will be recorded against the new quota even though no packets were transmitted with the new quota.

In the case of a new quota with the Quota-Consumption-Time AVP, or when packets are blocked during the CCR[Update]/CCA procedure then the Quota-Consumption-Time stops running (if it was running) and quota consumption begins again when the next service data flow packet matching the Charging Rule is received.

If a Quota-Consumption-Time AVP value of zero is provided, or if no Quota-Consumption-Time AVP is present in the CCA, the quota is consumed continuously from the point at which it is granted.

6.5.5 Service termination

The OCF may determine that a service requires termination. The OCF may perform this termination synchronously if it has a CCR pending processing by returning CCA with Result-Code AVP with value DIAMETER-AUTHORIZATION-REJECTED. If the OCF does not have a pending request (asynchronous), the OCF may trigger an ASR to terminate the Diameter session related to the service. On reception of an ASR, the CTF shall close the associated Credit-Control session by sending a CCR [Terminate]. The behaviour of the CTF, in relation to the user session, on reception of an ASR is detailed in the middle-tier TS. As an alternative to the ASR, the OCF may trigger a RAR to which the CTF behaves as described in RFC 4006 [402] and the OCF shall return a CCA with Result-Code AVP with value DIAMETER-AUTHORIZATION-REJECTED for the resulting CCR.

6.5.6 Envelope reporting

The OCF may determine the need for additional detailed reports identifying start time and end times of specific activity in addition to the standard quota management provided in RFC 4006 [402]. The OCF controls this by sending a CCA with Envelope-Report AVP with the appropriate values. The CTF, on receiving the command, monitors for traffic for a period of time controlled by the Quota-Consumption-Time AVP and report each period as a single envelope for each Quota-Consumption-Time expiry where there was traffic. The OCF may request envelope reports for just time, time and volume, time and number of events, or time and volume and number of events.

NOTE: Envelope reporting is independent of quota management (i.e. there is no interaction).

6.5.7 Combinational quota

The Quota-Consumption-Time mechanism, described in clause 6.5.4, may be extended (and replaced) when granting time based quota to provide potentially more efficient use of the online charging interface, i.e. reduced traffic and the algorithms in the OCF are potentially simpler. The alternative handling mechanisms that are defined in this clause are:

- 1. Continuous Time Period (CTP)
- 2. Discrete Time Period (DTP)

Both DTP and CTP define time-envelopes in their own manner. The method of forming a time-envelope is controlled by the Time-Quota-Mechanism AVP, which selects the algorithm and the length of the base time interval.

The base time interval, specified by the Base-Time-Interval AVP, is a basic unit for consuming quota. Quota is deemed to be consumed at the start of each base time interval. The CTF shall allow traffic to pass for the duration of the base time interval.

For DTP, the base time interval defines the length of the discrete time period. A time envelope corresponds to exactly one DTP (and therefore to one base time interval). Quota consumption resumes only on the first traffic following the expiry of the DTP (or the closure of the envelope).

For CTP, the mechanism constructs a time-envelope out of consecutive base time intervals in which traffic has occurred up to and including the first base time interval which contains no traffic. Therefore quota consumption continues within the time envelope, if there was traffic in the previous base time interval. After an envelope has closed, then the quota consumption resumes only on the first traffic following the closure of the envelope. The envelope for CTP includes the last base time interval, i.e. the one which contained no traffic. The end of an envelope can only be determined "retrospectively".

If the CTF receives a Multiple-Services-Credit-Control AVP with both the Quota-Consumption-Time AVP and Time-Quota-Mechanism AVP, then the Time-Quota-Mechanism AVP takes precedence and the CTF shall behave accordingly.

If the server requires details of when the DTPs and CTPs occurred then it shall request the reporting of the corresponding time envelopes, by including the Envelope-Reporting AVP when granting quota in the CCA (INITIAL) to indicate whether the client shall report the start and end of each time envelope, in those cases in which quota is consumed in envelopes. The CTF generates envelopes according to the rules described above and carry each envelope in a separate instance of the Envelope AVP in the CCR.

6.5.8 Online control of offline charging information

The Offline-Charging AVP is used on the Ro interface by the OCS to control the CTF in relation to the mechanism by which the CTF generates offline charging information, e.g. for flow based charging controls the formation of service data containers. The information contained, within the Offline-Charging AVP, takes precedence over the default configuration at the CTF. If the Offline-Charging AVP is not sent in the CCA, the OCS does not control the offline charging mechanisms and therefore the default configuration at the CTF is employed.

Controls over time usage, defined in clause 6.5.6 and clause 6.5.7, are included.

6.5.9 Support of multiple service

The support of multiple services within a single Diameter session in 3GPP is limited to services that are grouped in one of the middle tier TSs specified through the *Service-Context-Id* AVP.

6.6 Bindings of the operation to protocol application

6.6.0 General

This clause aims to describe the mapping between the protocol independent messages and parameter with the Diameter messages and AVP utilized on the 3GPP offline and online charging.

6.6.1 Bindings of Charging Data Transfer to Accounting

Table 6.6.1.1 describes the bindings of the *Charging Data Transfer* operation parameter to the DBPA AVP for 3GPP offline charging.

Table 6.6.1.1: Bindings to Accounting

Charging Data Transfer element	Diameter Accounting AVP
Operation Number	Accounting-Record-Number
Operation Type	Accounting-Record-Type
Operation Identifier	Acct-Application-Id
Operation Interval	Acct-Interim-Interval
Destination Domain	Destination-Realm
Origination Timestamp	Event-Timestamp
Originator Host	Origin-Host
Originator Domain	Origin-Realm
Origination State	Origin-State-Id
Proxy Information	Proxy-Info
Operation Result	Result-Code
Route Information	Route-Record
Service Information	Service-Information
Session Identifier	Session-Id
Operation Token	Service-Context-Id
User Name	User-Name

6.6.2 Bindings of Debit / Reserve Units to Credit-Control

Table 6.6.2.1 describes the bindings of the *Debit / Reserve Units* operation parameter to the DCCA AVP for 3GPP 0nline charging.

Table 6.6.2.1: Bindings to Credit-Control

Debit / Reserve Units element	DCCA AVP
Destination Domain	Destination-Realm
Destination Host	Destination-Host
Failed parameter	Failed-AVP
Multiple Operation	Multiple-Services-Indicator
Multiple Unit Operation	Multiple-Services-Credit-Control
Operation Failover	CC-Session-Failover
Operation Failure Action	Credit-Control-Failure-Handling
Operation Identifier	Auth-Application-Id
Operation Number	CC-Request-Number
Operation Result	Result-Code
Operation Token	Service-Context-Id
Operation Type	CC-Request-Type
Origination State	Origin-State-Id
Origination Timestamp	Event-Timestamp
Originator Domain	Origin-Realm
Originator Host	Origin-Host
Proxy Information	Proxy-Info
Redirection Cache Time	Redirect-Max-Cache-Time
Redirection Host	Redirect-Host
Redirection Host Usage	Redirect-Host-Usage
Requested Action	Requested-Action
Route Information	Route-Record
Service Information	Service-Information
Session Identifier	Session-Id
Subscriber Equipment Number	User-Equipment-Info
Subscriber Identifier	Subscription-Id
Termination Cause	Termination-Cause
User Name	User-Name

7 Summary of used Attribute Value Pairs

7.1 Diameter AVPs

7.1.0 General

The use of the Attribute Value Pairs (AVPs) that are defined in the Diameter Protocol is specified in clause 6.2 for offline charging and in clause 6.4 for online charging. The information is summarized in the table 7.1.0.1 in alphabetical order. Detailed specification of some of these AVPs is available after the table and for the others can be found from RFC 3588 [401], RFC 4006 [402] and and RFC 4005 [407].

Those Diameter AVPs that are used are marked "M", " O_M "or "Oc" in the following table. This implies that their content can be used by the CDF for offline and by the OCF for online charging purposes. Those Diameter AVPs that are not used are marked "-" in table 7.1.0.1.

Table 7.1.0.1: Use Of IETF Diameter AVPs

	41/15		Use	ed in				A'	VP Flag ru	ıles	
AVP Name	AVP Code	ACR	ACA	CCR	CCA	Value Type	Must	May	Should not	Must not	May Encr.
Accounting-Input-Octets	363	Oc	-	-	-	Unsigned64	М	Р	-	V	Υ
Accounting-Output-Octets	364	Oc	-	-	-	Unsigned64	М	Р	-	V	Υ
Accounting-Realtime-Required	483	-	-	-	-	Enumerated	-	-	-	-	-
Accounting-Record-Number	485	М	М	-	-	Unsigned32	М	Р	-	V	Υ
Accounting-Record-Type	480	М	М	-	-	Enumerated	М	Р	-	V	Υ
Accounting-Sub-Session-Id	287	-	-	-	-	Unsigned64	-	-	-	-	-
Acct-Application-Id	259	Oc	Oc	-	-	Unsigned32	М	Р	-	V	N
Acct-Interim-Interval	85	Oc	Oc	-	-	Unsigned32	М	Р	-	V	Υ
Acct-Multi-Session-Id	50	-	-	-	-	Unsigned32	-	-	-	-	-
Acct-Session-Id	44	-	-	-	-	OctetString	-	-	-	-	-
Auth-Application-Id	258	-	-	М	М	Unsigned32	М	Р	-	V	N
AVP	*	-	-	-	-	Grouped	-	-	-	-	-
Called-Station-Id	30	O _C	-	Oc	-	UTF8String	М	Р	-	V	N
CC-Correlation-Id	411	-	-	O _C	-	OctetString	-	P,M	-	V	Υ
CC-Input-Octets	412	-	-	O _C	O _C	Unsigned64	М	P	-	V	Υ
CC-Money	413	-	-	-	-	Grouped	-	-	-	-	-
CC-Output-Octets	414	-	-	Oc	Oc	Unsigned64	М	Р	-	V	Υ
CC-Request-Number	415	-	-	М	М	Unsigned32	М	Р	-	V	Υ
CC-Request-Type	416	-	-	М	М	Enumerated	М	Р	-	V	Υ
CC-Service-Specific-Units	417	-	-	Oc	Oc	Unsigned64	М	Р	-	V	Υ
CC-Session-Failover	418	-	-	-	O _C	Enumerated	М	Р	-	V	Υ
CC-Sub-Session-Id	419	-	-	-	-	Unsigned64	-	-	-	-	-
CC-Time	420	-	-	O _C	O _C	Unsigned32	М	Р	-	V	Υ
CC-Total-Octets	421	-	-	O _C	O _C	Unsigned64	М	Р	-	V	Υ
CC-Unit-Type	454	-	-	-	M	Enumerated	М	Р	-	V	Υ
Check-Balance-Result	422	-	-	-	-	Enumerated	-	-	-	-	-
Cost-Information	423	-	-	-	O _C	Grouped	М	Р	-	V	Υ
Cost-Unit	424	-	-	-	O _C	UTF8String	М	Р	-	V	Υ
Credit-Control	426	-	-	-	-	Enumerated	-	-	-	-	-
Credit-Control-Failure-Handling	427	-	-	-	O _C	Enumerated	М	Р	-	V	Υ
Currency-Code	425	-	-	-	М	Unsigned32	М	Р	-	V	Υ
Destination-Host	293	O _C	-	O _C	-	DiamIdent	М	Р	-	V	N
Destination-Realm	283	М	-	M	-	DiamIdent	М	Р	-	V	N
Direct-Debiting-Failure-Handling	428	-	-	-	Oc	Enumerated	М	Р	-	V	Υ
Error-Message	281	-	-	-	-	UTF8String	-	-	-	-	-
Error-Reporting-Host	294	-	Oc	-	-	DiamIdent	-	Р	-	V,M	N
Event-Timestamp	55	Oc	Oc	Oc	-	Time	М	Р	-	V	N
Exponent	429	-	-	-	O _C	Integer32	М	Р	-	V	Υ
Failed-AVP	279	-	-	-	O _C	Grouped	М	Р	-	V	N
Filter-Id	11	-	-	-	Oc	UTF8String	М	Р	-	V	Υ
Final-Unit-Action	449	-	-	-	Oc	Enumerated	М	Р	-	V	Υ
Final-Unit-Indication	430	-	-	-	Oc	Grouped	М	Р	-	V	Υ
Granted-Service-Unit	431	-	-	-	Oc	Grouped	М	Р	-	V	Υ
G-S-U-Pool-Identifier	453	-	-	-	Oc	Unsigned32	М	Р	-	V	Υ
G-S-U-Pool-Reference	457	-	-	-	Oc	Grouped	М	Р	-	V	Υ
Location-Type	IANA	O _C	-	Oc	-	refer [403]					

AVP Name	VP Flag rι	ıles									
AVP Name		ACR	ACA	CCR	CCA		Must		Should	Must not	May Encr.
Location-Information	IANA	Oc	-	Oc	_	refer [403]			1101	1101	LIICI.
		-	-		Oc		М	Р	_	V	Υ
Multiple-Services-Indicator		-	-				М	P	-	V	Y
Operator-Name		Oc	-		-						
Origin-Host			М		М		М	Р	-	V	N
Origin-Realm	296	М	М	M	М	DiamIdent	М	Р	-	V	N
Origin-State-Id	278	Oc	Oc	Oc	-	Unsigned32	М	Р	-	V	N
Proxy-Info	284		Oc		Oc	Grouped	М	-	-	P,V	N
Proxy-Host	280	M	М	М	М	DiamIdent	М	-	-	P,V	N
Proxy-State			М	M	M	OctetString	М	-	-	P,V	N
Rating-Group		Oc	-	Oc	Oc	Unsigned32		Р	-	V	Υ
Redirect-Address-Type		-	-	M	M	Enumerated	M	Р	-	V	Υ
Redirect-Host	292	-	-	-	Oc	DiamURI	М	Р	-	V	Ν
Redirect-Host-Usage	261	-	-	-	- 0	Enumerated	М	Р	-	V	Z
Redirect-Max-Cache-Time	262	-	-	-	Oc	Unsigned32	М		-	V	Ζ
Redirect-Server		-	-	-	Oc		М		-	V	Υ
Redirect-Server-Address		-	-	-	M	UTF8String	М		-	V	Υ
Requested-Action		-	-	Oc	-	Enumerated			-	V	Υ
Requested-Service-Unit	437	-	-	Oc	-	Grouped	М	Р	-	V	Υ
Restriction-Filter-Rule		-	-	-	Oc				-	V	Υ
Result-Code	268	-	M	-	M		М	Р	-	V	Z
Route-Record	282	Oc	-	Oc	Oc		М	-	-	P,V	Ζ
Service-Context-Id		O_M	-	M	-		M		-	V	Υ
Service-Identifier		Oc	-	Oc	Oc	Unsigned32	М	Р	-	V	Υ
Service-Parameter-Info	440	-	-	-	-	Grouped	-	-	-	-	-
Service-Parameter-Type		-	-	-	-		-	-	-	-	-
Service-Parameter-Value		-	-	-	-		-		-	-	-
Session-Id	263	M	M	M	M	UTF8String	М	Р	-	V	Υ
Subscription-Id	443	Oc	-	O_M	-	Grouped	M	Р	-	V	Υ
Subscription-Id-Data	444	M	-	M	-	UTF8String	М	Р	-	V	Υ
Subscription-Id-Type	450	M	-	M	-	Enumerated	M	Р	-	V	Υ
Tariff-Change-Usage	452	-	-	Oc	-	Enumerated	M	Р	-	V	Υ
Tariff-Time-Change	451	-		-	O _C	Time	M	Р	-	V	Υ
Termination-Cause	295		-	Oc	-	Enumerated	M	Р	-	V	Υ
Unit-Value	445	-	-	-	M	Grouped	M	Р	-	V	Υ
Used-Service-Unit	446	-	-	Oc	-	Grouped	M	Р	-	V	Υ
User-Equipment-Info	458	Oc	-	Oc	-	Grouped	-	P,M	-	V	Υ
User-Equipment-Info-Type	459	O_M	-	M	-	Enumerated	-	P,M	-	V	Υ
User-Equipment-Info-Value	460	O_M	-	M	-	OctetString	-	P,M	-	V	Υ
User-Name	1	Oc	Oc	Oc	-	UTF8String	М	Р	-	V	Υ
Value-Digits	447	-	-	-	M	Integer64	М	Р	-	V	Υ
Validity-Time	448	-	-	-	Oc	Unsigned32	М	Р	-	V	Υ
Vendor-Id	266	-	-	-	-	Unsigned32	-	-	-	-	-
Vendor-Specific-Application-Id	260	-	-	-	-	Grouped	-	-	-	-	-

NOTE: Result-Code AVP is defined in Diameter Base Protocol in RFC 3588 [401]. However, new values are used in offline and online charging applications. These additional values are defined below.

7.1.1 Accounting-Input-Octets AVP

The *Accounting-Input-Octets* AVP (AVP code 363) contains the number of octets transmitted during the data container recording interval, reflecting the volume counts for uplink traffic for a data flow.

7.1.2 Void

7.1.3 Accounting-Output-Octets AVP

The *Accounting-Output-Octets* AVP (AVP code 364) contains the number of octets transmitted during the data container recording interval, reflecting the volume count for downlink traffic for a data flow.

7.1.4 Void

7.1.5 Acct-Application-Id AVP

The *Acct-Application-Id* AVP (AVP code 259) shall contain the value of 3 as defined in RFC 3588 [401] according TS 29.230 [206].

7.1.6 Auth-Application-Id AVP

The *Auth-Application-Id* AVP (AVP code 258) shall contain the value of 4 as defined in RFC 4006 [402] according TS 29.230 [206].

7.1.7 Called-Station-Id AVP

The Called-Station-Id AVP (AVP code 30) shall contain the Access Point Name (APN) the user is connected to.

7.1.8 Event-Timestamp AVP

The Event-Timestamp AVP (AVP code 55) shall contain the time when the chargeable event is received in the CTF.

7.1.9 Multiple-Services-Credit-Control AVP

The *Multiple-Services-Credit-Control* AVP (AVP code 456) is of type grouped as specified in RFC 4006 [402]. It contains additional 3GPP specific charging parameters.

It has the following ABNF grammar:

```
<Multiple-Services-Credit-Control> ::=
                                          < AVP Header: 456 >
                                          [ Granted-Service-Unit ]
                                          [ Requested-Service-Unit ]
                                        * [ Used-Service-Unit ]
                                          [ Tariff Change Usage ]
                                        * [ Service-Identifier ]
                                          [ Rating-Group ]
                                        * [ G-S-U-Pool-Reference ]
                                          [ Validity-Time ]
                                          [ Result-Code ]
                                          [Final-Unit-Indication]
                                          [ Time-Quota-Threshold ]
                                          [ Volume-Quota-Threshold ]
                                          [ Unit-Quota-Threshold ]
                                          [ Quota-Holding-Time ]
                                          [ Quota-Consumption-Time ]
                                        * [ Reporting-Reason ]
                                          [Trigger]
                                          [ PS-Furnish-Charging-Information ]
                                          [ Refund-Information ]
                                        * [ AF-Correlation-Information]
                                        * [Envelope]
                                          [Envelope-Reporting]
                                          [ Time-Quota-Mechanism ]
                                        * [ Service-Specific-Info ]
                                          [ QoS-Information ]
```

* [AVP]

7.1.10 Rating-Group AVP

The *Rating-Group* AVP (AVP code 432), is defined in RFC 4006 [402]. It contains the charging key (defined in TS 23.203 [218]). Each quota allocated to a Diameter CC session has a unique Rating Group value as specified in RFC 4006 [402].

7.1.11 Result-Code AVP

This subclause defines new *Result-Code* AVP (AVP code 268) values that shall be supported by all Diameter implementations that conform to the present document. The Result-Code AVP operates as described in RFC 3588 [401] and RFC 4006 [402]. The following result code descriptions are examples of the possible uses for the code:

Transient Failures (4xxx):

4010 DIAMETER END USER SERVICE DENIED

The OCF denies the service request due to service restrictions (e.g. terminate rating group) or limitations related to the end-user, for example the end-user's account could not cover the requested service.

4011 DIAMETER CREDIT CONTROL NOT APPLICABLE

The OCF determines that the service can be granted to the end user but no further Credit-Control needed for the service (e.g. service is free of charge or is treated for offline charging).

4012 DIAMETER CREDIT LIMIT REACHED

The OCF denies the service request since the end- user's account could not cover the requested service. If the CCR contained used-service-units they are deducted, if possible.

Permanent Failures (5xxx):

5003 DIAMETER_AUTHORIZATION_REJECTED

The OCF denies the service request in order to terminate the service for which credit is requested. For example this error code is used to inform IP CAN bearer has to be terminated in the CCR message or to inform blacklist the rating group in the Multiple-Service-Credit-Control AVP.

5030 DIAMETER USER UNKNOWN

The specified end user could not be found in the OCF.

5031 DIAMETER_RATING_FAILED

This error code is used to inform the CTF that the OCF cannot rate the service request due to insufficient rating input, incorrect AVP combination or due to an AVP or an AVP value that is not recognized or supported in the rating. For Flow Based Charging this error code is used if the Rating group is not recognized. The Failed-AVP AVP MUST be included and contain a copy of the entire AVP(s) that could not be processed successfully or an example of the missing AVP complete with the Vendor-Id if applicable. The value field of the missing AVP should be of correct minimum length and contain zeroes.

7.1.12 Service-Context-Id AVP

The *Service-Context-Id* AVP is defined in RFC 4006 [402]. It is of type UTF8String and contains a unique identifier of the Diameter Credit-Control service specific document that applies to the request.

This is an identifier allocated by the service provider/operator, by the service element manufacturer or by a standardization body and MUST uniquely identify a given Diameter Credit-Control service specific document. For offline charging, this identifies the service specific document ('middle tier' TS) on which associated CDRs should based. The format of the Service-Context-Id is:

"extensions".MNC.MCC."Release"."service-context" "@" "domain"

The 3GPP specific values for "service-context" "@" "domain" are:

```
32251@3gpp.org for PS charging
32260@3gpp.org for IMS charging
32270@3gpp.org for MMS service charging
32271@3gpp.org for LCS service charging
32272@3gpp.org for PoC service charging
32273@3gpp.org for MBMS service charging
32274@3gpp.org for SMS service charging
32275@3gpp.org for MMTel service charging
32276@3gpp.org for VCS charging
32280@3gpp.org for AoC Service Information
32296@3gpp.org for ABMF Rc information
```

The "Release" indicates the 3GPP Release the service specific document is based upon e.g. 12 for Release 12.

As a minimum, "Release". "service-context" "@" "domain" shall be used. If the minimum is used all operator provisionable parameters (Oc and Om) are optional.

The MNC.MCC identifies the operator implementing the service specific document, which is used to determine the specific requirements for the operator configurable parameters.

The "extensions" is operator specific information to any extensions in a service specific document.

7.1.13 Service-Identifier AVP

The Service-Identifier AVP (AVP code 439), is defined in RFC 4006 [402]. For further details, please refer the middle-tier specification.

7.1.14 Used-Service-Unit AVP

The *Used-Service-Unit* AVP (AVP code 446) is of type grouped as specified in RFC 4006 [402]. It contains additional 3GPP specific charging parameters.

It has the following ABNF grammar:

7.1.15 User-Name AVP

The User-Name AVP (AVP code 1) contains the user name in the format of a NAI according to RFC 3588 [401].

7.1.16 Vendor-ld AVP

The *Vendor-Id* AVP (AVP code 266), as part of the grouped *Vendor-Specific-Application-Id* AVP, shall contain the value of 10415, which is the IANA registered value for '3GPP' in TS 29.230 [206].

7.1.17 User-Equipment-Info AVP

The *User-Equipment-Info* AVP (AVP code 458) is of type grouped and contains the identity and capability of the terminal the subscriber is using for the connection to network according to IETF RFC 4006 [402] with the following ABNF grammar:

```
User-Equipment-Info ::= < AVP Header: 458 > 
{ User-Equipment-Info-Type } 
{ User-Equipment-Info-Value }
```

When the User-Equipment-Info-Type AVP (AVP code 459) is set to IMEISV (0), the value within the User-Equipment-Info-Value AVP (AVP code 460) is of type OctetString and shall be a UTF-8 encoded decimal.

The composition of the IMEISV follows the IMEI definition in TS 23.003 [224].

7.2 3GPP specific AVPs

7.2.0 General

For the purpose of offline charging additional AVPs are used in ACR / ACA and for online charging additional AVPs are used in CCR / CCA. All 3GPP specific AVPs mentioned are relevant for both offline and online charging unless specifically excluded. The information is summarized in the following table 7.2.0.1 along with the AVP flag rules.

The 3GPP Charging Application uses the value 10415 (3GPP) as Vendor-Id.

Detailed descriptions of AVPs that are used specifically for 3GPP charging are provided in the subclauses below the table. However, for AVPs that are just borrowed from other applications only the reference (e.g. TS 29.229 [204]), is provided in the following table and the detailed description is not repeated.

Where 3GPP RADIUS VSAs are re-used, they shall be translated to Diameter AVPs as described in RFC 4005 [407] with the exception that the 'M' flag shall be set and the 'P' flag may be set.

Table 7.2.0.1: 3GPP specific AVPs

	AVP Used in					Valor	AVP Flag r			ules	
AVP Name	Code	ACR	ACA	CCR	CCA	Value Type	Must	May	Should not	Must	May Encr.
3GPP-Charging-Characteristics	13	Χ	-	Х	-	refer [207]					
3GPP-Charging-Id	2	X	-	X	-	refer [207]					
3GPP-GGSN-MCC-MNC	9	Χ	-	X	-	refer [207]					
3GPP-IMSI 3GPP-IMSI-MCC-MNC	1 8	- X	-	X	-	refer [207]					
3GPP-IMSI-MCC-MINC 3GPP-MS-TimeZone	23	X	-	X	-	refer [207] refer [207]					
3GPP-NSAPI	10	X	-	X	_	refer [207]					
3GPP-PDP-Type	3	X	-	X	-	refer [207]					
3GPP-RAT-Type	21	X	_	X	_	refer [207]					
3GPP-Selection-Mode	12	X	-	X	-	refer [207]					
3GPP-Session-Stop-Indicator	11	-	-	X	-	refer [207]					
3GPP-SGSN-MCC-MNC	18	Х	-	Х	-	refer [207]					
3GPP-User-Location-Info	22	Χ	-	Х	-	refer [207]					
Access-Network-Charging-Identifier-Value	503	Χ	-	Х	-	refer [214]					
Access-Network-Information	1263	Χ	-	X	-	OctetString	V,M	Р			N
Access-Transfer-Information	2709	Χ	-	-	-	Grouped	V,M	Р			N
Access-Transfer-Type	2710	Χ	-	-	-	Enumerated	V,M	Р			N
Account-Expiration	2309	-	-	-	Х	Time	V,M	Р			N
Accumulated-Cost	2052	-	-	-	Х	Grouped	V,M	Р			N
Adaptations	1217	- V	-	X	-	Enumerated	V,M	Р			N
ADC-Rule-Base-Name Additional-Content-Information	1095 1207	X	-	X	-	refer [215] Grouped	V,M	Р			N
Additional-Type-Information	1207		_	X	-	UTF8String	V,M	P			N
Address-Data	897		-	X	-	UTF8String	V,M	Р			N
Address-Domain	898	-	_	X	_	Grouped	V,M	P			N
Addressee-Type	1208	_	_	X	-	Enumerated	V,M	P			N
Address-Type	899	-	-	X	-	Enumerated	V.M	P			N
AF-Charging-Identifier	505	Х	-	Х	-	refer [214]					
AF-Correlation-Information	1276	Χ	-	Х	-	Grouped	V,M	Р			N
Allocation-Retention-Priority	1034	Χ	-	Х	-	refer [215]					
Alternate-Charged-Party-Address	1280	Χ	-	-	-	UTF8string	V.M	Р			N
AoC-Cost-Information	2053	-	-	X	X	Grouped	V,M	Р			N
AoC-Format	2310	-	-	X	-	Enumerated	V,M	Р			N
AoC-Information	2054	-	-	X	Χ	Grouped	V.M	Р			N
AoC-Request-Type	2055	-	-	X	-	Enumerated	V.M	P P			N
AoC Service Obligatory Type	2311 2312	-	-	X	-	Grouped Enumerated	V,M V,M	P			N N
AoC-Service-Obligatory-Type AoC-Service-Type	2312	-	-	X	-	Enumerated	V,M	P			N
AoC-Service-Type AoC-Subscription-Information	2313		_	X	-	Grouped	V,M	Р			N
Application-Port-Identifer	3010	X	-	-	-	refer[231]	V , IVI	'			IN
Application-provided-called-party-address	837	X	_	Х	_	UTF8String	V,M	Р			N
Application-Server	836	X	-	X	-	UTF8String	V.M	P			N
Application-Server-ID	2101	X	-	X	-	refer[223]	.,	-			
Application-Service-Provider-Identity	532	Х	-	-	-	refer[214]					
Application-Server-Information	850	Χ	-	Х	-	Grouped	V,M	Р			N
Application-Service-Type	2102	Χ	-	Χ	-	refer[223]					
Application-Session-ID	2103	Χ	-	Х	-	refer[223]					
Applic-ID	1218	-	-	X	-	UTF8String	V,M	Р			N
Associated-Party-Address	2035	Χ	-	X	-	UTF8String	V,M	Р			N
Associated-URI	856	X	-	Х	-	UTF8String	V,M	Р			N
Authorised-QoS	849	-	-	-	-	UTF8String	V,M	Р			N
Aux-Applic-Info Base-Time-Interval	1219 1265	-	-	Х	- V	UTF8String Unsigned32	V,M V,M	P P			N N
Basic-Service-Code	3411	-	-	- X	X -	Grouped	V,M	Р			N
Bearer-Capability	3411	-	-	X	-	OctetString	V,M	P			N
Bearer-Service	854	X	_	X		OctetString	V,M	P			N
BSSID	2716	X	_	X	-	UTF8String	V,M	P			N
Called-Asserted-Identity	1250	X	-	X	-	UTF8String	V,M	P			N
Called-Party-Address	832	X	-	X	-	UTF8String	V,M	P			N
Calling-Party-Address	831	X	-	X	-	UTF8String	V,M	P			N
Carrier-Select-Routing-Information	2023	Χ	-	Х	-	UTF8String	V,M	Р			N
Cause-Code	861	Х	-	Х	-	Integer32	V,M	Р			N
CG-Address	846	Х	-	Х	-	Address	V,M	Р			Υ
Change-Condition	2037	Χ	-	-	-	Integer32	V,M	Р			N
Change-Time	2038	Χ	-	-	-	Time	V,M	Р			N
Charge-Reason-Code	2118	-	-	Х	Х	Enumerated	V,M	Р			N
Charged-Party	857	Χ	-	-	-	UTF8String	V,M	Р			N
Charging-Characteristics-Selection-Mode	2066	Χ	-	X	-	Enumerated	V,M	Р			N

	AVP		Use	d in		Value		AVE	P Flag i	ules	
AVP Name	Code	ACR	ACA	CCR	CCA	Value Type	Must	May	Should not	Must not	May Encr.
Charging-Rule-Base-Name	1004	Χ	-	X	-	refer [215]		,			
Class-Identifier Client-Address	1214 2018	- X	-	X	-	Enumerated Address	V,M V.M	P			N N
CN-IP-Multicast-Distribution	921	X	-		-	refer [207]	V,IVI	Р			IN
CN-Operator-Selection-Entity	3421	X	_	_	_	Enumerated	V,M	Р			N
Content-Class	1220	-	-	Х	-	Enumerated	V,M	P			N
Content-Disposition	828	Х	-	Х	-	UTF8String	V,M	Р			N
Content-ID	2116	X	-	Х	-	refer[223]					
Content-Provider-ID	2117	Х	-	X	-	refer[223]					
Content-Length	827	Χ	-	X	-	Unsigned32	V,M	Р			N
Content-Size CSG-Access-Mode	1206 2317	- X	-	X	-	Unsigned32 Enumerated	V,M V,M	P P			N N
CSG-Access-Mode CSG-Id	1437	X	-	X	-	refer[219]	V,IVI	Г			IN
CSG-Membership-Indication	2318	X	-	X	-	Enumerated	V,M	Р			N
Content-Type	826	X	-	X	-	UTF8String	V,M	P			N
Current-Tariff	2056	-	-	Х	Х	Grouped	V,M	Р			N
CUG-Information	2304	X	-	Χ	-	OctetString	V,M	Р			N
Data-Coding-Scheme	2001	X	-	X	-	Integer32	V,M	Р			N
DCD-Information	2115	Х	-	X	-	refer[223]					
Deferred-Location-Event-Type	1230	-	-	X	-	UTF8String	V,M	Р			N
Delivery-Report-Requested	1216	X	-	X	-	Enumerated	V,M	Р			N
Delivery-Status Destination-Interface	2104 2002	X	-	X	-	refer[223] Grouped	V,M	Р			N
Diagnostics	2002	X	-	X	-	Integer32	V,M	Р			N
Domain-Name	1200	X	_	X	_	UTF8String	V,M	P			N
DRM-Content	1221	-	-	X	-	Enumerated	V,M	P			N
Dynamic-Address-Flag	2051	Х	-	Х	-	Enumerated	V,M	Р			N
Dynamic-Address-Flag-Extension	2068	Χ	-	Χ	-	Enumerated	V,M	Р			N
Early-Media-Description	1272	Χ	-	-	-	Grouped	V,M	Р			N
ePDG-Address	3425	X	-	-	-	Address	V,M	Р			N
Envelope	1266	-	-	X	-	Grouped	V,M	Р			N
Envelope-End-Time	1267	-	-	Х	-	Time	V,M	P P			N
Envelope-Reporting Envelope-Start-Time	1268 1269	-	-	- X	X -	Enumerated Time	V,M V,M	P			N N
Event	825	X	-	X	-	UTF8String	V,M	Р			N
Event-Charging-TimeStamp	1258	-	-	X	-	Time	V,M	P			N
Event-Type	823	Х	-	Х	-	Grouped	V,M	Р			N
Expires	888	Χ	-	Χ	-	Unsigned32	V,M	Р			N
File-Repair-Supported	1224	Х	-	Х	-	Enumerated	V,M	Р			Υ
Fixed-User-Location-Info	2825	Х	-	X	-	refer [215]					
Flows	510	-	-	X	-	refer [214]	1/14	_			<u> </u>
From-Address	2708 3415	Х	-	X	-	UTF8String	V,M	Р			N
Forwarding-Pending GGSN-Address	847	- X	-	X	-	Enumerated Address	V,M V.M	P P			N N
Guaranteed-Bitrate-UL	1026	X	-	X	-	refer[215]	V , IVI	Г			IN
IM-Information	2110		-	X	-	refer[223]					
IMS-Application-Reference-Identifier	2601	X	-	-	-	UTF8String	V,M	Р			N
IMS-Charging-Identifier	841	Х	-	Х	-	UTF8String	V,M	Р			N
IMS-Communication-Service-Identifier	1281	X	=	Х	-	UTF8String	V,M	Р			N
IMS-Emergency-Indicator	2322	X	-	-	-	Enumerated	V,M	Р			N
IMS-Information	876		-	X	-	Grouped	V,M	Р			N
IMS-Visited-Network-Identifier	2713		-	X	-	UTF8String	V,M	Р			N
IMSI-Unauthenticated-Flag	2308	X	-	Х	-	Enumerated UTF8String	V,M	P P			N N
Incoming-Trunk-Group-Id Incremental-Cost	852 2062	-	-	- X	- X	Grouped	V,M V,M	P			N
Initial-IMS-Charging-Identifier	2321	X	-	X	-	UTF8String	V,M	P			N
Instance-Id	3402	X	-	X	-	UTF8String	V,M	P			N
Interface-Id	2003	-	-	X	-	UTF8String	V,M	P			N
Interface-Port	2004	-	-	Х	-	UTF8String	V,M	Р			N
Interface-Text	2005	-	-	Χ	-	UTF8String	V,M	Р			N
Interface-Type	2006		-	Х	-	Enumerated	V,M	Р			N
Inter-Operator-Identifier	838		-	X	-	Grouped	V,M	Р			N
IP-Realm-Default-Indication	2603	Х	-	-	-	Enumerated	V,M	Р			N
ISUP-Cause	3416		-	X	-	Grouped	V,M	P P			N
ISUP-Cause-Diagnostics ISUP-Cause-Location	3422 3423	-	-	X	-	OctetString Unsigned32	V,M V,M	P			N N
ISUP-Cause-Location ISUP-Cause-Value	3423		-	X	-	Unsigned32 Unsigned32	V,M	P			N
TOOL Jauge Value	3414	-	-	X	-	OctetString	V,M	Р			N
ISUP-Location-Number	.34 14										
ISUP-Location-Number LCS-APN	1231	-	-	X	-	UTF8String	V,M	P			N

	AVD		Used in			Value		AVF	P Flag i	ules	
AVP Name	AVP Code	ACR	ACA	CCR	CCA	Value Type	Must	May	Should not	Must not	May Encr.
LCS-Client-External-ID	1234	-	-	Х	-	UTF8String	V,M	Р	1101	1101	N
LCS-Client-Id	1232	ı	-	X	-	Grouped	V,M	Ρ			N
LCS-Client-Name	1235	ı	-	Χ	-	Grouped	V,M	Р			N
LCS-Client-Type	1241	-	-	Х	-	Enumerated	V,M	Р			N
LCS-Data-Coding-Scheme	1236	-	-	X	-	UTF8String	V,M	Р			N
LCS-Format-Indicator LCS-Information	1237 878	-	-	X	-	Enumerated Grouped	V,M V,M	P P			N N
LCS-Name-String	1238	-	-	X	-	UTF8String	V,M	P			N
LCS-Requestor-ID	1239	-		X	-	Grouped	V,M	P			N
LCS-Requestor-ID-String	1240	-	_	X	_	UTF8String	V,M	P			N
Local-GW-Inserted-Indication	2604	Х	-	-	-	Enumerated	V,M	P			N
Local-Sequence-Number	2063	Х	-	-	-	Unsigned32	V,M	Р			N
Location-Estimate	1242	ı	-	Χ	-	OctetString	V,M	Р			N
Location-Estimate-Type	1243	-	-	X	-	Enumerated	V,M	Р			N
Location-Type	1244	-	-	Х	-	Grouped	V,M	Р			N
Low-Balance-Indication	2020	-	-	-	Х	Enumerated	V,M	Р			N
Low-Priority-Indicator	2602	X	-	-	-	Enumerated	V,M	Р			N
Mandatory-Capability Max-Requested-Bandwidth-DL	604 515	X	-	- V	-	refer [204]					
Max-Requested-Bandwidth-UL	516	X	-	X	-	refer [214] refer [214]					
MBMS-2G-3G-Indicator	907	X	_	X	-	refer [207]					
MBMS-Charged-Party	2323	X	-	-	_	Enumerated	V,M	Р			N
MBMS-GW-Address	2307	X	-	-	-	Address	V,M	P			N
MBMS-Information	880	X	-	Х	-	Grouped	V,M	P			N
MBMS-Service-Area	903	X	-	Х	-	refer [207]					
MBMS-Service-Type	906	Χ	-	X	-	refer [207]					
MBMS-Session-Identity	908	Χ	-	Χ	-	refer [207]					
MBMS-User-Service-Type	1225	Х	-	Х	-	Enumerated	V,M	Р			Υ
Media-Initiator-Flag	882	X	-	X	-	Enumerated	V,M	Р			N
Media-Initiator-Party	1288	X	-	X	-	UTF8String	V,M	P P			N
Message-Body Message-Class	889 1213	X	-	X	-	Grouped Grouped	V,M V,M	P			N N
Message-ID	1213	X		X	-	UTF8String	V,M	Р			N
Message-Size	1212	X	_	X	_	Unsigned32	V,M	P			N
Message-Type	1211	X	-	X	-	Enumerated	V,M	P			N
MMBox-Storage-Requested	1248	-	-	Х	-	Enumerated	V,M	Р			N
MM-Content-Type	1203	ı	-	Х	-	Grouped	V,M	Р			N
MME-Name	2402	Χ	-	-	-	refer [229]					
MME-Number-for-MT-SMS	1645	Х	-	-	-	refer [230]					
MME-Realm	2408	Χ	-	-	-	refer [229]					
MMS-Information	877	-	-	X	-	Grouped	V,M	Р			N
MMTel-Information MMTel-SService-Type	2030 2031	X	-	X	-	Grouped	V,M V,M	P P			N N
MSC-Address	3417	X -	_	X		Unsigned32 OctetString	V.M	P			N
MSISDN	701	Χ	-	X	-	refer [221]	V ,1V1	-			- 11
MTC-IWF-Address	3406	X	-	-	-	Address	V,M	Р			N
Neighbour-Node-Address	2705	Х	-	-	-	Address	V,M	Р			N
Network-Call-Reference-Number	3418	-	-	Х	-	OctetString	V,M	Р			N
Next-Tariff	2057			Χ	Х	Grouped	V/M	Р			N
NNI-Information	2703	Х	-	-	-	Grouped	V,M	Р			N
NNI-Type	2704	X	-	-	-	Enumerated	V,M	Р			N
Node-Functionality	862	X		X	-	Enumerated	V,M	P P			N
Node-Id Number-Of-Diversions	2064 2034	X	-	X	-	UTF8String Unsigned32	V,M V,M	P			N N
Number-Of-Messages-Sent	2034	X	-	X	-	Unsigned32	V,M	P			N
Number-Of-Messages-Successfully-							V ,1V1	-			- 11
Exploded	2111	X	-	Х	-	refer[223]					
Number-Of-Messages-Successfully-Sent	2112	Х	-	Х	-	refer[223]					
Number-Of-Participants	885	X	-	Х	-	Unsigned32	V,M	Р			N
Number-Of-Received-Talk-Bursts	1282	Χ	-	-	-	Unsigned32	V,M	Р			N
Number-Of-Talk-Bursts	1283	X	-	-	-	Unsigned32	V,M	Р			N
Number-Portability-Routing-Information	2024	Χ	-	Χ	-	UTF8String	V,M	Р			N
Offline-Charging	1278		-	-	Х	Grouped	V,M	Р			N
Online-Charging-Flag	2303	X	-	-	-	Enumerated	V,M	Р			N
Optional-Capability	605 839	X	-	- X	-	refer [204]	\/ N/	Р			N
Originating-IOI Originator-SCCP-Address	2008	X	-	X	-	UTF8String Address	V,M V,M	P			N
Originator-SCCP-Address Originator	864	X	-	X	-	Enumerated	V,IVI V,M	P			N
	1 004			X				Р			N
Originator Originator-Address	886	Х	-	X	-	Grouped	V,M				

AVP Name	A)//D	Used in					AVP Flag rules				
	AVP Code	ACR	ACA	CCR	CCA	Value Type	Must	May	Should	Must	May Encr.
Originator-Interface	2009	Х	-	Х	-	Grouped	V,M	Р			N
Outgoing-Session-Id	2320	Χ	-	X	-	UTF8String	V,M	Р			N
Outgoing-Trunk-Group-Id	853	Х	-	-	-	UTF8String	V,M	Р			N
Participant-Access-Priority	1259	X	-	X	-	Enumerated	V,M	Р			N
Participant-Action-Type	2049	X	-	X	-	Enumerated	V,M	P P			N
Participant-Group Participants-Involved	1260 887	X	-	X	-	Grouped UTF8String	V,M V,M	P			N N
PDN-Connection-Charging-ID	2050	X	-	X	-	Unsigned32	V,M	Р			N
PDP-Address	1227	X	_	X	_	Address	V,M	P			Y
PDP-Context-Type	1247	X	-	X	-	Enumerated	V,M	P			N
PDP-Address-Prefix-Length	2606	Х	-	Х	-	Unsigned32	V,M	Р			Υ
PoC-Change-Condition	1261	Χ	-	-	-	Enumerated	V,M	Р			N
PoC-Change-Time	1262	Χ	-	-	-	Time	V,M	Р			N
PoC-Controlling-Address	858	Х	-	X	-	UTF8String	V,M	Р			N
PoC-Event-Type	2025	X	-	X	-	Enumerated	V,M	Р			N
PoC-Group-Name	859	X	-	X	-	UTF8String	V,M	Р			N
PoC-Information PoC-Server-Role	879 883	X	-	X	-	Grouped Enumerated	V,M V,M	P P			N N
PoC-Session-Id	1229	X	-	X	-	UTF8String	V,M	P			N
PoC-Session-Initiation-type	1277	X	_	X	-	Enumerated	V,M	P			N
PoC-Session-Type	884	X	-	X	-	Enumerated	V,M	P			N
PoC-User-Role	1252	X	-	X	-	Grouped	V,M	P			N
PoC-User-Role-IDs	1253	X	-	X	-	UTF8String	V,M	P			N
PoC-User-Role-info-Units	1254	Х	-	Х	-	Enumerated	V,M	Р			N
Positioning-Data	1245	-	-	Χ	-	UTF8String	V,M	Р			N
Preferred-AoC-Currency	2315	-	-	X	-	Unsigned32	V,M	Р			N
Presence-Reporting-Area-Identifier	2821	Χ	-	X	X	refer [215]					
Presence-Reporting-Area-Information	2822	Х	-	Х	X	refer [215]					
Presence-Reporting-Area-Status	2823	X	-	X	-	refer [215]		_			
Priority	1209	-	-	Х	-	Enumerated	V,M	Р			N
Priority-Indication	3006	X	-	-	-	refer [231]					
Priority-Level	1046	X	-	Х	-	refer [215] Enumerated	\ / N /	Р			N.
PS-Append-Free-Format-Data PS-Free-Format-Data	867 866	X	-	-	X	OctetString	V,M V,M	P			N N
PS-Furnish-Charging-Information	865	X	_	-	X	Grouped	V,M	Р			N
PS-Information	874	X	_	Х	X	Grouped	V,M	P			N
QoS-Information	1016	X	-	X	-	refer [215]	.,				
QoS-Class-Identifier	1028	Х	-	Х	-	refer [215]					
Quota-Consumption-Time	881	-	-	-	Х	Unsigned32	V,M	Р			N
Quota-Holding-Time	871	-	-	-	Х	Unsigned32	V,M	Р			N
RAI	909	X	-	X	-	refer [207]					
Rate-Element	2058	-	-	X	Х	Grouped	V,M	Р			N
RAT-Type	1032	X	-	X	-	refer [215]	1/14	_			
Read-Reply-Report-Requested Real-Time-Tariff-Information	1222 2305	- V	-	Х	-	Enumerated Grouped	V,M V,M	P			N
Reason-Header	3401	X	-	-	-	UTF8String	V,M	P			N N
Received-Talk-Burst-Time	1284	X	_	-	-	Unsigned32	V,M	Р			N
Received Talk Burst-Volume	1285	X	_	_	_	Unsigned32	V,M	P			N
Recipient-Address	1201	X	-	Х	-	Grouped	V,M	P			N
Recipient-Info	2026	Х	-	Х	-	Grouped	V,M	Р			N
Recipient-Received-Address	2028	Х	-	X	-	Grouped	V,M	Р			N
Recipient-SCCP-Address	2010	Χ	-	X	-	Address	V,M	Р			N
Reference-Number	3007	Χ	-	-	-	refer [231]					
Refund-Information	2022	-	-	Х	Х	OctetString	V,M	Р			N
Relationship-Mode	2706	X	-	=.	-	Enumerated	V,M	Р			N
Related-IMS-Charging-Identifier	2711	X	-	-	-	UTF8String	V,M	P			N
Related-IMS-Charging-Identifier-Node Remaining-Balance	2712 2021	X	-	-	- X	Address Grouped	V,M V,M	P			N N
Reply-Applic-ID	1223	-	-	X		UTF8String	V,M	P			N
Reply-Path-Requested	2011	X	-	X	-	Enumerated	V,M	Р			N
Reporting-Reason	872		-	X	-	Enumerated	V,M	P			N
Requested-Party-Address	1251	Х	-	X	-	UTF8String	V,M	P			N
Required-MBMS-Bearer-Capabilities	901	X	-	X	-	refer [207]	,				
Role-Of-Node	829	X	-	X	-	Enumerated	V,M	Р			N
Route-Header-Received	3403	Χ	-	-	-	UTF8String	V,M	Р			N
Route-Header-Transmitted	3404	Χ	-	-	-	UTF8String	V,M	Р			N
Scale-Factor	2059	-	-	X	Х	Grouped	V,M	Р			N
SDP-Answer-Timestamp	1275	X	-	-	-	Time	V,M	Р			N
SDP-Media-Component	843	X	-	X	-	Grouped	V,M	Р	ļ		N
SDP-Media-Description	845	Χ	-	X	-	UTF8String	V,M	Р	<u> </u>		N

AVP Name SDP-Media-Name SDP-Offer-Timestamp SDP-Session-Description SDP-TimeStamps	AVP Code	ACR	ACA	000		Value	Must	May	Flag		
SDP-Offer-Timestamp SDP-Session-Description SDP-TimeStamps	844		ACA	CCR	CCA	Type	must	iviay	Should not	Must not	May Encr.
SDP-Session-Description SDP-TimeStamps	. 074	Х	-	Х	-	UTF8String	V,M	Р			N
SDP-TimeStamps	1274	Χ	-	-	-	Time	V,M	Ρ			N
	842	Χ	-	Χ	-	UTF8String	V,M	Ρ			N
	1273	Χ	-	-	-	Grouped	V,M	Р			N
SDP-Type	2036	X	-	Х	-	Enumerated	V,M	Р			N
Serving-Node	2401	X	-	-	-	Refer [231]	\ / N /	Р			N.I.
Session-Direction Served-Party-IP-Address	2707 848	X	-	-	-	Enumerated Address	V,M V,M	P			N N
Server-Capabilities	603	X				refer [204]	V , IVI	Г			IN
Server-Name	602	X	_	_	_	refer [204]					
Service-Data-Container	2040	X	-	-	-	Grouped	V,M	Р			N
Service-Generic-Information	1256	X	-	Х	-	Refer[223]	.,				
Service-Id	855	Χ	-	Х	-	UTF8String	V,M	Р			N
Service-Information	873	Χ	-	Х	Х	Grouped	V,M	Р			N
Service-Mode	2032	X	-	Х	-	Unsigned32	V,M	Р			N
Service-Specific-Data	863	X	-	X	-	UTF8String	V,M	Р			N
Service-Specific-Info	1249	X	-	X	-	Grouped	V,M	Р			N
Service-Specific-Type	1257	X	-	X	-	Unsigned32	V,M V.M	P P			N
Serving-Node-Type Session-Priority	2047 650	X	-	X	-	Enumerated Refer [204]	v ,ıvı	Γ.			N
SGSN-Address	1228	X	-	X	-	Address	V,M	Р			N
SGW-Address	2067	X	-	-	-	Address	V,M	Р			N
SGW-Change	2065	X	-	-	-	Enumerated	V,M	P			N
SIP-Method	824	X	-	Х	-	UTF8String	V,M	P			N
SIP-Request-Timestamp-Fraction	2301	Х	-	Х	-	Unsigned32	V,M	Р			N
SIP-Request-Timestamp	834	Χ	-	Х	-	Time	V,M	Р			N
SIP-Response-Timestamp-Fraction	2302	Χ	-	Х	-	Unsigned32	V,M	Р			N
SIP-Response-Timestamp	835	X	-	Х	-	Time	V,M	Р			N
SM-Device-Trigger-Indicator	3407	X	-	-	-	Enumerated	V,M	Р			N
SM-Device-Trigger-Information	3405	X	-	-	-	Grouped	V,M	P P			N
SM-Discharge-Time SM-Message-Type	2012 2007	X	-	X	-	Time Enumerated	V,M V,M	P			N N
SM-Protocol-ID	2007	X	-	X	-	OctetString	V,M	P			N
SM-Sequence-Number	3408	X	-	-	-	Unsigned32	V,M	P			N
SMSC-Address	2017	X	-	Х	-	Address	V,M	P			N
SMS-Information	2000	X	-	X	-	Grouped	V,M	P			N
SMS-Node	2016	Χ	-	Х	-	Enumerated	V,M	Р			N
SMS-Result	3409	Χ	-	-	-	Unsigned32	V,M	Р			N
SM-Service-Type	2029	•	-	Х	-	Enumerated	V,M	Р			N
SM-Status	2014	X	-	X	-	OctetString	V,M	Р			N
SM-User-Data-Header	2015	X	-	Х	-	OctetString	V,M	Р			N
Sponsor-Identity	531 1524	X	-	- V	-	refer [214]					
SSID Start-of-Charging	3419		-	X	-	refer [237] Time	V,M	Р			N
Start-Time	2041	X	_	X	_	Time	V,M	Р			N
Status-Code	2702	X	-	-	_	Enumerated	V,M	P			N
Stop-Time	2042	X	-	Х	-	Time	V,M	P			N
Submission-Time	1202	Х	-	Х	-	Time	V,M	Р			N
Subscriber-Role	2033	Χ	-	Х	-	Enumerated	V,M	Р			N
Supplementary-Service	2048	Χ	-	Х	-	Grouped	V,M	Р			N
TAD-Identifier	2717	X	-	-	-	Enumerated	V,M	Р			N
Talk-Burst-Exchange	1255	X	-	-	-	Grouped	V,M	Р			N
Talk-Burst-Time	1286	X	-	-	-	Unsigned32	V,M	Р			N
Talk-Burst-Volume Tariff-Information	1287 2060	X	-	- X	- X	Unsigned32 Grouped	V,M V,M	P P			N N
Tariff-XML	2306	X	_			UTF8String	V,M	P			N
TDF-IP-Address	1091	X	-	Х	-	refer [215]	V ,1V1	-			- ' '
Teleservice	3413	-	-	X	-	OctetString	V,M	Р			N
Terminal-Information	1401	Х	-	X	-	refer [219]	- ,				
Terminating-IOI	840	Χ	-	Х	-	UTF8String	V,M	Р			N
Time-First-Usage	2043	Χ	-	-	-	Time	V,M	Р			N
Time-Last-Usage	2044	X	-	-	-	Time	V,M	Р			N
Time-Quota-Mechanism	1270	-	-	-	X	Grouped	V,M	Р			N
Time-Quota-Threshold	868	-	-	-	X	Unsigned32	V,M	Р	ļ		N
Time-Quota-Type	1271	-	-	-	Х	Enumerated	V,M	Р			N
Time-Stamps	833	X	-	Х	-	Grouped	V,M	Р			N
Time-Usage	2045	X	-	- V	-	Unsigned32	V,M	Р			N
TMGI	900	X -	-	X	-	refer [207]	\/ 84	ר			K!
Token-Text Total-Number-Of-Messages-Exploded	1215 2113		-	X	-	UTF8String refer [223]	V,M	Р			N

AVP Name	AVP	Used in				Value	AVP Flag rules				
	Code	ACR	ACA	CCR	CCA	Type	Must	May	Should not	Must not	May Encr.
Total-Number-Of-Messages-Sent	2114	Χ	-	Х	-	refer [223]					
Traffic-Data-Volumes	2046	Χ	-	-	-	Grouped	V,M	Р			N
Transcoder-Inserted-Indication	2605	Χ	-	-	-	Enumerated	V,M	Р			N
Transit-IOI-List	2701	Χ	-	-	-	UTF8String	V,M	Р			N
Trigger	1264	-	-	Χ	Χ	Grouped	V,M	Р			N
Trigger-Type	870	-	-	Χ	Χ	Enumerated	V,M	Р			Ν
Trunk-Group-Id	851	Χ	-	-	-	Grouped	V,M	Р			Ν
TWAN-User-Location-Info	2714	Χ	-	X	-	Grouped	V,M	Р			Ν
Type-Number	1204	-	-	Х	-	Enumerated	V,M	Р			Ν
Unit-Cost	2061	-	-	Х	Х	Grouped	V,M	Р			Ν
Unit-Quota-Threshold	1226	-	-	-	Х	Unsigned32	V,M	Р			Ν
User-CSG-Information	2319	Χ	-	Χ	Х	Grouped	V,M	Р			N
User-Data	606	Χ	-	-	-	refer [204]	V,M	Р			N
User-Location-Info-Time	2812	Χ	-	Χ	-	refer [207]					
User-Participating-Type	1279	Χ	-	Χ	-	Enumerated	V,M	Р			Ν
User-Session-Id	830	Χ	-	Χ	-	UTF8String	V,M	Р			Ν
VAS-Id	1102	-	-	X	-	refer [213]					
VASP-Id	1101	-	-	X	-	refer [213]					
VCS-Information	3410	-	-	Χ	-	Grouped	V,M	Р			Ν
VLR-Number	3420	-	-	Χ	-	OctetString	V,M	Р			Ν
Volume-Quota-Threshold	869	-	-	-	X	Unsigned32	V,M	Р			N

7.2.1 Access-Network-Information AVP

The Access-Network-Information AVP (AVP code 1263) is of type OctetString and indicates one instance of the SIP Pheader "P-Access-Network-Information".

7.2.1A Access-Transfer-Information AVP

The *Access-Transfer-Information* AVP (AVP code 2709) is of type Grouped and provides information on access transfer for IMS service continuity.

It has the following ABNF grammar:

Access-Transfer-Information :: = < AVP Header: 2709>

[Access-Transfer-Type]

* [Access-Network-Information]

7.2.1B Access-Transfer-Type AVP

The *Access-Transfer-Type* AVP (AVP code 2710) is of type Enumerated and indicates which type of transfer occurred for IMS service continuity. The following values are defined:

0 PS to CS Transfer

1 CS to PS Transfer

7.2.2 Account-Expiration AVP

The Account-Expiration AVP (AVP code 2309) is of type Time and indicates the subscriber account expiration date and time of day.

7.2.3 Accumulated-Cost AVP

The Accumulated-Cost AVP (AVP code 2052) is of type Grouped and holds the accumulated cost for the ongoing session.

It has the following ABNF grammar:

Accumulated-Cost:: = < AVP Header: 2052 >

{ Value-Digits } [Exponent]

7.2.4 Adaptations AVP

The Adaptations AVP (AVP code 1217) is of type Enumerated and indicates whether the originator allows adaptation of the content (default Yes). The values indicating whether adaptations are allowed are:

0 Yes 1 No

7.2.5 Additional-Content-Information AVP

The *Additional-Content-Information* AVP (AVPcode 1207) is of type Grouped and identifies any subsequent content types. It is used to identify each content (including re-occurences) within an MM when the Type-Number AVP or Additional-Type-Information AVP from the Content-Type AVP indicate a multi-part content.

It has the following ABNF grammar:

7.2.6 Additional-Type-Information AVP

The *Additional-Type-Information* AVP (AVP code 1205) is of type UTF8String and identifies any additional information beyond well-known media types or non-well-known media types.

7.2.7 Address-Data AVP

The *Address-Data* AVP (AVP code 897) is of type UTF8String and indicates the address information and formatted according type of address indicated in the Address-Type AVP and according to MMS encapsulation [209].

7.2.8 Address-Domain AVP

The Address-Domain AVP (AVP code 898) is of type Grouped and indicates the domain/network to which the associated address resides. If this AVP is present, at least one of the AVPs described within the grouping shall be included.

It has the following ABNF:

```
Address-Domain :: = < AVP Header: 898 >

[ Domain-Name ]
[ 3GPP-IMSI-MCC-MNC ]
```

7.2.9 Address-Type AVP

The *Address-Type* AVP (AVP code 899) is of type Enumerated and indicates the type of address carried within the Address-Information AVP. It has the following values:

- 0 e-mail address
- 1 MSISDN
- 2 IPv4 Address
- 3 IPv6 Address
- 4 Numeric Shortcode

- 5 Alphanumeric Shortcode
- 6 Other
- 7 IMSI

7.2.10 Addressee-Type AVP

The Addressee-Type AVP (AVP code 1208) is of type Enumerated and identifies the how the recipient is addressed in the header of an MM. The following values are defined:

- 0 TO
- 1 CC
- 2 BCC

7.2.11 AF-Correlation-Information AVP

The *AF-Correlation-Information* AVP (AVPcode 1276) is of type Grouped and includes the "AF Charging Identifier" (ICID for IMS) and associated flow identifiers generated by the AF and received by P-GW over Rx/Gx as defined in TS 29.214 [214] and TS 29.212 [215]. The AF-Correlation-Information is defined per Rating Group or per Rating Group and Service Identifier when Service Identifier level reporting applies.

When several AF sessions (refer to TS 29.214 [214]) are conveyed over the same bearer, this AVP may appear several times per MSCC instance.

It has the following ABNF grammar:

```
AF-Correlation-Information:: = < AVP Header: 1276 > 
{ AF-Charging-Identifier } 
* [ Flows ]
```

7.2.12 Alternate-Charged-Party-Address AVP

The Alternate-Charged-Party-Address AVP (AVP code 1280) is of type UTF8String and holds the address of the alternate charged party determined by an AS at IMS session initiation.

7.2.13 AoC-Cost-Information AVP

The AoC-Cost-Information AVP (AVP code 2053) is of type Grouped and holds accumulated and incremental cost infromation for the AoC service

It has the following ABNF grammar:

```
AoC-Cost-Information:: = < AVP Header: 2053 >

[ Accumulated-Cost ]

* [ Incremental-Cost ]

[ Currency-Code ]
```

7.2.14 AoC-Format AVP

The *AoC-Format* AVP (AVP code 2310) is of type Enumerated and holds the format on how the AoC information shall be sent to the UE. It can be one of the following values:

- 0 MONETARY
- 1 NON MONETARY
- 2 CAI

7.2.15 AoC-Information AVP

The AoC-Information AVP (AVP code 2054) is of type Grouped that includes the information required for advice of charge.

It has the following ABNF grammar:

```
AoC-Information:: = < AVP Header: 2054 >

[ AoC-Cost-Information ]
[ Tariff-Information ]
[ AoC-Subscription-Information ]
```

7.2.16 AoC-Request-Type AVP

The *AoC-Request-Type* AVP (AVP code 2055) is of type enumerated and tags if the client is looking for AoCI in conjunction to the Request-Type and Request-Action AVPs. It can be one of the following values:

```
0 AoC_NOT_REQUESTED1 AoC_FULL2 AoC_COST_ONLY3 AoC_TARIFF_ONLY
```

7.2.17 AoC-Service AVP

The AoC-Service AVP (AVP code 2311) is of type Grouped and holds the pair of AoC Service type and AoC Service obligatory type.

It has the following ABNF grammar:

```
AoC-Service :: = < AVP Header: 2311 > 
[ AoC-Service-Obligatory-Type ]
[ AoC-Service-Type ]
```

7.2.18 AoC-Service-Obligatory-Type AVP

The *AoC-Service-Obligatory-Type* AVP (AVP code 2312) is of type Enumerated and holds the information if the AoC information is binding or not. It can be one of the following values:

```
0 NON_BINDING1 BINDING
```

7.2.19 AoC-Service-Type AVP

The *AoC-Service-Type* AVP (AVP code 2313) is of type Enumerated and defines the type of AoC information to be provided to the subscriber. It can be one of the following values:

- 0 NONE
- 1 AOC-S
- 2 AOC-D
- 3 AOC-E

7.2.20 AoC-Subscription-Information AVP

The *AoC-Subscription-Information* AVP (AVP code 2314) is of type Grouped and holds the subscription and formatting parameters received from HSS.

It has the following ABNF grammar:

```
AoC-Subscription-Information:: = < AVP Header: 2314 > 

* [ AoC-Service ] [ AoC-Format ] [ Preferred-AoC-Currency ]
```

7.2.21 Applic-ID AVP

The *Applic-ID* AVP (AVP code 1218) is of type UTF8String and holds the identification of the destination application that the underlying MMS abstract message was addressed to.

7.2.22 Application-provided-Called-Party-Address AVP

The *Application-Provided-Called-Party-Address* AVP (AVP code 837) is of type UTF8String and holds the called party number (SIP URI, E.164), if it is determined by an application server.

7.2.23 Application-Server AVP

The Application-Server AVP (AVP code 836) is of type UTF8String and holds the SIP URL(s) of the AS(s) addressed during the session.

7.2.24 Application-Server-Information AVP

The *Application-Server-Information* AVP (AVP code 850) is of type Grouped and contains information about application servers visited through ISC interface.

It has the following ABNF grammar:

7.2.25 Associated-Party-Address AVP

The Associated-Party-Address AVP (AVP code 2035) is of type UTF8String and is used for MMTel supplementary service. It holds the address (SIP URI or Tel URI) of the user, the MMTel supplementary service is provided to: the "forwarding party" for CDIV, the "transferor" for ECT, the "Pilot Identity" for Flexible Alerting (FA), the "Initiator party" for 3PTY.

7.2.26 Associated-URI AVP

The Associated-URI AVP (AVP code 856) is of type UTF8String and holds a non-barred public user identity (SIP URI or Tel URI) associated to the public user identity under registration. This identity is obtained from the P-Associated-URI header of a 200 OK SIP response to a REGISTER request. This AVP may appear several times when the P-Associated-URI header contains more than one public user identity.

7.2.27 Authorised-QoS AVP

The *Authorised-QoS* AVP (AVP code 849) is of type UTF8String and holds the Authorised QoS as defined in TS 23.207 [200] / TS 29.207 [203] and applied via the Go reference point. This AVP is not used.

7.2.28 Aux-Applic-Info AVP

The Aux-Applic-Info AVP (AVP code 1219) is of type UTF8String and holds additional application/implementation specific control information.

7.2.29 Base-Time-Interval AVP

The *Base-Time-Interval* AVP (AVP code 1265) is of type Unsigned32. It contains the length of the base time interval, for controlling the consumption of time quota, in seconds.

7.2.29A Basic-Service-Code AVP

The *Basic-Service-Code* AVP (AVP code 3411) is of type Grouped and holds service information utilized by a voice call service. Either a *Bearer-Service* AVP or a *Teleservice* AVP is included.

It has the following ABNF grammar:

```
Basic-Service-Code:: = < AVP Header: 3411 >

[ Bearer-Service ]

[ Teleservice ]
```

7.2.29B Bearer-Capability AVP

The *Bearer-Capability* AVP (AVP code 3412) is of type OctetString and indicates the type of bearer capability connection to the user. The value as described in TS 29.078 [233] shall be used.

7.2.30 Bearer-Service AVP

The *Bearer-Service* AVP (AVP code 854) is of type OctetString and holds the used bearer service for the PSTN leg of an IMS session or a voice call service.

7.2.30A BSSID AVP

The BSSID AVP (AVP code 2716) is of type UTF8String and contains the BSSID of the access point where UE is located in a WLAN Access Network. The format used for BSSID is described in IEEE Std 802.11-2012 [409].

7.2.31 Called-Asserted-Identity AVP

The *Called-Asserted-Identity* AVP (AVP code 1250) is of type UTF8String and holds the address (Public User ID: SIP URI, E.164, etc.) of the finally asserted called party.

The address is obtained from the P-Asserted-Identity SIP header field of the 2xx responses corresponding to a SIP request either initiating a dialog or a standalone transaction. This field may appear several times in the request when the P-Asserted-Identity contains both a SIP URI and a Tel URI.

This field shall be present when the P-Asserted-Identity SIP header field is available in the SIP 2xx response.

7.2.32 Called-Party-Address AVP

The *Called-Party-Address* AVP (AVP code 832) is of type UTF8String. In IMS charging (except for SIP Register and SIP Subscription transactions), it holds the address (SIP URI, Tel URI or URN) of the party (Public User ID or Public Service ID) to whom the SIP transaction is posted. The Called Party Address shall be populated with the SIP URI or Tel URI contained in the Request-URI of the outgoing request.

The URN format is used for emergency services.

For a registration procedure, this field holds the party (Public User ID) to be registered. In this case, the Called Party Address field is obtained from the "To" SIP header of the SIP Request. For a subscription procedure this field holds the address of the resource for which the originator wants to receive notifications of change of states. In this case, the Called Party Address field is obtained from the outgoing Request-URI of the SIP Request.

For VCS charging, it holds the address (SIP URI or Tel URI) which identifies the party to which a voice call is destined after processing by the Proxy Function. It is converted from the circuit-switched Called Party Number as per TS 29.163 [234] for the Request-URI header. For a mobile originating call, this AVP contains the Called Party Number after processing by the Proxy Function (e.g. number normalization). It is included only when different from the contents of the Requested-Party-Address AVP.

7.2.33 Calling-Party-Address AVP

The *Calling-Party-Address* AVP (AVP code 831) is of type UTF8String and, for IMS charging, holds the address (SIP URI or Tel URI) which identifies the party (Public User Identity or Public Service Identity) initiating a SIP transaction. It is obtained from the P-Asserted-Identity header of any non-REGISTER SIP Request, either initiating a dialog or a standalone transaction. This AVP may appear several times when the P-Asserted-Identity header contains both a SIP URI and a Tel URI. In case no P-Asserted-Identity is known, this AVP list shall include one item with the value "unknown".

For VCS charging, it holds the address (SIP URI or Tel URI) which identifies the party initiating a voice call. It is converted from the circuit-switched Calling Party Number as per TS 29.163 [234] for the P-Asserted-Identity header.

7.2.34 Carrier-Select-Routing-Information AVP

The *Carrier-Select-Routing-Information* AVP (AVP code 2023) is of type UTF8String. This AVP holds information on carrier selection performed by S-CSCF/AS. This information is sent over SIP in the Requested URI header.

7.2.35 Cause-Code AVP

The *Cause-Code* AVP (AVP code 861) is of type Integer32 and includes the cause code value from IMS node. It is used in ACR [Stop] and/or ACR [Event] messages. It is also used in the CCR [Terminate] and/or CCR [Event] messages.

Within the cause codes, values ≤ 0 are reserved for successful causes while values ≥ 1 are used for failure causes. In case of errors where the session has been terminated as a result of a specific known SIP error code, then the SIP error code is also used as the cause code.

Successful cause code values

0 Normal end of session

The cause "Normal end of session" is used in Accounting-request[stop] message to indicate that an ongoing SIP session has been normally released either by the user or by the network (SIP BYE message initiated by the user or initiated by the network has been received by the IMS node after the reception of the SIP ACK message).

-1 Successful transaction

The cause "Successful transaction" is used in Accounting-request[Event] message to indicate a successful SIP transaction (e.g. SIP REGISTER, SIP MESSAGE, SIP NOTIFY, SIP SUBSCRIBE). It may also be used by an Application Server to indicate successful service event execution.

-2 End of SUBSCRIBE dialog

The cause "End of SUBSCRIBE dialog" is used to indicate the closure of a SIP SUBSCRIBE dialog. For instance a successful SIP SUBSCRIBE transaction terminating the dialog has been detected by the IMS node (i.e. SIP SUBSCRIBE with expire time set to 0).

-2xx 2xx Final Response

The cause-code "2xx Final Response" (except 200) is used when the SIP transaction is terminated due to an IMS node receiving/initiating a 2xx Final response as described in RFC 3261 [405].

-3xx 3xx Redirection

The cause "3xx Redirection" is used when the SIP transaction is terminated due to an IMS node receiving/initiating a 3xx response as described in RFC 3261 [405].

-3 End of REGISTER dialog

The cause "End of REGISTER dialog" is used to indicate the closure of a SIP REGISTER dialog. For instance a successful SIP REGISTER transaction terminating the dialog has been detected by the IMS node (i.e. SIP REGISTER with expire time set to 0).

Failure cause code values

Unspecified error

The cause "Unspecified error" is used when the SIP transaction is terminated due to an unknown error.

4xx 4xx Request failure

The cause "4xx Request failure" is used when the SIP transaction is terminated due to an IMS node receiving/initiating a 4xx error response as described in RFC 3261 [405].

5xx 5xx Server failure

The cause "5xx Server failure" is used when the SIP transaction is terminated due to an IMS node receiving/initiating a 5xx error response as described in RFC 3261 [405].

6xx 6xx Global failure

The cause "6xx Global failure" is used when the SIP transaction is terminated due to an IMS node receiving/initiating a 6xx error response as described in RFC 3261 [405].

2 Unsuccessful session setup

The cause "Unsuccessful session setup" is used in the Accounting-request[stop] when the SIP session has not been successfully established (i.e. Timer H expires and SIP ACK is not received or SIP BYE is received after reception of the SIP 200 OK final response and SIP ACK is not received) as described in TS 24.229 [202] and in RFC 3261 [405].

3 Internal error

The cause "Internal error" is used when the SIP transaction is terminated due to an IMS node internal error (e.g. error in processing a request/response).

7.2.36 CG-Address AVP

The CG-Address AVP (AVP code 846) is of type Address and holds the IP-address of the charging gateway.

7.2.37 Change-Condition AVP

The *Change-Condition* AVP (AVP code 2037) is of type Integer32, and indicates the change in charging condition: (Qos change, tariff time change ...) which causes:

- Sending of Accounting-Request from PCN node;
- Volume counts container closing for an IP-CAN bearer;
- Service data container closing;
- Record closing.

The following values are defined:

0 Normal Release

The "Normal Release" value is used to indicate IP-CAN session termination , IP-CAN bearer release or Service Data Flow Termination.

- 1 Abnormal Release
- 2 Qos Change
- 3 Volume Limit
- 4 Time Limit
- 5 Serving Node Change
- 6 Serving Node PLMN Change
- 7 User Location Change
- 8 RAT Change
- 9 UE TimeZone Change
- 10 Tariff Time Change
- 11 Service Idled Out
- 12 ServiceSpecificUnitLimit
- 13 Max Number of Changes in Charging conditions
- 14 CGI-SAI Change
- 15 RAI Change
- 16 ECGI Change
- 17 TAI Change
- 18 Service Data Volume Limit
- 19 Service Data Time Limit
- 20 Management Intervention
- 21 Service Stop
- 22 User CSG Information Change
- 23 S-GW Change
- 24 Change of UE Presence in Presence Reporting Area

7.2.38 Change-Time AVP

The Change-Time AVP (AVP code 2038) is of type Time.

In EPC Charging, it holds the time in UTC format when the volume counts associated to the IP-CAN bearer/TDF session, or the service data container, is closed and reported due to charging condition change.

For MMTel Charging, it holds the time in UTC format and it is a time stamp that defines the moment when the conference participant has an action (e.g. creating the conference, joining in the conference, being invited into the conference and quiting the conference) triggering the Accounting Request message to CDF.

7.2.38A Charge-Reason-Code AVP

The *Charge-Reason-Code* AVP (AVP code 2118) is of type Enumerated and identifies if the Rate-Element corresponds to a specific charge type. It can be one of the following values:

- 0 UNKNOWN
- 1 USAGE
- 2 COMMUNICATION-ATTEMPT-CHARGE
- 3 SETUP-CHARGE
- 4 ADD-ON-CHARGE

7.2.39 Charged-Party AVP

The Charged-Party AVP (AVP code 857) is of type UTF8String and holds the address (Public User ID: SIP URI, Tel URI, etc.) of the party to be charged.

7.2.39A Charging-Characteristics-Selection-Mode AVP

The *Charging-Characteristics-Selection-Mode* AVP (AVP code 2066) is of type Enumerated and indicates how the applied Charging-Characteristics was selected. It may take following values:

- 0 Serving-Node-Supplied
- 1 Subscription-specific
- 2 APN-specific
- 3 Home-Default
- 4 Roaming-Default
- 5 Visiting-Default

7.2.40 Class-Identifier AVP

The Class-Identifier AVP (AVP code 1214) is of type Enumerated and the values are:

- 0 Personal
- 1 Advertisement
- 2 Informational
- 3 Auto

7.2.41 Client-Address AVP

The *Client-Address* AVP (AVP code 2018) is of type Address and is the address of the messaging Node which the OCS is connected to.

7.2.41A CN-Operator-Selection-Entity AVP

The *CN-Operator-Selection-Entity* AVP (AVP code 3421) is of type Enumerated and holds the indication on which entity has selected the Serving Core Network in Network Sharing situations.

It has the following values:

- 0 The Serving Network has been selected by the UE
- 1 The Serving Network has been selected by the network

7.2.42 Content-Class AVP

The *Content-Class* AVP (AVP code 1220) is of type Enumerated and classifies the content of the MM to the highest content class to which the MM belongs, as defined in MMS Encapsulation [209]. The classes can be one of the following:

- 0 text
- 1 image-basic
- 2 image-rich
- 3 video-basic
- 4 video-rich
- 5 megapixel
- 6 content-basic
- 7 content-rich

7.2.43 Content-Disposition AVP

The *Content-Disposition* AVP (AVP code 828) is of type UTF8String and indicates how the message body or a message body part is to be interpreted (e.g. session, render), as described in RFC 3261 [405].

7.2.44 Content-Length AVP

The *Content-Length* AVP (AVP code 827) is of type Unsigned32 and holds the size of the message-body, as described in RFC 3261 [405].

7.2.45 Content-Size AVP

The *Content-Size* AVP (AVP code 1206) is of type Unsigned32 and indicates the size in bytes of the specified content type.

7.2.46 Content-Type AVP

The *Content-Type* AVP (AVP code 826) is of type UTF8String and holds the media type (e.g. application/sdp, text/html) of the message-body, as described in RFC 3261 [405].

7.2.46A CSG-Access-Mode AVP

The *CSG-Access-Mode* AVP (AVP code 2317) is of type Enumerated and holds the mode in which the CSG cell User is accessing to, operates. It has the following values:

- 0 Closed mode
- 1 Hybrid Mode

7.2.46B CSG-Membership-Indication AVP

The CSG-Membership-Indication AVP (AVP code 2318) is of type Enumerated, and indicates the UE is a member of the accessing CSG cell, if the access mode is Hybrid, as described in TS 29.060 [225], and in TS 29.274 [226]. If this indication is not present, this means the UE is a Not member of the CSG cell for hybrid access mode. The following values are defined:

- 0 Not CSG member
- 1 CSG Member

7.2.47 Current-Tariff AVP

The *Current-Tariff* AVP (AVP code 2056) is of type Grouped and holds tariff information. The Tariff is a formula for cost calculation given the *Used-Service-Unit* AVP. The calculated cost is given in the *Currency-Code* AVP. The formula sums all the rating elements and multiplies the sum by the *Scale-Factor* AVP.

It has the following ABNF grammar:

```
Current-Tariff:: = < AVP Header: 2056 >

[ Currency-Code ]

[ Scale-Factor ]

* [ Rate-Element ]
```

7.2.48 CUG-Information AVP

The *CUG-Information* AVP (AVP code 2304) is of type OctetString and holds the "CUG Interlock Code" which identifies CUG membership within the Network for "Closed User Group" MMTel supplementary service.

7.2.49 Data-Coding-Scheme AVP

The *Data-Coding-Scheme* AVP (AVP code 2001) is of type Integer 32 and contains the data coding scheme of the message. For SM applications the specific coding is as described in TS 23.040 [216].

7.2.50 DCD-Information AVP

The *DCD-Information* AVP (AVP code 2115) is of type Grouped. Its purpose is to allow the transmission of service information elements used for DCD services.

The AVP is defined in OMA-DDS-Charging_Data [223].

7.2.51 Deferred-Location-Event-Type AVP

The *Deferred-Location-Even-Type* AVP (AVP code 1230) is of type UTF8String and holds information related to a deferred location request.

7.2.52 Delivery-Report-Requested AVP

The *Delivery-Report-Requested* AVP (AVP code 1216) is of type Enumerated and indicates whether a delivery report has been requested by the originator or not. The values for whether a report was requested are:

```
0 No
1 Yes
```

7.2.53 Destination-Interface AVP

The *Destination-Interface* AVP (AVP code 2002) is type Grouped, which contains information related to the Interface on which the message is to be delivered.

```
Destination-Interface ::= < AVP Header: 2002 >

[ Interface-Id ]
    [ Interface-Text ]
    [ Interface-Port ]
    [ Interface-Type ]
```

7.2.54 Diagnostics AVP

The *Diagnostics* AVP (AVP code 2039) is of type Integer32 and provides a more detailed cause value from PCN node. It complements the *Change-Condition* AVP for Offline Charging.

7.2.55 Domain-Name AVP

The *Domain-Name* AVP (AVP code 1200) is of type UTF8String and represents a fully qualified domain name (FQDN).

7.2.56 DRM-Content AVP

The *DRM-Content* AVP (AVP code 1221) is of type Enumerated and indicates if the MM contains DRM-protected content. The values are:

- 0 No
- 1 Yes

7.2.57 Dynamic-Address-Flag AVP

The *Dynamic-Address-Flag* AVP (AVP code 2051) is of type Enumerated, and indicates whether the PDP context/PDN address is statically or dynamically allocated. If this AVP is not present, this means that the address is statically allocated. The following values are defined:

- 0 Static
- 1 Dynamic

7.2.57A Dynamic-Address-Flag-Extension AVP

The *Dynamic-Address-Flag-Extension* AVP (AVP code 2068) is of type Enumerated, and indicates that the IPv4 PDN address has been dynamically allocated for that particular IP CAN bearer (PDN connection) of PDN type IPv4v6, and the dynamic IPv6 address is indicated in Dynamic Address Flag. This field if IPv4 address is static. The following values are defined:

- 0 Static
- 1 Dynamic

7.2.58 Early-Media-Description AVP

The *Early-Media-Description* AVP (AVP code 1272) is of type grouped and describes the SDP session, media parameters and timestamps related to media components set to active according to SDP signalling exchanged during a SIP session establishment before the final successful or unsuccessful SIP answer to the initial SIP INVITE message is received. Once a media component has been set to active, subsequent status changes shall also be registered.

It has the following ABNF grammar:

```
<Early-Media-Description>:: = <AVP Header: 1272>

[ SDP-TimeStamps ]

* [ SDP-Media-Component ]

* [ SDP-Session-Description ]
```

Media can be considered as inactive in range of situations, such as the listed below according to RFC 3264 [408]:

- Media marked with "a=inactive" attribute.
- Media offered with zero bandwith.

In contrast, media with directionality marked as "a=recvonly", "a=sendonly", "a=sendrecv" shall be considered in state "active" and thus, it may be exchanged in one or both directions.

7.2.59 Envelope AVP

The *Envelope* AVP (AVP code 1266) is a grouped AVP which reports the start and end time of one time envelope using the Envelope-Start-Time and Envelope-End-Time AVPs. Further details of its usage are described in clause 6.5.6 and clause 6.5.7.

```
Envelope :: = < AVP Header: 1266>

{ Envelope-Start-Time }
    [ Envelope-End-Time ]
    [ CC-Total-Octets ]
    [ CC-Input-Octets ]
    [ CC-Output-Octets ]
    [ CC-Service-Specific-Units ]

* [ AVP ]
```

If an envelope has not been closed at the time of the usage report, then the Envelope-End-Time AVP shall be absent. If an envelope was started before the reporting interval then the Envelope-Start-Time is nevertheless present and contains the same time as previously reported, i.e. the actual time of the start of the envelope. The client shall include the volume reports (the CC-xxxxx-Octets AVPs) or events (CC-Service-Specific-Units AVP) if these were requested in the corresponding Envelope-Reporting AVP. The reported volume is always the volume from the beginning of the time envelope.

In circumstances, in which an envelope is retrospectively deemed to have been closed, e.g. with Quota-Consumption-Time changes in a CCA, then the client shall include the Envelope AVP for the envelope in the next usage report.

Multiple occurrences of this AVP shall be in chronological order, i.e. the first envelope is listed first in CCR.

7.2.60 Envelope-End-Time AVP

This Envelope-End-Time AVP (AVP code 1267) is of type Time. It is set to the time of the end of the time envelope.

7.2.61 Envelope-Reporting AVP

This *Envelope-Reporting* AVP (AVP code 1268) is of type Enumerated and is used in the CCA[INITIAL] to indicate whether the client shall report the start and end of each time envelope, in those cases in which quota is consumed in envelopes. It can take the values:

- 0 DO NOT REPORT ENVELOPES
- 1 REPORT ENVELOPES
- 2 REPORT_ENVELOPES_WITH_VOLUME
- 3 REPORT_ENVELOPES_WITH_EVENTS
- 4 REPORT_ENVELOPES_WITH_VOLUME_AND_EVENTS

If this AVP is not included in the CCA[Initial] then the client shall not report the individual envelopes. If this AVP is included within the Offline-Charging AVP, the value shall dictate the mechanism by which offline charging information is generated.

7.2.62 Envelope-Start-Time AVP

The *Envelope-Start-Time* AVP (AVP code 1269) is of type Time. It is set to the time of the packet of user data which caused the time envelope to start.

7.2.62A ePDG-Address AVP

The ePDG-Address AVP (AVP code 3425) is of type Address and holds the IP-address of the ePDG Node.

7.2.63 Event AVP

The Event AVP (AVP code 825) is of type UTF8String and holds the content of the "Event" header.

7.2.64 Event-Charging-TimeStamp AVP

The *Event-Charging-TimeStamp* AVP (AVP code 1258) is of type Time, and it holds the timestamp of the event reported in the CC-Service-Specific-Units AVP when event based charging applies.

7.2.65 Event-Type AVP

The *Event-Type* AVP (AVP code 823) is of type Grouped and contains information about the type of chargeable telecommunication service/event for which the ACR and/or CCR message(s) is generated.

It has the following ABNF grammar:

7.2.66 Expires AVP

The Expires AVP (AVP code 888) is of type Unsigned 32 and holds the content of the "Expires" header.

Editor's note: to be clarified.

7.2.67 File-Repair-Supported AVP

The File-Repair-Supported AVP (AVP code 1224) is of type Enumerated and indicates whether the MBMS user service supports point-to-point file repair. The following values are supported:

- 1 SUPPORTED
 - The MBMS user service does support point-to-point file repair.
- 2 NOT_SUPPORTED

 The MBMS user service does not support point-to-point file repair.

7.2.67aAForwarding-Pending AVP

The *Forwarding-Pending* AVP (AVP code 3415) is of type Enumerated and indicates that a forwarded-to-number has been received and the voice call will be forwarded. When it is not present, the voice call is not expected to be forwarded. The values are:

- 0 Forwarding not pending
- 1 Forwarding pending

7.2.67A From-Address AVP

The From-Address AVP (AVP code 2708) is of type UTF8String and includes the information from the SIP From header.

7.2.68 GGSN-Address AVP

The GGSN-Address AVP (AVP code 847) is of type Address and holds the IP-address of the P-GW that generated the GPRS/EPC Charging ID, as described in [1].

7.2.69 IM-Information AVP

The *IM-Information* AVP (AVP code 2110) is of type Grouped. Its purpose is to allow the transmission of service information elements used for IM services. The AVP is defined in OMA-DDS-Charging_Data [223].

7.2.70 Incremental-Cost AVP

The *Incremental-Cost* AVP (AVP code 2062) is of type Grouped and holds the incremental cost since last AoC interaction for the ongoing session.

It has the following ABNF grammar:

```
Incremental-Cost:: = < AVP Header: 2062 > 
{ Value-Digits } 
[ Exponent ]
```

7.2.70A Instance-Id AVP

The *Instance-Id* AVP (AVP code 3402) is of type UTF8String and contains a URN generated by the device that uniquely identifies a specific device amongst all other devices. The Instance Id is transported in the Contact header of a SIP request associated with the served user.

7.2.71 Interface-ld AVP

The *Interface-Id* AVP (AVP code 2003) is of type UTF8String and holds the interface identification provided by the messaging node (originator/destination).

7.2.72 Interface-Port AVP

The *Interface-Port* AVP (AVP code 2004) is of type UTF8String and holds the port-identification or contains information about the transport layer port used by the application associated with the charging event.

7.2.73 Interface-Text AVP

The *Interface-Text* AVP (AVP code 2005) is of type UTF8String and is the consolidation information about the application associated with the charging event.

7.2.74 Interface-Type AVP

The *Interface-Type* AVP (AVP code 2006) is of type Enumerated and contains information about type of interface / nature of the transaction in the messaging node for which the charging event occurs. The AVP can take the following values:

- 0 Unknown
- 1 MOBILE ORIGINATING
- 2 MOBILE_TERMINATING
- 3 APPLICATION ORIGINATING
- 4 APPLICATION_TERMINATION

7.2.74A IMS-Application-Reference-Identifier AVP

The *IMS-Application-Reference-Identifier* AVP (AVP code 2601) is of type UTF8String and holds the IMS Application Reference Identifier (IARI) as contained in a SIP request to identify an IMS Application as defined in TS 24.229 [202].

Editor's Note: The SIP parameter from which the IMS Application Reference ID (IARI) is to be extracted requires further investigation in CT1. A mechanism to identify the IARI in use is FFS.

7.2.75 IMS-Charging-Identifier AVP

The *IMS-Charging-Identifier* AVP (AVP code 841) is of type UTF8String and holds the IMS Charging Identifier (ICID) as generated by a IMS node for a SIP session and described in TS 24.229 [204].

7.2.76 IMS-Communication-Service-Identifier AVP

The *IMS-Communication-Service-Identifier* AVP (AVP code 1281) is of type UTF8String and holds the IMS Communication Service Identifier (ICSI) as contained in the P-Asserted-Service header of a SIP request to identify an IMS Communication Service as defined in TS 24.229 [202].

7.2.76A IMS-Emergency-Indicator AVP

The *IMS-Emergency-Indicator* AVP (AVP code 2322) is of type Enumerated, and indicates the IMS session is an IMS emergency session or IMS registration. If this AVP is not present, this means the IMS session or registration is not detected as an emergency session or registration. The following values are defined:

- 0 Non Emergency
- 1 Emergency

7.2.77 IMS-Information AVP

The *IMS-Information* AVP (AVP code 876) is of type Grouped. Its purpose is to allow the transmission of additional IMS service specific information elements.

```
IMS-Information :: =
                        < AVP Header: 876>
                         [Event-Type]
                         [ Role-Of-Node ]
                         { Node-Functionality }
                         [User-Session-Id]
                         [ Outgoing-Session-Id ]
                         [ Session-Priority ]
                       * [Calling-Party-Address]
                         [Called-Party-Address]
                       * [ Called-Asserted-Identity ]
                         [ Number-Portability-Routing-Information ]
                         [ Carrier-Select-Routing-Information ]
                         [ Alternate-Charged-Party-Address ]
                       * [ Requested-Party-Address ]
                       * [ Associated-URI ]
                         [ Time-Stamps ]
                       * [ Application-Server-Information ]
                       * [Inter-Operator-Identifier]
                       * [ Transit-IOI-List ]
                         [ IMS-Charging-Identifier ]
                       * [SDP-Session-Description]
                       * [SDP-Media-Component]
                         [Served-Party-IP-Address]
                         [Server-Capabilities]
                         [Trunk-Group-ID]
                         [ Bearer-Service ]
                         [ Service-Id ]
                       * [Service-Specific-Info]
                       * [ Message-Body ]
                         [ Cause-Code ]
                       * [Reason-Header]
                       * [ Access-Network-Information ]
                       * [Early-Media-Description]
                         [ IMS-Communication-Service-Identifier ]
                         [ IMS-Application-Reference-Identifier ]
                         [Online-Charging-Flag]
                         [ Real-Time-Tariff-Information ]
                         [ Account-Expiration ]
                         [ Initial-IMS-Charging-Identifier ]
                        * [ NNI-Information ]
                         [From-Address]
                         [ IMS-Emergency-Indicator ]
                         [ IMS-Visited-Network-Identifier ]
                       * [ Access-Transfer-Information ]
                         [ Related-IMS-Charging-Identifier ]
                         [ Related-IMS-Charging-Identifier-Node ]
                         [ Route-Header-Received ]
                         [ Route-Header-Transmitted ]
                         [Instance-Id]
                         [TAD-Identifier]
```

7.2.77A IMS-Visited-Network-Identifier AVP

The IMS-Visited-Network-Identifier AVP (AVP code 2713) is of type UTF8String and contains the contents of the SIP Pheader "P-Visited-Network-ID".

7.2.78 IMSI-Unauthenticated-Flag AVP

The *IMSI-Unauthenticated-Flag* AVP (AVP code 2308) is of type Enumerated, and indicates the served IMSI is not authenticated. This may occur when emergency bearer service is provided (refer to TS 23.060 [74] and TS 29.274 [91]). If this flag is not present, this means the served IMSI is authenticated. The following values are defined:

- 0 Authenticated
- Unauthenticated

7.2.79 Incoming-Trunk-Group-ID AVP

The Incoming-Trunk-Group-ID AVP (AVP code 852) is of type UTF8String and identifies the incoming PSTN leg.

7.2.79A Initial-IMS-Charging-Identifier AVP

The *Initial-IMS-Charging-Identifier* AVP (AVP code 2321) is of type UTF8String and holds the Initial IMS Charging Identifier (ICID) as generated by a IMS node for the initial SIP session created for IMS service continuity.

7.2.80 Inter-Operator-Identifier AVP

The *Inter-Operator-Identifier* AVP (AVP code 838) is of type Grouped and holds the identification of the network neighbours (originating and terminating) as exchanged via SIP signalling and described in [404].

It has the following ABNF grammar:

```
<Inter-Operator-Identifier>:: = < AVP Header: 838 >

[ Originating-IOI ]

[ Terminating-IOI ]
```

7.2.80A IP-Realm-Default-Indication AVP

The *IP-Realm-Default-Indication-Indication* AVP (AVP code 2603) is of type Enumerated and indicates whether the IP realm used for the SDP media component is the Default IP realm or not. The following values are defined:

- 0 Default IP Realm Not used
- 1 Default IP realm used

7.2.80B ISUP-Cause AVP

The ISUP-Cause AVP (AVP code 3416) is of type Grouped and indicates the reason a voice call service is released.

It has the following ABNF:

```
ISUP-Cause ::= <AVP Header: 3416>

[ ISUP-Cause-Location ]
    [ ISUP-Cause-Value ]
    [ ISUP-Cause-Diagnostic ]
```

7.2.80C ISUP-Cause-Diagnostics AVP

The *ISUP-Cause-Diagnostics* AVP (AVP code 3422) is of type OctetString and holds the diagnostics field associated with the release of the voice call service, if available. Refer to TS 29.078 [233] for supported values.

7.2.80D ISUP-Cause-Location AVP

The *ISUP-Cause-Location* AVP (AVP code 3423) is of type Unsigned32 and identifies the network in which the event causing the call release. Refer to TS 29.078 [233] for supported values.

7.2.80E ISUP-Cause-Value AVP

The ISUP-Cause-Value AVP (AVP code 3424) is of type Unsigned32 and identifies the reason a voice call service is released. Refer to TS 29.078 [233] for supported values.

7.2.80F ISUP-Location-Number AVP

The *ISUP-Location-Number* AVP (AVP code 3414) is type OctetString and contains the international E.164 indicating the location number of the served user. It contains an E.164 number as transported in ISUP and is encoded as a TBCD-string. See TS 29.002 [232] for encoding of TBCD-strings. This AVP does not include leading indicators for the nature of address and the numbering plan; it contains only the TBCD-encoded digits of the address.

7.2.81 LCS-APN AVP

The LCS-APN AVP (AVP code 1231) is of type UTF8String and contains the APN of the LCS Client.

7.2.82 LCS-Client-Dialed-By-MS AVP

The LCS-Client-Dialed-By-MS AVP (AVP code 1233) is of type UTF8String and holds the number of the LCS Client dialled by the UE.

7.2.83 LCS-Client-External-ID AVP

The LCS-Client-External-ID AVP (AVP code 1234) is of type UTF8String and holds the identification of the external LCS Client.

7.2.84 LCS-Client-ID AVP

The LCS-Client-Id AVP (AVP code 1232) is of type Grouped and holds information related to the identity of an LCS client.

7.2.85 LCS-Client-Name AVP

The LCS-Client-Name AVP (AVP code 1235) is of type Grouped and contains the information related to the name of the LCS Client.

It has the following ABNF grammar:

7.2.86 LCS-Client-Type AVP

The *LCS-Client-Type* AVP (AVP code 1241) is of type Enumerated and contains the type of services requested by the LCS Client. It can be one of the following values:

- 0 EMERGENCY SERVICES
- 1 VALUE_ADDED_SERVICES
- 2 PLMN OPERATOR SERVICES
- 3 LAWFUL_INTERCEPT_SERVICES

7.2.87 LCS-Data-Coding-Scheme AVP

The LCS-Data-Coding-Scheme AVP (AVP code 1236) is of type UTF8String and contains the information of the alphabet and the language used.

7.2.88 LCS-Format-Indicator AVP

The *LCS-Format-Indicator* AVP (AVP code 1237) is of type Enumerated and contains the format of the LCS Client name. It can be one of the following values:

- 0 LOGICAL_NAME
- 1 EMAIL_ADDRESS
- 2 MSISDN
- 3 URL
- 4 SIP_URL

7.2.89 LCS-Information AVP

The LCS-Information AVP (AVP code 878) is of type Grouped. Its purpose is to allow the transmission of additional LCS service specific information elements.

It has the following ABNF grammar:

7.2.90 LCS-Name-String AVP

The LCS-Name-String AVP (AVP code 1238) is of type UTF8String and contains the LCS Client name.

7.2.91 LCS-Requestor-ID AVP

The *LCS-Requestor-ID* AVP (AVP code 1239) is of type Grouped and contains information related to the identification of the Requestor.

It has the following ABNF grammar:

```
<LCS-Requestor-ID>:: = < AVP Header: 1239 >

[ LCS-Data-Coding-Scheme ]
 [ LCS-Requestor-ID-String ]
```

7.2.92 LCS-Requestor-ID-String AVP

The *LCS-Requestor-ID-String* AVP (AVP code 1240) is of type UTF8String and contains the identification of the Requestor and can be e.g. MSISDN or logical name.

7.2.92A Local-GW-Inserted-Indication AVP

The *Local-GW-Inserted-Indication* AVP (AVP code 2604) is of type Enumerated and indicates if the local GW (TrGW, IMS-AGW) is inserted or not for the SDP media component.

The following values are defined:

- 0 Local GW Not Inserted
- 1 Local GW Inserted

7.2.93 Local-Sequence-Number AVP

The *Local-Sequence-Number* AVP (AVP code 2063) is of type Unsigned32 and holds the service data container sequence number: increased by 1 for each service data container closed.

7.2.94 Location-Estimate AVP

The *Location-Estimate* AVP (AVP code 1242) is of type OctetString and contains an estimate of the location of an MS in universal coordinates and the accuracy of the estimate. Refers to the geographical area description in TS 23.032 [227] for the internal structure and encoding of this AVP.

7.2.95 Location-Estimate-Type AVP

The Location-Estimate-Type AVP (AVP code 1243) is of type Enumerated and contains one of the following values:

- 0 CURRENT_LOCATION
- 1 CURRENT_LAST_KNOWN_LOCATION
- 2 INITIAL_LOCATION
- 3 ACTIVATE_DEFERRED_LOCATION
- 4 CANCEL DEFERRED LOCATION

7.2.96 Location-Type AVP

The *Location-Type* AVP (AVP code 1244) is of type Grouped and indicates the type of location estimate required by the LCS client.

```
Location-Type:: = < AVP Header: 1244>

[ Location-Estimate-Type ]
[ Deferred-Location-Event-Type ]
```

7.2.97 Low-Balance-Indication AVP

The *Low-Balance-Indication* AVP (AVP code 2020) is of type Enumerated and indicates if the subscriber balance went below a designated threshold by its account. This indication can be used to advise the end user about the need to replenish his balance. It can be one of the following values:

- 0 NOT-APPLICABLE
- 1 YES

7.2.97A Low-Priority-Indicator AVP

The *Low-Priority-Indicator* AVP (AVP code 2602) is of type Enumerated and indicates if the PDN connection has a low priority, i.e. for Machine Type Communications. It can be one of the following values:

- 0 NO
- 1 YES

7.2.97B MBMS-Charged-Party AVP

The MBMS-Charged-Party AVP (AVP code 2323) is of type Enumerated and indicates which party is being charged by the CDR generated. The following values are supported:

- 0 Content Provider
- 1 Subscriber

7.2.98 MBMS-GW-Address AVP

The *MBMS-GW-Address* AVP (AVP code 2307) is of type Address and holds the IP-address. This AVP of the MBMS GW that generated the MBMS Charging ID when MBMS GW is stand-alone.

7.2.99 MBMS-Information AVP

The *MBMS-Information* AVP (AVP code 880) is of type Grouped. Its purpose is to allow the transmission of additional MBMS service specific information elements.

It has the following ABNF grammar:

```
MBMS-Information :: = < AVP Header: 880>

[ TMGI ]
[ MBMS-Service-Type ]
[ MBMS-User-Service-Type ]
[ File-Repair-Supported ]
[ Required-MBMS-Bearer-Capabilities ]
[ MBMS-2G-3G-Indicator ]
[ RAI ]

* [ MBMS-Service-Area ]
[ MBMS-Session-Identity ]
[ CN-IP-Multicast-Distribution ]
[ MBMS-GW-Address ]
[ MBMS-Charged-Party ]

* [ MSISDN ]
```

7.2.100 MBMS-User-Service-Type AVP

The *MBMS-User-Service-Type* AVP (AVP code 1225) is of type Enumerated indicates type of service the the MBMS user service that is being delivered. The following values are supported:

1 DOWNLOAD The MBMS user service of type: download.

2 STREAMING

The MBMS user service is of type: streaming.

7.2.101 Media-Initiator-Flag AVP

The *Media-Initiator-Flag* AVP (AVP code 882) is of type Enumerated and indicates which party has requested the session modification. The default value is '0' indicating the called party initiated the modification:

- 0 called party
- 1 calling party
- 2 unknown

7.2.102 Media-Initiator-Party AVP

The *Media-Initiator-Party* AVP (AVP code 1288) is of type UTF8String. Enumerated in IMS charging, it holds the address (SIP URI or Tel URI) of the party (Public User ID or Public Service ID) who initiates the media action, like adding/removing, connecting/disconnecting the media. The Media Initiator Party shall be populated with the SIP URI or Tel URI contained in the Request-URI of the outgoing request. It is use for PoC charging.

7.2.103 Message-Body AVP

The Message-Body AVP (AVP Code 889) is of type Grouped AVP and holds information about the message bodies including user-to-user data.

It has the following ABNF grammar:

```
<Message-Body>::= < AVP Header: 889 >

{ Content-Type }
{ Content-Length }
[ Content-Disposition ]
[ Originator ]
```

The message bodies shall not include the bodies' of Content-Type = "application-sdp" as these are captured in other AVPs.

7.2.104 Message-Class AVP

The Message-Class AVP (AVP code 1213) is of type Grouped.

It has the following ABNF grammar:

```
Message-Class :: = < AVP Header: 1213 >

[ Class-Identifier ]
[ Token-Text ]
```

7.2.105 Message-ID AVP

The Message-ID AVP (AVP code 1210) is of type UTF8String and holds the identification of the message being charged.

7.2.106 Message-Size AVP

The *Message-Size* AVP (AVP code 1212) is of type Unsigned32. For MMS, it holds the total size in bytes of the MM calculated according to TS 23.140 [208]. For SMS, it holds the total size in octets of SM including any user data header.

7.2.107 Message-Type AVP

The *Message-Type* AVP (AVP code 1211) is of type Enumerated and holds the type of the message according to the MMS transactions e.g. submission, delivery. The following values are defined and are as specified in MMS Encapsulation [209]:

- 1 m-send-req
- 2 m-send-conf
- 3 m-notification-ind
- 4 m-notifyresp-ind
- 5 m-retrieve-conf
- 6 m-acknowledge-ind
- 7 m-delivery-ind
- 8 m-read-rec-ind
- 9 m-read-orig-ind
- 10 m-forward-req
- 11 m-forward-conf
- 12 m-mbox-store-conf
- 13 m-mbox-view-conf
- 14 m-mbox-upload-conf
- 15 m-mbox-delete-conf

7.2.108 MM-Content-Type AVP

The *MM-Content-Type* AVP (AVP code 1203) is of type Grouped and indicates the overall content type of the MM content and includes information about all the contents of an MM.

It has the following ABNF grammar:

7.2.109 MMBox-Storage-Requested AVP

The MMBox-Storage-Requested AVP (AVP code 1248) is of type Enumerated and indicates whether an MMBoxstorage has been requested by the originator MMS User Agent or not. The values for whether an MMBox Storage was requested are:

- 0 No
- 1 Yes

7.2.110 MMS-Information AVP

The MMS-Information AVP (AVP code 877) is of type Grouped. Its purpose is to allow the transmission of additional MMS service specific information elements.

It has the following ABNF grammar:

```
MMS-Information :: =
                            < AVP Header: 877>
                            [ Originator-Address ]
                           * [ Recipient-Address ]
                            [ Submission-Time ]
                            [ MM-Content-Type ]
                            [ Priority ]
                            [ Message-ID ]
                            [ Message-Type ]
                            [ Message-Size ]
                            [ Message-Class ]
                            [ Delivery-Report-Requested ]
                            [ Read-Reply-Report-Requested ]
                            [ MMBox-Storage-Requested ]
                            [ Applic-ID ]
                            [ Reply-Applic-ID ]
                            [ Aux-Applic-Info ]
                            [ Content-Class ]
                            [ DRM-Content ]
                            [ Adaptations ]
                            [VASP-Id]
                            [VAS-Id]
```

7.2.111 MMTel-Information AVP

The MMTel-Information AVP (AVP code 2030) is of type Grouped. Its purpose is to allow the transmission of additional MMtel service specific information elements. It holds MMTel supplementary services invoked during MMTel service.

It has the following ABNF grammar:

```
MMTel-Information :: = < AVP Header: 2030>

* [ Supplementary-Service]
```

7.2.111AMMTel-SService-Type AVP

The *MMTel-SService-Type* AVP (AVP Code 2031) is of type Unsigned32 and identifies the type of MMTel supplementary service. The following values are defined:

- Originating Identification Presentation (OIP)
- 1 Originating Identification Restriction (OIR)
- 2 Terminating Identification Presentation (TIP)
- 3 Terminating Identification Restriction (TIR)
- 4 Communication HOLD (HOLD)
- 5 Communications Barring (CB)
- 6 Communication Diversion (CDIV)
- 8 Communication Waiting (CW)
- 9 Message Waiting Indication (MWI)
- 10 Conference (CONF)
- 11 Flexible Alerting (FA)
- 12 Completion of Communication to Busy Subscriber (CCBS)
- 13 Completion of Communications on No Reply (CCNR)
- 14 Malicious Communication Identification (MCID)

- 15 Customized Alerting Tone (CAT)
- 16 Closed User Group (CUG)
- 17 Personal Network management (PNM)
- 18 Customized Ringing Signal (CRS)
- 19 Advice of Charge (AoC)
- 20 Explicit Communication Transfer (ECT)

Values ≥ 1024 are reserved for specific Network/Manufacturer supplementary services variants.

7.2.111BMSC-Address AVP

The MSC-Address AVP (AVP code 3417) is type OctetString and contains the international E.164 address of the MSC that generated the network call reference number. It is encoded as a TBCD-string. See TS 29.002 [232] for encoding of TBCD-strings. This AVP does not include leading indicators for the nature of address and the numbering plan; it contains only the TBCD-encoded digits of the address.

7.2.111C MTC-IWF-Address AVP

The *MTC-IWF-Address* AVP (AVP code 3406) is of type Address and holds the address of MTC-IWF for Machine Type Communication, defined in TS 29.337 [231].

7.2.111D Neighbour-Node-Address AVP

The *Neighbour-Node-Address* AVP (AVP code 2705) is of type Address and holds the control plane IP address of the neighbouring network contact point that handles the service request in case of interconnection and roaming.

7.2.112 Next-Tariff AVP

The *Next-Tariff* AVP (AVP code 2057) is of type Grouped and holds tariff information. The Tariff is a formula for cost calculation given the *Used-Service-Unit* AVP. The calculated cost is given in the *Currency-Code* AVP. The formula sums all the rating elements and multiplies the sum by the *Scale-Factor* AVP.

It has the following ABNF grammar:

```
Next-Tariff :: = < AVP Header: 2057 >

[ Currency-Code ]
    [ Scale-Factor ]
    * [ Rate-Element ]
```

7.2.112ANNI-Information AVP

The NNI-Information AVP (AVP code 2703) is of type Grouped and holds information about the NNI used for interconnection and roaming.

```
NNI-Information :: = < AVP Header: 2703>

[ Session-Direction ]
        [ NNI-Type ]
        [ Relationship-Mode ]
        [ Neighbour-Node-Address ]
```

7.2.112BNNI-Type AVP

The *NNI-Type* AVP (AVP code 2704) is of type Enumerated and indicates whether the type of used NNI is non-roaming, roaming without loopback routing or roaming with loopback routing. It has the following values:

- 0 non-roaming
- 1 roaming without loopback
- 2 roaming with loopback

7.2.113 Node-Functionality AVP

The *Node-Functionality* AVP (AVP code 862) is of type Enumerated and includes the *functionality* identifier of the *node*. The functionality identifier can be one of the following:

- 0 S-CSCF
- 1 P-CSCF
- 2 I-CSCF
- 3 MRFC
- 4 MGCF
- 5 BGCF
- 6 AS
- 7 IBCF
- 8 S-GW
- 9 P-GW
- 10 HSGW
- 11 E-CSCF
- 12 MME
- **13 TRF**
- 14 TF
- 15 ATCF
- 16 Proxy Function
- 17 ePDG

7.2.114 Node-Id AVP

The *Node-Id* AVP (AVP code 2064) is of type UTF8String and includes an optional, operator configurable identifier string for the node.

7.2.115 Number-Of-Diversions AVP

The *Number-of-Diversions* AVP (AVP Code 2034) is of type Unsigned32 and holds the number of diversions related to a CDIV service. When counting the number of diversions, all types of diversion are included.

7.2.116 Number-Of-Messages-Sent AVP

The *Number-Of-Messages-Sent* AVP (AVP code 2019) is of type Unsigned32 and indicates the number of SMSs sent: by the IMS application or total number of SMS when concatenated short message, if applicable.

7.2.117 Number-Of-Participants AVP

The *Number-Of-Participants* AVP (AVP code 885) is of type Unsigned32 and holds the number of invited parties of the multi-party session when included in the initial charging request message, e.g. in PoC, CONFerence and SIMPLE IM. When included in interim / update charging messages, it indicates the number of parties who are currently attached in the session at the time the interim / update messages are sent.

NOTE: The information to populate this field may be obtained from the TBCP-Talk-Burst-Grant message in PoC case. The information to populate this field may be obtained from the Diameter Accounting Request message in MMTel CONF Charging.

7.2.118 Number-Of-Received-Talk-Bursts AVP

The Number-Of-Received-Talk-Bursts AVP (AVP code 1282) is of type Unsigned32 and holds the number of the received talk bursts.

7.2.119 Number-Of-Talk-Bursts AVP

The Number-Of-Talk-Bursts AVP (AVP code 1283) is of type Unsigned 32 and holds the number of the sent talk bursts.

7.2.120 Number-Portability-Routing-Information AVP

The *Number-Portability-Routing-Information* AVP (AVP code 2024) is of type UTF8String and holds information on routing number received by S-CSCF during number portability look-up (ENUM/DNS). This information is sent over SIP in the Requested URI header.

7.2.121 Offline-Charging AVP

The Offline-Charging AVP (AVP code 1278) is a grouped AVP, which is used to set the parameters required to control offline charging.

It has the following ABNF grammar:

```
Offline-Charging ::= < AVP Header:1278 >

[ Quota-Consumption-Time ]
[ Time-Quota-Mechanism ]
[ Envelope-Reporting ]

* [ Multiple-Services-Credit-Control ]

* [ AVP ]
```

At most one of Quota-Consumption-Time AVP or Time-Quota-Mechanism AVP shall be present, if individual instances are not included within the Multiple-Services-Credit-Control AVP.

The Multiple-Services-Credit-Control AVPs, if present, shall contain the Rating-Group AVP to identify the category, optionally one of Quota-Consumption-Time AVP and Time-Quota-Mechanism AVP, and optionally the Envelope-Reporting AVP.

Any values specified in the Offline-Charging AVP take precedence over the configured defaults. The values of the parameters specified at Multiple-Services-Credit-Control level take precedence over the values specified directly at Offline-Charging level. If neither Quota-Consumption-Time AVP nor Time-Quota-Mechanism AVP is included in the Multiple-Services-Credit-Control AVP, then the general reporting requirements dictated by the Quota-Consumption-Time AVP or Time-Quota-Mechanism AVP and Envelope-Reporting AVP directly within the Offline-Charging AVP shall apply.

7.2.122 Online-Charging-Flag AVP

The *Online-Charging-Flag* AVP (AVP code 2303) is of type Enumerated and indicates the Online Charging Request was sent based on the provided ECF address from the SIP P-header "P-Charging-Function-Addresses". It has the following values:

- 0 ECF address not provided
- 1 ECF address provided

7.2.123 Originating-IOI AVP

The *Originating-IOI* AVP (AVP code 839) is of type UTF8String (alphanumeric string) and holds the Inter Operator Identifier (IOI) for the originating network as generated by the IMS Network Element which takes responsibility for populating this parameter [404] in a SIP request as described in TS 24.229 [202]. The Originating IOI contains the following values:

Type 1 IOI

- IOI of the visited network where the P-CSCF is located for SIP requests directed to the S-CSCF when initiated by the served user
- IOI of the home network where the S-CSCF is located for SIP requests directed to the TRF in the visited network when "VPLMN routing" is applied in a Roaming Architecture for Voice over IMS with Local breakout.
- IOI of the home network where the S-CSCF is located for SIP requests directed to the visited network P-CSCF when terminated at the served user..

Type 2 IOI

- IOI of the home network of the originating end user where the S-CSCF is located in case a session is initiated from the IMS. In case of redirection by the S-CSCF, Originating-IOI AVP indicates the terminating party's network operator from which the session is redirected.
- IOI of the visited network when "VPLMN routing" is applied in a Roaming Architecture for Voice over IMS with Local breakout.
- IOI of the originating network where the MGCF is located in case a session is initiated from the PSTN toward the IMS.

Type 3 IOI

- IOI of the home network (originating side or terminating side) where the S-CSCF is located when forwarding a SIP request as described in TS 24.229 [202] to an AS (proxy, terminating UA or redirect server or B2BUA).
- IOI of the service provider network where the AS is located when an AS (originating UA or B2BUA) initiates a SIP request as described in TS 24.229 [202].

For further details on the Type 1, Type 2 and Type 3 IOIs, please refer to TS 32.240 [1].

7.2.124 Originator AVP

The *Originator* AVP (AVP code 864) is of type Enumerated and indicates the originating party of the message body. The following values are defined:

- 0 Calling Party
- 1 Called Party

7.2.125 Originator-Address AVP

The Originator-Address AVP (AVP code 886) is of type Grouped. Its purpose is to identify the originator of a message.

7.2.126 Originator-Interface AVP

The *Originator-Interface* AVP (AVP code 2009) is the group AVP which contains information related to the Interface on which the message originated.

It has the following ABNF grammar:

7.2.127 Originator-Received-Address AVP

The *Originator-Received-Address* AVP (AVP code 2027) is of type Grouped. Its purpose is to identify the originator of a message with the original, unmodified address information as received before any address manipulations has taken place in the entity generating the charging information. This field allows correlation of address information with information generated by other nodes in the message flow.

It has the following ABNF grammar:

7.2.128 Originator-SCCP-Address

The *Originator-SCCP-Address* AVP (AVP code 2008) is of type Address. It is the "SCCP calling address" used by the messaging node when receiving a message. This is usually the address of the MSC or SGSN/Serving Node that was serving the UE when it submitted the message. It contains either a Point Code (ISPC) or a Global Title, where Global Title represents an E.164 number. The Address Type discriminator in RFC 3588 [401] is set to value 8, E.164, and the address information is UTF8 encoded.

7.2.128AOutgoing-Session-Id AVP

The *Outgoing-Session-Id* AVP (AVP code 2320) is of type UTF8String and holds the outgoing session identifier for an AS acting as B2BUA. For a SIP session the Outgoing-Session-Id AVP contains the SIP Call ID of the outgoing leg, as defined in RFC 3261 [405].

7.2.129 Outgoing-Trunk-Group-ID AVP

The Outgoing-Trunk-Group-ID AVP (AVP code 853) is of type UTF8String and identifies the outgoing PSTN leg.

7.2.130 Participants-Involved AVP

The *Participants-Involved* AVP (AVP code 887) is of type UTF8String and holds the list of address (Public User ID: SIP URI, Tel URI, MSISDN) of the parties who are involved into the PoC session.

7.2.131 Participant-Group AVP

The *Participant-Group* AVP (AVP code 1260) is of type Grouped and holds detailed information, e.g. the address (Public User ID: SIP URI, Tel URI, MSISDN), the access priority parameters, etc, of the party who is involved into the PoC session.

It has the following ABNF grammar:

7.2.132 Participant-Access-Priority AVP

Participant-Access-Priority AVP (AVP code 1259) is of type Enumerated. It is a subfield of Participants-Group AVP to indicate the priority level for users when initiating a new PoC session or participating in a PoC session. The AVP may take the values as follows:

- 1 Pre-emptive priority:
 - The highest level priority. A request with pre-emptive priority SHALL cause the current other requests to be revoked immediately, unless they are also with pre-emptive priority
- 2 High priority: Lower than Pre-emptive priority
- 3 Normal priority: Normal level. Lower than High priority
- 4 Low priority: Lowest level priority

7.2.133 Participant-Action-Type AVP

The *Participant-Action-Type* AVP (AVP code 2049) is of type Enumerated and holds the participant's action type during the conference for Billing Domain's information. The following values are defined according to TS 24.605 [219]:

- 0 CREATE_CONF
- 1 JOIN CONF
- 2 INVITE_INTO_CONF
- 3 QUIT_CONF

7.2.134 Void

7.2.135 Void

7.2.136 PDN-Connection-Charging-ID AVP

The *PDN-Connection-Charging-ID* AVP (AVP code 2050) is of type Unsigned32 and contains the charging identifier to identify different records belonging to same PDN connection. This field includes Charging Id of first IP-CAN bearer activated within the PDN connection. Together with P-GW address this uniquely identifies the PDN connection for charging.

Coding of this AVP is same as 3GPP-Charging-Id coding described in TS 29.061 [207].

7.2.137 PDP-Address AVP

The *PDP-Address* AVP (AVP code 1227) is of type Address and holds the IP-address associated with the IP CAN bearer session (PDP context / PDN connection). The PDP-Address-Prefix-Length AVP needs not be available for IPv6 typed IP-address prefix length of 64 bits.

7.2.137APDP-Address-Prefix-Length AVP

The *PDP-Address-Prefix-Length* AVP (AVP code 2606) is of type Unsigned32 and contains the prefix length of an IPv6 typed PDP-Address AVP. The omission of this AVP for an IPv6 typed IP address implicitly means prefix length of 64 bits, as in this case the 64 bit prefix length default shall be assumed.

7.2.138 PDP-Context-Type AVP

The *PDP-Context-Type* AVP (AVP code 1247) is of type Enumerated and indicates the type of a PDP context. The values for requested are:

- 0 Primary
- 1 Secondary

This AVP shall only be present in the CCR[Initial].

7.2.139 PoC-Change-Condition AVP

The *PoC-Change-Condition* AVP (AVP code 1261) is of type Enumerated and contains the reason for closing a container and the addition of a new container. The AVP may take the following values:

- 0 ServiceChange
- 1 VolumeLimit
- 2 TimeLimit
- 3 NumberofTalkBurstLimit
- 4 NumberofActiveParticipants
- 5 TariffTime

7.2.140 PoC-Change-Time AVP

The *PoC-Change-Time* AVP (AVP code 1262) is of type Time and is a time stamp that defines the moment when a container is closed or the CDR is closed.

7.2.141 PoC-Controlling-Address AVP

The *PoC-Controlling-Address* AVP (AVP code 858) is of type UTF8String and identifies the PoC server performing the controlling function for the associated PoC session.

7.2.142 PoC-Event-Type AVP

The *PoC-Event-Type* AVP (AVP code 2025) is of type Enumerated and indicates PoC session unrelated charging event. The AVP may take the values as follows:

- 0 Normal:
- 1 Instant Ppersonal Aalert event;
- 2 PoC Group Advertisement event;
- 3 Early Ssession Setting-up event;
- 4 PoC Talk Burst

7.2.143 PoC-Group-Name AVP

The *PoC-Group-Name* AVP (AVP code 859) is of type UTF8String and identifies a group. Included if the session is a pre-arranged group session or a chat group session. It can be used for PoC and OMA SIMPE IM Charging, or other applications.

7.2.144 PoC-Information AVP

The PoC-*Information* AVP (AVP code 879) is of type Grouped. Its purpose is to allow the transmission of additional PoC service specific information elements.

It has the following ABNF grammar:

```
PoC-Information :: = < AVP Header: 879>

[ PoC-Server-Role ]
[ PoC-Session-Type ]
[ PoC-User-Role ]
[ PoC-Session-Initiation-type ]
[ PoC-Event-Type ]
[ Number-Of-Participants ]

* [ Participants-Involved ]

* [ Participant-Group ]

* [ Talk-Burst-Exchange ]
[ PoC-Controlling-Address ]
[ PoC-Group-Name ]
[ PoC-Session-Id ]
[ Charged-Party ]
```

NOTE: In the ABNF definition of PoC-Information AVP, the Participants-Involved AVP is kept only for backward compatibility with Releases before the 3GPP Release 7.

7.2.145 PoC-Server-Role AVP

The *PoC-Server-Role* AVP (AVP code 883) is of type Enumerated and specifies the role of the PoC server. The identifier can be one of the following:

- 0 Participating PoC Server
- 1 Controlling PoC Server

7.2.146 PoC-Session-Id AVP

The *PoC-Session-Id* AVP (AVP code 1229) is of type UTF8String. It uniquely identifies an end-to-end PoC session and may be used for correlation between charging information generated by participating and controlling PoC functions. This information is obtained from the "Contact" header of the SIP message received from the controlling PoC function.

NOTE: The PoC-Session-Id may not be available in the initial charging interactions for the PoC session.

7.2.147 PoC-Session-Initiation-Type AVP

The PoC-Session-Initiation-Type AVP (AVP code 1277) is of type Enumerated and specifies the type of the PoC session initiation. The identifier can be one of the following:

- 0 Pre-established
- 1 On-demand

7.2.148 PoC-Session-Type AVP

The *PoC-Session-Type* AVP (AVP code 884) is of type Enumerated and specifies the type of the PoC session. The identifier can be one of the following, refer Appendix C.5.1 in OMA PoC Control Plane specification [211]:

- 0 1 to 1 PoC session
- 1 Chat PoC group session
- 2 Pre-arranged PoC group session
- 3 Ad-hoc PoC group session

7.2.149 PoC-User-Role AVP

The *PoC-User-Role* AVP (AVP code 1252) is of type Grouped. It specifies the role(s) related information of the PoC User that participating in the PoC Session.

It has the following grammar:

```
PoC-User-Role :: = <AVP header: 1252>

[ PoC-User-Role-Ids ]

[ PoC-User-Role-info-Units ]
```

7.2.150 PoC-User-Role-IDs AVP

The PoC-User-Role-IDs AVP (AVP code 1253) is of type UTF8String and identifies the PoC user role.

7.2.151 PoC-User-Role-info-Units AVP

The *Poc-User-Role-info-Units* (AVP code 1254) is of type Enumerated and specify the role type details of PoC users. The identifier can be one of the following:

- 1 Moderator
- 2 Dispatcher
- 3 Session-Owner
- 4 Session-Participant

7.2.152 Positioning-Data AVP

The *Positioning-Data* AVP (AVP code 1245) is of type UTF8String and indicates the usage of each positioning method that was attempted to determine the location estimate either successfully or unsuccessfully.

7.2.153 Preferred-AoC-Currency AVP

The *Preferred-AoC-Currency* AVP (AVP code 2315) is of type Unsigned32 and indicates the preferred currency code that the AoC function would like to get the AoC information. It is specified by using the numeric values defined in the ISO 4217 standard, refer RFC 4006 [402].

7.2.154 Priority AVP

The *Priority* AVP (AVP code 1209) is of type Enumerated and the priority (importance) of the message if specified. For SMS Charging the value "low" is not applicable. The values are:

- 0 Low
- 1 Normal
- 2 High

7.2.155 PS-Append-Free-Format-Data AVP

The *PS-Append-Free-Format-Data* AVP (AVP code 867) is of type enumerated and indicates if the information sent in the PS-Free-Format-Data AVP shall be appended to the PS-free-format-data stored for the online-session. The following values are defined:

O 'Append' If this AVP is present and indicates 'Append', the P-GW shall append the received PS free format data to the PS free format data stored for the online charging session.

1 'Overwrite' If this AVP is absent or in value 'Overwrite', the P-GW shall overwrite all PS free format data already stored for the online charging session.

The P-GW shall ignore this AVP if no PS free format data is stored for the online charging session.

7.2.156 PS-Free-Format-Data AVP

The PS-Free-Format-Data AVP (AVP code 866) is of type OctectString and holds online charging session specific data.

7.2.157 PS-Furnish-Charging-Information AVP

The *PS-Furnish-Charging-Information* AVP (AVP code 865) is of type Grouped. Its purpose is to add online charging session specific information, received via the Ro reference point, onto the Rf reference point in order to facilitate its inclusion in CDRs. This information element may be received in a CCA message via the Ro reference point. In situations where online and offline charging are active in parallel, the information element is transparently copied into an ACR to be sent on the Rf reference point.

```
PS-Furnish-Charging-Information :: = < AVP Header: 865>

{ 3GPP-Charging-Id }
{ PS-Free-Format-Data }

[ PS-Append-Free-Format-Data ]
```

7.2.158 PS-Information AVP

The *PS-Information* AVP (AVP code 874) is of type Grouped. Its purpose is to allow the transmission of additional PS service specific information elements.

It has the following ABNF grammar:

```
PS-Information :: = < AVP Header: 874>
                  [3GPP-Charging-Id]
                  [ PDN-Connection-Charging-ID ]
                   [ Node-Id ]
                   [3GPP-PDP-Type]
                 * [ PDP-Address ]
                  [PDP-Address-Prefix-Length]
                  [ Dynamic-Address-Flag ]
                  [ Dynamic-Address-Flag-Extension ]
                  [ QoS-Information ]
                  * [ SGSN-Address ]
                  * [ GGSN-Address ]
                  * [ TDF-IP-Address ]
                  * [SGW-Address]
                  * [ ePDG-Address ]
                  [ CG-Address ]
                   [Serving-Node-Type]
                   [ SGW-Change ]
                   [ 3GPP-IMSI-MCC-MNC ]
                   [ IMSI-Unauthenticated-Flag ]
                   [ 3GPP-GGSN-MCC-MNC ]
                   [3GPP-NSAPI]
                   [ Called-Station-Id ]
                   [3GPP-Session-Stop-Indicator]
                   [ 3GPP-Selection-Mode ]
                   [ 3GPP-Charging-Characteristics ]
                   [ Charging-Characteristics-Selection-Mode ]
                   [ 3GPP-SGSN-MCC-MNC ]
                   [ 3GPP-MS-TimeZone ]
                   [ Charging-Rule-Base-Name ]
                   [ ADC-Rule-Base-Name ]
                   [ 3GPP-User-Location-Info ]
                   [ User-Location-Info-Time ]
                   [ User-CSG-Information ]
                   [ Presence-Reporting-Area-Information ]
                   [ 3GPP2-BSID ]
                   [TWAN-User-Location-Info]
                   [ 3GPP-RAT-Type ]
                   [ PS-Furnish-Charging-Information ]
                   [ PDP-Context-Type ]
                   [ Offline-Charging ]
                 * [ Traffic-Data-Volumes ]
                 * [ Service-Data-Container ]
                   [ User-Equipment-Info ]
                   [Terminal-Information]
                   [Start-Time]
                   [Stop-Time]
                   [ Change-Condition ]
                   [ Diagnostics ]
                   [Low-Priority-Indicator]
                   [ MME-Number-for-MT-SMS ]
```

[MME-Name]

[MME-Realm]
[Logical-Access-ID]
[Physical-Access-ID]
[Fixed-User-Location-Info]
[CN-Operator-Selection-Entity]

7.2.159 Quota-Consumption-Time AVP

The *Quota-Consumption-Time* AVP (AVP code 881) is of type Unsigned32 and contains an idle traffic threshold time in seconds. This AVP may be included within the Multiple-Services-Credit-Control AVP when this AVP also contains a Granted-Service-Units AVP containing a CC-Time AVP (i.e. when the granted quota is a time quota).

7.2.160 Quota-Holding-Time AVP

The *Quota-Holding-Time* AVP (AVP code 871) is of type Unsigned32 and contains the quota holding time in seconds. The client shall start the quota holding timer when quota consumption ceases. This is always when traffic ceases, i.e. the timer is re-started at the end of each packet. The Credit-Control Client shall deem a quota to have expired when no traffic associated with the quota is observed for the value indicated by this AVP. The timer is stopped on sending a CCR and re-initialised on receiving a CCA with the previous used value or a new value of Quota-Holding-Time if received.

This optional AVP may only occur in a CCA command. It is contained in the Multiple-Services-Credit-Control AVP. It applies equally to the granted time quota and to the granted volume quota.

A Quota-Holding-Time value of zero indicates that this mechanism shall not be used. If the Quota-Holding-Time AVP is not present, then a locally configurable default value in the client shall be used.

7.2.161 Rate-Element AVP

The *Rate-Element* AVP (AVP code 2058) is of type Grouped and holds simple rate element of one dimension. Possible dimensions are the CC-Unit-Type.

Example: *CC-Unit-Type* AVP TIME, *Unit-Value* AVP 6 and *Unit-Cost* AVP 10 with *Exponent* AVP 2 should read: 10 cents per 6 seconds time. The currency is context dependent.

IF CC-Unit-Type AVP is MONEY, this is a fixed fee and Unit-Value is ignored.

It has the following ABNF grammar:

```
Rate-Element :: = < AVP Header: 2058 >

{ CC-Unit-Type }
    [ Charge- Reason-Code ]
    [ Unit-Value ]
    [ Unit-Cost ]
    [ Unit-Quota-Threshold ]
```

7.2.162 Read-Reply-Report-Requested AVP

The *Read-Reply-Report-Requested* AVP (AVP code 1222) is of type Enumerated and indicates whether a read reply report has been requested by the originator MMS User Agent or not. The values for whether a report was requested are:

0 No 1 Yes

7.2.163 Void

7.2.164 Real-Time-Tariff-Information AVP

The *Real-Time-Tariff-Information* AVP (AVP code 2305) is of type Grouped and holds the tariff information received in real time according to TS 29.658 [222] in the SIP signalling.

It has the following ABNF grammar:

```
< Real-Time-Tariff-Information > :: = < AVP Header: 2305 >

[ Tariff-Information ]

[ Tariff-XML ]
```

7.2.164AReason-Header AVP

The *Reason-Header* AVP (AVP code 3401) is of type UTF8String and contains the content of the Reason-header in the SIP BYE and CANCEL. It may contain multiple entries if there are multiple Reason headers within a SIP BYE or CANCEL.

7.2.165 Received-Talk-Burst-Time AVP

The Received-Talk-Burst-Time AVP (AVP code 1284) is of type Unsigned32 and holds the duration in seconds of the received talk bursts.

7.2.166 Received-Talk-Burst-Volume AVP

The *Received-Talk-Burst-Volume* AVP (AVP code 1285) is of type Unsigned32 and holds the volume in bytes of the received talk bursts.

7.2.167 Recipient-Address AVP

The Recipient-Address AVP (AVP code 1201) is of type Grouped. Its purpose is to identify the recipient of a message.

7.2.168 Recipient-Info AVP

The *Recipient-Info* AVP (AVP code 2026) is of type Grouped. Its purpose is to group information associated with a recipient. and contains the list of Recipient addresses of the message.

It has the following ABNF grammar:

```
Recipient-Info :: = < AVP Header: 2026 >

[ Destination-Interface ]

* [ Recipient-Address ]

* [ Recipient-Received-Address ]

[ Recipient-SCCP-Address ]

[ SM-Protocol-ID ]
```

NOTE 1: This Recipient-Info AVP allows charging for messages with multiple recipients by repeating this AVP for every recipient. The Recipient-Info AVP unambigiously associates the grouped information to one specific recipient.

NOTE 2: The SM-Protocol-ID AVP only relates to the recipient when charging MT SMS messages as specified in TS 23.040 [216].

7.2.169 Recipient-Received-Address AVP

The *Recipient-Received-Address* AVP (AVP code 2028) is of type Grouped. Its purpose is to identify the recipient of a message with the original, unmodified address information as received before any address manipulations has taken place in the entity generating the charging information. This field allows correlation of address information with information generated by other nodes in the message flow.

It has the following ABNF grammar:

7.2.170 Recipient-SCCP-Address

The *Recipient-SCCP-Address* AVP (AVP code 2010) is of type Address. It is the "SCCP called address" used by the messaging node when delivering the message. This is usually the address of the MSC or SGSN/Serving Node that is serving the UE when it delivers the message. It contains a Global Title, where Global Title represents an E.164 number, and possibly a Point Code (ISPC). The AddressType discriminator in RFC 3588 [401] is set to value 8, E.164, and the address information is UTF8 encoded.

7.2.171 Refund-Information AVP

The *Refund-Information* AVP (AVP code 2022) is of type OctetString and it conveys relevant information for the OCS application relative to refund mechanism. When refund mechanism is implemented in the OCS this AVP may be included in the CCA of the previous IEC. This AVP shall be used by the CTF in case of a refund scenario and thus shall be included in the CCR for refund if previously received in CCA for IEC.

7.2.171ARelationship-Mode AVP

The *Relationship-Mode* AVP (AVP code 2706) is of type Enumerated and indicates whether the other functional entity (e.g. contact point of the neighbouring network) is regarded as part of the same trust domain. It has the following values:

```
0 trusted
```

1 non-trusted

7.2.171BRelated-IMS-Charging-Identifier AVP

The *Related-IMS-Charging-Identifier* AVP (AVP code 2711) is of type UTF8String and holds the Related IMS Charging Identifier (ICID) as generated by the Enhanced MSC Server or the P-CSCF for the target access leg of an SRVCC access transfer.

7.2.171C Related-IMS-Charging-Identifier-Node AVP

The *Related-IMS-Charging-Identifier-Node* AVP (AVP code 2712) is of type Address and holds the identifier of the Enhanced MSC Server or the P-CSCF that generated the Related IMS Charging Identifier (ICID).

7.2.172 Remaining-Balance AVP

The *Remaining-Balance* AVP (AVP code 2021) is of type Grouped and provides information about the remaining account balance of the subscriber.

It has the following ABNF grammar:

```
Remaining-Balance :: = < AVP Header: 2021 > 
{ Unit-Value } 
{ Currency-Code }
```

7.2.173 Reply-Applic-ID AVP

The *Reply-Applic-ID* AVP (AVP code 1223) is of type UTF8String and holds the identifier of a "reply path", i.e. the identifier of the application to which delivery reports, read-reply reports and reply-MMs are addressed.

7.2.174 Reply-Path-Requested AVP

The Reply-Path-Requested AVP (AVP code 2011) is of type Enumerated. The possible values are:

- 0 No Reply Path Set
- 1 Reply path Set

7.2.175 Reporting-Reason AVP

The *Reporting-Reason* AVP (AVP code 872) is of type Enumerated and specifies the reason for usage reporting for one or more types of quota for a particular category. It can occur directly in the Multiple-Services-Credit-Control AVP, or in the Used-Service-Units AVP within a CCR command reporting credit usage. It shall not be used at command level. It shall always and shall only be sent when usage is being reported. The following values are defined for the Reporting-Reason AVP:

0 THRESHOLD

This value is used to indicate that the reason for usage reporting of the particular quota type indicated in the Used-Service-Units AVP where it appears is that the threshold has been reached.

1 OHT

This value is used to indicate that the reason for usage reporting of all quota types of the Multiple-Service-Credit-Control AVP where its appears is that the quota holding time specified in a previous CCA command has been hit (i.e. the quota has been unused for that period of time).

2 FINAL

This value is used to indicate that the reason for usage reporting of all quota types of the Multiple-Service-Credit-Control AVP where its appears is that a service termination has happened, e.g. PDP context, IP CAN bearer termination or service data flow termination.

3 QUOTA EXHAUSTED

This value is used to indicate that the reason for usage reporting of the particular quota type indicated in the Used-Service-Units AVP where it appears is that the quota has been exhausted.

4 VALIDITY TIME

This value is used to indicate that the reason for usage reporting of all quota types of the Multiple-Service-Credit-Control AVP where its appears is that the credit authorization lifetime provided in the Validity-Time AVP has expired.

5 OTHER_QUOTA_TYPE

This value is used to indicate that the reason for usage reporting of the particular quota type indicated in the Used-Service-Units AVP where it appears is that, for a multi-dimensional quota, one reached a trigger condition and the other quota is being reported.

6 RATING CONDITION CHANGE

This value is used to indicate that the reason for usage reporting of all quota types of the Multiple-Service-Credit-Control AVP where its appears is that a change has happened in some of the rating conditions that were previously armed (through the Trigger AVP, e.g. QoS, Radio Access Technology,...). The specific conditions that have changed are indicated in an associated Trigger AVP.

7 FORCED REAUTHORISATION

This value is used to indicate that the reason for usage reporting of all quota types of the Multiple-Service-Credit-Control AVP where its appears is that it is there has been a Server initiated re-authorization procedure, i.e. receipt of RAR command

8 POOL EXHAUSTED

This value is used to indicate that the reason for usage reporting of the particular quota type indicated in the Used-Service-Units AVP where it appears is that granted units are still available in the pool but are not sufficient for a rating group using the pool.

The values QHT, FINAL, VALIDITY_TIME, FORCED_REAUTHORISATION, RATING_CONDITION_CHANGE apply for all quota types and are used directly in the Multiple-Services-Credit-Control AVP, whereas the values THRESHOLD, QUOTA_EXHAUSTED and OTHER_QUOTA_TYPE apply to one particular quota type and shall occur only in the Used-Service-Units AVP. The value POOL_EXHAUSTED apply to all quota types using the credit pool and occurs in the Used-Service-Units AVP. It may optionally occur in the Multiple-Services-Credit-Control AVP if all quota types use the same pool.

When the value RATING_CONDITION_CHANGE is used, the Trigger AVP shall also be included to indicate the specific events which caused the re-authorization request.

7.2.176 Requested-Party-Address AVP

The *Requested-Party-Address* AVP (AVP code 1251) is of type UTF8 String. In IMS it holds the address (SIP URI or Tel URI) of the party (Public User ID or Public Service ID) to whom the SIP transaction was originally posted. The Requested Party Address shall be populated with the SIP URI or Tel URI contained in the Request-URI of the incoming request. This field is only present if different from the Called Party Address parameter.

For VCS charging, it holds the address (SIP URI or Tel URI) which identifies the party to which a voice call is destined before processing by the Proxy Function. It is converted from the circuit-switched Called Party BCD Number as per TS 29.163 [234] for the Request-URI header. This is included only for a mobile originating call.

7.2.177 Role-Of-Node AVP

The *Role-Of-Node* AVP (AVP code 829) is of type Enumerated and specifies whether the IMS node (except the MRFC) is serving the calling or the called party or the VCS node is serving the calling, called, or forwarding party. The identifier can be one of the following:

0 ORIGINATING ROLE

The node is applying an originating role, serving the calling party.

1 TERMINATING ROLE

The node is applying a terminating role, serving the called party.

2 FORWARDING_ROLE

The node is applying a originating role, serving the forwarding party.

7.2.177ARoute-Header-Received AVP

The *Route-Header-Received* AVP (AVP code 3403) is of type UTF8String and includes the information in the topmost route header in a received initial SIP INVITE or non-session related SIP MESSAGE request.

7.2.177BRoute-Header-Transmitted AVP

The *Route-Header-Transmitted* AVP (AVP code 3404) is of type UTF8String and includes the information in the route header representing the destination in a transmitted initial SIP INVITE or non-session related SIP MESSAGE request.

7.2.178 Scale-Factor AVP

The Scale-Factor AVP (AVP code 2059) is of type Grouped and holds simple multiplication factor in the same format as Unit-Value.

It has the following ABNF grammar:

```
Scale-Factor :: = < AVP Header: 2059 >

{ Value-Digits }

[ Exponent ]
```

7.2.179 SDP-Answer-Timestamp AVP

The SDP-Answer-Timestamp AVP (AVP code 1275) is of type Time and holds the time in UTC format of the response to the SDP offer.

7.2.180 SDP-Media-Component AVP

The SDP-Media-Component AVP (AVP code 843) is of type Grouped and contains information about media used for a IMS session.

It has the following ABNF grammar:

NOTE: When populating the SDP-Media-Component, either the 3GPP-Charging-ID or the Access-Network-Charging-Identifier-Value should be present but not both. The 3GPP-Charging-ID is expected to be used for 3GPP defined IP-CANS (e.g. GPRS) while the Access-Network-Charging-Identifier-Value is used for non-3GPP defined IP-CANs.

7.2.181 SDP-Media-Description AVP

The *SDP-Media-Description* AVP (AVP code 845) is of type UTF8String and holds the content of an "attribute-line" (i=, c=, b=, k=, a=, etc.) related to a media component, as described in RFC 4566 [406]. The attributes are specifying the media described in the SDP-Media-Name AVP.

7.2.182 SDP-Media-Name AVP

The SDP-Media-Name AVP (AVP code 844) is of type UTF8String and holds the content of a "m=" line in the SDP data.

7.2.183 SDP-Offer-Timestamp AVP

The SDP-Offer-Timestamp AVP (AVP code 1274) is of type Time and holds the time in UTC format of the SDP offer.

7.2.184 SDP-Session-Description AVP

The SDP-Session-Description AVP (AVP code 842) is of type UTF8String and holds the content of an "attribute-line" (i=, c=, b=, k=, a=, etc.) related to a session, as described in RFC 4566 [406].

7.2.185 SDP-TimeStamps AVP

The SDP-TimeStamps AVP (AVP code 1273) is of type Grouped and holds the time of the SDP offer and the SDP answer.

```
SDP-TimeStamps :: = < AVP Header: 1273 >

[ SDP-Offer-Timestamp ]
[ SDP-Answer-Timestamp ]
```

7.2.186 SDP-Type AVP

The *SDP-Type* AVP (AVP code 2036) is of type Enumerated and holds information if the SDP media component was of type SDP offer or SDP answer. The values are:

- 0 SDP Offer
- 1 SDP Answer

7.2.186ASession-Direction AVP

The Session-Direction AVP (AVP code 2707) is of type Enumerated and indicates whether the NNI is used for an inbound or outbound service request on the control plane in case of interconnection and roaming. It has the following values:

- 0 inbound
- 1 outbound

7.2.187 Served-Party-IP-Address AVP

The Served-Party-IP-Address AVP (AVP code 848) is of type Address and holds the IP address of either the calling or called party, depending on whether the P-CSCF is in touch with the calling or the called party. This AVP is only provided by the P-CSCF.

7.2.188 Void

7.2.189 Service-Data-Container AVP

The Service-Data-Container AVP (AVP code 2040) is of type Grouped. Its purpose is to allow the transmission of the container to be reported for Flow based Charging or application based charging. On encountering change on charging condition in Flow based Charging, this container identifies the volume count (separated for uplink and downlink), elapsed time or number of events, per service data flow identified per rating group or combination of the rating group and service id within an IP-CAN bearer. On encountering change on charging condition in application based Charging, this container identifies the volume count (separated for uplink and downlink), elapsed time or number of events, per rating group or combination of the rating group and service identifier within a TDF session.

It has the following ABNF grammar:

Service-Data-Container :: = < AVP Header: 2040>

```
[Charging-Rule-Base-Name]
 [ Accounting-Input-Octets ]
 [ Accounting-Output-Octets ]
 [Local-Sequence-Number]
 [ QoS-Information ]
 [ Rating-Group ]
 [ Change-Time ]
 [ Service-Identifier ]
 [ Service-Specific-Info ]
 [ ADC-Rule-Base-Name ]
 [SGSN-Address]
 [ Time-First-Usage ]
 [ Time-Last-Usage ]
[ Time-Usage ]
*[ Change-Condition]
 [3GPP-User-Location-Info]
 [3GPP2-BSID]
 [Sponsor-Identity]
 [ Application-Service-Provider-Identity ]
 [ Presence-Reporting-Area-Status ]
```

[AF-Correlation-Information]

7.2.190 Service-ID AVP

The Service-ID AVP (AVP code 855) is of type UTF8String and identifies the service the MRFC is hosting or AoC service. For conferences the conference ID is used as the value of this parameter.

7.2.191 Service-Generic-Information AVP

The *Service-Generic-Information* AVP (AVP code 1256) is of type Grouped. Its purpose is to allow the transmission of service information elements used for all services.

The AVP is defined in OMA-DDS-Charging_Data [223].

7.2.192 Service-Information AVP

The Service-Information AVP (AVP code 873) is of type Grouped. Its purpose is to allow the transmission of additional 3GPP service specific information elements which are not described in this document.

It has the following ABNF grammar:

```
Service-Information :: =
                           < AVP Header: 873>
                           * [ Subscription-Id ]
                            [ AoC-Information ]
                            [ PS-Information ]
                            [ IMS-Information ]
                            [ MMS-Information ]
                            [LCS-Information]
                            [ PoC-Information ]
                            [ MBMS-Information ]
                            [ SMS-Information ]
                             [ VCS-Information ]
                             [ MMTel-Information ]
                             [ Service-Generic-Information ]
                             [ IM-Information ]
                            [ DCD-Information ]
```

The format and the contents of the fields inside the Service-Information AVP are specified in the middle-tier documents which are applicable for the specific service. Note that the formats of the fields are service-specific, i.e. the format will be different for the various services.

The Subscription-Id AVP in Service-Information AVP is only used on the Rf interface.

Further fields may be included in the Service-Information AVP when new services are introduced.

7.2.193 Service-Mode AVP

The Service-Mode AVP (AVP Code 2032) is of type Unsigned32 and provides the mode for CDIV, CB and ECT MMTel supplementary services. The following values are defined:

- 0 Communication Forwarding Unconditional (CFU)
- 1 Communication Forwarding Busy (CFB)
- 2 Communication Forwarding No Reply (CRNR)
- 3 Communication Forwarding on Not Logged-In (CFNL)
- 4 Communication Deflection (CD
- 5 Communication Forwarding on Subscriber Not Reachable (CFNRc)
- 6 Incoming Call Barring (ICB)
- 7 Outgoing Call Barring (OCB)
- 8 Anonymous Communication Rejection (ACR)
- 9 Blind Transfer
- 10 Consultative Transfer
- 11 Three-Party (3PTY)
- 12 Advice of Charge -S (AoC-S)
- 13 Advice of Charge -D (AoC-D)
- 14 Advice of Charge -E (AoC-E)

Values ≥ 1024 are reserved for specific Network/Manufacturer variants

7.2.194 Service-Specific-Data AVP

The Service-Specific-Data AVP (AVP Code 863) is of type UTF8String and holds the value of the Service-Specific-Data.

7.2.195 Service-Specific-Info AVP

The Service-Specific-Info AVP (AVP Code 1249) is of type Grouped and holds service specific data if and as provided by an Application Server, for IMS charging, a PCEF only for pre-defined PCC rules for PS domain charging, or a Proxy function for VCS charging.

It has the following ABNF grammar:

```
Service-Specific-Info ::= < AVP Header: 1249 >

[ Service-Specific-Data ]
[ Service-Specific-Type ]
```

7.2.196 Service-Specific-Type AVP

The Service-Specific-Type AVP (AVP Code 1257) is of type Unsigned32 and holds the type of the Service-Specific-Data.

7.2.197 Void

7.2.198 Serving-Node-Type AVP

The Serving-Node-Type AVP (AVP Code 2047) is of type Enumerated and identifies the type of Serving Node. It may take the following values:

- 0 SGSN
- 1 PMIPSGW
- 2 GTPSGW
- 3 ePDG
- 4 hSGW
- 5 MME
- 6 TWAN

7.2.199 SGSN-Address AVP

The SGSN-Address AVP (AVP code 1228) is of type Address and holds the IP-address of the SGSN/Serving Node (e.g. S-GW, AGW, ePDG, TWAG from the P-GW and S4-SGSN, MME from the S-GW) that was used during a report.

7.2.199A SGW-Address AVP

The SGW-Address AVP (AVP code 2067) is of type Address and holds the IP-address of the SGW Node.

7.2.200 SGW-Change AVP

The SGW-Change AVP (AVP Code 2065) is of type Enumerated, and indicates this is the first Accounting Request (ACR)[Start] due to S-GW change. If this AVP is not present, this means this ACR [Start] is not due to SGW change.

The following values are defined:

- 0 ACR_Start_NOT_due_to_SGW_Change
- 1 ACR_Start_due_to_SGW_Change

7.2.201 SIP-Method AVP

The SIP-Method AVP (AVP code 824) is of type UTF8String and holds the name of the SIP Method (INVITE, UPDATE etc.) causing a accounting request to be sent to the CDF or CCR to be sent to the OCF.

7.2.202 SIP-Request-Timestamp AVP

The SIP-Request-Timestamp AVP (AVP code 834) is of type Time and holds the time in UTC format of the SIP request (e.g. Invite, Update).

7.2.203 SIP-Request-Timestamp-Fraction AVP

The SIP-Request-Timestamp-Fraction AVP (AVP code 2301) is of type Unsigned32 and holds the miliseconds fraction in relation to SIP-Request-Timestamp.

7.2.204 SIP-Response-Timestamp AVP

The SIP-Response-Timestamp AVP (AVP code 835) is of type Time and holds the time in UTC format of the response to the SIP request (e.g. 200 OK).

7.2.205 SIP-Response-Timestamp-Fraction AVP

The SIP-Response-Timestamp-Fraction AVP (AVP code 2302) is of type Unsigned32 and holds the miliseconds fraction in relation to SIP-Response-Timestamp.

7.2.205ASM-Device-Trigger-Indicator AVP

The *SM-Device-Trigger-Indicator* AVP (AVP code 3407) is of type Enumerated, and indicates whether the Short Message is related to Device Trigger. If this AVP is not present, this means the Short Message is not related to Device Trigger:

- 0 Not DeviceTrigger
- 1 Device Trigger

7.2.205BSM-Device-Trigger-Information AVP

The SM-Device-Trigger-Information AVP (AVP code 3405) is of type Grouped and holds the specific device trigger details for the Short Message.

It has the following ABNF grammar:

SM-Device-Trigger-Information :: = < AVP Header: 3405>

[MTC- IWF-Address]
[Reference-Number]
[Serving-Node]
[Validity-Time]
[Priority-Indication]
[Application-Port-Identifier]

7.2.206 SM-Discharge-Time AVP

The *SM-Discharge-Time* AVP (AVP code 2012) is of type Time. It indicates the time associated with the event being reported in the SM-Status AVP. It is only used in scenarios in which the delivery of the Delivery-Report (more properly the Status-Report) is being charged.

For example, if SM-Status has the value 0x00, then the SM-Discharge-Time indicates the time of the delivery of the original Short Message.

The SMS Node shall ensure the correct encoding of this, as the other AVPs using the type Time, since the SMS messages use different formats.

7.2.207 SM-Message-Type AVP

The SM-Message-Type AVP (AVP code 2007) is of type Enumerated and indicates the type of the message which caused the charging interaction. The values are given below:

- 0 SUBMISSION
- 1 DELIVERY_REPORT
- 2. SM Service Request

7.2.208 SM-Protocol-Id AVP

The SM-Protocol-ID AVP (AVP code 2013) is of type OctetString and holds an indication of the protocol used for the SM.

7.2.208ASM-Sequence-Number AVP

The *SM-Sequence-Number* AVP (AVP code 3408) is of type Unsigned32 and includes the sequence number of the SM within the concatenated short message when applicable.

7.2.209 SM-Status AVP

The SM-Status AVP (AVP code 2014) is of type OctetString. The OctetString is of length 1 octet and contains status information about the delivery of an SM.

7.2.210 SM-User-Data-Header AVP

The *SM-User-Data-Header* AVP (AVP code 2015) is of type OctetString and contains any user data header extracted from the user data part of the SM. Encoding is as described in TS 23.040 [216]. Any padding bits are not considered part of the header and are omitted.

7.2.211 SMS-Information AVP

The SMS-Information AVP (AVP code 2000) is of type Grouped. Its purpose is to allow the transmission of additional SMS service specific information elements.

It has the following ABNF grammar:

SMS-Information :: = < AVP Header: 2000>

[SMS-Node]
[Client-Address]
[Originator-SCCP-Address]
[SMSC-Address]
[Data-Coding-Scheme]
[SM-Discharge-Time]
[SM-Message-Type]
[Originator-Interface]
[SM-Protocol-ID]
[Reply-Path-Requested]
[SM-Status]
[SM-User-Data-Header]
[Number-Of-Messages-Sent]

[SM-Sequence-Number]
* [Recipient-Info]

[Originator-Received-Address] [SM-Service-Type] [SMS-Result] [SM-Device-Trigger-Indicator]

[SM-Device-Trigger-Indicator] [SM-Device-Trigger-Information]

7.2.212 SMS-Node AVP

The SMS-Node AVP (AVP code 2016) is of type Enumerated and identifies the role which the SMS node performs in relation to the charging event. It takes the following values:

- 0 SMS Router
- 1 IP-SM-GW
- 2 SMS Router and IP-SM-GW
- 3 SMS-SC

7.2.212ASMS-Result AVP

The SMS-Result AVP (AVP code 3409) is of type Unsigned32 and includes the result of an attempt for a Short Message transaction (submission or delivery).

7.2.213 SM-Service-Type AVP

The *SM-Service-Type* AVP (AVP code 2029) is of type Enumerated and indicates the type of SM service that caused the charging interaction. The values as defined in TS 22.142 [217] are given below:

- 0 VAS4SMS Short Message content processing
- 1 VAS4SMS Short Message forwarding
- 2 VAS4SMS Short Message Forwarding multiple subscriptions
- 3 VAS4SMS Short Message filtering
- 4 VAS4SMS Short Message receipt
- 5 VAS4SMS Short Message Network Storage
- 6 VAS4SMS Short Message to multiple destinations
- 7 VAS4SMS Short Message Virtual Private Network (VPN)
- 8 VAS4SMS Short Message Auto Reply
- 9 VAS4SMS Short Message Personal Signature
- 10 VAS4SMS Short Message Deferred Delivery
- 11 .. 99 Reserved for 3GPP defined SM services
- 100 .. 199 Vendor specific SM services

The SM-Service-Type AVP shall be present if the SM-Message-Type AVP has value 2, SM Service Request.

7.2.214 SMSC-Address AVP

The SMSC-Address AVP (AVP code 2017) is of type Address and carries the address of the SMSC, as contained in the SM.

7.2.214AStart-of-Charging AVP

The Start-of-Charging AVP (AVP Code 3419) is of type Time and holds the time in UTC format which represents the time origin for charging and may be equivalent to the time call setup is initiated or the time the call is answered depending on configuration.

7.2.215 Start-Time AVP

The Start-Time AVP (AVP Code 2041) is of type Time and holds the time in UTC format which represents the start of a user session at the S-GW/P-GW or the start of a voice call in the MSC.

7.2.215AStatus-Code AVP

The Status-Code AVP (AVP Code 2702) is of type Enumerated and only present to specify abnormal response code, e.g, 4xx, 5xx or Timeout, etc for specific AS when it responds abnormally to S-CSCF.

If AS responds SIP 200OK, this AVP isn't present in Application-Server-Information. The AVP may take the values as follows:

- 0 4xx;
- 1 5xx;
- 2 Timeout

7.2.216 Stop-Time AVP

The Stop-Time AVP (AVP Code 2042) is of type Time and holds the time in UTC format which represents the termination of a user session at the S-GW/P-GW or the termination of a voice call in the MSC.

7.2.217 Submission-Time AVP

The Submission-Time AVP (AVP code 1202) is of type Time and indicates the time at which the message was submitted.

7.2.218 Subscriber-Role AVP

The *Subscriber-Role* AVP (AVP code 2033) is of type Enumerated and indicates the role of the subscriber (originating party or terminating party) in MMTel supplementary services. The role can be one of the following:

- 0 Originating
- 1 Terminating

7.2.219 Supplementary-Service AVP

The *Supplementary-Service* AVP (AVP code 2048) is of type Grouped and holds the specific supplementary service details for one MMTel supplementary service.

It has the following ABNF grammar:

```
Supplementary-Service :: = < AVP Header: 2048>

[ MMTel-SService-Type ]
[ Service-Mode ]
[ Number-Of-Diversions ]
[ Associated-Party-Address ]
[ Service-ID ]
[ Change-Time ]
[ Number-Of-Participants ]
[ Participant-Action-Type ]
[ CUG-Information ]
```

7.2.219ATAD-Identifier AVP

The *TAD-Identifier* AVP (AVP code 2717) is of type Enumerated and indicates the type of access network (CS or PS) through which the session shall be terminated. It can be one of the following values:

```
0 CS
1 PS
```

7.2.220 Talk-Burst-Exchange AVP

The Talk-Burst-Exchange AVP (AVP code 1255) is of type Grouped and holds the talk burst related charging data.

It has the following ABNF grammar:

```
Talk-Burst-Exchange :: = < AVP Header: 1255 >

{ PoC-Change-Time }

[ Number-Of-Talk-Bursts ]

[ Talk-Burst-Volume ]

[ Talk-Burst-Time ]

[ Number-Of-Received-Talk-Bursts ]

[ Received-Talk-Burst-Volume ]

[ Received-Talk-Burst-Time ]

[ Number-Of-Participants ]

[ PoC-Change-Condition ]
```

7.2.221 Talk-Burst-Time AVP

The Talk-Burst-Time AVP (AVP code 1286) is of type Unsigned32 and holds the duration in seconds of the sent talk bursts.

7.2.222 Talk-Burst-Volume AVP

The Talk-Burst-Volume AVP (AVP code 1287) is of type Unsigned32 and holds the volume in bytes of the sent talk bursts.

7.2.223 Tariff-Information AVP

The *Tariff-Information* AVP (AVP code 2060) is of type Grouped and holds a tariff definition either from the local provider or from 3rd party provider. It contains information about the operator and the ID of the service being provided, the current tariff and possible next tariff after tariff switch time. It may also chain to tariffs provided by intermediate operators in the chain.

It has the following ABNF grammar:

```
Tariff-Information :: = < AVP Header: 2060 > 
{ Current-Tariff }
[ Tariff-Time-Change ]
[ Next-Tariff ]
```

7.2.224 Tariff-XML AVP

The *Tariff-XML* AVP (AVP code 2306) is of type UTF8String and holds the XML body describing the tariff/add-on charge information exchanged during the SIP transaction, as described in the TS 29.658 [222].

7.2.224ATeleservice AVP

The Teleservice AVP (AVP code 3413) is of type OctetString and holds the used teleservice for the voice call service.

7.2.225 Terminating-IOI AVP

The *Terminating-IOI* AVP (AVP code 840) is of type UTF8String (alphanumeric string) and holds the Inter Operator Identifier (IOI) for the terminating network as generated by the IMS Network Element which takes responsibility for populating this parameter [404] in a SIP response as described in TS 24.229 [202].

The Terminating IOI contains the following values:

Type 1 IOI

- IOI of the home network where the S-CSCF is located for SIP responses directed to the P-CSCF in the visited network when request was initiated by the served user
- IOI of the visited network where the TRF is located for SIP responses directed to the S-CSCF in the home network when request was initiated by the served user and "VPLMN routing" is applied in a Roaming Architecture for Voice over IMS with Local breakout.
- IOI of the visited network where the P-CSCF is located for SIP responses directed to the S-CSCF in the home network when request was terminated at the served user.

Type 2 IOI

- IOI of the home network of the terminating end user where the S-CSCF is located in case a
 session is initiated toward the IMS. In case of redirection by the S-CSCF, Terminating-IOI AVP
 indicates the terminating party's network operator to which the session is redirected.
- IOI of the terminating network where the MGCF is located in case a session is initiated from the IMS toward the PSTN.

Type 3 IOI

- IOI of the service provider network (originating side or terminating side) where the AS (proxy, terminating UA or redirect server or B2BUA) is located when receiving a SIP request as described in TS 24.229 [202].
- IOI of the home network operator contacted by an AS when an AS (originating UA or B2BUA) initiates a SIP request as described in TS 24.229 [202].

For further details on the Type 1, Type 2 and Type 3 IOIs, please refer to TS 32.240 [1].

7.2.226 Time-First-Usage AVP

The *Time-First-Usage* AVP (AVP code 2043) is of type Time and holds the time in UTC format for the first IP packet to be transmitted and mapped to the current service data container.

7.2.227 Time-Last-Usage AVP

The *Time-Last-Usage* AVP (AVP code 2044) is of type Time and holds the time in UTC format for the last IP packet to be transmitted and mapped to the current service data container.

7.2.228 Time-Quota-Mechanism

The Time-Quota-Mechanism AVP (AVP code 1270) is of type Grouped.

It has the following syntax:

```
Time-Quota-Mechanism ::= < AVP Header: 1270>
{ Time-Quota-Type }
{ Base-Time-Interval }
```

The OCS may include this AVP in a Multiple-Services-Credit-Control AVP, when granting time quota.

7.2.229 Time-Quota-Threshold AVP

The *Time-Quota-Threshold* AVP (AVP code 868) is of type Unsigned32 and contains a threshold value in seconds. This AVP may be included within the Multiple-Services-Credit-Control AVP when this AVP also contains a Granted-Service-Units AVP containing a CC-Time AVP (i.e. when the granted quota is a time quota).

If received, the Credit-Control client shall seek re-authorization from the server for the quota when the quota contents fall below the supplied threshold. The client shall allow service to continue whilst the re-authorization is progress, until the time at which the original quota would have been consumed.

7.2.230 Time-Quota-Type AVP

The *Time-Quota-Type* AVP (AVP code 1271) is of type Enumerated. It is used to indicate which time quota consumption mechanism shall be used for the associated Rating Group. It has the following values:

```
0 DISCRETE_TIME_PERIOD1 CONTINUOUS_TIME_PERIOD
```

7.2.231 Time-Stamps AVP

The *Time-Stamps* AVP (AVP code 833) is of type Grouped and holds the time stamp of the SIP REQUEST and the time stamp of the response to the SIP REQUEST.

```
Time-Stamps ::= < AVP Header: 833 >

[ SIP-Request-Timestamp ]
        [ SIP-Response-Timestamp ]
        [ SIP-Request-Timestamp-Fraction ]
        [ SIP-Response-Timestamp-Fraction ]
```

7.2.232 Time-Usage AVP

The *Time-Usage* AVP (AVP code 2045) is of type Unsigned32 and holds the effective used time within the service data container reporting interval.

7.2.233 Traffic-Data-Volumes AVP

The *Traffic-Data-Volumes* AVP (AVP code 2046) is of type Grouped. Its purpose is to allow the transmission of the IP-CAN bearer container, on encountering change on charging condition for this IP-CAN bearer. This container reports the volume count (separated for uplink and downlink). The 3GPP-Charging-Id AVP for the IP-CAN bearer is included when charging per IP-CAN session is active.

It has the following ABNF grammar:

```
Traffic-Data-Volumes :: = < AVP Header: 2046>

[ QoS-Information ]
        [ Accounting-Input-Octets ]
        [ Accounting-Output-Octets ]
        [ Change-condition ]
        [ Change-Time ]
        [ 3GPP-User-Location-Info ]
        [ 3GPP-Charging-Id ]
        [ Presence-Reporting-Area-Status ]
```

7.2.233ATranscoder-Inserted-Indication AVP

The *Transcoder-Inserted-Indication* AVP (AVP code 2605) is of type Enumerated and indicates if a transcoder is inserted or not for the SDP media component. The following values are defined:

- 0 Transcoder Not Inserted
- 1 Transcoder Inserted

7.2.233BTransit-IOI-List AVP

The *Transit-IOI-List* AVP (AVP code 2701) is of type UTF8String and holds the Inter Operator Identifiers (IOI) for the transit networks as generated by the IMS Network Elements which take responsibility for populating this parameter in a SIP request and response as described in TS 24.229 [202]. Multiple occurrences of this AVP shall be in chronological order, i.e. the value in the SIP request is listed first. If only a value for the SIP response is available, the Transit-IOI-List for the SIP request shall be included with the value "unknown".

7.2.234 Token-Text AVP

The *Token-Text* AVP (AVP code 1215) is of type UTF8String and contains extension information for the Message-Class AVP.

7.2.235 Trigger AVP

The *Trigger* AVP (AVP code 1264) is of type Grouped and holds the trigger types. The presence of the Trigger AVP without any Trigger-Type AVP in a CCA allows OCS to disable all the triggers. The presence of the Trigger AVP in the CCR identifies the event(s) triggering the CCR.

```
Trigger :: = < AVP Header: 1264 > 
* [ Trigger-Type ]
```

7.2.236 Trigger-Type AVP

The Trigger-Type AVP (AVP code 870) is of type Enumerated and indicates a single re-authorization event type.

When included in the CCA command, the Trigger-Type AVP indicates the events that shall cause the Credit-Control client to re-authorize the associated quota. The client shall not re-authorize the quota when events which are not included in the Trigger AVP occur.

When included in the CCR command indicates the specific event which caused the re-authorization request of the Reporting-Reason with value RATING_CONDITION_CHANGE associated.

It has the following values:

1 CHANGE_IN_SGSN_IP_ADDRESS

This value is used to indicate that a change in the SGSN IP address shall cause the Credit-Control client to ask for a re-authorization of the associated quota.

2 CHANGE_IN_QOS

This value is used to indicate that a change in the end user negotiated QoS shall cause the Credit-Control client to ask for a re-authorization of the associated quota.

NOTE 1: This should not be used in conjunction with enumerated values 10 to 23.

3 CHANGE_IN_LOCATION

This value is used to indicate that a change in the end user location shall cause the Credit-Control client to ask for a re-authorization of the associated quota.

NOTE 2: This should not be used in conjunction with enumerated values 30 to 36.

4 CHANGE_IN_RAT

This value is used to indicate that a change in the radio access technology shall cause the Credit-Control client to ask for a re-authorization of the associated quota.

5 CHANGE IN UE TIMEZONE

This value is used to indicate that a change in the TimeZone where the end user is located shall cause the Credit-Control client to ask for a re-authorization of the associated quota.

10 CHANGEINQOS TRAFFIC CLASS

This value is used to indicate that a change in the end user negotiated traffic class shall cause the Credit-Control client to ask for a re-authorization of the associated quota.

11 CHANGEINOOS RELIABILITY CLASS

This value is used to indicate that a change in the end user negotiated reliability class shall cause the Credit-Control client to ask for a re-authorization of the associated quota.

12 CHANGEINQOS_DELAY_CLASS

This value is used to indicate that a change in the end user negotiated delay class shall cause the Credit-Control client to ask for a re-authorization of the associated quota.

13 CHANGEINOOS PEAK THROUGHPUT

This value is used to indicate that a change in the end user negotiated peak throughput shall cause the Credit-Control client to ask for a re-authorization of the associated quota.

14 CHANGEINQOS_PRECEDENCE_CLASS

This value is used to indicate that a change in the end user negotiated precedence class shall cause the Credit-Control client to ask for a re-authorization of the associated quota.

15 CHANGEINQOS_MEAN_THROUGHPUT

This value is used to indicate that a change in the end user negotiated mean throughput shall cause the Credit-Control client to ask for a re-authorization of the associated quota.

16 CHANGEINQOS_MAXIMUM_BIT_RATE_FOR_UPLINK

This value is used to indicate that a change in the end user negotiated uplink maximum bit rate shall cause the Credit-Control client to ask for a re-authorization of the associated quota.

17 CHANGEINQOS_MAXIMUM_BIT_RATE_FOR_DOWNLINK

This value is used to indicate that a change in the end user negotiated downlink maximum bit rate shall cause the Credit-Control client to ask for a re-authorization of the associated quota.

18 CHANGEINQOS_RESIDUAL_BER

This value is used to indicate that a change in the end user negotiated residual BER shall cause the Credit-Control client to ask for a re-authorization of the associated quota.

19 CHANGEINQOS_SDU_ERROR_RATIO

This value is used to indicate that a change in the end user negotiated SDU error ratio shall cause the Credit-Control client to ask for a re-authorization of the associated quota.

20 CHANGEINQOS_TRANSFER_DELAY

This value is used to indicate that a change in the end user negotiated transfer delay shall cause the Credit-Control client to ask for a re-authorization of the associated quota.

21 CHANGEINQOS_TRAFFIC_HANDLING_PRIORITY

This value is used to indicate that a change in the end user negotiated traffic handling priority shall cause the Credit-Control client to ask for a re-authorization of the associated quota.

22 CHANGEINQOS_GUARANTEED_BIT_RATE_FOR_UPLINK

This value is used to indicate that a change in the end user negotiated uplink guaranteed bit rate shall cause the Credit-Control client to ask for a re-authorization of the associated quota.

23 CHANGEINQOS_GUARANTEED_BIT_RATE_FOR_DOWNLINK

This value is used to indicate that a change in the end user negotiated downlink guaranteed bit rate shall cause the Credit-Control client to ask for a re-authorization of the associated quota.

24 CHANGEINQOS_APN_AGGREGATE_MAXIMUM_BIT_RATE

This value is used to indicate that a change in the APN aggregate maximum bit rate for the IP-CAN session shall cause the Credit-Control client to ask for a re-authorization of the associated quota. This value is only applicable when charging per IP-CAN session is active.

30 CHANGEINLOCATION_MCC

This value is used to indicate that a change in the MCC of the serving network shall cause the Credit-Control client to ask for a re-authorization of the associated quota.

31 CHANGEINLOCATION_MNC

This value is used to indicate that a change in the MNC of the serving network shall cause the Credit-Control client to ask for a re-authorization of the associated quota.

32 CHANGEINLOCATION RAC

This value is used to indicate that a change in the RAC where the end user is located shall cause the Credit-Control client to ask for a re-authorization of the associated quota.

33 CHANGEINLOCATION LAC

This value is used to indicate that a change in the LAC where the end user is located shall cause the Credit-Control client to ask for a re-authorization of the associated quota.

34 CHANGEINLOCATION_CellId

This value is used to indicate that a change in the Cell Identity where the end user is located shall cause the Credit-Control client to ask for a re-authorization of the associated quota.

35 CHANGEINLOCATION_TAC

This value is used to indicate that a change in the TAC where the end user is located shall cause the Credit-Control client to ask for a re-authorization of the associated quota.

36 CHANGEINLOCATION_ECGI

This value is used to indicate that a change in the ECGI where the end user is located shall cause the Credit-Control client to ask for a re-authorization of the associated quota.

40 CHANGE_IN_MEDIA_COMPOSITION

This value is used to indicate that a change in the media composition (as identified within SDP) for an existing SIP session shall cause the Credit-Control client to ask for a re-authorization of the associated quota.

50 CHANGE_IN_PARTICIPANTS_NMB

This value is used specifically for multi participating session to indicate that a change in the number of active participants within a session shall cause the Credit-Control client to ask for a re-authorization of the associated quota.

51 CHANGE_IN_ THRSHLD_OF_PARTICIPANTS_NMB

This value is used specifically to indicate that a change in the threshold of participants number within a session shall cause the Credit-Control client to ask for a re-authorization of the associated quota.

NOTE 3: The threshold and the granularity of threshold are operator configurable. This should not be used in conjunction with value 50.

52 CHANGE_IN_USER_PARTICIPATING_TYPE

This value is used specifically to indicate that a change in the user participating type within a session shall cause the Credit-Control client to ask for a re-authorization of the associated quota.

60 CHANGE_IN_SERVICE_CONDITION

This value is used to indicate that a change in rating conditions associated with a service occurs.

The description of the conditions causing a change are service specific and may be documented in middle-tier specifications or may be configurable.

61 CHANGE_IN_SERVING_NODE

This value is used to indicate that a change in serving node shall cause the Credit-Control client to ask for a reauthorization of the associated quota.

70 CHANGE IN USER CSG INFORMATION

This value is used to indicate a request of reporting the event that the user enters/leaves a CSG cell. When used in a CCR, at entry to a CSG cell, the User-CSG-Information AVP shall be provided with the event report.

71 CHANGE_IN_HYBRID_SUBSCRIBED_USER_CSG_INFORMATION

This value is used to indicate a request of reporting the event that the user enters/leaves a hybrid cell that the user subscribes to. When used in a CCR, at entry to a hybrid cell where the user is a member, the User-CSG-Information AVP shall be provided with the event report.

72 CHANGE IN HYBRID UNSUBSCRIBED USER CSG INFORMATION

This value is used to indicate a request of reporting the event that the user enters/leaves a hybrid cell that the user does not subscribe to. When used in a CCR, at entry to a hybrid cell where the user is not a member, the User-CSG-Information AVP shall be provided with the event report.

73 CHANGE_OF_UE_PRESENCE_IN_PRESENCE_REPORTING_AREA

This value is used to indicate a request of reporting the event that the user enters/leaves the area as indicated in the Presence-Reporting-Area-Information AVP. This includes reporting the initial status at the time the request is initiated. When used in a CCR, the Presence-Reporting-Area-Identifier AVP and Presence-Reporting-Area-Status AVP shall be provided in the Presence-Reporting-Area-Information AVP with the event report.

7.2.237 Trunk-Group-ID AVP

The Trunk-Group-ID AVP (AVP code 851) is of type Grouped and identifies the incoming and outgoing PSTN legs.

```
Trunk-Group-ID :: = <AVP Header: 851>

[ Incoming-Trunk-Group-ID ]

[ Outgoing-Trunk-Group-ID ]
```

- 7.2.237AVoid
- 7.2.237BVoid

7.2.237C TWAN-User-Location-Info AVP

The *TWAN-User-Location-Info* AVP (AVP code 2714) is of type Grouped and contains the UE location in a Trusted WLAN Access Network (TWAN): BSSID and SSID of the access point.

It has the following ABNF grammar:

```
TWAN-User-Location-Info :: = < AVP Header: 2714>

{ SSID }

[BSSID ]
```

7.2.238 Type-Number AVP

The *Type-Number* AVP (AVP code1204) is of type Enumerated and identifies the well-known media types. The values are taken from OMNA WSP Content Type Numbers [210].

7.2.239 Unit-Cost AVP

The *Unit-Cost* AVP (AVP code 2061) is of type Grouped and holds monetary value. It has the same format of *Unit-Value* AVP.

It has the following ABNF grammar:

7.2.240 Unit-Quota-Threshold AVP

The *Unit-Quota-Threshold* AVP (AVP code 1226) is of type Unsigned32 and contains a threshold value in service specific units. This AVP may be included within the Multiple-Services-Credit-Control AVP when this AVP also contains a Granted-Service-Units AVP containing CC-Service-Specific-Units AVP (i.e. when the granted quota is service specific) or within Rate-Element AVP..

If received in the context of Multiple-Service-Credit-Control AVP, the Credit-Control client shall seek re-authorization from the server for the quota when the quota contents fall below the supplied threshold.

The client shall allow service to continue whilst the re-authorization is in progress, up to the volume indicated in the original quota.

In the context of the Rating-Element AVP it denotes the durability of a Rating Element within a Tariff. I.e. if the service consumed Unit-Quota-Threshold number of Unit-Types, the next Rating element becomes in effect.

7.2.240AUser-CSG-Information AVP

The *User-CSG-Information* AVP (AVP code 2319) is of type Grouped and holds the user "Closed Subscriber Group" information associated to CSG cell access: it comprises CSG ID within the PLMN, access mode and indication on CSG membership for the user when hybrid access applies, as defined in TS 29.060 [225] for GPRS case, and in TS 29.274 [226] for EPC case.

```
User-CSG-Information :: = < AVP Header: 2319>

{ CSG-Id }
{ CSG-Access-Mode }

[ CSG-Membership-Indication ]
```

7.2.241 User-Participating-Type AVP

The *User-Participating-Type* AVP(AVP code 1279) is of type Enumerated. It is a subfield of Participants-Group AVP to indicate the user participating type when participating in the PoC session. The AVP may take the values as follows:

- 0 Normal
- 1 NW PoC Box
- 2 UE PoC Box

7.2.242 User-Session-Id AVP

The *User-Session-Id* AVP (AVP code 830) is of type UTF8String and holds the session identifier. For a SIP session the *User-Session-Id* contains the SIP Call ID, as defined in RFC 3261 [405]. When the AS acts as B2BUA, the incoming Session-ID leg is covered.

7.2.242AVCS-Information AVP

The *VCS-Information* AVP (AVP code 3410) is of type Grouped. Its purpose is to allow the transmission of additional VCS service specific information elements.

It has the following ABNF grammar:

```
VCS-Information :: = < AVP Header: 3410>

[ Bearer-Capability ]
[ Network-Call-Reference-Number ]
[ MSC-Address ]
[ Basic-Service-Code ]
[ ISUP-Location-Number ]
[ VLR-Number ]
[ Forwarding-Pending ]
[ ISUP-Release-Cause ]
[ Start-Time ]
[ Start-of-Charging ]
[ Stop-Time ]
[ PS-Free-Format-Data ]
```

7.2.242BVLR-Number AVP

The *VLR-Number* AVP (AVP code 3420) is type OctetString and identifies the international E.164 address of the VLR serving the user. It is encoded as a TBCD-string. See TS 29.002 [232] for encoding of TBCD-strings. This AVP does not include leading indicators for the nature of address and the numbering plan; it contains only the TBCD-encoded digits of the address.

7.2.243 Volume-Quota-Threshold AVP

The *Volume-Quota-Threshold* AVP (AVP code 869) is of type Unsigned32 and contains a threshold value in octets. This AVP may be included within the Multiple-Services-Credit-Control AVP when this AVP also contains a Granted-Service-Units AVP containing a CC-Total-Octets AVP, CC-Input-Octets AVP or CC-Output-Octets AVP (i.e. when the granted quota is a volume quota).

If received, the Credit-Control client shall seek re-authorization from the server for the quota when the quota contents fall below the supplied threshold. The client shall allow service to continue whilst the re-authorization is progress, up to the volume indicated in the original quota.

7.2.244 Void

7.2.245 Void

7.2.246 Void

7.2.247 Void

7.2.248 Void

7.2.249 Void

7.2.250 Void

7.3 3GPP2 access specific AVPs

For the purpose of offline and online charging, the use of the AVPs defined for 3GPP2 Access is provided in table 7.3.1, and the specification including the detailed definition and description, is referred to.

These AVPs shall be used together with value 5535 (3GPP2) as Vendor-Id.

Table 7.3.1: 3GPP2 access specific AVPs

	A\/D		Use	d in		Value			AVP Flag rule	es	
AVP Name	AVP Code	ACR	ACA	CCR	CCA	Value Type	Must	May	Should not	Must not	May Encr.
3GPP2-BSID	9010	Х	-	Х	-	refer [215]					

7.4 Fixed access specific AVPs

For the purpose of offline and online charging, the use of the AVPs defined for Fixed Broadband Access is provided in table 7.4.1, and the specification including the detailed definition and description, is referred to.

These AVPs shall be used together with value 13019 (ETSI) as Vendor-Id.

NOTE: The Fixed-User-Location-Info AVP is a fixed access specific AVP defined by 3GPP and listed in Table 7.2.0.1. The Fixed-User-Location-Info AVP uses the Vendor-Id specified in clause 7.2.0.

Table 7.4.1: Fixed access specific AVPs

	AVP	Used in				Value	AVP Flag rules				
AVP Name	Code	ACR	ACA	CCR	CCA	Type	Must	May	Should not	Must not	May Encr.
Logical-Access-ID	302	Х	-	Х	-	refer [300]					
Physical-Access-ID	313	Х	-	Х	-	refer [300]					

Annex A (informative): Bibliography

a The 3GPP charging specifications

- 3GPP TS 32.250: "Telecommunication management; Charging management; Circuit Switched (CS) domain charging".
- 3GPP TS 32.251: "Telecommunication management; Charging management; Packet Switched (PS) domain charging".
- 3GPP TS 32.260: "Telecommunication management; Charging management; IP Multimedia Subsystem (IMS) charging".
- 3GPP TS 32.270: "Telecommunication management; Charging management; Multimedia Messaging Service (MMS) charging".
- 3GPP TS 32.271: "Telecommunication management; Charging management; Location Services (LCS) charging".
- 3GPP TS 32.272: "Telecommunication management; Charging management; Push-to-talk over Cellular (PoC) charging".
- 3GPP TS 32.273: "Telecommunication management; Charging management; Multimedia Broadcast and Multicast Service (MBMS) charging".
- 3GPP TS 32.274: "Telecommunication management; Charging management; Short Message Service (SMS) charging".
- 3GPP TS 32.275: "Telecommunication management; Charging management; MultiMedia Telephony (MMTel) charging".
- 3GPP TS 32.276: "Telecommunication management; Charging management; Voice Call Service Charging".
- 3GPP TS 32.280: "Telecommunication management; Charging management; Advice of Charge (AoC) service".
- 3GPP TS 32.298: "Telecommunication management; Charging management; Charging Data Record (CDR) encoding rules description".
- 3GPP TS 32.297: "Telecommunication management; Charging management; Charging Data Record (CDR) file format and transfer".
- 3GPP TS 32.296: "Telecommunication management; Charging management; Online Charging System (OCS) applications and interfaces".
- 3GPP TS 32.295: "Telecommunication management; Charging management; Charging Data Record (CDR) transfer".
- 3GPP TS 32.293: "Telecommunication management; Charging management; Proxy Function".

b Common 3GPP specifications

- 3GPP TS 33.201: "Access domain security".
- c other Domain and Service specific 3GPP / ETSI specifications
- d Relevant ITU Recommendations
- e Relevant IETF RFCs

- IETF RFC 959 (1985): "File Transfer Protocol".
- IETF RFC 1350 (1992): "TFTP Protocol".

Annex B (informative): Change history

	Change history							
Date		TSG Doc.	CR	Rev	Subject/Comment	Cat	Old	New
Dec 2007	SP-38	SP-070745	0202		Add new AVP codes to satisfy OMA charging requirements	С	8.0.0	8.1.0
Dec 2007	SP-38	SP-070745	0203		Add new values to PoC-User-Role-info-Units AVP - Align with OMA PoC	С	8.0.0	8.1.0
					charging requirements			
		SP-070745	0204		Add general description to PoC-Group-Name	В	8.0.0	8.1.0
		SP-070925	0205	1	Introduce Diameter details for SMS charging	В	8.0.0	8.1.0
		SP-080059	0206		Add IBCF to Node-Functionality AVP list of NEs	В	8.1.0	8.2.0
Mar 2008	SP-39	SP-080074	0207		Usage of CC-Correlation-Id in online charging - Align with IETF RFC	С	8.1.0	8.2.0
14 0000	00.00	00.00074	0000		4006	_	0.4.0	0.0.0
Mar 2008	SP-39	SP-080074	0208		Align Number-Of-Messages-Sent AVP in Diameter Binding for SMS	С	8.1.0	8.2.0
M = = 0000	00.00	OD 000074	0000		charging with new R8 TS 32.274	_	0.4.0	0.00
		SP-080074	0209		Corrections on Diameter AVP for SMS Charging	F	8.1.0	8.2.0
		SP-080074	0210		Add on Number Portability and Carrier Select routing information	В	8.1.0	8.2.0
		SP-080330	0211		Correction on SCCP-Address AVPs	F	8.2.0	8.3.0
		SP-080330	0212		Add PoC-Event-Type AVP into PoC-Information	В	8.2.0	8.3.0
		SP-080330	0213		Correction to PoC-Controlling-Address AVP and PoC-Group-Name AVP	F	8.2.0	8.3.0
Sep 2008	SP-41	SP-080466	0214		Correction of inconsistencies in Offline Charging and Online Charging	F	8.3.0	8.4.0
Con 2000	CD 44	CD 000000	0215		messages	_	0.2.0	0.4.0
		SP-080330	0215		Correction on AVP codes - Alignment with TS 29.230	F	8.3.0	8.4.0
		SP-080330	0216 0218		Multiple SMS destination - Alignment with TS 23.040	C F	8.3.0	8.4.0
		SP-080706		-	Completion on message tables	-	8.4.0	8.5.0
		SP-080707	0219	-	Service Context Id for MMTEL	В	8.4.0	8.5.0
		SP-080706	0220	-	Correction on AVP code allocation	F	8.4.0	8.5.0
		SP-080706	0221	-	Clarification on AVP descriptions for EPC Charging	F	8.4.0	8.5.0
		SP-080706	0222	-	Add SMS-SC as SMS node type	В	8.4.0	8.5.0
		SP-080706	0223	-	Additional Address Info for SMS charging	В	8.4.0	8.5.0
		SP-080706	0224	-	Add charging of SMS services to 32.299	В	8.4.0	8.5.0
		SP-080707	0225	-	TS 32.299 AVPs Introduction for MMTel charging	В	8.4.0	8.5.0
		SP-080706	0226	-	Correction on References Section	F	8.4.0	8.5.0
		SP-080706	0227	-	Addition of SDP offer and answer and clarification on media initiator	В	8.4.0	8.5.0
		SP-080706	0228	-	Additional non-3GPP access information	F	8.4.0	8.5.0
		SP-080706	0229	-	Add a new value to Trigger-Type AVP	В	8.4.0	8.5.0
		SP-080852	0217	-	TS 32.299 AVPs for offline charging - Rf interface from S-GW and P-GW	В	8.4.0	8.5.0
		SP-090206	0232		TS 32.299 MMTel information AVP alignment with 32.275 definition	В	8.5.0	8.6.0
		SP-090206	0235		Add CONF charging specific parameters	В	8.5.0	8.6.0
Mar 2009	SP-43	SP-090203	0230	1	Correction on 'Subscription Id' category used for EPS offline Charging	С	8.5.0	8.6.0
Mar 2009	SP-43	SP-090203	0231	-	Service-Type and Service-Mode in Supplementary-service AVP : format	F	8.5.0	8.6.0
			0000		change	D		
		SP-090206	0232	-	SMS AVP structure alignment	В	8.5.0	8.6.0
		SP-090045	0234		Add Serving-Node-Type AVP to PS-Information in 32.299	В	8.5.0	8.6.0
		SP-090206	0235	-	AoC Support in Ro	В	8.5.0	8.6.0
		SP-090045	0236	-	EPS Offline Charging - Complete PS-information AVP description	В	8.5.0	8.6.0
		SP-090203	0237	-	Multiple subscription-id in service-information for EPS offline Charging	В	8.5.0	8.6.0
Mar 2009	SP-43	SP-090206	0238	-	Missing information in PS information AVP for SGW/PGW CDRs in EPS offline charging	В	8.5.0	8.6.0
lun 2000	SD 44	SP-090432	0243		Correction of Recipient-Info AVP	F	960	8.7.0
	_	SP-090432	0243	-	AVP code allocation for DCD Charging	F	8.6.0	8.7.0
		SP-090432	0244		Rel-8 CR 32.299 alignment with RFC 4006	F	8.6.0	8.7.0
		SP-090432	0245	-	Rel-8 CR 32.299 clarification of ICID	F	8.6.0	8.7.0
		SP-090432	0246	<u> </u>	Remove generic "Non 3GPP specific information" parameter	F	8.6.0	8.7.0
Jun 2009		SP-090432	0248	_	Correction on PDP context usage	F	8.6.0	8.7.0
		SP-090432	0248	-	Correction on AoC-Information AVP	F	8.6.0	8.7.0
		SP-090432	0249	-	Correction on Refund Information	F	8.6.0	8.7.0
		SP-090432 SP-090432	0252	-	LCS-information AVP not complete	F	8.6.0	8.7.0
Jun 2009 Jun 2009		SP-090432	0253	-	PS-information AVP not complete PS-information AVP description alignment with 32.251 definition	F	8.6.0	8.7.0
Jun 2009		SP-090432	0254	-	Correction on EPC Charging	F	8.6.0	8.7.0
				-	Add MMTel supplementary services FA, CCBS&CCNR, MCID, CAT for			
Jun 2009	SP-44	SP-090294	0251	-	MMTel Charging	В	8.7.0	9.0.0
Jun 2009	SP-44	SP-090292	0255	-	Rel-9 CR 32.299 addition of online charging flag	В	8.7.0	9.0.0
		SP-090292	0256	-	Rel-9 CR 32.299 correction of timestamp granularity	В	8.7.0	9.0.0
		SP-090536	0258	-	Correction on AVP definitions	A	9.0.0	9.1.0
		SP-090536	0260	-	Correction on MMS-Information AVP	Α	9.0.0	9.1.0
		SP-090536	0262	-	Rel-9 CR 32.299 correction and alignment with TS 32.280	Α	9.0.0	9.1.0
		SP-090536	0264	-	Error in Number-Portability-Routing-Information AVP definition	Α	9.0.0	9.1.0
					, , , , , , , , , , , , , , , , , , , ,			

Sep 2009 SP-46 SP-909638 0266 -	I				1				
Sep 2009 SP-46 SP-90502 O267				0265	-	Add "Closed User Group (CUG)" for MMTel Charging	В		9.1.0
Sept 2009 SP-46 SP-090530 2058 . New AVPs for RTT support in IMS offline charging 					-				
Sep 2009 SP-45 SP-090530 COTTENDO NO 9.00 9.10 9.20 9.81 SP-090530 2072 Correction of fine sturping diameter types F 9.00 9.10 9.00 9.10 9.00 9.10 9.00 9.10 9.00 9.10 9.00 9.16 8.00 9.10 9.00 9.10 9.00 9.10 9.00 9.10 9.00 9.10 9.00 9.10 9.00 9.10 9.00 9.10 9.00 9.10 9.00 9.10 9.20 9.00 9.10 9.20 9.00 9.10 9.20 9.00 9.10 9.20 9.00 9.10 9.20 9.00 9.10 9.20 9.00 9.10 9.20 9.00 9.10 9.20 9.00 9.10 9.20 9.00 9.10 9.20 9.00 9.10 9.20 9.00 9.10 9.20 9.00 9.10 9.20 9.00 9.10 9.20 9.00 9.10 9.20 9.00 9.00 9.10 <td></td> <td></td> <td></td> <td></td> <td>-</td> <td></td> <td></td> <td></td> <td></td>					-				
Sep 2009 SP-46 SP-090597 COPTE Correction of time stamp diameter types F 9.00 9.10 9.00 9.00 9.10 9.00					-				
Sept 2009 SP-46 SP-090536 0274 . Correction of Accounting Input/Outrot Octets handling A 9.0.0 9.1.0					-				
Sept 2009 SP-45 SP-090537 0275 Emergency bearer service consideration for charging B 9.00 9.1.0 9.2.0 9.2.00 SP-46 SP-090720 0277 Addition of IP multicast delivery indicates below MMSIs information AVP A 9.1.0 9.2.0 9.					-		-		
Sept 2009 SP-46 SP-909720 0281 Addition of IP multicast delivery indicator below MBMS information AVP A 9.00 9.1.0 9.2.0 9					-	ů i i			
Dec 2009 SP-46 SP-909720 0281 Alignment of Address-Type AVP with 32.721 for "Volume Limit" in Change					-				
Dec 2009 SP-46 SP-990720 0.881 Condition AVP Control					-				
Dec 2009 SP-46 SP-90972 0.281 Condition AVP Dec 2009 SP-46 SP-90972 0.285 Multiple Change-Condition AVP for simultaneous Condition changes A 9.1.0 92.0 Dec 2009 SP-46 SP-90972 0.285 Multiple Change-Condition AVP for simultaneous Condition changes A 9.1.0 92.0 Dec 2009 SP-46 SP-90972 0.285 Multiple Change-Condition AVP and the Change Condition A 9.1.0 92.0 Dec 2009 SP-46 SP-90972 0.287 Correction on priority session treatment A 9.1.0 92.0 Alignment with TS 32 251 for "User location Change" Condition in A 9.1.0 92.0 Alignment with TS 32 251 for "User location Change" Condition in A 9.1.0 92.0 Alignment with TS 32 251 for "User location Change" Condition in A 9.1.0 92.0 Alignment with TS 32 251 for "User location Change" Condition in A 9.1.0 92.0 Alignment between Change-Condition AVP value with ASN1 A 9.1.0 92.0 Alignment between Change-Condition AVP value with ASN1 A 9.1.0 92.0 AVP for Account Experiment Information From OCS to IMS Application A 9.1.0 92.0 AVP for Account Experiment Information From OCS to IMS Application A 9.1.0 92.0 AVE for Account Experiment Information From OCS to IMS Application A 9.1.0 92.0 AVE for Account Experiment Information From OCS to IMS Application A 9.1.0 92.0 AVE for Account Experiment Information From OCS to IMS Application A 9.1.0 92.0 AVE for Account Experiment Information From OCS to IMS Application A 9.1.0 92.0 AVE for Account Experiment Information From OCS to IMS Application A 9.1.0 92.0 AVE for Account Experiment Information Information AVP A 9.1.0 92.0 AVE for Account Experiment Information Information AVP A 9.1.0 92.0 AVE for Account Experiment Information Information AVP A 9.1.0 92.0 AVE for Account Experiment Information Information AVP A 9.1.0 92.0 AVE for Account Experiment Information Information AVP A 9.1.0 92.0 AVE for Account Experiment Information AVP A 9.1.0 9			SP-090720	0279	-		А	9.1.0	9.2.0
Dec 2009 SP-46 SP-09072 0.283	Dec 2009	SP-46	SP-090720	0281	_		Δ	910	9.2.0
Dec 2009 SP-46 SP-90972 0.285	Dec 2009	SP-46			_				920
Dec 2009 SP-46 SP-090722 0285 MMTel related AVP applicable for Online Charging B 9,10, 9,20 020 Dec 2009 SP-46 SP-090720 0287 Correction on priority session treatment A 9,10, 9,20 020 Dec 2009 SP-46 SP-090720 0291 Service Condition Change Volume with ASN1 A 9,10, 9,20 020 SP-46 SP-090720 0291 Service Condition Change Value Vision (SSP-090721 0292 Service Condition Change Value Vision (SSP-090721 0292 Service Condition Change Value Vision (SSP-090721 0292 Service Condition Change Value Vision (SSP-090721 0293 Service Condition Change Value Vision (SSP-090721 0293 Service Condition Change Value Vision (SSP-090721 0294 Service Condition Change Value Vision (SSP-090721 0294 Service Condition Change Value Vision (SSP-090721 0295 Service Condition Change Value Vision (SSP-090721 0295 Service Condition Change Value Vision (SSP-090721 0295 Service Condition Change Value Vision (SSP-090721 0296 Service Condition Change Value Vision (SSP-090721 0296 Service Condition Change Value Vision (SSP-090721 0296 Service Condition Change Value Valu					_				
Dec 2009 SP-46 SP-090720 0281 Correction on priority session treatment					_				
Dec 2009 SP-46 SP-090720 2299 Charge-Condition AP A 9.10 3.20					_				
Dec 2009 SP-46 SP-090720 0291	1		01 000720	0207			, ·	0.1.0	
Dec 2009 SP-46 SP-090721 O299 - Alignment between Change-Condition AVP value with ASN1 A 1.10 9.20	Dec 2009	SP-46	SP-090720	0289	_		Α	9.1.0	9.2.0
Dec 2009 SP-46 SP-909721 0.299 - Service Condition/Change value "serviceStop" A 9.1.0 9.2.0 9.2.0 Poc 2009 SP-46 SP-909721 0.299 - Servers Ser				0200			, ,	01110	
Dec 2009 SP-46 SP-90721 0292 SP-978 SP-90721 0292 Severes	Dec 2009	SP-46	SP-090720	0291	_		Α	9.1.0	9.2.0
Dec 2009 SP-46 SP-909721 0293 - Aligning AoC - Information AVP with RTTI and subscription information C 91.0 32.0	D 0000								
Dec 2009 SP-46 SP-909721 0293 Aligning AoC - Information AVP with RTT1 and subscription information C 9.1.0 9.2.0 Dec 2009 SP-46 SP-909721 0295 Correction of Number Portability and Cartier's Select information AVPs A 9.1.0 9.2.0 0.2.0	Dec 2009	SP-46	SP-090721	0292	-		В	9.1.0	9.2.0
Dec 2009 SP-46 SP-909720 0295 Correction of Number Portability and Carrier Select Information AVPS A 9.1.0 9.2.0 0.2	Dec 2009	SP-46	SP-090721	0293	-		С	9.1.0	9.2.0
Dec 2009 SP-46 SP-900721 0.296 Add CSG parameters for CSG based online and offline charging B 9.1.0 9.2.0 9.3.0	Dec 2009	SP-46	SP-090720	0295	-		Α	9.1.0	9.2.0
Mar 2010 SP-47 SP-100040 0.299 - Correction of Role-of-Node AVP A. 9.2.0 9.3.0 Mar 2010 SP-47 SP-100040 0.301 - Alignment with TS 32.251 for 'Charging Characteristics Selection Mode" parameters A. 9.2.0 9.3.0 Mar 2010 SP-47 SP-100044 0.302 - Add CSG parameters CSG based online and offline charging F 9.2.0 9.3.0 Mar 2010 SP-47 SP-100044 0.303 - Mmfel related AVP applicable for Online Charging F 9.2.0 9.3.0 Mar 2010 SP-47 SP-100041 0.303 - Mmfel related AVP applicable for Online Charging F 9.2.0 9.3.0 Mar 2010 SP-47 SP-100041 0.307 - Correction for Online Charging from PGW - 3GPP2 User location A 9.2.0 9.3.0 Mar 2010 SP-47 SP-100044 0.309 - Add 'Personal Nation Newfork management' MMTel supplementary service charging shall be an administration of the parameters of the para	Dec 2009	SP-46	SP-090721	0296	-		В	9.1.0	9.2.0
Mar 2010 SP-47 SP-100040 0301 Alignment with TS 32.251 for "Charging Characteristics Selection Mode" A parameter parameter 9.2.0 9.3.0 Mar 2010 SP-47 SP-100041 0302 - Add CSG parameters for CSG based online and offline charging F 9.2.0 9.3.0 Mar 2010 SP-47 SP-100040 0303 - MMTel related AVP applicable for Online Charging F 9.2.0 9.3.0 Mar 2010 SP-47 SP-100041 0306 - Correction for offline Charging from PGW - SGPP2 User location A 9.2.0 9.3.0 Mar 2010 SP-47 SP-100041 0308 - Correction on SDP handling in IMS Charging F 9.2.0 9.3.0 Mar 2010 SP-47 SP-100044 0308 - Add "Personal Network management" MMTel supplementary service charging description B 9.2.0 9.3.0 Mar 2010 SP-48 SP-1000496 0312 - Correction on Supplementary service charging description B 9.2.0 9.3.0 Oct 2010 SP-49 SP-1000495 0312 <td>Mar 2010</td> <td>SP-47</td> <td>SP-100041</td> <td>0297</td> <td>-</td> <td>Correction on AVP code definitions</td> <td>F</td> <td>9.2.0</td> <td>9.3.0</td>	Mar 2010	SP-47	SP-100041	0297	-	Correction on AVP code definitions	F	9.2.0	9.3.0
Mar 2010 SP-47 SP-100040 0301 Alignment with TS 32.251 for "Charging Characteristics Selection Mode" A parameter parameter 9.2.0 9.3.0 Mar 2010 SP-47 SP-100041 0302 - Add CSG parameters for CSG based online and offline charging F 9.2.0 9.3.0 Mar 2010 SP-47 SP-100040 0303 - MMTel related AVP applicable for Online Charging F 9.2.0 9.3.0 Mar 2010 SP-47 SP-100041 0306 - Correction for offline Charging from PGW - SGPP2 User location A 9.2.0 9.3.0 Mar 2010 SP-47 SP-100041 0308 - Correction on SDP handling in IMS Charging F 9.2.0 9.3.0 Mar 2010 SP-47 SP-100044 0308 - Add "Personal Network management" MMTel supplementary service charging description B 9.2.0 9.3.0 Mar 2010 SP-48 SP-1000496 0312 - Correction on Supplementary service charging description B 9.2.0 9.3.0 Oct 2010 SP-49 SP-1000495 0312 <td>Mar 2010</td> <td>SP-47</td> <td>SP-100040</td> <td>0299</td> <td>-</td> <td>Correction of Role-of-Node AVP</td> <td>Α</td> <td>9.2.0</td> <td>9.3.0</td>	Mar 2010	SP-47	SP-100040	0299	-	Correction of Role-of-Node AVP	Α	9.2.0	9.3.0
Mar 2010 SP-44 SP-100040 0301 . parameter Add CSG parameters for CSG based online and offline charging F 9.20 9.3.0 Mar 2010 SP-47 SP-100040 0303 . Add CSG parameters for CSG based online and offline charging F 9.20 9.3.0 Mar 2010 SP-47 SP-100040 0305 . Correction for offline Charging from PGW - 3GPP2 User location A 9.2.0 9.3.0 Mar 2010 SP-47 SP-100041 0306 . Remove unused Service-Condition-Change AVP F 9.2.0 9.3.0 Mar 2010 SP-47 SP-100041 0306 . Remove unused Service-Condition-Change AVP F 9.2.0 9.3.0 Mar 2010 SP-47 SP-100041 0306 . Remove unused Service-Condition-Change AVP F 9.2.0 9.3.0 Mar 2010 SP-47 SP-100044 0308 . Add 'Personal Network management' MMTel supplementary service charging description Add 'Personal Network management' MMTel supplementary service charging description Add 'Customized Ringing Signal (CRS)' MMTel supplementary service charging description Add 'Customized Ringing Signal (CRS)' MMTel supplementary service charging description Add 'Customized Ringing Signal (CRS)' MMTel supplementary service charging description Add 'Customized Ringing Signal (CRS)' MMTel supplementary service charging description Add 'Customized Ringing Signal (CRS)' MMTel supplementary service Add 'Customized Ringing Ring	1								0.0.0
Mar 2010 SP-47 SP-100044 0303 . MMTel related AVP applicable for Online Charging F 9.20 9.30 9.30 Mar 2010 SP-47 SP-100041 0306 . Correction for offline Charging from PGW - 3GPP2 User location A 9.20 9.30 9.30 Mar 2010 SP-47 SP-100041 0306 . Remove unused Service-Condition-Change AVP F 9.20 9.30 9.30 Mar 2010 SP-47 SP-100041 0307 . Correction on SDP handling in IMS Charging F 9.20 9.30 9.30 Mar 2010 SP-47 SP-100044 0308 . Add "Dersonal Network management" MMTel supplementary service charging description Add "Dersonal Network management" MMTel supplementary service charging description Add "Dersonal Network management" MMTel supplementary service SP-10044 Add "Customized Ringing Signal (CRS)" MMTel supplementary service Charging description Add "Customized Ringing Signal (CRS)" MMTel supplementary service SP-10045 SP-100265 0312 Correction on AVP definitions A 9.30 9.40 9.50 Cot 2010 SP-49 SP-100496 0314 Correction for Dual IP addresses associated to one PDN connection A 9.40 9.50 Cot 2010 SP-49 SP-100497 0320 Correction on Event Charging with Reservation A 9.40 9.50 Cot 2010 SP-49 SP-100497 0320 Correction on Event Charging with Reservation A 9.40 9.50 SP-100787 0322 Correction of Inter-Operator-Identifier AVP - Align with TS 32.260 A 9.50 9.60 SP-50 SP-100787 0322 Correction of Inter-Operator-Identifier AVP - Align with TS 32.260 A 9.50 9.60 SP-50 SP-100789 0324 Correction of Inter-Operator-Identifier AVP - Align with TS 20.212 Add missing enumeration value for E-CSCF network element in Node-National Process of the Authorized-QoS AVP F 9.50 9.60 0.00 SP-51 SP-110108 0330 Adding CDR fields needed for Machine Type Communication B 0.00 0.10	Mar 2010	SP-47	SP-100040	0301	-		Α	9.2.0	9.3.0
Max 2010 SP-47 SP-100040 0305 Correction for offline Charging from PGW - 3GPP2 User location A 9.2.0 9.3.0 Mar 2010 SP-47 SP-100041 0306 Remove unused Service-Condition-Change APP F 9.2.0 9.3.0 Mar 2010 SP-47 SP-100041 0307 Correction on SDP handling in IMS Charging F 9.2.0 9.3.0 Mar 2010 SP-47 SP-100044 0308 - Add "Customing in IMS Charging Mar 2010 SP-49 SP-100044 0309 - Add "Customized Ringing Signal (CRS)" MMTel supplementary service charging description B 9.2.0 9.3.0 Oct 2010 SP-49 SP-100496 0314 Correction on Dual Pladdresses associated to one PDN connection A 9.4.0 9.5.0 Oct 2010 SP-49 SP-100496 0314 Correction on Charging-Rule-Based-Name AVP - Alignment with TS A 9.4.0 9.5.0 Oct 2010 SP-49 SP-100496 0317 Correction on Event Charging with Reservation A 9.4.0 9.5.0 Oct 2010 SP-49	Mar 2010	SP-47	SP-100041	0302	-	Add CSG parameters for CSG based online and offline charging	F	9.2.0	9.3.0
Mar 2010 SP-47 SP-100041 0306 Remove unused Service-Condition-Change AVP F 9.2.0 9.3.0 Mar 2010 SP-47 SP-100041 0307 Correction on SDP handling in IMS Charging F 9.2.0 9.3.0 9.3.0 Mar 2010 SP-47 SP-100044 0308 Add "Personal Network management" MMTel supplementary service charging description Add "Customized Ringing Signal (CRS)" MMTel supplementary service charging description Add "Customized Ringing Signal (CRS)" MMTel supplementary service charging description Add "Customized Ringing Signal (CRS)" MMTel supplementary service charging description Add "Customized Ringing Signal (CRS)" MMTel supplementary service charging description Add "Customized Ringing Signal (CRS)" MMTel supplementary service charging description Add "Customized Ringing Signal (CRS)" MMTel supplementary service charging description Add "Customized Ringing Signal (CRS)" MMTel supplementary service Add "S.0.0 9.4.0 9.3.0 9.4.0 9.5.0 9.2.0 9.3.0 9.4.0 9.5.0 9.2.0 9.3.0 9.4.0 9.5.	Mar 2010	SP-47	SP-100044	0303	ı		F	9.2.0	9.3.0
Mar 2010 SP-47 SP-100041 0307 Correction on SDP handling in IMS Charging F 9.2.0 9.3.0 Mar 2010 SP-47 SP-100044 0308 - Add "Personal Network management" IMMTel supplementary service charging description B 9.2.0 9.3.0 Mar 2010 SP-48 SP-100044 0309 - Add "Customized Ringing Signal (CRS)" IMMTel supplementary service charging description A 9.3.0 9.3.0 Jun 2010 SP-48 SP-100046 0312 - Correction on AVP definitions A 9.3.0 9.4.0 Oct 2010 SP-49 SP-100496 0314 - Correction on Charging-Rule-Based-Name AVP - Alignment with TS A 9.4.0 9.5.0 Oct 2010 SP-49 SP-100496 0319 - Correction on Charging-Rule-Based-Name AVP - Alignment with TS A 9.4.0 9.5.0 Oct 2010 SP-49 SP-100496 0319 - Correction on Event Charging with Reservation A 9.4.0 9.5.0 Dec 2010 SP-50 SP-100757 0322 C	Mar 2010	SP-47	SP-100040	0305	-	Correction for offline Charging from PGW - 3GPP2 User location	Α	9.2.0	9.3.0
Mar 2010 SP-47 SP-100044 0308 - Add "Personal Network management" MMTel supplementary service charging description B 9.2.0 9.3.0 Mar 2010 SP-48 SP-100044 0309 - Add "Customized Ringing Signal (CRS)" MMTel supplementary service charging description B 9.2.0 9.3.0 Jun 2010 SP-48 SP-100265 0312 - Correction on AVP definitions A 9.3.0 9.4.0 Oct 2010 SP-49 SP-100495 0317 - Correction on Charging-Rule-Based-Name AVP - Alignment with TS A 9.4.0 9.5.0 Oct 2010 SP-49 SP-100495 0317 - Correction on Event Charging with Reservation A 9.4.0 9.5.0 Oct 2010 SP-49 SP-100756 0328 - Correction of Inter-Operator-Identifier AVP - Align with TS 32.260 A 9.5.0 9.6.0 Dec 2010 SP-50 SP-100756 0322 - Correction of Inter-Operator-Identifier AVP - Align with TS 32.260 A 9.5.0 9.6.0 Dec 2010 SP-50 SP-10				0306	-	Remove unused Service-Condition-Change AVP			
Mar 2010 SP-400044 0308 - charging description B 9.2.0 93.0 Mar 2010 SP-47 SP-100044 0309 - charging description Add "Customized Ringing Signal (CRS)" MMTel supplementary service charging description A 9.3.0	Mar 2010	SP-47	SP-100041	0307	-	Correction on SDP handling in IMS Charging	F	9.2.0	9.3.0
Mar 2010 SP-48 SP-100044 O309 Add "Customized Ringing Signal (CRS)" MMTel supplementary service S 9.2.0 O3.0 Add "Customized Ringing Signal (CRS)" MMTel supplementary service S 9.2.0 O3.0 O3.0 O4.0 O5.0	Mar 2010	SP-47							930
Jun 2010 SP-48 SP-100444 O309 Correction on AVP definitions A 9.3.0 9.4.0	Iviai 2010	01 -47	SP-100044	0308	-		В	9.2.0	3.3.0
Jun 2010 SP-48 SP-10046 SP-49 SP-100496 O312 Correction on AVP definitions A 9.3.0 9.4.0 Oct 2010 SP-49 SP-100496 O314 Correction on Charging-Rule-Based-Name AVP - Alignment with TS A 9.4.0 9.5.0 Oct 2010 SP-49 SP-100496 O319 Correction on Charging-Rule-Based-Name AVP - Alignment with TS A 9.4.0 9.5.0 Oct 2010 SP-49 SP-100496 O319 Correction on Event Charging with Reservation A 9.4.0 9.5.0 Oct 2010 SP-49 SP-100497 O320 Correction of Event Charging with Reservation A 9.4.0 9.5.0 Oct 2010 SP-50 SP-100756 O328 Correction of Inter-Operator-Identifier AVP - Align with TS 32.260 A 9.5.0 9.6.0 Oct 2010 SP-50 SP-100757 O322 Correction of Inter-Operator-Identifier AVP - Align with TS 32.260 A 9.5.0 9.6.0 Oct 2010 SP-50 SP-100759 O324 2 Add missing LCS-Format-Indicator AVP value for "SIP_URL" F 9.5.0 9.6.0 Oct 2010 SP-50 SP-100759 O325 SP-100759 O325 SP-100759 O325 SP-100759 O325 SP-110109 O329 Charging Add E.164 harmonized address format to the current E.212 in MMS C Octavity Octavity C Octavity Octa	Mar 2010	SP-47							930
Oct 2010 SP-49 SP-100496 0314 - Correction for Dual IP addresses associated to one PDN connection A 9.4.0 9.5.0 Oct 2010 SP-49 SP-100496 0317 - Correction on Charging-Rule-Based-Name AVP - Alignment with TS A 9.4.0 9.5.0 Oct 2010 SP-49 SP-100496 0319 - Correction on Event Charging with Reservation A 9.4.0 9.5.0 Dec 2010 SP-59 SP-100756 0329 - Correction of Reason-Code AVP F 9.4.0 9.5.0 Dec 2010 SP-50 SP-100756 0329 - Correction of Inter-Operator-Identifier AVP - Align with TS 32.260 A 9.5.0 9.6.0 Dec 2010 SP-50 SP-100757 0322 - Correction of Trigger-Type AVP F 9.5.0 9.6.0 Dec 2010 SP-50 SP-100759 0325 2 Add missing LCS-Format-Indicator AVP value for "SIP_URL" F 9.5.0 9.6.0 Mar 2010 SP-51 SP-110109 0329 1 Add in Eval Hamonize					-				
Oct 2010 SP-49 SP-100495 0317 Correction on Charging-Rule-Based-Name AVP - Alignment with TS A 9.4.0 9.5.0 Oct 2010 SP-49 SP-100496 0319 - Correction on Event Charging with Reservation A 9.4.0 9.5.0 Oct 2010 SP-50 SP-100756 0328 - Correction of Inter-Operator-Identifier AVP - Align with TS 32.260 A 9.5.0 9.6.0 Dec 2010 SP-50 SP-100757 0322 - Correction of Inter-Operator-Identifier AVP - Align with TS 32.260 A 9.5.0 9.6.0 Dec 2010 SP-50 SP-100757 0322 - Correction of Trigger-Type AVP F 9.5.0 9.6.0 Dec 2010 SP-50 SP-100759 0325 2 Replace the Authorized-QoS AVP name with Authorised-QoS AVP F 9.5.0 9.6.0 Mar 2010 SP-51 SP-110109 0333 3 Addit nernal structure and derose format to the current E.212 in MMS C 10.0.0 10.1.0 Mar 2010 SP-51 SP-110108 0332 2					-				
Oct 2010 SP-49 SP-100496 0317 23.203 23.203 A 9.4.0 9.5.0	Oct 2010	SP-49	SP-100496	0314	-		Α	9.4.0	9.5.0
Oct 2010 SP-49 SP-100496 O319 Correction on Event Charging with Reservation A 9.4.0 9.5.0	Oct 2010	SP-49	SP-100495	0047			Α		9.5.0
Oct 2010 SP-49 SP-100497 0320 Correction of Reason-Code AVP F 9.4.0 9.5.0 Dec 2010 SP-50 SP-100756 0328 Correction of Inter-Operator-Identifier AVP - Align with TS 32.260 A 9.5.0 9.6.0 Dec 2010 SP-50 SP-100757 0322 Correction of Trigger-Type AVP F 9.5.0 9.6.0 Dec 2010 SP-50 SP-100758 0324 2 Add missing LCS-Format-Indicator AVP value for "SIP_URL" F 9.5.0 9.6.0 Dec 2010 SP-50 SP-100759 0325 2 Replace the Authorized-QoS AVP name with Authorised-QoS AVP F 9.6.0 10.0.0 Dec 2010 SP-51 SP-110109 0329 1 Charging C Charging	O-+ 2010	CD 40	CD 40040C		-		۸		
Dec 2010 SP-50 SP-100756 0328 Correction of Inter-Operator-Identifier AVP - Align with TS 32.260 A 9.5.0 9.6.0					-				
Dec 2010 SP-50 SP-100757 0322 Correction of Trigger-Type AVP F 9.5.0 9.6.0					-				
Dec 2010 SP-50 SP-100758 O324 2 Add missing LCS-Format-Indicator AVP value for "SIP_URL" F 9.5.0 9.6.0					-				
Dec 2010 SP-50 SP-100759 0325 2 Replace the Authorized-QoS AVP name with Authorised-QoS AVP F 9.6.0 10.0.0					-				
Mar 2010 SP-51 SP-110109 0329 1 Add E.164 harmonized address format to the current E.212 in MMS C 10.0.0 10.1.0 Mar 2010 SP-51 SP-110105 0330 3 Adding CDR fields needed for Machine Type Communication B 10.0.0 10.1.0 Mar 2010 SP-51 SP-110108 0332 2 Add insigning enumeration value for E-CSCF network element in Node-Functionality AVP - Align with 32.298 A 10.0.0 10.1.0 Mar 2010 SP-51 SP-110108 0336 1 Add internal structure and encoding for the Location-Estimate AVP A 10.0.0 10.1.0 Mar 2010 SP-51 SP-110109 0340 2 Correction of CSG trigger handling - Alignment with TS 29.212 A 10.0.0 10.1.0 Mar 2010 SP-51 SP-110109 0345 1 Rod dition of IARI in IMS charging information, alignment with TS 29.212 A 10.0.0 10.1.0 Mar 2010 SP-51 SP-110119 0349 1 R10 32299 Correction on AVP Subscriber-role F 10.0.0 10.1.0 May 2011									
Mar 2010 SP-51 SP-110109 0329 1 Charging C 10.0.0 10.1.0 Mar 2010 SP-51 SP-110105 0330 3 Adding CDR fields needed for Machine Type Communication B 10.0.0 10.1.0 Mar 2010 SP-51 SP-110108 0332 2 Add missing enumeration value for E-CSCF network element in Node-Functionality AVP - Align with 32.298 A 10.0.0 10.1.0 Mar 2010 SP-51 SP-110109 0340 2 Correction to charging scenarios D 10.0.0 10.1.0 Mar 2010 SP-51 SP-110109 0345 1 Addition of IARI in IMS charging information, alignment with TS 29.212 A 10.0.0 10.1.0 Mar 2010 SP-51 SP-110109 0345 1 Addition of IARI in IMS charging information, alignment with TS 29.212 A 10.0.0 10.1.0 Mar 2010 SP-51 SP-110109 0345 1 R10 32299 Correction on AVP Subscriber-role F 10.0.0 10.1.0 Mar 2010 SP-51 SP-110281 0352 <t< td=""><td></td><td></td><td>3F-100/59</td><td>∪3∠5</td><td>_</td><td></td><td>Г</td><td>J.O.U</td><td>10.0.0</td></t<>			3F-100/59	∪3∠5	_		Г	J.O.U	10.0.0
Mar 2010 SP-51 SP-110105 0330 3 Adding CDR fields needed for Machine Type Communication B 10.0.0 10.1.0	Mar 2010	SP-51	SP-110100	ევვი	1		_	10.00	10.1.0
Mar 2010 SP-51 SP-110108 0332 2 Add missing enumeration value for E-CSCF network element in Node-Functionality AVP - Align with 32.298 A 10.0.0 10.1.0 Mar 2010 SP-51 SP-110108 0336 1 Add internal structure and encoding for the Location-Estimate AVP A 10.0.0 10.1.0 Mar 2010 SP-51 SP-110109 0340 2 Correction to charging scenarios D 10.0.0 10.1.0 Mar 2010 SP-51 SP-110109 0345 1 Correction of CSG trigger handling - Alignment with TS 29.212 A 10.0.0 10.1.0 Mar 2010 SP-51 SP-110109 0345 1 Rddition of IARI in IMS charging information, alignment with TS 29.212 A 10.0.0 10.1.0 Mar 2010 SP-51 SP-110109 0345 1 Rddition of IARI in IMS charging information, alignment with TS 29.212 A 10.0.0 10.1.0 Mar 2010 SP-51 SP-110112 0349 1 Rdd 'Advice Of Charge (AoC)' MMTel supplementary service Charging description - Align with 32.275 B 10.0.0 10.1.0 May 2011 SP-52 SP-110281 0356	Mar 2010	SD-51							
Mar 2010 SP-51 SP-110108 0332 2 Functionality AVP - Align with 32.298 A 10.0.0 10.1.0 Mar 2010 SP-51 SP-110108 0336 1 Add internal structure and encoding for the Location-Estimate AVP A 10.0.0 10.1.0 Mar 2010 SP-51 SP-110109 0340 2 Correction to charging scenarios D 10.0.0 10.1.0 Mar 2010 SP-51 SP-110108 0344 1 Correction of CSG trigger handling - Alignment with TS 29.212 A 10.0.0 10.1.0 Mar 2010 SP-51 SP-110109 0345 1 Addition of IARI in IMS charging information, alignment with TS 29.212 A 10.0.0 10.1.0 Mar 2010 SP-51 SP-110109 0345 1 R10 32299 Correction on AVP Subscriber-role F 10.0.0 10.1.0 Mar 2010 SP-51 SP-110112 0349 - Add 'Advice Of Charge (AoC)' MMTel supplementary service Charging description - Align with 32.275 B 10.0.0 10.1.0 May 2011 SP-52 SP-110281			51 -110103	0000	J	Add missing enumeration value for F-CSCF network element in Node-		10.0.0	
Mar 2010 SP-51 SP-110108 0336 1 Add internal structure and encoding for the Location-Estimate AVP A 10.0.0 10.1.0 Mar 2010 SP-51 SP-110109 0340 2 Correction to charging scenarios D 10.0.0 10.1.0 Mar 2010 SP-51 SP-110108 0344 1 Correction of CSG trigger handling - Alignment with TS 29.212 A 10.0.0 10.1.0 Mar 2010 SP-51 SP-110109 0345 1 Addition of IARI in IMS charging information, alignment with TS 29.212 A 10.0.0 10.1.0 Mar 2010 SP-51 SP-110109 0345 1 R10 32299 Correction on AVP Subscriber-role F 10.0.0 10.1.0 Mar 2010 SP-51 SP-110112 0349 - R10 32299 Correction on AVP Subscriber-role F 10.0.0 10.1.0 May 2011 SP-52 SP-110281 0352 1 Correction on Re-authorization Request Message F 10.1.0 10.2.0 May 2011 SP-52 SP-110281 0356 1 <th< td=""><td>Mar 2010</td><td>SP-51</td><td>SP-110108</td><td>0332</td><td>2</td><td></td><td>Α</td><td>10.0.0</td><td>10.1.0</td></th<>	Mar 2010	SP-51	SP-110108	0332	2		Α	10.0.0	10.1.0
Mar 2010 SP-51 SP-110109 0340 2 Correction to charging scenarios D 10.0.0 10.1.0 Mar 2010 SP-51 SP-110108 0344 1 Correction of CSG trigger handling - Alignment with TS 29.212 A 10.0.0 10.1.0 Mar 2010 SP-51 SP-110109 0345 1 Addition of IARI in IMS charging information, alignment with TS 29.215 B 10.0.0 10.1.0 Mar 2010 SP-51 SP-110109 0347 1 R10 32299 Correction on AVP Subscriber-role F 10.0.0 10.1.0 Mar 2010 SP-51 SP-110112 0349 - Add 'Advice Of Charge (AoC)' MMTel supplementary service Charging description - Align with 32.275 B 10.0.0 10.1.0 May 2011 SP-52 SP-110281 0352 1 Correction to Re-authorization Request Message F 10.1.0 10.2.0 May 2011 SP-52 SP-110240 0359 1 Correction on RAT-Type AVP, alignment with TS 29.212, Gx interface F 10.1.0 10.2.0 May 2011 SP-52 SP-110404 <td>Mar 2010</td> <td>SP-51</td> <td></td> <td></td> <td></td> <td></td> <td></td> <td></td> <td></td>	Mar 2010	SP-51							
Mar 2010 SP-51 SP-110108 0344 1 Correction of CSG trigger handling - Alignment with TS 29.212 A 10.0.0 10.1.0 Mar 2010 SP-51 SP-110109 0345 1 Addition of IARI in IMS charging information, alignment with TS 22.115 and TS 23.228 B 10.0.0 10.1.0 Mar 2010 SP-51 SP-110109 0347 1 R10 32299 Correction on AVP Subscriber-role F 10.0.0 10.1.0 Mar 2010 SP-51 SP-110112 0349 - Add 'Advice Of Charge (AoC)' MMTel supplementary service Charging description - Align with 32.275 B 10.1.0 10.1.0 May 2011 SP-52 SP-110281 0352 1 Correction to Re-authorization Request Message F 10.1.0 10.2.0 May 2011 SP-52 SP-110404 0359 1 Correction on Re-authorization Request Message F 10.1.0 10.2.0 May 2011 SP-52 SP-110404 0359 1 Correction on Re-authorization Request Message F 10.1.0 10.2.0 May 2011 SP-52 SP-1									
Mar 2010 SP-51 SP-110109 0345 1 Addition of IARI in IMS charging information, alignment with TS 22.115 and TS 23.228 B 10.0.0 10.1.0 Mar 2010 SP-51 SP-110109 0347 1 R10 32299 Correction on AVP Subscriber-role F 10.0.0 10.1.0 Mar 2010 SP-51 SP-110112 0349 - Add 'Advice Of Charge (AoC)' MMTel supplementary service Charging description - Align with 32.275 B 10.1.0 10.1.0 May 2011 SP-52 SP-110281 0352 1 Correction to Re-authorization Request Message F 10.1.0 10.2.0 May 2011 SP-52 SP-110281 0356 1 Correction of RAT-Type AVP, alignment with TS 29.212, Gx interface F 10.1.0 10.2.0 May 2011 SP-52 SP-110404 0359 1 Correction on essential supported fields in EPC Online Charging A 10.1.0 10.2.0 May 2011 SP-52 SP-110404 0362 1 Correction on Rf interface for missing information in SGW CDR A 10.1.0 10.2.0 May 2011									
Mar 2010 SP-51 SP-110109 0345 1 and TS 23.228 B 10.0.0 10.1.0 Mar 2010 SP-51 SP-110109 0347 1 R10 32299 Correction on AVP Subscriber-role F 10.0.0 10.1.0 Mar 2010 SP-51 SP-110112 0349 - Add 'Advice Of Charge (AoC)' MMTel supplementary service Charging description - Align with 32.275 B 10.1.0 10.1.0 May 2011 SP-52 SP-110281 0352 1 Correction to Re-authorization Request Message F 10.1.0 10.2.0 May 2011 SP-52 SP-110281 0356 1 Correction of RAT-Type AVP, alignment with TS 29.212, Gx interface F 10.1.0 10.2.0 May 2011 SP-52 SP-110404 0359 1 Correction on essential supported fields in EPC Online Charging A 10.1.0 10.2.0 May 2011 SP-52 SP-110404 0362 1 Correction on Rf interface for missing information in SGW CDR A 10.1.0 10.2.0 May 2011 SP-52 SP-110280 0363								2.3.3	
Mar 2010 SP-51 SP-110109 0347 1 R10 32299 Correction on AVP Subscriber-role F 10.0.0 10.1.0 Mar 2010 SP-51 SP-110112 0349 - Add 'Advice Of Charge (AoC)' MMTel supplementary service Charging description - Align with 32.275 B 10.1.0 10.1.0 May 2011 SP-52 SP-110281 0352 1 Correction to Re-authorization Request Message F 10.1.0 10.2.0 May 2011 SP-52 SP-110281 0356 1 Correction of RAT-Type AVP, alignment with TS 29.212, Gx interface F 10.1.0 10.2.0 May 2011 SP-52 SP-110404 0359 1 Correction on essential supported fields in EPC Online Charging A 10.1.0 10.2.0 May 2011 SP-52 SP-110404 0362 1 Correction on Rf interface for missing information in SGW CDR A 10.1.0 10.2.0 May 2011 SP-52 SP-110294 0363 1 AVPs enhancement for OMR Charging introduction B 10.1.0 10.2.0 May 2011 SP-52 SP-11	Mar 2010	SP-51	SP-110109	0345	1		В	10.0.0	10.1.0
Mar 2010 SP-51 SP-110112 0349 - Add 'Advice Of Charge (AoC)' MMTel supplementary service Charging description - Align with 32.275 B 10.1.0 May 2011 SP-52 SP-110281 0352 1 Correction to Re-authorization Request Message F 10.1.0 10.2.0 May 2011 SP-52 SP-110281 0356 1 Correction of RAT-Type AVP, alignment with TS 29.212, Gx interface F 10.1.0 10.2.0 May 2011 SP-52 SP-110404 0359 1 Correction on essential supported fields in EPC Online Charging A 10.1.0 10.2.0 May 2011 SP-52 SP-110404 0362 1 Correction on Rf interface for missing information in SGW CDR A 10.1.0 10.2.0 May 2011 SP-52 SP-110294 0363 1 AVPs enhancement for OMR Charging introduction B 10.1.0 10.2.0 May 2011 SP-52 SP-110280 0365 1 Correction in SCC AS CDR for IMS service continuity A 10.1.0 10.2.0 May 2011 SP-52 SP-110281	Mar 2010	SP-51			1				
May 2011 SP-51 SP-110112 0349 - description - Align with 32.275 B 10.0.0 10.1.0 May 2011 SP-52 SP-110281 0352 1 Correction to Re-authorization Request Message F 10.1.0 10.2.0 May 2011 SP-52 SP-110281 0356 1 Correction of RAT-Type AVP, alignment with TS 29.212, Gx interface F 10.1.0 10.2.0 May 2011 SP-52 SP-110404 0359 1 Correction on essential supported fields in EPC Online Charging A 10.1.0 10.2.0 May 2011 SP-52 SP-110404 0362 1 Correction on Rf interface for missing information in SGW CDR A 10.1.0 10.2.0 May 2011 SP-52 SP-110294 0363 1 AVPs enhancement for OMR Charging introduction B 10.1.0 10.2.0 May 2011 SP-52 SP-110280 0365 1 Correction in SCC AS CDR for IMS service continuity A 10.1.0 10.2.0 May 2011 SP-52 SP-110281 0366 1									
May 2011 SP-52 SP-110281 0352 1 Correction to Re-authorization Request Message F 10.1.0 10.2.0 May 2011 SP-52 SP-110281 0356 1 Correction of RAT-Type AVP, alignment with TS 29.212, Gx interface F 10.1.0 10.2.0 May 2011 SP-52 SP-110404 0359 1 Correction on essential supported fields in EPC Online Charging A 10.1.0 10.2.0 May 2011 SP-52 SP-110404 0362 1 Correction on Rf interface for missing information in SGW CDR A 10.1.0 10.2.0 May 2011 SP-52 SP-110294 0363 1 AVPs enhancement for OMR Charging introduction B 10.1.0 10.2.0 May 2011 SP-52 SP-110280 0365 1 Correction in SCC AS CDR for IMS service continuity A 10.1.0 10.2.0 May 2011 SP-52 SP-110281 0366 1 Correction on IMS Application Reference Identifier (IARI) in IMS Charging F 10.1.0 10.2.0 May 2011 SP-52 SP-110317	IVIAT ZUTU	SP-51	SP-110112	0349	Ŀ	description - Align with 32.275		10.0.0	10.1.0
May 2011 SP-52 SP-110281 0356 1 Correction of RAT-Type AVP, alignment with TS 29.212, Gx interface F 10.1.0 10.2.0 May 2011 SP-52 SP-110404 0359 1 Correction on essential supported fields in EPC Online Charging A 10.1.0 10.2.0 May 2011 SP-52 SP-110404 0362 1 Correction on Rf interface for missing information in SGW CDR A 10.1.0 10.2.0 May 2011 SP-52 SP-110294 0363 1 AVPs enhancement for OMR Charging introduction B 10.1.0 10.2.0 May 2011 SP-52 SP-110280 0365 1 Correction in SCC AS CDR for IMS service continuity A 10.1.0 10.2.0 May 2011 SP-52 SP-110281 0366 1 Correction on IMS Application Reference Identifier (IARI) in IMS Charging F 10.1.0 10.2.0 May 2011 SP-52 SP-110317 0350 1 Rc Context Definition for Diameter Usage B 10.2.0 11.0.0 Sep 2011 SP-53 SP-110528	May 2011	SP-52			1		F	10.1.0	10.2.0
May 2011 SP-52 SP-110404 0359 1 Correction on essential supported fields in EPC Online Charging A 10.1.0 10.2.0 May 2011 SP-52 SP-110404 0362 1 Correction on Rf interface for missing information in SGW CDR A 10.1.0 10.2.0 May 2011 SP-52 SP-110294 0363 1 AVPs enhancement for OMR Charging introduction B 10.1.0 10.2.0 May 2011 SP-52 SP-110280 0365 1 Correction in SCC AS CDR for IMS service continuity A 10.1.0 10.2.0 May 2011 SP-52 SP-110281 0366 1 Correction on IMS Application Reference Identifier (IARI) in IMS Charging F 10.1.0 10.2.0 May 2011 SP-52 SP-110317 0350 1 Rc Context Definition for Diameter Usage B 10.2.0 11.0.0 Sep 2011 SP-53 SP-110528 0370 - Correction on PDN connection identifier for Charging A 11.0.0 11.1.0	May 2011	SP-52	SP-110281	0356	1		F	10.1.0	10.2.0
May 2011 SP-52 SP-110404 0362 1 Correction on Rf interface for missing information in SGW CDR A 10.1.0 10.2.0 May 2011 SP-52 SP-110294 0363 1 AVPs enhancement for OMR Charging introduction B 10.1.0 10.2.0 May 2011 SP-52 SP-110280 0365 1 Correction in SCC AS CDR for IMS service continuity A 10.1.0 10.2.0 May 2011 SP-52 SP-110281 0366 1 Correction on IMS Application Reference Identifier (IARI) in IMS Charging F 10.1.0 10.2.0 May 2011 SP-52 SP-110317 0350 1 Rc Context Definition for Diameter Usage B 10.2.0 11.0.0 Sep 2011 SP-53 SP-110528 0370 - Correction on PDN connection identifier for Charging A 11.0.0 11.1.0 Sep 2011 SP-53 Correction for dynamic address flags associated to PDN connection of 11.1.0				0359	1	Correction on essential supported fields in EPC Online Charging	Α	10.1.0	10.2.0
May 2011 SP-52 SP-110294 0363 1 AVPs enhancement for OMR Charging introduction B 10.1.0 10.2.0 May 2011 SP-52 SP-110280 0365 1 Correction in SCC AS CDR for IMS service continuity A 10.1.0 10.2.0 May 2011 SP-52 SP-110281 0366 1 Correction on IMS Application Reference Identifier (IARI) in IMS Charging F 10.1.0 10.2.0 May 2011 SP-52 SP-110317 0350 1 Rc Context Definition for Diameter Usage B 10.2.0 11.0.0 Sep 2011 SP-53 SP-110528 0370 - Correction on PDN connection identifier for Charging A 11.0.0 11.1.0 Sep 2011 SP-53 Correction for dynamic address flags associated to PDN connection of 11.1.0	May 2011	SP-52	SP-110404	0362	1		Α	10.1.0	10.2.0
May 2011 SP-52 SP-110280 0365 1 Correction in SCC AS CDR for IMS service continuity A 10.1.0 10.2.0 May 2011 SP-52 SP-110281 0366 1 Correction on IMS Application Reference Identifier (IARI) in IMS Charging F 10.1.0 10.2.0 May 2011 SP-52 SP-110317 0350 1 Rc Context Definition for Diameter Usage B 10.2.0 11.0.0 Sep 2011 SP-53 SP-110528 0370 - Correction on PDN connection identifier for Charging A 11.0.0 11.1.0 Sep 2011 SP-53 Correction on PDN connection for dynamic address flags associated to PDN connection of 11.1.0				0363	1	AVPs enhancement for OMR Charging introduction	В		
May 2011SP-52SP-11028103661Correction on IMS Application Reference Identifier (IARI) in IMS ChargingF10.1.010.2.0May 2011SP-52SP-11031703501Rc Context Definition for Diameter UsageB10.2.011.0.0Sep 2011SP-53SP-1105280370-Correction on PDN connection identifier for ChargingA11.0.011.1.0Sep 2011SP-53SP-53Correction for dynamic address flags associated to PDN connection of11.1.0	May 2011	SP-52	SP-110280		1	Correction in SCC AS CDR for IMS service continuity	Α	10.1.0	10.2.0
May 2011 SP-52 SP-110317 0350 1 Rc Context Definition for Diameter Usage B 10.2.0 11.0.0 Sep 2011 SP-53 SP-110528 0370 - Correction on PDN connection identifier for Charging A 11.0.0 11.1.0 Sep 2011 SP-53 Correction for dynamic address flags associated to PDN connection of 11.1.0	May 2011	SP-52	SP-110281	0366	1		F	10.1.0	10.2.0
Sep 2011 SP-53 SP-110528 0370 - Correction on PDN connection identifier for Charging A 11.0.0 11.1.0 Sep 2011 SP-53 SP-110528 0370 - Correction on PDN connection identifier for Charging A 11.0.0 11.1.0					1				
				0370	Ŀ		Α		
SP-110528 0375 - PDP/PDN type IPv4v6 A 11.0.0 11.1.0	San 2011	SD-E3	·						11 1 0
	06p 2011	JiJJ	SP-110528	0375	-	PDP/PDN type IPv4v6	Α	11.0.0	11.1.0

Sep 2011 SP-35 SP-110542 0381 Correction on AVP definition - Align with IETF RFC 3588 11.0.0 11.1.0	Sep 2011	SP-53	SP-110530	0377	I <u>-</u>	Correction of RAT Type, alignment with TS 29.061	Α	11.0.0	11 1 0
Sep 2011 SP-54 SP-11078 0420 2					1				
Dec 2011 SP-54 Sp-110708 Odd Ozorection of Dynamic Address Flag usage for IPy-tv6 PDN Connection A 11.1.0 11.2.0 Dec 2011 SP-54 Sp-110711 Odd Ozorection of IPv6 PDPPDP prefix A 11.1.0 11.2.0 Dec 2011 SP-54 Sp-110712 Odd Ozorection of IPv6 PDPPDP prefix A 11.1.0 11.2.0 Dec 2011 SP-54 Sp-110712 Odd Ozorection of IPv6 PDPPDP prefix A 11.1.0 11.2.0 Dec 2011 SP-54 Sp-110712 Odd Ozorection of IPv6 PDPPDP prefix Ozorection of Sp-110712 Ozorection of IPv6 PDPPDP prefix Ozorection of Sp-110712 Ozorection of IPv6 PDPPDP prefix Ozorection of Sp-110712 Ozorection of Serving Node Type, alignment with 29.274 F 11.3.0 11.4.0 Ozorection of Serving Node Type, alignment with RFC 4006 A 11.3.0 11.4.0 Ozorection of Serving Node Type, alignment with RFC 4006 A 11.3.0 11.4.0 Ozorection of Serving Node Type, alignment with RFC 4006 A 11.3.0 11.4.0 Ozorection of Serving Node Type, alignment with RFC 4006 A 11.3.0 11.4.0 Ozorection of Serving Node Type, alignment with RFC 4006 A 11.3.0 11.4.0 Ozorection of Serving Node Type, alignment with RFC 4006 A 11.3.0 11.4.0 Ozorection of Serving Node Type, alignment with RFC 4006 A 11.3.0 11.4.0 Ozorection of Serving Node Type, alignment with RFC 4006 A 11.3.0 11.4.0 Ozorection of Serving Node Type, alignment with RFC 4006 A 11.3.0 11.4.0 Ozorection of Serving Node Type, alignment with RFC 4006 A 11.3.0 11.4.0 Ozorection of Serving Node Type, alignment with RFC 4006 A 11.3.0 11.4.0 Ozorection of Serving Node Type, alignment with RFC 4006 A 11.3.0 11.4.0 Ozorection of Serving Node Type, alignment with RFC 4006 A 11.3.0 11.4.0 Ozorection of Serving Node Type, alignment with RFC 4006 A 11.3.0 11.4.0 Ozorection of Serving Node Type, alignment with RFC 4006 A 11.3.0									
Dec 2011 \$P-54 \$P-110711 \$422 1 Correction of Multiple Service Credit-Control use Fig. 11.30 11.40 12.00 1		OD 54							
Dec 2011 SP-56 SP-110711 0416 .									
Dec 2011 SP-54 SP-110712 0394 2 Add Transt I/O In IMS Offline Charging SP-55 SP-120049 0425 1 Add Stansing Trigger-Type value to address change of UE Timezone A 11.20 11.30 11.40 11.20 11.30 11.40 11.20 11.30 11.40 11.20 11.30 11.40 11.					1				
Mar 2012 SP-56 SP-120048 0422 1 Add missing Trigger-Type value to address change of UE Timezone A 11.20 11.30 alignment with TS 29.21 SP-56 SP-1200340 0425 1 Add Status in AVP "Application-Server-Information B 11.2.0 11.3.0 11.4.0 11.3.0 11					-				
Mar 2012 SP-55 SP-120049 0425 1 Add Status in AVP "Application-Server-Information B 11.2.0 11.3.0 11.4.0									
Mar 2012 SP-56 SP-120049 0425 1 Add Status in AVP "Application-Server-Information B 11.2.0 11.3.0 11.4.0 10.1.0 11.0.0 11	Mar 2012	SP-55	SP-120048	0422	1	lalignment with TS 29 212	А	11.2.0	11.3.0
June- 2012 SP-56 SP-120362 0428 1 Correction of Serving Node Type, alignment with 29.74 F 11.3.0 11.4.0 11.5.0	Mar 2012	SP-55	SP-120049	0425	1		В	11.2.0	11.3.0
2012 2012 2013 2014 2015 2014 2015						Correction of Serving Node Type, alignment with 29.274			
2012 SP-56 SP-120361 0433 1 Correction on AVP definition						, , , , , , , , , , , , , , , , , , ,			
June SP-56 SP-120361 0433 1 Correction on AVP definition		SP-56	SP-120359	0430	1	Correction of AVP usage, alignment with RFC 4006	Α	11.3.0	11.4.0
2012 S-5-6 SP-120362 0434 1 Correction of Multiple Service Credit-Control use									
June		SP-56	SP-120361	0433	1	Correction on AVP definition	Α	11.3.0	11.4.0
Dec 2012 SP-56 SP-120359 O440 1 Correction of diameter AVP usages, alignment with RFC 4006 A 11.3.0 11.4.0 11.5.0 11.4.0 11.4.0 11.5.0 11.5.0 11.5.0 11.5.0 11.5.0 11.5.0 11.5.0 11.5.0 11.5.0 11.5.0 11.5.0 11.5.0 11.5.0 11.5.0		SD-56	SD-120362	0434	1	Correction of Multiple Service Credit-Control use	F	11 3 0	11 / 0
June 2012 SP-56 SP-120359 0440 1 Correction of diameter AVP usages, alignment with RFC 4006 A 11.30 11.4.0		3F-30	3F-120302	0434	'	Correction of Multiple Service Credit-Control use		11.3.0	11.4.0
SP-56 SP-120360 0.447 1 Correction on SGW and PGW Address reporting, alignment with 29.212 A 11.3.0 11.4		SP-56	SP-120359	0440	1	Correction of diameter AVP usages, alignment with RFC 4006	Α	11.3.0	11.4.0
2012	2012					3, 2			
Universidate Sp-56 Sp-120374 0448 2 Enhancing IMS charging for RAVEL B 11.3.0 11.4.0 11.4.0 11.5.0		SP-56	SP-120360	0447	1	Correction on SGW and PGW Address reporting, alignment with 29.212	Α	11.3.0	11.4.0
2012					_				
June SP-56 SP-120362 0449 1		SP-56	SP-120374	0448	2	Enhancing IMS charging for RAVEL	В	11.3.0	11.4.0
2012		SD 56	SD 120362	0440	1	Correction of Termination Action procedure	_	11 2 0	11 4 0
June SP-56 SP-120397 0450 1 Add charging parameters for NetLoc B 11.3.0 11.4.0 11.5.0 11.4.0 11.4.0 11.4.0 11.4.0 11.5.0 11.4.0 11.4.0 11.5.0 11.4.0 11.4.0 11.5.0 11.4.0 11.4.0 11.5.0 11.5.0 11.		SF-50	SF-120302	0449	'	Conection of Termination Action procedure	-	11.3.0	11.4.0
2012		SP-56	SP-120397	0450	1	Add charging parameters for NetLoc	В	11.3.0	11.4.0
Sep-2012 SP-57 SP-120646 0456 1 Rename Service-type AVP	2012				-	The state of the s			
Sep-2012 SP-57 SP-120661 0466 1 Rename Service-type AVP		SP-56	SP-120361	0452	-	Correction on PDP-Address-Prefix-Length	Α	11.3.0	11.4.0
Sep-2012 SP-57 SP-120561 0460 - Remove Authorised-Qos from P-CSCF CDR									
Sep-2012 SP-57 SP-120566 0461 1 Correction on the AVP name					1				
Sep-2012 SP-57 SP-120566 0462 1 Supplementation for Reporting-Reason AVP C 11.4.0 11.5.0					-				
Sep-2012 SP-57 SP-120564 4465 1							-		
Sep-2012 SP-57 SP-120562									
Sep-2012 SP-57 SP-120566 0469 1 Correction of calling party handling C 11.4.0 11.5.0									
Sep-2012 SP-57 SP-120646 O472 2 Correction on AoC service support A 11.4.0 11.5.0									
Sep-2012 SP-58 SP-120789 0474 1 Reference list correction to align with the corrected TS 29.212 title F 11.4.0 11.5.0									
Dec-2012 SP-58 SP-120789 0474 1 Correction on the figure description of Centralized Unit Determination and F 11.5.0 11.6.0									
Dec-2012 SP-58 SP-120789 0476 1 Clarification of Type 1 and Type 2 IOI Usage for IMS Roaming F 11.5.0 11.6.0	Dec-2012	SP-58	SP-120789	0474	1		F		
Dec-2012 SP-58 SP-120785 0479 2 Emergency Indicator introduction in P-CSCF CDR									
Dec-2012 SP-58 SP-120801 0481 Correction on NNI-Information AVP F 11.5.0 11.6.0									
Dec-2012 SP-58 SP-120792 0482 1					2				
Dec-2012 SP-58 SP-120793 0483 1 Offline Charging description for ATCF B 11.5.0 11.6.0					-				
Dec 2012 SP-58 SP-120789 0484 - Correction on charging for IMS transit functions F SP-130062 0488 1 Clarification of Type 1 OI Usage and Multiple Sets of Inter Operator Identifiers for IMS Roaming SP-130054 0491 1 Related ICID Corrections for SRVCC Charging Correlation F SP-130054 0496 1 Re-introduce Authorized-Qos AVP specified as unused A SP-130055 O496 Correction of LCS-Client-Type AVP definition F O489 1 Correction of CS-Client-Type AVP definition F O489 1 Correction of Minimum Service-Context-Id AVP Content F O489 1 Correction of Minimum Service-Context-Id AVP Content F O489 1 Addition of IMS Visited Network Identifier A SP-130270 0506 Correction on AVP definitions A A A A A A A A A									
SP-130062 0488 1 Clarification of Type 1 IOI Usage and Multiple Sets of Inter Operator Identifiers for IMS Roaming					-				
Mar-2013 SP-59 SP-130054 0491 1 Related ICID Corrections for SRVCC Charging Correlation F SP-130050 0495 1 Re-introduce Authorized-Qos AVP specified as unused A SP-130053 0496 Correction of LCS-Client-Type AVP definition F SP-130053 0496 Correction on Trigger-Type AVP definition F SP-130053 O485 Correction on Trigger-Type AVP definition F SP-130270 O502 Addition of IMS Visited Network Identifier A SP-130270 O506 Correction on AVP definitions A SP-130270 O506 Correction on AVP definitions A SP-130271 O517 Adjustment on IMEI - alignment to TS 29.274 F SP-130303 O528 Correction of User-Equipment-Info-Value : encoding A SP-130270 O530 Introduction of Charging for access to Trusted WLAN Access Network in A EPC - over S2a SP-130435 O532 Missing value for ATCF in Node-Functionality AVP F SP-130435 O533 Additional Access Network Information Field SP-130435 O539 Additional Access Network Information Field SP-130435 O540 Additional Access Network Information Field SP-130620 O551 AVP enhancement for application based charging B SP-130619 O552 Addition of Instance Id for IMS Charging B SP-130619 O552 Addition of Instance Id for IMS Charging B	DCC 2012	01 00			1			11.5.0	11.0.0
SP-130054 0491 1 Related ICID Corrections for SRVCC Charging Correlation F SP-130050 0495 1 Re-introduce Authorized-Qos AVP specified as unused A SP-130051 0496 Correction of LCS-Client-Type AVP definition F O489 1 Correction of LCS-Client-Type AVP F O489 1 Correction of Minimum Service-Context-Id AVP Content F T T T T T T T T T			000002	0.00			-		
SP-130054 0496 - Correction of LCS-Client-Type AVP definition F		•		0491	1		F	11.6.0	11.7.0
SP-130053 0485 1 Correction on Trigger-Type AVP 0489 1 Correction of Minimum Service-Context-Id AVP Content F 11.7.0 12.0.0	Mar-2013	SP-59	SP-130050	0495	1	Re-introduce Authorized-Qos AVP specified as unused			
SP-130053 0489 1 Correction of Minimum Service-Context-Id AVP Content F T1.7.0 12.0.0			SP-130054		-				
SP-130270 0502 1 Addition of IMS Visited Network Identifier A SP-130270 0506 - Correction on AVP definitions SP-130271 0517 1 Adjustment on IME1 - alignment to TS 29.274 F SP-130271 0517 1 Adjustment on IME1 - alignment to TS 29.274 F SP-130270 0530 1 Introduction of Charging for access to Trusted WLAN Access Network in A EPC - over S2a SP-130271 0531 1 Add Reason Header AVP B SP-130443 0532 5 Missing value for ATCF in Node-Functionality AVP F SP-130435 0533 1 Correction on on data accounting SP-130435 0533 1 Correction on on data accounting SP-130435 0539 SP-130435 0539 Additional Access Network Information Field SP-130435 0540 Align RAR/RAA description with other messages description and Correction on proxy-info AVP in RAA SP-130620 0551 AVP enhancement for application based charging B SP-130619 0552 2 Addition of Instance Id for IMS Charging B			SP-130053		1			11.7.0	12.0.0
SP-130270 0506 Correction on AVP definitions A SP-130271 0517 1 Adjustment on IMEI - alignment to TS 29.274 F F I2.0.0 12.1.0					1		-		
SP-130271 0517 1 Adjustment on IMEI - alignment to TS 29.274 F SP-130303 0528 - Correction of User-Equipment-Info-Value : encoding A 12.0.0 12.1.0		,			1				
SP-60 SP-130303 0528 Correction of User-Equipment-Info-Value : encoding SP-130270 0530 Introduction of Charging for access to Trusted WLAN Access Network in A EPC - over S2a SP-130271 0531 I Add Reason Header AVP B SP-130443 0532 Missing value for ATCF in Node-Functionality AVP F SP-130435 0533 I Correction on on data accounting SP-130443 0537 SP-130443 0537 Missing value for ATCF in Node-Functionality AVP A SP-130435 0539 Additional Access Network Information Field B SP-130435 0540 Align RAR/RAA description with other messages description and SP-130435 O540 Correction on proxy-info AVP in RAA I2.2.0 I2.3.0		•			1				
SP-130270 0530 1 Introduction of Charging for access to Trusted WLAN Access Network in EPC - over S2a	.lun-2013	SP-60			_			12 0 0	12 1 0
SP-130271 0531 1 Add Reason Header AVP B	Jun 2010	J. 00			1			12.0.0	12.1.0
SP-130271 0531 1 Add Reason Header AVP B			3. 100210	3300	Ι΄		l ` `		
SP-130443 0532 - Missing value for ATCF in Node-Functionality AVP F F F F F F F F F	<u> </u>		SP-130271	0531	1	Add Reason Header AVP	В	<u></u>	
Sep-2013 SP-61 SP-130443 0537 - Missing value for ATCF in Node-Functionality AVP A SP-130435 0539 - Additional Access Network Information Field B SP-130435 0540 - Align RAR/RAA description with other messages description and Correction on proxy-info AVP in RAA F Dec 2013 SP-62 SP-130677 0550 2 Correction for use of Destination-Host AVP in ACR A 12.2.0 12.3.0 SP-130620 0551 1 AVP enhancement for application based charging B SP-130619 0552 2 Addition of Instance Id for IMS Charging B					-	Missing value for ATCF in Node-Functionality AVP		12.1.0	12.2.0
SP-130435 0539 - Additional Access Network Information Field B SP-130435 0540 - Align RAR/RAA description with other messages description and Correction on proxy-info AVP in RAA Correction on proxy-info AVP in ACR SP-130620 0551 1 AVP enhancement for application based charging B SP-130619 0552 2 Addition of Instance Id for IMS Charging B		•			1		-		
SP-130435 0539 - Additional Access Network Information Field B	Sep-2013	SP-61							
Correction on proxy-info AVP in RAA					-				
Dec 2013 SP-62 SP-130677 0550 2 Correction for use of Destination-Host AVP in ACR A 12.2.0 12.3.0 SP-130620 0551 1 AVP enhancement for application based charging B SP-130619 0552 2 Addition of Instance Id for IMS Charging B			SP-130435	0540	-	Align KAK/KAA description with other messages description and	۲		
SP-13062005511AVP enhancement for application based chargingBSP-13061905522Addition of Instance Id for IMS ChargingB	Dec 2012	SD-62	SD_120677	0550	2		Δ	1220	1230
SP-130619 0552 2 Addition of Instance Id for IMS Charging B	Dec 2013	Ji`-0Z						12.2.0	12.3.0
		,							
C. 1000 to 1000 t 100 total of the could be coul		,	SP-130618	0554	<u>-</u>	Correction for User Location Info Time	Α		

т							1	1
		SP-130671	0559	-	Correction on inconsistencies for MMTel Charging	Α		
		SP-130620	0560	1	AVP definition for application based charging	В		
		SP-130627	0565	1	Correction for Route Header for IMS Interconnection Charging	Α		
		SP-130618	0567	-	Correction on Application-Server-Information AVP	Α		
Mar-2014	SP-63	SP-140154	0569	2	Addition of Fixed User Subscription Identifier	В	12.3.0	12.4.0
		SP-140033	0575	1	Correction of data type for Time-Usage and applicability of Service-	Α		
					Specific-Info and AF-Charging-Identifier			
		SP-140045	0576	1	Introduction of information for SMS offline Charging	В		
		SP-140033	0581	-	Correction for S-GW change in Change-Condition AVP	Α		
Jun-2014	SP-64	SP-140336	0582	1	Remove clause 6.3 Editor's Notes	F	12.4.0	12.5.0
		SP-140337	0583	1	To add AVP definitions and clarifications for application based charging	В	1	
					to align with TS 32.251			
	•	SP-140341	0584	-	Introduce Access Line Identifier in PS-Information for Convergent Fixed-	В	1	
					Mobile scenario			
		SP-140336	0585	1	Introduce Core Network Operator selection origin for Shared Networks	В		
		SP-140342	0586	2	Introduction of charging information for Voice Call Service (VCS)	В		
		SP-140339	0587	1	Introduction of charging information for CHIPS - align with TS 32.251	В		
		SP-140335	0589	-	Renaming of TWAN-SSID and TWAN-BSSID AVPs	Α		
		SP-140346	0591	1	Correction for TADS indication AVP	F	1	
		SP-140343	0595	1	Correction to support multiple Transit IOI Lists in IMS Charging	Α	1	
Jul-2014	-	_	-	-	Rapporteur/MCC: General editorial changes and clean-up.	-	12.5.0	12.5.1
		SP-140565	0596	1	Introduction of Presence Reporting Areas for Charging	В		
		SP-140561	0601	1	Removal of CDIVN service	Α	1	
	•	SP-140564	0602	1	Corrections for alignment between charging specifications	F	1	
Sep-2014	SP-65	SP-140563	0603	1	Complete ePDG offline charging description	В	12.5.1	12.6.0
	•	SP-140567	0604	-	Corrections to include missing fixed user location information for NSWO	F	1	
		SP-140569	0608	1	Correction to define missing AVP for MBMS offline charging	Α	1	
		SP-140563		2	Removal of I-WLAN solution	Α	1	

History

	Document history								
V12.6.0	October 2014	Publication							