ETSI TS 132 423 V16.4.0 (2021-04)



Digital cellular telecommunications system (Phase 2+) (GSM); Universal Mobile Telecommunications System (UMTS); LTE; Telecommunication management; Subscriber and equipment trace; Trace data definition and management (3GPP TS 32.423 version 16.4.0 Release 16)



Reference RTS/TSGS-0532423vg40

Keywords

GSM,LTE,UMTS

ETSI

650 Route des Lucioles F-06921 Sophia Antipolis Cedex - FRANCE

Tel.: +33 4 92 94 42 00 Fax: +33 4 93 65 47 16

Siret N° 348 623 562 00017 - APE 7112B Association à but non lucratif enregistrée à la Sous-Préfecture de Grasse (06) N° w061004871

Important notice

The present document can be downloaded from: <u>http://www.etsi.org/standards-search</u>

The present document may be made available in electronic versions and/or in print. The content of any electronic and/or print versions of the present document shall not be modified without the prior written authorization of ETSI. In case of any existing or perceived difference in contents between such versions and/or in print, the prevailing version of an ETSI deliverable is the one made publicly available in PDF format at www.etsi.org/deliver.

Users of the present document should be aware that the document may be subject to revision or change of status. Information on the current status of this and other ETSI documents is available at <u>https://portal.etsi.org/TB/ETSIDeliverableStatus.aspx</u>

If you find errors in the present document, please send your comment to one of the following services: <u>https://portal.etsi.org/People/CommiteeSupportStaff.aspx</u>

Notice of disclaimer & limitation of liability

The information provided in the present deliverable is directed solely to professionals who have the appropriate degree of experience to understand and interpret its content in accordance with generally accepted engineering or other professional standard and applicable regulations.

No recommendation as to products and services or vendors is made or should be implied.

No representation or warranty is made that this deliverable is technically accurate or sufficient or conforms to any law and/or governmental rule and/or regulation and further, no representation or warranty is made of merchantability or fitness for any particular purpose or against infringement of intellectual property rights.

In no event shall ETSI be held liable for loss of profits or any other incidental or consequential damages.

Any software contained in this deliverable is provided "AS IS" with no warranties, express or implied, including but not limited to, the warranties of merchantability, fitness for a particular purpose and non-infringement of intellectual property rights and ETSI shall not be held liable in any event for any damages whatsoever (including, without limitation, damages for loss of profits, business interruption, loss of information, or any other pecuniary loss) arising out of or related to the use of or inability to use the software.

Copyright Notification

No part may be reproduced or utilized in any form or by any means, electronic or mechanical, including photocopying and microfilm except as authorized by written permission of ETSI. The content of the PDF version shall not be modified without the written authorization of ETSI.

The copyright and the foregoing restriction extend to reproduction in all media.

© ETSI 2021. All rights reserved.

Intellectual Property Rights

Essential patents

IPRs essential or potentially essential to normative deliverables may have been declared to ETSI. The declarations pertaining to these essential IPRs, if any, are publicly available for **ETSI members and non-members**, and can be found in ETSI SR 000 314: "Intellectual Property Rights (IPRs); Essential, or potentially Essential, IPRs notified to ETSI in respect of ETSI standards", which is available from the ETSI Secretariat. Latest updates are available on the ETSI Web server (https://ipr.etsi.org/).

Pursuant to the ETSI Directives including the ETSI IPR Policy, no investigation regarding the essentiality of IPRs, including IPR searches, has been carried out by ETSI. No guarantee can be given as to the existence of other IPRs not referenced in ETSI SR 000 314 (or the updates on the ETSI Web server) which are, or may be, or may become, essential to the present document.

Trademarks

The present document may include trademarks and/or tradenames which are asserted and/or registered by their owners. ETSI claims no ownership of these except for any which are indicated as being the property of ETSI, and conveys no right to use or reproduce any trademark and/or tradename. Mention of those trademarks in the present document does not constitute an endorsement by ETSI of products, services or organizations associated with those trademarks.

DECTTM, **PLUGTESTSTM**, **UMTSTM** and the ETSI logo are trademarks of ETSI registered for the benefit of its Members. **3GPPTM** and **LTETM** are trademarks of ETSI registered for the benefit of its Members and of the 3GPP Organizational Partners. **oneM2MTM** logo is a trademark of ETSI registered for the benefit of its Members and of the oneM2M Partners. **GSM**[®] and the GSM logo are trademarks registered and owned by the GSM Association.

Legal Notice

This Technical Specification (TS) has been produced by ETSI 3rd Generation Partnership Project (3GPP).

The present document may refer to technical specifications or reports using their 3GPP identities. These shall be interpreted as being references to the corresponding ETSI deliverables.

The cross reference between 3GPP and ETSI identities can be found under http://webapp.etsi.org/key/queryform.asp.

Modal verbs terminology

In the present document "shall", "shall not", "should", "should not", "may", "need not", "will", "will not", "can" and "cannot" are to be interpreted as described in clause 3.2 of the ETSI Drafting Rules (Verbal forms for the expression of provisions).

"must" and "must not" are NOT allowed in ETSI deliverables except when used in direct citation.

Contents

Intell	ectual Property Rights	2
Legal	1 Notice	2
Moda	al verbs terminology	2
Forev	word	5
Intro	duction	5
1	Scope	6
2	References	6
3	Definitions, symbols and abbreviations	
3.1	Definitions	
3.2	Symbols	
3.3	Abbreviations	9
4	Trace record contents	
4.1	General	
4.2	MSC Server Trace Record Content	
4.3	MGW Trace Record Content	
4.4	SGSN Trace Record Content	19
4.5	GGSN Trace Record Content	
4.6	UTRAN Trace Record Content	
4.7	Void	
4.8	Void	
4.9	HSS Trace Record Content	
4.10	BM-SC Trace Record Content	
4.11	PGW Trace Record Content	
4.12	MME Trace Record Content	
4.13	E-UTRAN Trace Record Content	
4.14	SGW Trace Record Content	
4.15	EIR Trace Record Content	
4.16	LTE MDT Trace Record Content	
4.16.1		
4.16.2		
4.17	UMTS MDT Trace Record Content	
4.17.1		
4.17.2		
4.18	AMF Trace Record Content	
4.19 4.20	SMF Trace Record Content PCF Trace Record Content	
4.20	AUSF Trace Record Content	
4.21	NEF Trace Record Content	
4.22	NRF Trace Record Content	
4.23	NSSF Trace Record Content	
4.24	UDM Trace Record Content	
4.26	UPF Trace Record Content	
4.27	SMSF Trace Record Content	
4.28	AF Trace Record Content	
4.29	Void	
4.30	gNB-CU-CP Trace Record Content	
4.31	gNB-CU-UP Trace Record Content	
4.32	gNB-DU Trace Record Content	
4.33	ng-eNB Trace Record Content	
4.34	NR MDT Trace Record Content	
4.34.1		
4.34.2		

	ıt	
	ord	
e		
	Record Header	
	Record Payload	
	administrative messages	
	-	
	Start administrative message	
	Stop administrative message	
	ing Session Start administrative message	
	ing Session Stop administrative message	
	Heartbeat administrative message ing Session Not Started administrative message	
	ing Session Dropped Events administrative message	
	ing session propped Events administrative message	
A.1 Parameter description	and mapping table	94
A.2 XML file format defin	ition	97
	e diagram	
	schema	
Annoy D (normativo).	Trace Report File Conventions and Transfer Procedure	101
Annex B (normative):	-	
0	n	
B.2 File transfer		
Annex C (informative):	Trace Functional Architecture: Reporting	
C.1 Figure of Trace Repor	ting	103
Annex D (informative): Ex	amples of trace files	105
D.1 Examples of trace XM	IL file	105
1	ce file with the maximum level of details	
1	ce file with the minimum level of details	
	trace file for IMSI information from the MME	
-	L file	
*		
Annex E (informative):	Void	
Annex F (Informative):	Void	109
Annex G (normative):	Trace Record Protocol Buffer (GPB)	110
G.1 Transport Protocol Pag	yload Format	110
G.2 Trace Record Protocol	Buffer (GPB) definitions	110
Annex H (informative):	Examples of Protocol Buffer (GPB) encoded Streaming Trace administrative messages	112
Annex I (informative):	Change history	113
History		116
•		

Foreword

This Technical Specification has been produced by the 3rd Generation Partnership Project (3GPP).

The contents of the present document are subject to continuing work within the TSG and may change following formal TSG approval. Should the TSG modify the contents of the present document, it will be re-released by the TSG with an identifying change of release date and an increase in version number as follows:

Version x.y.z

where:

- x the first digit:
 - 1 presented to TSG for information;
 - 2 presented to TSG for approval;
 - 3 or greater indicates TSG approved document under change control.
- y the second digit is incremented for all changes of substance, i.e. technical enhancements, corrections, updates, etc.
- z the third digit is incremented when editorial only changes have been incorporated in the document.

Introduction

The present document is part of a TS-family covering the 3rd Generation Partnership Project; Technical Specification Group Services and System Aspects; Telecommunication management, as identified below:

TS 32.421: "Subscriber and equipment trace; Trace concepts and requirements";

TS 32.422: "Subscriber and equipment trace; Trace control and configuration management ";

TS 32.423: "Subscriber and equipment trace; Trace data definition and management";

Subscriber and MS Trace provide very detailed information at call level on one or more specific mobile(s). This data is an additional source of information to Performance Measurements and allows going further in monitoring and optimisation operations.

Contrary to Performance Measurements, which are a permanent source of information, Trace is activated on user demand for a limited period of time for specific analysis purpose

Trace plays a major role in activities such as determination of the root cause of a malfunctioning mobile, advanced troubleshooting, optimisation of resource usage and quality, RF coverage control and capacity improvement, dropped call analysis, Core Network and TRAN end to end procedure validation.

The capability to log data on any interface at call level for a specific user (e.g. IMSI or SUPI) or mobile type (e.g. IMEI or IMEISV) allows getting information which cannot be deduced from Performance Measurements such as perception of end-user QoS during his call (e.g. requested QoS vs. provided QoS), correlation between protocol messages and RF measurements, or interoperability with specific mobile vendors.

Moreover, Performance Measurements provide values aggregated on an observation period, Subscriber and Equipment Trace give instantaneous values for a specific event (e.g. call, location update, etc.).

If Performance Measurements are mandatory for daily operations, future network planning and primary trouble shooting, Subscriber and MS Trace is the easy way to go deeper into investigation and network optimisation.

In order to produce this data, Subscriber and MS trace are carried out in the NEs, which comprise the network. The data can then be transferred to an external system (e.g. an Operations System (OS) in TMN terminology, for further evaluation).

1 Scope

The present document describes Trace data definition and management. It covers the trace records content, their format and transfer across UMTS networks, EPS networks or 5GS networks. GSM Trace is outside of the scope of this specification..

The present document also describes the data definition for Minimization of Drive Tests (MDT) across UMTS networks or EPS networks.

The objectives of the present document are:

- To provide the descriptions for a standard set of Trace and MDT data;
- To define the common format of trace and MDT records; and
- To define a method for the reporting of Trace and MDT results across the management interfaces.

Clause 4 details the various Trace records content, Annex A provides Trace and MDT report file format, Annex B provides the trace report file conventions and transfer procedure, Annex C provides the trace reporting functional architecture and Annex D provides some trace and MDT files examples. Trace and MDT concepts and requirements are covered in TS 32.421 [2] while Trace control and configuration management are described in 3GPP TS 32.422 [3].

The definition of Trace and MDT data is intended to result in comparability of Trace and MDT data produced in a multi-vendor wireless UMTS and/or EPS network.

The following is beyond the scope of the present document, and therefore the present document does not describe:

- Any notification mechanisms or IRPs for trace. Only file transfer mechanism is specified for trace data transfer;
- Any data compression mechanisms for trace data transfer;
- Any Trace capability limitations (e.g. maximum number of simultaneous traced mobiles for a given NE).

2 References

The following documents contain provisions, which, through reference in this text, constitute provisions of the present document.

- References are either specific (identified by date of publication, edition number, version number, etc.) or non-specific.
- For a specific reference, subsequent revisions do not apply.
- For a non-specific reference, the latest version applies. In the case of a reference to a 3GPP document (including a GSM document), a non-specific reference implicitly refers to the latest version of that document *in the same Release as the present document*.
- [1] 3GPP TS 32.101: "Telecommunication management; Principles and high level requirements".
- [2] 3GPP TS 32.421: "Telecommunication management; Subscriber and equipment trace: Trace concepts and requirements."
- [3] 3GPP TS 32.422: "Telecommunication management; Subscriber and equipment trace: Trace control and configuration management ".
- [4] 3GPP TR 21.905: "Vocabulary for 3GPP Specifications".
- [5] W3C Recommendation "Extensible Markup Language (XML) 1.0" (Second Edition, 6 October 2000) http://www.w3.org/TR/2000/REC-xml-20001006
- [6] W3C Recommendation "Namespaces in XML" (14 January 1999) http://www.w3.org/TR/1999/REC-xml-names-19990114

- [7] W3C Recommendation "XML Schema Part 0: Primer" (2 May 2001) http://www.w3.org/TR/2001/REC-xmlschema-0-20010502 W3C Recommendation "XML Schema Part 1: Structures" (2 May 2001) [8] http://www.w3.org/TR/2001/REC-xmlschema-1-20010502 [9] W3C Recommendation "XML Schema Part 2: Datatypes" (2 May 2001) http://www.w3.org/TR/2001/REC-xmlschema-2-20010502 [10] International Standard ISO 8601: 1988 (E) "Representations of dates and times" (1988-06-15) http://www.iso.ch/markete/8601.pdf [11] 3GPP TS 32.300: "Telecommunication management; Configuration Management (CM); Name convention for Managed Objects". 3GPP TS 32.622: "Telecommunication management; Configuration Management (CM); Generic [12] network resources Integration Reference Point (IRP): Network Resource Model (NRM)". 3GPP TS 29.274: "3GPP Evolved Packet System (EPS); Evolved General Packet Radio Service [13] (GPRS) Tunnelling Protocol for Control plane (GTPv2-C); Stage 3". 3GPP TS 29.212: "Policy and Charging Control (PCC); Reference points". [14] 3GPP TS 29.273: "Evolved Packet System (EPS); 3GPP EPS AAA interfaces". [15] 3GPP TS 36.413: "Evolved Universal Terrestrial Radio Access Network (E-UTRAN); S1 [16] Application Protocol (S1AP)". [17] 3GPP TS 36.423 "Evolved Universal Terrestrial Radio Access Network (E-UTRAN); X2 Application Protocol (X2AP)". 3GPP TS 23.501: "System Architecture for the 5G System; Stage 2". [18] [19] 3GPP TS 23.502: "Procedures for the 5G System; Stage 2" 3GPP TS 38.300: "NR and NG-RAN Overall Description; Stage 2". [20] 3GPP TS 38.331: "NR; Radio Resource Control (RRC); Protocol specification". [21] [22] 3GPP TS 38.401: "NG-RAN; Architecture Description". 3GPP TS 38.413: "NG-RAN; NG Application Protocol (NGAP)". [23] 3GPP TS 38.423: "NG-RAN; Xn Application Protocol (XnAP)". [24] 3GPP TS 38.463: "NG-RAN; E1 Application Protocol (E1AP)". [25] 3GPP TS 38.473: "NG-RAN; F1 Application Protocol (F1AP)". [26] 3GPP TS 24.501: "Non-Access-Stratum (NAS) protocol for 5G System (5GS); Stage 3". [27] [28] 3GPP TS 36.331: "Evolved Universal Terrestrial Radio Access (E-UTRA); Radio Resource Control (RRC); Protocol specification". [29] 3GPP TS 23.107: "Quality of Service (QoS) concept and architecture". [30] 3GPP TS 25.331: "Radio Resource Control (RRC); Protocol specification". 3GPP TS 36.314: "Evolved Universal Terrestrial Radio Access (E-UTRA); Layer 2 -[31] Measurements". [32] 3GPP TS 37.320: "Universal Terrestrial Radio Access (UTRA) and Evolved Universal Terrestrial Radio Access (E-UTRA); Radio measurement collection for Minimization of Drive Tests (MDT); Overall description; Stage 2".
- [33] 3GPP TS 36.213: "Evolved Universal Terrestrial Radio Access (E-UTRA); Physical layer procedures".

- [34] 3GPP TS 36.133: "Evolved Universal Terrestrial Radio Access (E-UTRA); Requirements for support of radio resource management".
- [35] 3GPP TS 38.314: "NR; layer 2 measurements ".
- [36] 3GPP TS 28.552: "Management and orchestration; 5G performance measurements".
- [37] 3GPP TS 38.213: "NR; Physical layer procedures for control".
- [38] 3GPP TS 36.214: "Evolved Universal Terrestrial Radio Access (E-UTRA); Physical layer; Measurements".
- [39] 3GPP TS 32.425: "Telecommunication management; Performance Management (PM); Performance measurements Evolved Universal Terrestrial Radio Access Network (E-UTRAN)".
- [40] IETF RFC 6455: "The WebSocket Procotol".
- [41] IETF RFC 7692: "Compression Extensions for WebSocket".
- [42] 3GPP TS 38.215: "NR; Physical layer measurements".
- [43] 3GPP TS 28.532: "Management and orchestration; Generic management services".
- [44] 3GPP TS 38.305: "NG Radio Access Network (NG-RAN); Stage 2 functional specification of User Equipment (UE) positioning in NG-RAN".

3 Definitions, symbols and abbreviations

3.1 Definitions

For the purposes of the present document, the terms and definitions given in 3GPP TS 32.421 [2], 3GPP TS 32.422 [3], TS 23.501 [18], TS 38.300 [20], TS 38.401 [22], TS 37.320 [32] and the following apply.


Minimum Level of detail: Allows for retrieval of a decoded subset of the IEs contained in the signalling interface messages.

Medium Level of detail: Allows for retrieval of the decoded subset of the IEs contained in the signalling interface messages in the Minimum Level plus a selected set of decoded radio measurement IEs.

Maximum Level of detail: Allows for retrieval of signalling interface messages within the Trace Scope in encoded format.

3.2 Symbols

For the purposes of the present document, the following symbols apply:



3.3 Abbreviations

For the purposes of the present document, the abbreviations given in TR 21.905 [4], TS 32.101 [1], TS 23.501 [18], TS 38.300 [20] and TS 38.401 [22] and TS 37.320 [32] apply.

NSA Non Stand Alone

4 Trace record contents

4.1 General

The trace reference, trace type and operation system identification are all provided on trace activation.

Each record may contain an MSC Server, MGW, SGSN, GGSN, S-CSCF, P-CSCF, UTRAN, HSS, MME, Serving GW, E-UTRAN, AUSF, AMF, NEF, NRF, NSSF, PCF, SMF, SMSF, UDM, UPF, AF and , ng-eNB, gNB-CU-CP, gNB-CU-UP and gNB-DU event record. A key is included in the table indicating whether or not the field is mandatory.

10

The following table shows the template for trace record description for minimum and medium trace depth:

Interface name	Protocol namo	IE namo	Message name(s)		depth	Notes
interface fiame	Protocorname		wessaye name(s)	Min	Med	Notes

Interface name: Contains the name of the interface, where the IE is available.

Protocol name: Contains the protocol name on the interface, where the IE is available.

IE name: The name of the Information Element, which should be decoded.

Message name(s): The name of the message(s), where the IE is included.

Trace depth: Shows in which trace depth the IE should be recorded. It also classifies whether the IE is mandatory in the trace record or not (M, O or X: meaning described in the previous table)

М	Mandatory	This field must be in the trace record if it is available, i.e. if the message appears during the trace recording session and the IE is present in
		the message.
0	Optional	This field is optional and its support is a matter for agreement between equipment manufacturer and network operator.
Х	Not applicable	This field is not required in this instance.
СМ	Conditional Mandatory	This field must be in the trace record if it is available and the condition is met.

NOTE: Any kind of comments related to the IE can be made here. Also this is the placeholder for referencing the relevant 3GPP specifications, which define the IE.

4.2 MSC Server Trace Record Content

The following table shows the trace record content for MSC Server.

The trace record is the same for management based activation and for signalling based activation.

For MSC Server, the Minimum level of detail shall be supported.

Interface name	Prot.	IE name			e depth	h Notes	
Internace name	name	IE name	Message name(s)	Min	Med	Notes	
lu, A		Facility	ALERTING CALL PROCEEDING CONNECT DISCONNECT FACILITY RELEASE RELEASE COMPLETE SETUP	М	М	TS 24.008 TS 24.080	
	сс	Bearer capability	CALL CONFIRMED CALL PROCEEDING EMERGENCY SETUP MODIFY MODIFY COMPLETE MODIFY REJECT SETUP	М	м	TS 24.008	
		Cause	CALL CONFIRMED CONGESTION CONTROL DISCONNECT HOLD REJECT MODIFY REJECT RELEASE RELEASE COMPLETE RETRIEVE REJECT START DTMF REJECT STATUS	м	м	TS 24.008	
		Connected number	CONNECT	М	М	TS 24.008	
		Calling party BCD number	SETUP	М	М	TS 24.008	
		Called party BCD number	SETUP	M	M	TS 24.008	
		Redirecting party BCD number	SETUP	M	M	TS 24.008	
		Reject cause	AUTHENTICATION FAILURE CM SERVICE REJECT ABORT LOCATION UPDATING REJECT MM STATUS	м	м	TS 24.008	
		Location area identification	CM RE-ESTABLISHMENT REQUEST LOCATION UPDATING ACCEPT LOCATION UPDATING REQUEST TMSI REALLOCATION COMMAND	М	м	TS 24.008	
lu, A	MM	Mobile identity	CM RE-ESTABLISHMENT REQUEST CM SERVICE REQUEST IDENTITY REQUEST IDENTITY RESPONSE IMSI DETACH INDICATION LOCATION UPDATING ACCEPT LOCATION UPDATING REQUEST TMSI REALLOCATION COMMAND	м	м	TS 24.008	
		CM service type	CM SERVICE REQUEST	М	М	TS 24.008	
		Location updating type	LOCATION UPDATING REQUEST	М	М	TS 24.008	
lu, A	SS	Facility	FACILITY REGISTER RELEASE COMPLETE	М	м	TS 24.008	

		Cause	RELEASE COMPLETE	М	М	TS 24.008
		TP-Originating-Address	SMS-DELIVER	М	М	TS 23.040
		TP-Service-Centre- Time-Stamp	SMS-DELIVER SMS-SUBMIT-REPORT	М	М	TS 23.040
lu, A	SMS	TP-Failure-Cause	SMS-STATUS-REPORT SMS-DELIVER-REPORT SMS-SUBMIT-REPORT	М	М	TS 23.040
		TP-Destination-Address	SMS-SUBMIT SMS-COMMAND	М	М	TS 23.040
		TP-Recipient-Address	SMS-STATUS-REPORT	М	М	TS 23.040
		Channel Type	ASSIGNMENT REQUEST HANDOVER REQUEST	М	М	TS 48.008
		Circuit	ASSIGNMENT REQUEST	М	М	TS 48.008
		Cell Identifier (Serving)	ASSIGNMENT COMPLETE HANDOVER REQUEST HANDOVER COMMAND HANDOVER PERFORMED PERFORM LOCATION REQUEST	М	Μ	TS 48.008
		Chosen Channel	ASSIGNMENT COMPLETE HANDOVER REQUEST ACKNOWLEDGE HANDOVER PERFORMED	м	М	TS 48.008
		Speech version (chosen)	ASSIGNMENT COMPLETE HANDOVER REQUEST HANDOVER REQUIRED HANDOVER REQUEST ACKNOWLEDGE HANDOVER PERFORMED	М	М	TS 48.008
A	BSSMAP	Cause	ASSIGNMENT FAILURE HANDOVER REQUEST HANDOVER REQUIRED HANDOVER FAILURE CLEAR REQUEST CLEAR COMMAND HANDOVER PERFORMED HANDOVER REQUIRED REJECT	М	М	TS 48.008
		RR Cause	ASSIGNMENT FAILURE HANDOVER COMPLETE HANDOVER FAILURE	М	М	TS 48.008
		Cell Identifier (target)	HANDOVER REQUEST	М	М	TS 48.008
		Current Channel type 1	HANDOVER REQUEST HANDOVER REQUIRED	М	М	TS 48.008
		Cell Identifier List (Preferred)	HANDOVER REQUIRED PAGING	М	М	TS 48.008
		IMSI	PAGING COMMON ID	М	М	TS 48.008
		Location Type	PERFORM LOCATION REQUEST	М	М	TS 48.008
		Location Estimate	PERFORM LOCATION RESPONSE	М	М	TS 48.008
		LCS Cause	PERFORM LOCATION RESPONSE PERFORM LOCATION ABORT	М	М	TS 48.008

		SS-Code	SS-Code	MAP_REGISTER_SS MAP_ERASE_SS MAP_ACTIVATE_SS MAP_DEACTIVATE_SS MAP_INTERROGATE_SS MAP_REGISTER_PASSWORD MAP_REGISTER_CC_ENTRY MAP_ERASE_CC_ENTRY	М	М	TS 29.002
		Forwarded-to number with subaddress	MAP_REGISTER_SS	М	М	TS 29.002	
В	MAP	Basic service	MAP_REGISTER_SS MAP_ERASE_SS MAP_ACTIVATE_SS MAP_DEACTIVATE_SS MAP_INTERROGATE_SS	M	м	TS 29.002	
		SM RP DA	MAP-SEND-INFO-FOR-MT-SMS	М	М	TS 29.002	
	1	Service Centre Address	MAP-SEND-INFO-FOR-MO-SMS	М	М	TS 29.002	
	1	Alert Reason	MAP-READY-FOR-SM	M	М	TS 29.002	
		Abort reason	Abort	М	М	TS 29.002 TS 23.018	
		MSISDN	Complete Call Process Access Request ack Process Call Waiting Send Info For Incoming Call ack MAP-SEND-INFO-FOR-MT-SMS MAP-SEND-INFO-FOR-MO-SMS	М	м	TS 29.002 TS 23.018	
			IMEI(SV)	Complete Call Page MS ack Process Access Request Process Access Request ack Provide IMEI ack Search For MS ack	М	М	TS 29.002 TS 23.018
		PLMN bearer capability	Complete Call Process Call Waiting	М	М	TS 29.002 TS 23.018	
C	MAP	ISDN bearer capability	Complete Call Process Call Waiting	М	М	TS 29.002 TS 23.018	
C	МАР	MAP	IMSI	Page MS Process Access Request Process Access Request ack Provide IMSI ack Search For MS Send Info For Incoming Call ack MAP-SEND-INFO-FOR-MT-SMS	М	м	TS 29.002 TS 23.018
		Location area ID / Current location area ID	Page MS Page MS ack Process Access Request Search For MS ack	М	м	TS 29.002 TS 23.018	
		Page type	Page MS Search For MS	М	М	TS 29.002 TS 23.018	
		Serving cell ID	Page MS ack Process Access Request Search For MS ack	м	м	TS 29.002 TS 23.018	

D

	Service area ID	Page MS ack Process Access Request Search For MS ack	М	М	TS 29.002 TS 23.018
	CM service type	Process Access Request	М	М	TS 29.002 TS 23.018
	MSRN	Send Info For Incoming Call	М	М	TS 29.002 TS 23.018
	Bearer service	Send Info For Incoming Call Send Info For Outgoing Call	М	м	TS 29.002 TS 23.018
	Teleservice	Send Info For Incoming Call Send Info For Outgoing Call	М	м	TS 29.002 TS 23.018
	Dialled number	Send Info For Incoming Call	м	м	TS 29.002
	Number of forwarding	Send Info For Incoming Call	M	M	TS 23.018 TS 29.002
					TS 23.018 TS 29.002
	Forwarded-to number	Send Info For Incoming Call ack	М	М	TS 23.018 TS 29.002
	Forwarding reason	Send Info For Incoming Call ack	М	М	TS 23.018
	Called number	Send Info For Outgoing Call	М	М	TS 29.002 TS 23.018
	MSISDN	Send Routeing Info	М	М	TS 29.002 TS 23.018
	User error	Every message where it appears	М	М	TS 29.002
	Provider error	Every message where it appears	М	Μ	TS 29.002
	Service Centre Address	MAP-SEND-ROUTING-INFO-FOR-SM MAP-REPORT-SM-DELIVERY-STATUS MAP-ALERT-SERVICE-CENTRE	М	м	TS 29.002
	SM Delivery Outcome	MAP-REPORT-SM-DELIVERY-STATUS	М	М	TS 29.002
	MSIsdn-Alert	MAP-ALERT-SERVICE-CENTRE MAP-INFORM-SERVICE-CEN	М	м	TS 29.002
	Number of forwarding	Send Routeing Info	М	М	TS 29.002 TS 23.018
	ISDN BC	Send Routeing Info	М	М	TS 29.002 TS 23.018
	IMSI	Send Routeing Info ack	М	м	TS 29.002 TS 23.018
	Roaming number	Send Routeing Info ack	М	м	TS 29.002 TS 23.018
	Forwarded-to number	Send Routeing Info ack	м	м	TS 29.002 TS 23.018
	Forwarding reason	Send Routeing Info ack	М	М	TS 29.002 TS 23.018
	MSISDN	Send Routeing Info ack	М	М	TS 23.018 TS 29.002 TS 23.018
	User error	MAP_SEND_ROUTING_INFO_FOR_SM Every message where it appears	М	М	TS 23.018 TS 29.002
	Provider error				
		Every message where it appears	M	M	TS 29.002
MAP	HLR number	MAP_RESTORE_DATA	M	M	TS 29.002
	MS Not Reachable Flag	MAP_RESTORE_DATA	Μ	М	TS 29.002

			MAP REGISTER SS			
			MAP_ERASE_SS			
			MAP_ACTIVATE_SS			
		SS Code	MAP_DEACTIVATE_SS		NA	TC 20.002
		SS-Code	MAP_INTERROGATE_SS	М	М	TS 29.002
			MAP_REGISTER_PASSWORD			
			MAP_REGISTER_CC_ENTRY			
			MAP_ERASE_CC_ENTRY			
		Forwarded-to number with subaddress	MAP_REGISTER_SS	М	М	TS 29.002
			MAP_REGISTER_SS			
			MAP_ERASE_SS			
		Basic service	MAP_ACTIVATE_SS	М	М	TS 29.002
			MAP_DEACTIVATE_SS			
		41	MAP_INTERROGATE_SS			
		Alert Reason	MAP-READY-FOR-SM	М	М	TS 29.002
		MSC Address	MAP_UPDATE_LOCATION	М	М	TS 29.002
			Provide Roaming Number			
			Provide Subscriber Info			
						TO 00 000
		IMSI		М	М	TS 29.002
						TS 23.018
			MAP-INSERT-SUBSCRIBER-DATA			
			MAP-DELETE-SUBSCRIBER-DATA			
			MAP_RESTORE_DATA Provide Roaming Number			TC 00.000
		MSISDN	MAP-INSERT-SUBSCRIBER-DATA	М	М	TS 29.002 TS 23.018
		PLMN bearer capability	Provide Roaming Number	М	М	TS 29.002 TS 23.018
		ISDN BC	Provide Roaming Number	М	М	TS 29.002 TS 23.018
		Roaming number	Provide Roaming Number ack	М	М	TS 29.002 TS 23.018
		Service area ID	Provide Subscriber Info ack	М	М	TS 29.002 TS 23.018
		Cell ID	Provide Subscriber Info ack	М	М	TS 29.002 TS 23.018
		IMEI(SV)	Provide Subscriber Info ack	М	М	TS 29.002 TS 23.018
		User error	Every message where it appears	М	М	TS 29.002
		Provider error	Every message where it appears	М	М	TS 29.002
		IMEI(SV)	MAP_CHECK_IMEI	М	М	TS 29.002 TS 23.018
F	MAP	Equipment status	MAP_CHECK_IMEI	М	М	TS 29.002 TS 23.018
		User error	Every message where it appears	М	М	TS 29.002
		Provider error	Every message where it appears	М	М	TS 29.002
		Target Cell Id	MAP_PREPARE_HANDOVER MAP_PREPARE_SUBSEQUENT_HANDOVER	М	М	TS 29.002
E	MAP	Target RNC Id	MAP_PREPARE_HANDOVER MAP_PREPARE_SUBSEQUENT_HANDOVER	М	М	TS 29.002
		IMSI	MAP_PREPARE_HANDOVER	М	М	TS 29.002
				· ···		

			MAP_PREPARE_HANDOVER			
		RAB ID/ Selected RAB id	MAP PROCESS ACCESS SIGNALLING	М	М	TS 29.002
			MAP_PREPARE_SUBSEQUENT_HANDOVER			
		Handover Number	MAP_PREPARE_HANDOVER MAP_SEND_HANDOVER_REPORT	М	М	TS 29.002
		User error	Every message where it appears	М	м	TS 29.002
		Provider error		M	M	TS 29.002 TS 29.002
			Every message where it appears	IVI	IVI	15 29.002
		Iu-Selected Codec	MAP_PREPARE_HANDOVER MAP_PROCESS_ACCESS_SIGNALLING	м	м	TS 29.002
			MAP_FORWARD_ACCESS_SIGNALLING			
		Iu-Currently Used Codec	MAP_PREPARE_HANDOVER MAP_FORWARD_ACCESS_SIGNALLING	М	М	TS 29.002
		Iu-Supported Codecs List	MAP_PREPARE_HANDOVER MAP_FORWARD_ACCESS_SIGNALLING	М	М	TS 29.002
		Iu-Available Codecs List	MAP_PREPARE_HANDOVER MAP_PROCESS_ACCESS_SIGNALLING	М	М	TS 29.002
		Target MSC Number	MAP_PREPARE_SUBSEQUENT_HANDOVER	М	М	TS 29.002
		IMSI		M	M	TS 29.002
		MSC Number	MAP_SEND_IDENTIFICATION	M	M	TS 29.002
G	MAP	User error	Every message where it appears	M	M	TS 29.002
		Provider error	Every message where it appears	M	M	TS 29.002
		Context	Every procedure where it appears	M	M	TS 23.205
		Bearer Termination 1	Every procedure where it appears	M	M	TS 23.205
		Bearer Termination 2	Every procedure where it appears	M	M	TS 23.205
		Bearer Characteristics	Establish Bearer	M	M	TS 23.205
		Destination Binding Reference	Establish Bearer	M	M	TS 23.205
Mc	Megaco	Sender Binding Reference	Prepare Bearer	M	M	TS 23.205
			Prepare Bearer			
		Codec	Modify Bearer Characteristics	М	М	TS 23.205
		Release Cause	Release Bearer	м	м	TS 23.205
			Bearer Released RAB ASSIGNMENT REQUEST			
			RAB ASSIGNMENT REQUEST			
1			RAB RELEASE REQUEST			
		RAB ID	IU RELEASE COMPLETE	м	м	TS 25.413
			RELOCATION REQUEST	IVI	IVI	10 20.410
			RELOCATION REQUEST ACKNOWLEDGE			
			RELOCATION COMMAND			
			RAB ASSIGNMENT REQUEST			
			RAB ASSIGNMENT RESPONSE			
			RAB RELEASE REQUEST			
lu	RANAP		IU RELEASE REQUEST			
			IU RELEASE COMMAND			
			RELOCATION REQUIRED			
		0	RELOCATION REQUEST			TO 05 446
		Cause	RELOCATION REQUEST ACKNOWLEDGE	М	М	TS 25.413
			RELOCATION PREPARATION FAILURE			1
			RELOCATION FAILURE			1
			RELOCATION CANCEL			1
			SECURITY MODE REJECT			1
			LOCATION REPORT			1

Source ID	RELOCATION REQUIRED	М	Μ	TS 25.413
Target ID	RELOCATION REQUIRED	М	М	TS 25.413
Paging Cause	PAGING	М	Μ	TS 25.413
Permanent NAS UE Identity	COMMON ID PAGING RELOCATION REQUEST	М	М	TS 25.413
Area Identity	LOCATION REPORT	М	Μ	TS 25.413
Last Known Service Area	LOCATION REPORT	М	Μ	TS 25.413
LAI	INITIAL UE MESSAGE DIRECT TRANSFER	М	М	TS 25.413
SAI	INITIAL UE MESSAGE DIRECT TRANSFER	М	М	TS 25.413
Global RNC-ID	ERROR INDICATION	М	М	TS 25.413

4.3 MGW Trace Record Content

The following table describes the trace record content for minimum and medium trace depth for Megaco protocol in the Media GateWay (MGW).

Interface name	Prot.	IE name	Procedure name(s)	Trace depth		Notes			
interface name	name		Frocedure name(s)	Min	Med	NOLES			
		Context	Every procedure where it appears	Μ	М	TS 23.205			
		Bearer Termination 1	Every procedure where it appears	М	М	TS 23.205			
		Bearer Termination 2	Every procedure where it appears	Μ	М	TS 23.205			
		Bearer Characteristics	Establish Bearer	Μ	М	TS 23.205			
		Destination Binding Reference	Establish Bearer	Μ	М	TS 23.205			
Мс	Megaco	Destination Bearer Address	Establish Bearer	М	Μ	TS 23.205			
INIC		Sender Binding Reference	Prepare Bearer	М	М	TS 23.205			
		Sender Bearer Address	Prepare Bearer	Μ	М	TS 23.205			
			Codec Pre	Prepare Bearer	м	м	TS 23.205		
		Codec	Modify Bearer Characteristics	IVI	IVI	13 23.205			
					Release Cause	Release Bearer	м	м	TS 23.205
		Release Cause	Bearer Released	IVI	IVI	13 23.205			
lu-UP, Nb-UP		Error Cause value	Every NACK message	М	М	TS 25.415			
lu-UP, Nb-UP		RFCI indicators	Rate control procedure	М	М	TS 25.415			
lu-UP, Nb-UP		Local_Channel_Type	TFO_TRANS	М	М	TS 28.062			
lu-UP, Nb-UP		Indication whether <enquiry> character is received by the CTM receiver</enquiry>	CTM availability negotiation	М	М	TS 26.226			

4.4 SGSN Trace Record Content

The following table shows the trace record content for SGSN.

The trace record is the same for management based activation and for signalling based activation.

For SGSN, the Minimum level of detail shall be supported.

Interface name	Prot.	IE name	Message name(s)	Trace	depth	Notes TS 24.008 TS 24.008
Internace name	name	IL name	• • • • •	Min	Med	Notes
		Requested QoS/Requested new QoS	ACTIVATE PDP CONTEXT REQUEST ACTIVATE SECONDARY PDP CONTEXT REQUEST MODIFY PDP CONTEXT REQUEST	М	м	
		Requested PDP address	ACTIVATE PDP CONTEXT REQUEST	М	М	TS 24.008
		Access point name	ACTIVATE PDP CONTEXT REQUEST REQUEST PDP CONTEXT ACTIVATION	м	м	
lu	SM	Negotiated QoS/New QoS	ACTIVATE PDP CONTEXT ACCEPT ACTIVATE SECONDARY PDP CONTEXT ACCEPT MODIFY PDP CONTEXT REQUEST MODIFY PDP CONTEXT ACCEPT	м	М	TS 24.008
		PDP Address	ACTIVATE PDP CONTEXT ACCEPT MODIFY PDP CONTEXT REQUEST	м	м	TS 24.008
		SM cause	ACTIVATE PDP CONTEXT REJECT ACTIVATE SECONDARY PDP CONTEXT REJECT REQUEST PDP CONTEXT ACTIVATION REJECT MODIFY PDP CONTEXT REJECT DEACTIVATE PDP CONTEXT REQUEST SM STATUS	м	М	TS 24.008
		Offered PDP address	REQUEST PDP CONTEXT ACTIVATION	М	М	TS 24.008
		MS network capability	ATTACH REQUEST ROUTING AREA UPDATE REQUEST	м	м	
		Attach type	ATTACH REQUEST	М	М	TS 24.008
		IMSI	ATTACH REQUEST	М	М	TS 24.008
		MS Radio Access capability	ATTACH REQUEST ROUTING AREA UPDATE REQUEST	м	м	TS 24.008
		Attach result	ATTACH ACCEPT	М	М	TS 24.008
		Routing area identification	ATTACH ACCEPT ROUTING AREA UPDATE REQUEST ROUTING AREA UPDATE ACCEPT	м	м	TS 24.008
lu	ММ	GMM cause	ATTACH ACCEPT ATTACH REQUEST DETACH REQUEST AUTHENTICATION AND CIPHERING FAILURE ROUTING AREA UPDATE ACCEPT ROUTING AREA UPDATE REJECT GMM STATUS	м	м	TS 24.008
		Detach type	DETACH REQUEST	М	М	TS 24.008
		Mobile identity	AUTHENTICATION AND CIPHERING RESPONSE IDENTITY RESPONSE ROUTING AREA UPDATE ACCEPT	м	м	TS 24.008
		Update type	ROUTING AREA UPDATE REQUEST	М	М	TS 24.008
		Update result	ROUTING AREA UPDATE ACCEPT	М	М	TS 24.008
		TP-Originating-Address	SMS-DELIVER	М	М	TS 23.040
	SMS	TP-Service-Centre-Time-Stamp	SMS-DELIVER SMS-SUBMIT-REPORT SMS-STATUS-REPORT	м	м	TS 23.040
lu	SMS	TP-Failure-Cause	SMS-DELIVER-REPORT SMS-SUBMIT-REPORT	м	М	TS 23.040
		TP-Destination-Address	SMS-SUBMIT SMS-COMMAND	М	м	TS 23.040

		TP-Recipient-Address	SMS-STATUS-REPORT	Μ	М	TS 23.040
		IMSI	CREATE PDP CONTEXT REQUEST UPDATE PDP CONTEXT REQUEST PDU NOTIFICATION REQUEST IDENTIFICATION RESPONSE SGSN CONTEXT REQUEST FORWARD RELOCATION REQUEST RELOCATION CANCEL REQUEST MBMS NOTIFICATION REQUEST CREATE MBMS CONTEXT REQUEST UPDATE MBMS CONTEXT REQUEST DELETE MBMS CONTEXT REQUEST	м	М	TS 29.060
		RAI	CREATE PDP CONTEXT REQUEST UPDATE PDP CONTEXT REQUEST IDENTIFICATION REQUEST SGSN CONTEXT REQUEST CREATE MBMS CONTEXT REQUEST UPDATE MBMS CONTEXT REQUEST	м	М	TS 29.060
Gn G	GTP	End User Address	CREATE PDP CONTEXT REQUEST CREATE PDP CONTEXT RESPONSE UPDATE PDP CONTEXT REQUEST PDU NOTIFICATION REQUEST PDU NOTIFICATION REJECT REQUEST MBMS NOTIFICATION REJECT REQUEST CREATE MBMS CONTEXT REQUEST DELETE MBMS CONTEXT REQUEST MBMS REGISTRATION REQUEST MBMS DE-REGISTRATION REQUEST MBMS SESSION START REQUEST MBMS SESSION START REQUEST	м	М	TS 29.060 TS 29.060 TS 29.060
		Access Point Name	CREATE PDP CONTEXT REQUEST PDU NOTIFICATION REQUEST PDU NOTIFICATION REJECT REQUEST MBMS NOTIFICATION REJECT REQUEST MBMS NOTIFICATION REJECT REQUEST CREATE MBMS CONTEXT REQUEST DELETE MBMS CONTEXT REQUEST MBMS REGISTRATION REQUEST MBMS DE-REGISTRATION REQUEST MBMS SESSION START REQUEST	м	М	TS 29.060
		SGSN Address for signalling	CREATE PDP CONTEXT REQUEST UPDATE PDP CONTEXT REQUEST IDENTIFICATION REQUEST SGSN CONTEXT REQUEST SGSN CONTEXT RESPONSE FORWARD RELOCATION REQUEST FORWARD RELOCATION RESPONSE CREATE MBMS CONTEXT REQUEST UPDATE MBMS CONTEXT REQUEST	м	М	TS 29.060

		CREATE PDP CONTEXT REQUEST	<u> </u>		
		UPDATE PDP CONTEXT REQUEST			
	SGSN Address for user traffic	SGSN CONTEXT ACKNOWLEDGE	М	М	TS 29.060
		MBMS SESSION START RESPONSE			
	MSISDN	CREATE PDP CONTEXT REQUEST	Μ	М	TS 29.060
		CREATE MBMS CONTEXT REQUEST			
		CREATE PDP CONTEXT REQUEST			
		CREATE PDP CONTEXT RESPONSE			
	Quality of Service Profile	UPDATE PDP CONTEXT REQUEST	м	м	TS 29.06
		UPDATE PDP CONTEXT RESPONSE			
		MBMS SESSION START REQUEST			
	RAT Type	CREATE PDP CONTEXT REQUEST	м	м	TS 29.06
	КАТТуре	UPDATE PDP CONTEXT REQUEST	IVI	IVI	15 23.00
	IMEI(SV)	CREATE PDP CONTEXT REQUEST	Μ	Μ	TS 29.06
		CREATE PDP CONTEXT REQUEST			TO 00 00
	User Location Information	UPDATE PDP CONTEXT REQUEST	м	м	TS 29.06
		CREATE PDP CONTEXT RESPONSE			
		UPDATE PDP CONTEXT RESPONSE			
		DELETE PDP CONTEXT RESPONSE			
		PDU NOTIFICATION RESPONSE			
		PDU NOTIFICATION REJECT REQUEST			
		PDU NOTIFICATION REJECT RESPONSE			
		IDENTIFICATION RESPONSE			
		SGSN CONTEXT RESPONSE			
		SGSN CONTEXT ACKNOWLEDGE			
		FORWARD RELOCATION RESPONSE			
	_	RELOCATION CANCEL RESPONSE			
	Cause	FORWARD RELOCATION COMPLETE ACKNOWLEDGE	м	М	TS 29.06
		FORWARD SRNS CONTEXT ACKNOWLEDGE			
		MBMS NOTIFICATION RESPONSE			
		MBMS NOTIFICATION REJECT REQUEST			
		MBMS NOTIFICATION REJECT RESPONSE			
		CREATE MBMS CONTEXT RESPONSE			
		UPDATE MBMS CONTEXT RESPONSE			
		DELETE MBMS CONTEXT RESPONSE			
		MBMS REGISTRATION RESPONSE			
		MBMS DE-REGISTRATION RESPONSE			
		MBMS SESSION START RESPONSE			
		MBMS SESSION STOP RESPONSE			
		CREATE PDP CONTEXT RESPONSE			
		UPDATE PDP CONTEXT RESPONSE			
	2001 A 14 / A 2 / F	PDU NOTIFICATION REQUEST			
	GGSN Address for Control Plane		М	М	TS 29.06
		I MBMS NOTIFICATION REQUEST			
		MBMS NOTIFICATION REQUEST CREATE MBMS CONTEXT RESPONSE			
		CREATE MBMS CONTEXT RESPONSE			
		CREATE MBMS CONTEXT RESPONSE UPDATE MBMS CONTEXT RESPONSE			
	GGSN Address for user traffic	CREATE MBMS CONTEXT RESPONSE UPDATE MBMS CONTEXT RESPONSE CREATE PDP CONTEXT RESPONSE	м	м	TS 29.06
-	GGSN Address for user traffic	CREATE MBMS CONTEXT RESPONSE UPDATE MBMS CONTEXT RESPONSE CREATE PDP CONTEXT RESPONSE UPDATE PDP CONTEXT RESPONSE			
-		CREATE MBMS CONTEXT RESPONSE UPDATE MBMS CONTEXT RESPONSE CREATE PDP CONTEXT RESPONSE UPDATE PDP CONTEXT RESPONSE ERROR INDICATION	M	M	
	GGSN Address for user traffic	CREATE MBMS CONTEXT RESPONSE UPDATE MBMS CONTEXT RESPONSE CREATE PDP CONTEXT RESPONSE UPDATE PDP CONTEXT RESPONSE ERROR INDICATION SGSN CONTEXT REQUEST			TS 29.060
	GGSN Address for user traffic GSN Address	CREATE MBMS CONTEXT RESPONSE UPDATE MBMS CONTEXT RESPONSE CREATE PDP CONTEXT RESPONSE UPDATE PDP CONTEXT RESPONSE ERROR INDICATION SGSN CONTEXT REQUEST FORWARD RELOCATION RESPONSE	м	М	TS 29.060
	GGSN Address for user traffic GSN Address	CREATE MBMS CONTEXT RESPONSE UPDATE MBMS CONTEXT RESPONSE CREATE PDP CONTEXT RESPONSE UPDATE PDP CONTEXT RESPONSE ERROR INDICATION SGSN CONTEXT REQUEST	м	М	TS 29.060 TS 29.060 TS 29.060 TS 29.060

		RANAP Cause	FORWARD RELOCATION REQUEST FORWARD RELOCATION RESPONSE	м	м	TS 29.060
		Target Identification	FORWARD RELOCATION REQUEST	М	М	TS 29.060
		IMSI	BSSAP+-ALERT-ACK BSSAP+-ALERT-REJECT BSSAP+-ALERT-REQUEST BSSAP+-ODWNLINK-TUNNEL-REQUEST BSSAP+-GPRS-DETACH-ACK BSSAP+-IMSI-DETACH-INDICATION BSSAP+-IMSI-DETACH-INDICATION BSSAP+-LOCATION-UPDATE-ACCEPT BSSAP+-LOCATION-UPDATE-REJECT BSSAP+-LOCATION-UPDATE-REJECT BSSAP+-MOBILE-STATUS BSSAP+-MS-ACTIVITY-INDICATION BSSAP+-MS-UNREACHABLE BSSAP+-PAGING-REJECT	M	M	TS 29.060
Gs B		Gs Cause	BSSAP+-PAGING-REQUEST BSSAP+-TMSI-REALLOCATION-COMPLETE BSSAP+-UPLINK-TUNNEL-REQUEST BSSAP+-ALERT-REJECT BSSAP+-MOBILE-STATUS BSSAP+-MS-UNREACHABLE	м	M TS 29.018 M TS 29.018	
	BSSAP+	VLR number	BSSAP+-PAGING-REJECT BSSAP+-DOWNLINK-TUNNEL-REQUEST BSSAP+-PAGING-REQUEST BSSAP+-RESET-ACK BSSAP+-RESET-INDICATION	м	м	TS 29.018
		SGSN number	BSSAP+-GPRS-DETACH-INDICATION BSSAP+-IMSI-DETACH-INDICATION BSSAP+-LOCATION-UPDATE-REQUEST BSSAP+-RESET-ACK BSSAP+-RESET-INDICATION BSSAP+-UPLINK-TUNNEL-REQUEST	м	м	TS 29.018
		IMSI detach from GPRS service type	BSSAP+-GPRS-DETACH-INDICATION	м	м	TS 29.018
		Cell global identity/ New CGI	BSSAP+-GPRS-DETACH-INDICATION BSSAP+-IMSI-DETACH-INDICATION BSSAP+-LOCATION-UPDATE-REQUEST BSSAP+-MS-ACTIVITY-INDICATION BSSAP+-TMSI-REALLOCATION-COMPLETE	м	М	TS 29.018
		Service area identification /New SAI	BSSAP+-GPRS-DETACH-INDICATION BSSAP+-IMSI-DETACH-INDICATION BSSAP+-LOCATION-UPDATE-REQUEST BSSAP+-MS-ACTIVITY-INDICATION BSSAP+-TMSI-REALLOCATION-COMPLETE	м	м	TS 29.018
		Detach type	BSSAP+-IMSI-DETACH-INDICATION	М	М	TS 29.018
		Reject cause	BSSAP+-LOCATION-UPDATE-REJECT	м	М	TS 29.018
		Update type	BSSAP+-LOCATION-UPDATE-REQUEST	М	М	TS 29.018
		LAI/OId LAI	BSSAP+-LOCATION-UPDATE-ACCEPT BSSAP+-LOCATION-UPDATE-REQUEST BSSAP+-PAGING-REQUEST	м	М	TS 29.018
		IMEISV	BSSAP+-LOCATION-UPDATE-REQUEST	м	М	TS 29.018

		Erroneous message	BSSAP+-MOBILE-STATUS	М	М	TS 29.018
Gr		IMSI	MAP_CANCEL_LOCATION MAP_PURGE_MS MAP_UPDATE_GPRS_LOCATION MAP_NOTE_MM_EVENT MAP-INSERT-SUBSCRIBER-DATA MAP-DELETE-SUBSCRIBER-DATA MAP-READY-FOR-SM	м	М	TS 29.002
01		Cancellation Type	MAP_CANCEL_LOCATION	М	м	TS 29.002
		User error	Every message where it appears	M	M	
		Provider error	Every message where it appears	M	M	
		Location Information for GPRS	MAP NOTE MM EVENT	M	M	TS 29.002 TS 29.002
	MAP	MSISDN	MAP-INSERT-SUBSCRIBER-DATA	М	М	
		Alert Reason	MAP-READY-FOR-SM	М	М	TS 29.002
		SM RP OA	MAP-MO-FORWARD-SHORT-MESSAGE MAP-MT-FORWARD-SHORT-MESSAGE	м	м	TS 29.002
Gd		SM RP DA	MAP-MO-FORWARD-SHORT-MESSAGE MAP-MT-FORWARD-SHORT-MESSAGE	м	М	TS 29.002
		IMSI	MAP-MO-FORWARD-SHORT-MESSAGE	М	М	TS 29.002
		More Messages To Send	MAP-MT-FORWARD-SHORT-MESSAGE	м	М	TS 29.002
		IMEI(SV)	MAP_CHECK_IMEI	М	М	TS 29.002
Gf RANA		Equipment status	MAP_CHECK_IMEI	М	M	
		User error	Every message where it appears	М	M	
		Provider error	Every message where it appears RAB ASSIGNMENT REQUEST	М	M	TS 29.002
		RAB ID	RAB ASSIGNMENT RESPONSE RAB RELEASE REQUEST IU RELEASE COMPLETE RELOCATION REQUEST RELOCATION REQUEST ACKNOWLEDGE RELOCATION COMMAND	м	м	TS 25.413
	RANAP	Cause	RAB ASSIGNMENT REQUEST RAB ASSIGNMENT RESPONSE RAB RELEASE REQUEST IU RELEASE REQUEST IU RELEASE COMMAND RELOCATION REQUIRED RELOCATION REQUEST RELOCATION REQUEST RELOCATION REQUEST RELOCATION REQUEST RELOCATION PREPARATION FAILURE RELOCATION FAILURE RELOCATION CANCEL SECURITY MODE REJECT LOCATION REPORT ERROR INDICATION	м	М	TS 25.413
		Source ID	RELOCATION REQUIRED	М	М	TS 25.413
		Target ID	RELOCATION REQUIRED	М	М	TS 25.413
		Paging Cause	PAGING	М	М	TS 25.413
		Permanent NAS UE Identity	COMMON ID PAGING	м	м	TS 25.413
		Area Identity	RELOCATION REQUEST	м	м	TS 25.413

		Last Known Service Area	LOCATION REPORT	Μ	М	TS 25.413
		RAC	INITIAL UE MESSAGE DIRECT TRANSFER	М	м	TS 25.413
		SAI	INITIAL UE MESSAGE DIRECT TRANSFER	м	м	TS 25.413
		Global RNC-ID	ERROR INDICATION	м	М	TS 25.413
		IMSI	DETACH NOTIFICATION CS PAGING INDICATON RELOCATION CANCEL Request IDENTIFICATION RESPONSE CONTEXT RESPONSE CONTEXT REQUEST FORWARD RELOCATION REQUEST	М	м	TS 29.274
		TMSI	CS PAGING INDICATON	М	М	TS 29.274
		GUTI	CONTEXT REQUEST IDENTIFICATION Request	М	М	TS 29.274
		RAI IDENTIFICATION Request CONTEXT REQUEST	М	М	TS 29.274	
		P-TMSI	IDENTIFICATION Request CONTEXT REQUEST FORWARD RELOCATION COMPLETE NOTIFICATION	М	М	TS 29.274
		FORWARD RELOCATION REQUEST		М	М	TS 29.274
S3	GTPv2C	BSSGP Cause	FORWARD RELOCATION RESPONSE FORWARD RELOCATION REQUEST	М	М	TS 29.274
		RANAP Cause	FORWARD RELOCATION RESPONSE FORWARD RELOCATION REQUEST	М	М	TS 29.274
		eNodeB Cause	FORWARD RELOCATION RESPONSE	М	М	TS 29.274
		RAT Type	CONTEXT REQUEST	Μ	М	TS 29.274
		Target Identification	FORWARD RELOCATION REQUEST	Μ	М	TS 29.274
		Cause	RELOCATION CANCEL RESPONSE FORWARD SRNS CONTEXT ACKNOWLEDGE IDENTIFICATION RESPONSE CONTEXT ACKNOWLEDGE CONTEXT RESPONSE FORWARD RELOCATION COMPLETE ACKNOWLEDGE FORWARD RELOCATION RESPONSE DETACH NOTIFICATION DETACH ACKNOWLEDGE	М	М	TS 29.274
		RAN Cause	FORWARD RELOCATION REQUES	М	М	TS 29.274
		Selected PLMN ID	FORWARD RELOCATION REQUEST	М	M	TS 29.274
		Traffic Aggregate Description (TAD)	Bearer Resource Command	М	М	TS 25.413
S4	GTPV2C	Linked Bearer Identity (LBI)	Bearer Resource Command Create Bearer Request Delete Bearer Response	М	м	TS 25.413
S4	011 120	Linked EPS Bearer ID	Bearer Resource Failure Indication Delete Session Request Delete Bearer Request	м	М	TS 25.413

		Cause	Bearer Resource Failure Indication Create Session Response Create Bearer Response Modify Bearer Response Delete Session Response Delete Bearer Response Downlink Data Notification Acknowledgement	М	м	TS 25.413
			Downlink Data Notification Failure Indication Update Bearer Response Create Indirect Data Forwarding Tunnel Response Update Bearer Complete			TS 25.413 TS 29.272 TS 29.272
		Bearer Contexts to be modified	Modify Bearer Request	М	М	TS 25.413
		Bearer Contexts to be removed	Modify Bearer Request	М	М	TS 25.413
		IMSI	Create Session Request Update Bearer Request	М	М	TS 25.413
		MSISDN	Create Session Request Modify Bearer Response	М	М	TS 25.413
		Serving Network	Create Session Request	М	М	TS 25.413
		Access Point Name (APN)	Create Session Request	М	М	TS 25.413
		PDN Type	Create Session Request	М	М	TS 25.413
			Create Session Request Create Bearer Request Create Bearer Response Delete Bearer Request			
		Bearer Contexts	Delete Bearer Response Update Bearer Request Update Bearer Response Create Indirect Data Forwarding Tunnel Request Create Indirect Data Forwarding Tunnel Response Update Bearer Complete	М	М	TS 25.413
		RAT Type	Create Session Request Modify Bearer Request	М	М	TS 25.413
		Bearer Contexts created	Create Session Response	М	М	TS 25.413
		Bearer Contexts marked for removal	Create Session Response	М	М	
		Bearer Contexts modified	Modify Bearer Response	М	М	
		Bearer Contexts marked for removal	Modify Bearer Response	М	М	
		User Name	NOTIFY REQUEST AUTHENTICATION INFORMATION REQUEST DELETE SUBSCRIBER DATA REQUEST INSERT SUBSCRIBER DATA REQUEST PURGE UE REQUEST CANCEL LOCATION REQUEST UPDATE LOCATION REQUEST	М	М	TS 29.272
S6d	Diameter	Terminal Infomration	NOTIFY REQUEST UPDATE LOCATION REQUEST	М	М	TS 29.272
		Result	NOTIFY ANSWER AUTHENTICATION INFORMATION ANSWER DELETE SUBSCRIBER DATA ANSWER INSERT SUBSCRIBER DATA ANSWER PURGE UE ANSWER CANCEL LOCATION ANSWER UPDATE LOCATION ANSWER	М	м	TS 29.272

		RAT Type	UPDATE LOCATION REQUEST	Μ	М	TS 29.272
		APN	NOTIFY REQUEST	Μ	М	TS 29.272
		Visited PLMN Id	AUTHENTICATION INFORMATION REQUEST UPDATE LOCATION REQUEST	М	М	TS 29.272
S13'	S13' Diameter	Terminal Information	ME Identity Check Request	Μ	М	TS 29.272
515	Diameter	Result	ME Identity Check Answer	М	М	TS 29.272

4.5 GGSN Trace Record Content

The following table describes the trace record content for minimum and medium trace depth for GGSN. The record content is same for management based activation and for signalling based activation. For GGSN, the Minimum level of detail shall be supported.

Interface name	Prot. Name	IE name	MESSAGE NAME/S)	Trace	depth	Notes
internace name	Prot. Name	IE name	MESSAGE NAME(S)	Min	Med	notes
		IMSI	CREATE PDP CONTEXT REQUEST UPDATE PDP CONTEXT REQUEST PDU NOTIFICATION REQUEST SEND ROUTEING INFORMATION FOR GPRS REQUEST SEND ROUTEING INFORMATION FOR GPRS RESPONSE FAILURE REPORT REQUEST NOTE MS PRESENT REQUEST MBMS NOTIFICATION REQUEST CREATE MBMS CONTEXT REQUEST UPDATE MBMS CONTEXT REQUEST DELETE MBMS CONTEXT REQUEST	м	М	TS 29.060
		RAI	CREATE PDP CONTEXT REQUEST UPDATE PDP CONTEXT REQUEST CREATE MBMS CONTEXT REQUEST UPDATE MBMS CONTEXT REQUEST	м	м	TS 29.060
Gn GT	GTP	End User Address	CREATE PDP CONTEXT REQUEST CREATE PDP CONTEXT RESPONSE UPDATE PDP CONTEXT REQUEST PDU NOTIFICATION REQUEST PDU NOTIFICATION REJECT REQUEST MBMS NOTIFICATION REQUEST MBMS NOTIFICATION REQUEST CREATE MBMS CONTEXT REQUEST DELETE MBMS CONTEXT REQUEST MBMS REGISTRATION REQUEST MBMS SESSION START REQUEST MBMS SESSION STOP REQUEST	м	М	TS 29.060
		Access Point Name	CREATE PDP CONTEXT REQUEST PDU NOTIFICATION REQUEST PDU NOTIFICATION REJECT REQUEST MBMS NOTIFICATION REJECT REQUEST MBMS NOTIFICATION REJECT REQUEST CREATE MBMS CONTEXT REQUEST DELETE MBMS CONTEXT REQUEST MBMS REGISTRATION REQUEST MBMS SESSION START REQUEST MBMS SESSION STOP REQUEST	м	М	TS 29.060
		SGSN Address for signalling	CREATE PDP CONTEXT REQUEST UPDATE PDP CONTEXT REQUEST CREATE MBMS CONTEXT REQUEST UPDATE MBMS CONTEXT REQUEST	м	м	TS 29.060
		SGSN Address for user traffic	CREATE PDP CONTEXT REQUEST UPDATE PDP CONTEXT REQUEST MBMS SESSION START RESPONSE	м	м	TS 29.060
		MSISDN	CREATE PDP CONTEXT REQUEST CREATE MBMS CONTEXT REQUEST	м	м	TS 29.060

		Quality of Service Profile	CREATE PDP CONTEXT REQUEST CREATE PDP CONTEXT RESPONSE UPDATE PDP CONTEXT REQUEST UPDATE PDP CONTEXT RESPONSE MBMS SESSION START REQUEST	М	м	TS 29.060
		RAT Type	CREATE PDP CONTEXT REQUEST UPDATE PDP CONTEXT REQUEST	м	м	TS 29.060
		IMEI(SV)	CREATE PDP CONTEXT REQUEST	М	М	TS 29.060
		User Location Information	CREATE PDP CONTEXT REQUEST UPDATE PDP CONTEXT REQUEST	м	М	TS 29.060
		Cause	CREATE PDP CONTEXT RESPONSE UPDATE PDP CONTEXT RESPONSE DELETE PDP CONTEXT RESPONSE PDU NOTIFICATION RESPONSE PDU NOTIFICATION REJECT REQUEST PDU NOTIFICATION REJECT RESPONSE SEND ROUTEING INFORMATION FOR GPRS RESPONSE FAILURE REPORT RESPONSE NOTE MS GPRS PRESENT RESPONSE MBMS NOTIFICATION REJECT REQUEST MBMS NOTIFICATION REJECT REQUEST MBMS NOTIFICATION REJECT RESPONSE CREATE MBMS CONTEXT RESPONSE UPDATE MBMS CONTEXT RESPONSE DELETE MBMS CONTEXT RESPONSE MBMS REGISTRATION RESPONSE MBMS DE-REGISTRATION RESPONSE MBMS SESSION START RESPONSE MBMS SESSION STAP RESPONSE	м	М	TS 29.060
		GGSN Address for Control Plane	CREATE PDP CONTEXT RESPONSE UPDATE PDP CONTEXT RESPONSE PDU NOTIFICATION REQUEST MBMS NOTIFICATION REQUEST CREATE MBMS CONTEXT RESPONSE UPDATE MBMS CONTEXT RESPONSE	м	м	TS 29.060
		GGSN Address for user traffic	CREATE PDP CONTEXT RESPONSE UPDATE PDP CONTEXT RESPONSE	м	м	TS 29.060
		MAP Cause	SEND ROUTEING INFORMATION FOR GPRS RESPONSE FAILURE REPORT RESPONSE	м	М	TS 29.060
		GSN Address	SEND ROUTEING INFORMATION FOR GPRS RESPONSE NOTE MS PRESENT REQUEST	м	м	TS 29.060
		IMSI	MBMS AUTHORIZATION REQUEST (AAR) MBMS AUTHORIZATION RESPONSE (AAA)	м	м	TS 29.061
		RAI	MBMS AUTHORIZATION REQUEST (AAR)	М	М	TS 29.061
Cmb	Diamotor Cmb	Access Point Name	MBMS AUTHORIZATION REQUEST (AAR)	М	М	TS 29.061
Gmb	Diameter Gmb	MSISDN	MBMS AUTHORIZATION REQUEST (AAR)	М	М	TS 29.061
		IMEI(SV)	MBMS AUTHORIZATION REQUEST (AAR)	М	М	TS 29.061
		IP Multicast Address	MBMS AUTHORIZATION REQUEST (AAR)	М	М	TS 29.061
		TMGI	MBMS AUTHORIZATION RESPONSE (AAA)	М	М	TS 29.061

Result-Code	MBMS AUTHORIZATION RESPONSE (AAA) MBMS USER DEACTIVATION RESPONSE (STA) MBMS SESSION START-STOP INDICATION RESPONSE (RAA) MBMS SERVICE TERMINATION ANSWER (ASR)	М	М	TS 29.061
Experimental-Result	MBMS AUTHORIZATION RESPONSE (AAA) MBMS SESSION START-STOP INDICATION RESPONSE (RAA)	Μ	м	TS 29.061
Error-Reporting-Host	MBMS AUTHORIZATION RESPONSE (AAA) MBMS USER DEACTIVATION RESPONSE (STA) MBMS SESSION START-STOP INDICATION RESPONSE (RAA) MBMS SERVICE TERMINATION ANSWER (ASR)	М	М	TS 29.061

4.6 UTRAN Trace Record Content

For RNC, the Maximum level of detail shall be supported.

Table 4.6.1 : UTRAN Trace Record Content

	E a mus at	Lev	el of de	tails	Description	
Interface (specific messages)	Format	Min	Med	Max	Description	
		Μ	Μ	0	Message name	
		0	0	0	Record extensions	
RRC (without rrc dedicated	Decoded	Μ	Μ	Х	rncID of traced RNC	
measurements)		м	м	х	Dedicated IE extracted from RRC messages between the traced RNC and the UE. A subset of IEs as given in the table	
					4.6.2. is provided.	
	ASN.1	Х	Х	М	Raw Uu Messages: RRC messages between the traced RNC and the UE. The encoded content of the message is provided	
		М	М	0	Message name	
		0	0	0	Record extensions	
	Decoded	м	м	Х	rncID of traced RNC	
lub (without nbap dedicated	Decoucu			~	cld	
measurements)		м	м	х	rbld + Dedicated IE extracted from NBAP messages send/received inside traced UEs communication context. A subset of	
				~	IEs as given in the table 4.6.2.is provided	
	ASN.1	х	х	м	Raw lub Messages: NBAP messages between the traced RNC and the NodeB or cell. The encoded content of the	
	/				message is provided	
		М	Μ	0	Message name	
		0	0	0	Record extensions	
					rncID of traced RNC	
	Decoded	М	м	Х	CoreNetworkID	
lu					CN Domain Indicator	
		м	м	Х	rabld + Dedicated IE extracted from RANAP messages between the traced RNC and Core Network. A subset of IEs as	
					given in the table 4.6.2. is provided.	
	ASN.1	Х	Х	М	Raw Iu Messages RANAP: messages between the traced RNC and Core Network The encoded content of the message is provided	
		м	М	0	Message name	
		0	0	0	Record extensions	
		0	0	0	rncID of traced RNC	
	Decoded	М	м	Х	rnclD of neighbouring RNC	
lur					rlld + Dedicated IE extracted from RNSAP messages between the traced RNC and the neighbouring RNC. A subset of IEs	
		М	М	х	as given in the table 4.6.2.is provided	
					Raw lur Messages: RNSAP messages between the traced RNC and the neighbouring RNC. The encoded content of the	
	ASN.1	Х	Х	М	message is provided	
nbap (only dedicated	Decoded	Х	М	Х	Iub IEs from NBAP measurement reports messages	
measurements)	ASN.1	X	X	M	NBAP measurement reports messages	
,	Decoded	X	M	X	Uu IEs from RRC measurement reports messages	
rrc (only dedicated measurements)	ASN.1	X	X	M	RRC measurement reports messages	
	7.011.1	~	~	141		

3GPP TS 32.423 version 16.4.0 Release 16

Definitions:

.

٠

•

- rncID of traced RNC: The id of the RNC traced, e.g. the RNC which handles the connection of the traced MS, during the Trace Recording Session.
 - rncID of neighbouring RNC: The ids of all Neighbouring RNC involved in the Iur procedures during the Trace Recording Session.
 - cId: The cIds of all cells involved in the Iub and Iur procedures during the Trace Recording Session. The cId is provided with each NBAP and RNSAP messages

33

for which the cId is relevant.

- rabId: Specific recorded IE that contains the RAB identifier.
- rlId: Specific recorded IE that contains the Radio Link identifier
- rbId: Specific recorded IE that contains the Radio Bearer identifier
- Message name: Name of the protocol message
- Record extensions: A set of manufacturer specific extensions to the record
- Decoded: Some IEs shall be decoded (cf. detailed list in table 4.6.2. depending on trace depth)
 - ASN.1: Messages in encoded format

Table 4.6.2 : trace record description for minimum and medium trace depth

Interface name	Prot. name	IE name	Message name(s)	Trace depth		Nataa
				Min	Med	Notes
	RRC	RAB info type	RADIO BEARER SETUP HO TO UTRAN COMMAND RADIO BEARER RELEASE RADIO BEARER RECONFIGURATION	М	Μ	TS 25.331
		RB info type	RADIO BEARER RECONFIGURATION RADIO BEARER RELEASE RADIO BEARER SETUP HO TO UTRAN COMMAND	м	Μ	TS 25.331
		URA identity	RADIO BEARER SETUP RADIO BEARER RELEASE URA UPDATE CONFIRM RADIO BEARER RECONFIGURATION	м	М	TS 25.331
		CN domain	SIGNALLING CONNECTION RELEASE INITIAL DIRECT TRANSFER DL DIRECT TRANSFER UL DIRECT TRANSFER	М	Μ	TS 25.331
		Logical channel priority	RADIO BEARER SETUP	м	М	TS 25.331
Uu		RRC state indicator	RADIO BEARER SETUP PHYSICAL CHANNEL RECONFIGURATION TRANSPORT CHANNEL RECONFIGURATION RADIO BEARER RECONFIGURATION CELL UPDATE CONFIRM URA UPDATE CONFIRM	м	М	TS 25.331
		Primary CPICH scrambling code of added cell	ACTIVE SET UPDATE	0	0	TS 25.331
		Primary CPICH scrambling code of removed cell	ACTIVE SET UPDATE	0	0	TS 25.331
		Target cell identity	CELL CHANGE ORDER	м	М	TS 25.331
		Cell synchronisation information	RRC/MEASUREMENT REPORT for measurement = intra frequency	х	М	TS 25.331
		Cell parameters Id	RRC/MEASUREMENT REPORT for measurement = intra frequency	ο	ο	TS 25.331
		Timeslot list	RRC/MEASUREMENT REPORT for measurement = intra frequency	x	ο	TS 25.331
		CPICH Ec/No	RRC/MEASUREMENT REPORT for measurement = intra frequency	x	ο	TS 25.331
		CPICH RSCP	RRC/MEASUREMENT REPORT for measurement = intra frequency	x	0	TS 25.331
		PCCPCH RSCP	RRC/MEASUREMENT REPORT for measurement = intra frequency	x	0	TS 25.331

Pathloce	RRC/MEASUREMENT REPORT for measurement = intra frequency	x	м	TS 25.331
	RRC/MEASUREMENT REPORT for measurement = inter frequency	x	0	TS 25.331
	RRC/MEASUREMENT REPORT for measurement = inter frequency	x	0	TS 25.331
	RRC/MEASUREMENT REPORT for measurement = inter frequency	x	0	TS 25.331
Call synchronisation information	RRC/MEASUREMENT REPORT for measurement = inter frequency	x	м	TS 25.331
	RRC/MEASUREMENT REPORT for measurement = inter frequency	x	0	TS 25.331
	RRC/MEASUREMENT REPORT for measurement = inter frequency	x	0	TS 25.331
	RRC/MEASUREMENT REPORT for measurement = inter frequency	x	0	TS 25.331
Pathloss	RRC/MEASUREMENT REPORT for measurement = inter frequency	x	м	TS 25.331
Call parameters Id	RRC/MEASUREMENT REPORT for measurement = inter frequency	0	0	TS 25.331
Limpelot list	RRC/MEASUREMENT REPORT for measurement = inter frequency	x	0	TS 25.331
	RRC/MEASUREMENT REPORT for measurement = inter RAT	x	м	TS 25.331
GSM Carrier RSSI	RRC/MEASUREMENT REPORT for measurement = inter RAT	x	м	TS 25.331
RI (Chutter Payload	RRC/MEASUREMENT REPORT for measurement = traffic volume	x	м	TS 25.331
Average PLC buttor payload	RRC/MEASUREMENT REPORT for measurement = traffic volume	x	м	TS 25.331
Variance of RL (Chutter navioad	RRC/MEASUREMENT REPORT for measurement = traffic volume	x	м	TS 25.331
Logged Connection Establishment Failure Report	UE INFORMATION RESPONSE	Х	М	TS 25.331

		RL identity	RADIO LINK SETUP REQUEST RADIO LINK RECONFIGURATION PREPARE RADIO LINK RECONFIGURATION REQUEST RADIO LINK RECONFIGURATION READY RADIO LINK RECONFIGURATION FAILURE RADIO LINK RECONFIGURATION RESPONSE RADIO LINK ADDITION REQUEST RADIO LINK SETUP RESPONSE RADIO LINK SETUP FAILURE RADIO LINK ADDITION RESPONSE RADIO LINK ADDITION FAILURE RADIO LINK DELETION REQUEST	Μ	М	TS 25.433
		RL info type	RADIO LINK SETUP FAILURE RADIO LINK ADDITION FAILURE RADIO LINK RECONFIGURATION FAILURE	М	М	TS 25.433
		C-ID	RADIO LINK SETUP REQUEST RADIO LINK ADDITION REQUEST	м	м	TS 25.433
	UL Scrambling Code	RADIO LINK SETUP REQUEST RADIO LINK RECONFIGURATION PREPARE	ο	ο	TS 25.433	
		UL Timeslot information	RADIO LINK SETUP REQUEST RADIO LINK RECONFIGURATION PREPARE	ο	ο	TS 25.433
lub	NBAP	UL SIR target	RADIO LINK SETUP REQUEST RADIO LINK RECONFIGURATION PREPARE	М	м	TS 25.433
		Minimum UL channelization length	RADIO LINK SETUP REQUEST RADIO LINK RECONFIGURATION PREPARE	ο	ο	TS 25.433
		Initial DL transmission Power	RADIO LINK SETUP REQUEST RADIO LINK ADDITION REQUEST	М	м	TS 25.433
		Maximum DL transmission Power	RADIO LINK SETUP REQUEST RADIO LINK RECONFIGURATION PREPARE RADIO LINK ADDITION REQUEST RADIO LINK RECONFIGURATION REQUEST	М	М	TS 25.433
		Minimum DL transmission Power	RADIO LINK SETUP REQUEST RADIO LINK ADDITION REQUEST RADIO LINK RECONFIGURATION PREPARE RADIO LINK RECONFIGURATION REQUEST	М	М	TS 25.433
		DL scrambling code	RADIO LINK SETUP REQUEST RADIO LINK ADDITION REQUEST RADIO LINK RECONFIGURATION PREPARE RADIO LINK RECONFIGURATION REQUEST	0	0	TS 25.433
		DL Code information	RADIO LINK SETUP REQUEST RADIO LINK ADDITION REQUEST RADIO LINK RECONFIGURATION PREPARE RADIO LINK RECONFIGURATION REQUEST	0	0	TS 25.433

		DL Timeslot information	RADIO LINK SETUP REQUEST RADIO LINK RECONFIGURATION PREPARE RADIO LINK RECONFIGURATION REQUEST	ο	0	TS25.433
		Puncture limit	RADIO LINK SETUP REQUEST RADIO LINK RECONFIGURATION PREPARE	м	М	TS 25.433
		UL Time Slot ISCP Info	RADIO LINK SETUP RESPONSE RADIO LINK ADDITION RESPONSE	ο	0	TS 25.433
		Received total wide band power	RADIO LINK SETUP RESPONSE RADIO LINK SETUP FAILURE RADIO LINK ADDITION RESPONSE RADIO LINK ADDITION FAILURE	ο	0	TS 25.433
		RAB identity	All messages where it is present	М	М	TS 25.413
lu		RAB info type	RAB ASSIGNMENT REQUEST RELOCATION REQUEST RAB MODIFY REQUEST RAB ASSIGNMENT RESPONSE	м	М	TS 25.413
		RAB parameters	RAB ASSIGNMENT REQUEST RELOCATION REQUEST	м	М	TS 25.413
	RANAP	Assigned RAB parameters values	RAB ASSIGNMENT RESPONSE	М	М	TS 25.413
		Requested RAB parameters values	RAB MODIFY REQUEST	М	М	TS 25.413
		Source ID	RELOCATION REQUIRED	М	М	TS 25.413
		Target ID	RELOCATION REQUIRED	М	М	TS 25.413
		LAI	DIRECT TRANSFER	М	М	TS 25.413
		RAC	DIRECT TRANSFER	М	М	TS 25.413
		SAI	DIRECT TRANSFER	м	М	TS 25.413
lur RN	RNSAP	RL id identity	RADIO LINK SETUP REQUEST RADIO LINK RECONFIGURATION PREPARE RADIO LINK RECONFIGURATION REQUEST RADIO LINK RECONFIGURATION READY RADIO LINK RECONFIGURATION FAILURE RADIO LINK RECONFIGURATION RESPONSE RADIO LINK ADDITION REQUEST RADIO LINK SETUP RESPONSE RADIO LINK SETUP FAILURE RADIO LINK ADDITION RESPONSE RADIO LINK DELETION REQUEST	м	Μ	TS 25.423
		C-ID	RADIO LINK SETUP REQUEST RADIO LINK ADDITION REQUEST	м	Μ	TS 25.423

RL info type	RADIO LINK SETUP FAILURE RADIO LINK ADDITION FAILURE RADIO LINK SETUP FAILURE RADIO LINK RECONFIGURATION FAILURE	Μ	Μ	TS 25.423
UL Scrambling Code	RADIO LINK SETUP REQUEST RADIO LINK RECONFIGURATION PREPARE	0	ο	TS 25.423
UL Timeslot information	RADIO LINK SETUP REQUEST RADIO LINK RECONFIGURATION PREPARE	0	0	TS25.423
UL SIR target	RADIO LINK SETUP REQUEST RADIO LINK RECONFIGURATION PREPARE	м	М	TS 25.423
Minimum UL channelization length	RADIO LINK SETUP REQUEST RADIO LINK RECONFIGURATION PREPARE	0	0	TS 25.423
Initial DL transmission Power	RADIO LINK SETUP REQUEST RADIO LINK ADDITION REQUEST	М	М	TS 25.423
Maximum DL transmission Power	RADIO LINK SETUP REQUEST RADIO LINK RECONFIGURATION PREPARE RADIO LINK ADDITION REQUEST RADIO LINK RECONFIGURATION REQUEST	Μ	Μ	TS 25.423
Minimum DL transmission Power	RADIO LINK SETUP REQUEST RADIO LINK ADDITION REQUEST RADIO LINK RECONFIGURATION PREPARE RADIO LINK RECONFIGURATION REQUEST	М	Μ	TS 25.423
DL scrambling code	RADIO LINK SETUP REQUEST RADIO LINK ADDITION REQUEST RADIO LINK RECONFIGURATION PREPARE RADIO LINK RECONFIGURATION REQUEST	0	0	TS 25.423
DL channelization code	RADIO LINK SETUP REQUEST RADIO LINK ADDITION REQUEST RADIO LINK RECONFIGURATION PREPARE RADIO LINK RECONFIGURATION REQUEST	0	0	TS 25.423
DL Timeslot information	RADIO LINK SETUP REQUEST RADIO LINK RECONFIGURATION PREPARE RADIO LINK RECONFIGURATION REQUEST	0	0	TS 25.423
Puncture limit	RADIO LINK SETUP REQUEST RADIO LINK RECONFIGURATION PREPARE	м	М	TS 25.423
UL Time Slot ISCP Info	RADIO LINK SETUP RESPONSE RADIO LINK ADDITION RESPONSE	ο	0	TS 25.423
Received total wide band power	RADIO LINK SETUP RESPONSE RADIO LINK SETUP FAILURE RADIO LINK ADDITION RESPONSE RADIO LINK ADDITION FAILURE	0	0	TS 25.423

3GPP TS 32.423 version 16.4.0 Release 16

Constraints:

The following optional IE names shall be supported for corresponding modes as described below:

For FDD mode:

- Primary CPICH scrambling code of added cell
- Primary CPICH scrambling code of removed cell
- CPICH Ec/No
- CPICH RSCP
- UL Scrambling Code
- Minimum UL channelization length
- UARFCN downlink (Nd)
- UARFCN uplink (Nu)
- DL Scrambling Code
- DL Code information
- DL channelization code
- Received total wide band power

For TDD mode :

- PCCPCH RSCP
- Cell parameters Id
- UARFCN (Nt)
- Timeslot list
- UL Timeslot information
- DL Timeslot information
- UL Time Slot ISCP Info

4.7 Void

4.8 Void

4.9 HSS Trace Record Content

The following table contains the Trace record description for the minimum and medium trace depth for MAP and Diameter protocol for the C, D, Gr, Gc, Cx, Sh and S6a interfaces in the HSS.

The trace record is the same for management based activation and for signalling based activation.

Interface nome	Prot.	IE name	Maaaaaa nama(a)	Trace	depth	Natao
Interface name	name	ie name	Message name(s)	Min	Med	Notes TS 29.002 TS 29.002
		IMSI	MAP_UPDATE_LOCATION MAP_CANCEL_LOCATION MAP_PURGE_MS MAP-INSERT-SUBSCRIBER-DATA MAP_RESTORE_DATA MAP-SEND-IMSI MAP-READY-FOR-SM	м	м	TS 29.002
		MSC Address	MAP_UPDATE_LOCATION	М	м	TS 29.002
		VLR number	MAP_UPDATE_LOCATION MAP_PURGE_MS	м	м	
		User error	Every message where it appears	М	М	TS 29.002
		Provider error	Every message where it appears	М	М	TS 29.002
		SGSN number	MAP_PURGE_MS	М	М	
D		MSISDN	MAP-INSERT-SUBSCRIBER-DATA MAP-SEND-IMSI	м	м	TS 29.002
	MAP	MS Not Reachable Flag	MAP_RESTORE_DATA	М	М	TS 29.002
		SS-Code	MAP_REGISTER_SS MAP_ERASE_SS MAP_ACTIVATE_SS MAP_DEACTIVATE_SS MAP_INTERROGATE_SS MAP_REGISTER_PASSWORD MAP_REGISTER_CC_ENTRY MAP_ERASE_CC_ENTRY	м	м	TS 29.002
		Forwarded-to number with subaddress	MAP_REGISTER_SS	М	М	TS 29.002
		Alert Reason	MAP-READY-FOR-SM	М	М	TS 29.002
		Basic service	MAP_REGISTER_SS MAP_ERASE_SS MAP_ACTIVATE_SS MAP_DEACTIVATE_SS MAP_INTERROGATE_SS	м	м	TS 29.002
		Service Centre Address	MAP-SEND-ROUTING-INFO-FOR-SM	М	М	TS 29.002
		Network Node Number	MAP-SEND-ROUTING-INFO-FOR-SM	М	М	TS 29.002
		GPRS Node Indicator	MAP-SEND-ROUTING-INFO-FOR-SM	М	М	TS 29.002
		User error	Every message where it appears	М	М	TS 29.002
		Provider error	Every message where it appears	м	М	TS 29.002
С	MAP	MSISDN	MAP-SEND-ROUTING-INFO-FOR-SM Send Routeing Info ack	м	м	TS 29.002
		Number of forwarding	Send Routeing Info	м	м	TS 29.002 TS 23.018
		IMSI	Send Routeing Info ack	м	м	TS 29.002 TS 23.018
		Roaming number	Send Routeing Info ack	м	м	TS 29.002 TS 23.018

		Forwarded-to number	Send Routeing Info ack	м	М	TS 29.002 TS 23.018	
		Forwarding reason	Send Routeing Info ack	м	м	TS 29.002 TS 23.018	
		Additional Number	MAP-SEND-ROUTING-INFO-FOR-SM	М	М	TS 29.002	
		SGSN address	MAP_UPDATE_GPRS_LOCATION	М	М	TS 29.002	
Gr	MAP	IMSI	MAP_CANCEL_LOCATION MAP_PURGE_MS MAP_UPDATE_GPRS_LOCATION MAP-INSERT-SUBSCRIBER-DATA MAP-READY-FOR-SM	м	м	TS 29.002	
		SGSN number	MAP_UPDATE_GPRS_LOCATION MAP_PURGE_MS	м	М	TS 29.002	
		Alert Reason	MAP-READY-FOR-SM	М	Μ	TS 29.002	
		User error	Every message where it appears	М	М	TS 23.018 TS 29.002	
		Provider error	Every message where it appears	М	М		
Gc		IMSI	MAP_SEND_ROUTING_INFO_FOR_GPRS MAP_FAILURE_REPORT MAP_NOTE_MS_PRESENT_FOR_GPRS	м	м	TS 29.002	
		SGSN address	MAP_SEND_ROUTING_INFO_FOR_GPRS MAP_NOTE_MS_PRESENT_FOR_GPRS	м	м	TS 29.002	
	MAP	GGSN address	MAP_SEND_ROUTING_INFO_FOR_GPRS MAP_FAILURE_REPORT MAP_NOTE_MS_PRESENT_FOR_GPRS	м	м	TS 29.002	
		Mobile Not Reachable Reason	MAP_SEND_ROUTING_INFO_FOR_GPRS	М	Μ	TS 29.002 TS 29.022 TS 29.022	
		User error	Every message where it appears	М	Μ		
		Provider error	Every message where it appears	М	М	TS 29.002	
		Public User Identity	USER-AUTHORIZATION-REQUEST MULTIMEDIA-AUTH-REQUEST LOCATION INFO REQUEST	м	М	TS 29.228	
		Private User Identity	USER-AUTHORIZATION-REQUEST MULTIMEDIA-AUTH-REQUEST REGISTRATION-TERMINATION-REQUEST PUSH-PROFILE-REQUEST	м	м	TS 29.228	
		Visited Network Identifier	USER-AUTHORIZATION-REQUEST	Μ	М	TS 29.228	
Cx	Diameter	S-CSCF Name	SERVER-ASSIGNMENT-REQUEST MULTIMEDIA-AUTH-REQUEST	м	М	TS 29.228	
		Server Assignment Type	SERVER-ASSIGNMENT-REQUEST	М	М		
		User Data Already Available	SERVER-ASSIGNMENT-REQUEST	м	м	TS 29.228	
		Reason for de-registration	REGISTRATION-TERMINATION-REQUEST	м	М	TS 29.228	
		Routing Information	REGISTRATION-TERMINATION-REQUEST PUSH-PROFILE-REQUEST	м	М		
		Number Authentication Items	MULTIMEDIA-AUTH-REQUEST	м	м	TS 29.228	

3GPP TS 32.423 version 16.4.0 Release 16

		Authentication Data	MULTIMEDIA-AUTH-REQUEST	М	М	TS 29.228
		Authentication Scheme	MULTIMEDIA-AUTH-REQUEST	М	М	TS 29.228
		Registration result	SERVER-ASSIGNMENT-ANSWER	М	М	TS 29.228
		Result	USER-AUTHORIZATION-ANSWER REGISTRATION-TERMINATION-ANSWER LOCATION INFO ANSWER PUSH-PROFILE-ANSWER MULTIMEDIA-AUTH-ANSWER	М	Μ	TS 29.228
		User Identity	USER-DATA-REQUEST PROFILE-UPDATE-REQUEST SUBSCRIBE-NOTIFICATIONS-REQUEST PUSH-NOTIFICATION-REQUEST	М	М	TS 29.328
		Requested data	USER-DATA-REQUEST PROFILE-UPDATE-REQUEST SUBSCRIBE-NOTIFICATIONS-REQUEST	М	м	TS 29.328
Sh	Diameter	Application Server Identity	USER-DATA-REQUEST PROFILE-UPDATE-REQUEST SUBSCRIBE-NOTIFICATIONS-REQUEST	М	м	TS 29.328
		Data	PROFILE-UPDATE-REQUEST PUSH-NOTIFICATION-REQUEST	М	м	TS 29.328
		Subscription request type	SUBSCRIBE-NOTIFICATIONS-REQUEST	М	м	TS 29.328
		Result	USER-DATA-ANSWER PROFILE-UPDATE-ANSWER SUBSCRIBE-NOTIFICATIONS-ANSWER PUSH-NOTIFICATION-ANSWER	М	М	TS 29.328
		User Name	NOTIFY REQUEST AUTHENTICATION INFORMATION REQUEST DELETE SUBSCRIBER DATA REQUEST INSERT SUBSCRIBER DATA REQUEST PURGE UE REQUEST CANCEL LOCATION REQUEST UPDATE LOCATION REQUEST	М	M	TS 29.272
	-	Terminal Infomration	NOTIFY REQUEST UPDATE LOCATION REQUEST	М	М	TS 29.272
S6a	Diameter	Result	NOTIFY ANSWER AUTHENTICATION INFORMATION ANSWER DELETE SUBSCRIBER DATA ANSWER INSERT SUBSCRIBER DATA ANSWER PURGE UE ANSWER	М	Μ	TS 29.272
		RAT Type	CANCEL LOCATION ANSWER UPDATE LOCATION ANSWER UPDATE LOCATION REQUEST	м	м	TS 29.272

	Visited DI MN Id	AUTHENTICATION INFORMATION REQUEST	М	М	TS 29.272
	Visited PLMN Id	UPDATE LOCATION REQUEST			

4.10 BM-SC Trace Record Content

The following table describes the trace record content for minimum and medium trace depth for BM-SC.

The record content is same for management based activation and for signalling based activation.

For BM-SC, the Minimum level of detail shall be supported.

Interface	Prot.	IE name	Magazza nama(a)	Trace	depth	Natao
name	name		Message name(s)	Min	Med	Notes
		IMSI	MBMS AUTHORIZATION REQUEST (AAR) MBMS AUTHORIZATION RESPONSE (AAA)	м	м	TS 29.061
		RAI	MBMS AUTHORIZATION REQUEST (AAR)	Μ	М	TS 29.061
		Access Point Name	MBMS AUTHORIZATION REQUEST (AAR)	Μ	М	TS 29.061
		MSISDN	MBMS AUTHORIZATION REQUEST (AAR)	Μ	М	TS 29.061
		IMEI(SV)	MBMS AUTHORIZATION REQUEST (AAR)	Μ	М	TS 29.061
		IP Multicast Address	MBMS AUTHORIZATION REQUEST (AAR)	М	М	TS 29.061
		TMGI	MBMS AUTHORIZATION RESPONSE (AAA)	Μ	М	TS 29.061
Gmb	Diameter Gmb	Result-Code	MBMS AUTHORIZATION RESPONSE (AAA) MBMS USER DEACTIVATION RESPONSE (STA) MBMS SESSION START-STOP INDICATION RESPONSE (RAA) MBMS SERVICE TERMINATION ANSWER (ASR)	М	М	TS 29.061
		Experimental-Result	MBMS AUTHORIZATION RESPONSE (AAA) MBMS SESSION START-STOP INDICATION RESPONSE (RAA)	м	м	TS 29.061
	Error-Reporting-Host	MBMS AUTHORIZATION RESPONSE (AAA) MBMS USER DEACTIVATION RESPONSE (STA) MBMS SESSION START-STOP INDICATION RESPONSE (RAA) MBMS SERVICE TERMINATION ANSWER (ASR)	М	М	TS 29.061	

4.11 PGW Trace Record Content

The following table shows the trace record content for PGW.

The trace record is the same for management based activation and for signalling based activation.

PGW shall support at least one of the following trace depth levels – Maximum, Medium or Minimum.

Interface (specific	Format	Lev	el of de	tails	Description
messages)	Format	Min	Med	Max	Description
		Μ	М	0	Message name
		0	0	0	Record extensions
S2a/S2b	Decoded	М	м	х	SGSNID of connected SGSN PGW ID of the traced PGW
		М	м	х	Dedicated IE extracted from S2a/S2b messages between the traced PGW and the SGSN. A subset of IEs as given in the table 4.11.2. is provided.
	Encoded*	Х	Х	М	Raw Messages: S2a/S2b messages between the traced PGW and the SGSN. The encoded content of the message is provided.
		Σ	М	0	Message name
		0	0	0	Record extensions
S5/S8	Decoded	м	м	х	SGW ID of the connected SGW PGW of the traced PGW
		М	М	Х	IE extracted from S5/S8 messages between the traced PGW and SGW. A subset of IEs as given in the table 4.11.2. is provided.
	Encoded*	Х	Х	М	Raw S5/S8 Messages: messages between the traced PGW and SGW. The encoded content of the message is provided
		Μ	М	0	Message name
		0	0	0	Record extensions
S6b	Decoded	Μ	Μ	Х	PGWID of the traced PGW
300		М	м	х	Dedicated IE extracted from S6b messages between the traced PGW and the AAA. A subset of IEs as given in the table 4.11.2.is provided
	Encoded*	Х	Х	М	Raw S6b messages between the traced PGW and the AAA. The encoded content of the message is provided
		М	М	0	Message name
		0	0	0	Record extensions
Gx	Decoded	М	м	х	PCRF ID of the connected PCRF PGW ID of the traced PGW
		М	М	Х	Dedicated IE extracted from Gx messages between the traced PGW and another PCRF. A subset of IEs as given in the table 4.11.2.is provided
	Encoded*	Х	Х	М	Raw Gx messages between the traced PGW and another PCRF. The encoded content of the message is provided

Table 4.11.1 : PGW Trace Record Content

Encoded* - the messages are left encoded in the format it was received.

 Table 4.11.2 : PGW trace record description for minimum and medium trace depth

3GPP TS 32.423 version 16.4.0 Release 16

Interface name	Prot.	IE name	Message name(s)		ace pth	Notes
	name			Min	Med	
S2a/S2b	PMIP					
		IMSI MSISDN Serving Network	Create Session Request Update Bearer Request Create Session Request Modify Bearer Response Create Session Request Modify Bearer Request	M M M	M M M	TS 29.274 TS 29.274 TS 29.274
		Access Point Name (APN)	Create Session Request	м	м	TS 29.274
		PDN Type	Create Session Request	М	м	TS 29.274
S5/S8	GTPv2C	Bearer Contexts	Create Session Request Create Bearer Request Create Bearer Response Delete Bearer Response Modify Bearer Command Modify Bearer Failure Indication Update Bearer Request Update Bearer Response Delete Bearer Command Delete Bearer Failure Indication	м	м	TS 29.274

		Cause	Create Session Response Create Bearer Response Bearer Resource Failure Indication Modify Bearer Response Delete Session Response Delete Bearer Response Modify Bearer Failure Indication Update Bearer Response Delete Bearer Failure Indication	М	М	TS 29.274
		Bearer Contexts created	Create Session Response	м	м	TS 29.274
		Bearer Contexts marked for removal	Create Session Response	М	М	TS 29.274
		APN Restriction	Create Session Response	м	м	TS 29.274
		Linked Bearer Identity (LBI)	Create Bearer Request Bearer Resource Command Delete Bearer Response	М	М	TS 29.274
		Traffic Aggregate Description (TAD)	Bearer Resource Command	м	м	TS 29.274
		Linked EPS Bearer ID	Bearer Resource Failure Indication Delete Session Request Delete Bearer Request	М	М	TS 29.274
		RAT Type	Create Session Request Modify Bearer Request	М	М	TS 29.274
		Bearer Contexts to be modified	Modify Bearer Request	м	М	TS 29.274
		Bearer Contexts to be removed	Modify Bearer Request	М	м	TS 29.274
		Bearer Contexts modified		м	м	TS 29.274
		Bearer Contexts marked for removal		М	М	TS 29.274
		MIP Subscriber Profile	AAR AAA	М	М	TS 29.273
		APN	AAR	М	М	TS 29.273
S6b	Diameter	QoS capabilities	AAR	М	М	TS 29.273
		Result Code	ААА	М	М	TS 29.273
		QoS resources	ААА	М	М	TS 29.273

3GPP TS 32.423 version 16.4.0 Release 16

		3GPP AAA Server Name	AAA	м	М	TS 29.273
S2c	DSMIP					
		Bearer-Identifier	CCR	м	м	TS 29.212
		Bearer-Operation	CCR	м	м	TS 29.212
		IP-CAN-Type	CCR	М	м	TS 29.212
		RAT-Type	CCR	м	м	TS 29.212
		QoS-Information	CCR CCA	м	м	TS 29.212
		QoS-Negotiation	RAR CCR	м	м	TS 29.212
Gx	Diameter	QoS-Upgrade	CCR	м	м	TS 29.212
		Default-EPS-Bearer-QoS	CCR CCA RAR	м	м	TS 29.212
		Supported-Features	CCR CCA RAR RAA	м	м	TS 29.212
		Event-Trigger	CCR CCA RAR	м	м	TS 29.212
		Result Code	RAA	м	м	TS 29.212

	Origin-Realm	CCR CCA RAR RAA	Μ	М	TS 29.212
	Destination-Realm	CCR RAR	М	м	TS 29.212
SGi					

4.12 MME Trace Record Content

The following table shows the trace record content for MME.

The trace record is the same for management based activation and for signalling based activation.

MME shall support at least one of the following trace depth levels – Maximum, Medium or Minimum.

Table 4.12.1 : MME Trace Record Content

Interface (specific	Format	Level of details			Description		
messages)	Format	Min Med Max		Max	Description		
		М	М	0	Message name		
		0	0	0	Record extensions		
S1	Decoded	м	м	х	eNBID of connected eNB		
	Decoded	IVI	IVI	^	MME ID of the traced MME		
31		м	м	Х	Dedicated IE extracted from S1 messages between the traced eNB and the MME. A subset of IEs as given in the		
		IVI	IVI	^	table 4.12.2. is provided.		
	ASN.1	х	х	м	Raw Messages: S1 messages between the traced eNB and the MME. The encoded content of the message is		
	-	^	^	141	provided.		
S1 NAS PDU IE	3GPP TS 24.301, sections	х	х	м	Hexdata dump of the decrypted NAS message formatted according to 3GPP TS 24.301, sections 8 and 9, recorded		
STRACT DO IE	8 and 9				as a separate message entry in the call trace file		
		М	М	0	Message name		
		0	0	0	Record extensions		
	Decoded	м	м	х	SGSN ID of the connected SGSN		
S3	2000000			~	MME ID of the traced MME		
60		м	м	х	IE extracted from S3 messages between the traced MME and SGSN. A subset of IEs as given in the table 4.12.2. is		
				~	provided.		
	Encoded *	х	х	м	Raw S3 Messages: messages between the traced MME and SGSN. The encoded content of the message is		
	Enecada				provided		
	Decoded	М	М	0	Message name		
		0	0	0	Record extensions		
		м	м	х	SGW ID of the connected SGW		
S11	2000404				MME ID of the traced MME		
		м	м	х	Dedicated IE extracted from S11 messages between the traced SGW and the MME. A subset of IEs as given in the		
					table 4.12.2.is provided		
	Encoded *	X	X	M	Raw S11 messages between the traced SGW and the MME. The encoded content of the message is provided		
		M	M	0	Message name		
		0	0	0	Record extensions		
	Decoded	м	м	х	HSS ID of the connected HSS		
S6a					MME ID of the traced MME		
		м	м	х	Dedicated IE extracted from S6a messages between the traced HSS and the MME. A subset of IEs as given in the		
					table 4.12.2.is provided		
	Encoded *	X	X	M	Raw S6a messages between the traced HSS and the MME. The encoded content of the message is provided		
		M	Μ	0	Message name		
		0	0	0	Record extensions		
0.4.0	Decoded	м	м	х	MME ID of the connected MME		
S10					MME ID of the traced MME		
		м	м	х	Dedicated IE extracted from S10 messages between the traced MME and another MME. A subset of IEs as given in		
		v	v		the table 4.12.2.is provided		
	Encoded *	X	X	M	Raw S10 messages between the traced MME and another MME. The encoded content of the message is provided		
N26		M	M	0	Message name		
		0	0	0	Record extensions		
	Decoded	м	м	х	AMF ID of the connected AMF		
					MME ID of the traced MME		
		м	м	х	Dedicated IE extracted from N26 messages between the traced MME and AMF. A subset of IEs as given in the table		
	Freeded *	v v	v		4.12.2.is provided Raw N26 messages between the traced MME and another MME. The encoded content of the message is provided		
	Encoded *	Х	Х	м	I Kaw NZb messages between the traced MME and another MME. The encoded content of the message is provided		

 Table 4.12.2 : MME
 trace record description for minimum and medium trace depth

Interface name	Prot.	IE name	Message name(s)	Trace	depth	Notes
Interface name	name		wessage name(s)	Min	Med	
		EPS attach type	ATTACH REQUEST	М	M	TS 24.301
		GUTI	ATTACH REQUEST ATTACH ACCEPT TRACKING AREA UPDATE REQUEST TRACKING AREA UPDATE ACCEPT DETACH REQUEST	м	М	TS 24.301
		IMSI	GUTI REALLOCATION COMMAND ATTACH REQUEST DETACH REQUEST	М	М	TS 24.301
		Old P-TMSI	ATTACH REQUEST TRACKING AREA UPDATE REQUEST	М	М	TS 24.301
		M-TMSI		М	M	TS 24.301
		Last visisted registered TAI	ATTACH REQUEST TRACKING AREA UPDATE REQUEST	М	М	TS 24.301
		UE network capability	ATTACH REQUEST TRACKING AREA UPDATE REQUEST	М	М	TS 24.301
		MS network capability	ATTACH REQUEST	М	M	TS 24.301
		LAI	ATTACH REQUEST ATTACH ACCEPT TRACKING AREA UPDATE REQUEST TRACKING AREA UPDATE ACCEPT	М	М	TS 24.301
		EPS attach result	ATTACH ACCEPT	М	М	TS 24.301
S1	ММ	EMM cause	ATTACH ACCEPT ATTACH REJECT TRACKING AREA UPDATE ACCEPT TRACKING AREA UPDATE REJECT DETACH REQUEST AUTHENTICATION FAILURE SERVICE REJECT SECURITY MODE REJECT EMM STATUS	М	М	TS 24.301
		EPS bearer context status	TRACKING AREA UPDATE REQUEST TRACKING AREA UPDATE ACCEPT	М	М	TS 24.301
		Detach type	DETACH REQUEST		M M T M M T <t< td=""><td>TS 24.301</td></t<>	TS 24.301
		EPS update type	TRACKING AREA UPDATE REQUEST			TS 24.301
		EPS update result	TRACKING AREA UPDATE ACCEPT			TS 24.301
		Identity type	IDENTITY REQUEST			TS 24.301
		Mobile identity				TS 24.301
		IMEISV request IMEISV	SECURITY MODE COMMAND			TS 24.301
						TS 24.301
		Selected NAS security algorithms UE security capability	SECURITY MODE COMMAND SECURITY MODE COMMAND			TS 24.301 TS 24.301
		Equivalent PLMNs list	ATTACH ACCEPT TRACKING AREA UPDATE ACCEPT			TS 24.301 TS 24.301
		TAI list	ATTACH ACCEPT TRACKING AREA UPDATE ACCEPT GUTI REALLOCATION COMMAND	М	М	TS 24.301

			PDN CONNECTIVITY REQUEST			
		EPS bearer identity	PDN CONNECTIVITY REJECT PDN DISCONNECT REQUEST PDN DISCONNECT REJECT ACTIVATE DEFAULT EPS BEARER CONTEXT REQUEST ACTIVATE DEFAULT EPS BEARER CONTEXT REJECT ACTIVATE DEFAULT EPS BEARER CONTEXT REJECT ACTIVATE DEDICATED EPS BEARER CONTEXT REQUEST ACTIVATE DEDICATED EPS BEARER CONTEXT REJECT ESM STATUS DEACTIVATE EPS BEARER CONTEXT REQUEST DEACTIVATE EPS BEARER CONTEXT REQUEST DEACTIVATE EPS BEARER CONTEXT REQUEST DEACTIVATE EPS BEARER CONTEXT REQUEST DEACTIVATE EPS BEARER CONTEXT ACCEPT MODIFY EPS BEARER CONTEXT ACCEPT MODIFY EPS BEARER CONTEXT REQUEST BEARER RESOURCE ALLOCATION REQUEST BEARER RESOURCE MODIFICATION REACCENTER BEARER RESOURCE MODIFICATION REACCENTER BEARER RESOURCE MODIFICATION REACCENTER BEARER RESOURCE MODIFICATION REACCENTER BEARER RESOURCE MOD	М	Μ	TS 24.301
		Linked EPS bearer identity	PDN DISCONNECT REQUEST ACTIVATE DEDICATED EPS BEARER CONTEXT REQUEST BEARER RESOURCE ALLOCATION REQUEST BEARER RESOURCE MODIFICATION REQUEST	М	м	TS 24.301
S1	SM	Procedure Transaction Identity	PDN CONNECTIVITY REQUEST PDN CONNECTIVITY REJECT PDN DISCONNECT REJECT ACTIVATE DEFAULT EPS BEARER CONTEXT REQUEST ACTIVATE DEFAULT EPS BEARER CONTEXT REQUEST ACTIVATE DEFAULT EPS BEARER CONTEXT REJECT ACTIVATE DEDICATED EPS BEARER CONTEXT REQUEST ACTIVATE DEDICATED EPS BEARER CONTEXT REQUEST ACTIVATE DEDICATED EPS BEARER CONTEXT REJECT ESM STATUS DEACTIVATE EPS BEARER CONTEXT REQUEST DEACTIVATE EPS BEARER CONTEXT REQUEST DEACTIVATE EPS BEARER CONTEXT REQUEST DEACTIVATE EPS BEARER CONTEXT ACCEPT MODIFY EPS BEARER CONTEXT REQUEST DEACTIVATE EPS BEARER CONTEXT REQUEST MODIFY EPS BEARER CONTEXT REJECT BEARER RESOURCE ALLOCATION REQUEST BEARER RESOURCE MODIFICATION REQUEST BEARER RESOURCE MOD	м	М	TS 24.301
		Request type	PDN CONNECTIVITY REQUEST	М	М	TS 24.301
		APN	PDN CONNECTIVITY REQUEST ACTIVATE DEFAULT EPS BEARER CONTEXT REQUEST	М	М	TS 24.301
		EPS QoS	ACTIVATE DEFAULT EPS BEARER CONTEXT REQUEST ACTIVATE DEDICATED EPS BEARER CONTEXT REQUEST MODIFY EPS BEARER CONTEXT REQUEST	М	М	TS 24.301
		Negotiated QoS/New QoS	ACTIVATE DEFAULT EPS BEARER CONTEXT REQUEST ACTIVATE DEDICATED EPS BEARER CONTEXT REQUEST MODIFY EPS BEARER CONTEXT REQUEST	М	М	TS 24.301

		PDN address	ACTIVATE DEFAULT EPS BEARER CONTEXT REQUEST	М	М	TS 24.301
		APN-AMBR	ACTIVATE DEFAULT EPS BEARER CONTEXT REQUEST MODIFY EPS BEARER CONTEXT REQUEST	М	М	TS 24.301
		ESM cause	PDN CONNECTIVITY REJECT PDN DISCONNECT REJECT ACTIVATE DEFAULT EPS BEARER CONTEXT REQUEST ACTIVATE DEFAULT EPS BEARER CONTEXT REJECT ACTIVATE DEDICATED EPS BEARER CONTEXT REJECT ESM STATUS DEACTIVATE EPS BEARER CONTEXT REQUEST MODIFY EPS BEARER CONTEXT REJECT BEARER RESOURCE ALLOCATION REJECT BEARER RESOURCE MODIFICATION REQUEST BEARER RESOURCE MODIFICATION REJECT	М	М	TS 24.301
		Traffic flow template	ACTIVATE DEDICATED EPS BEARER CONTEXT REQUEST MODIFY EPS BEARER CONTEXT REQUEST	М	М	TS 24.301
		Traffic flow aggregate	BEARER RESOURCE ALLOCATION REQUEST BEARER RESOURCE MODIFICATION REQUEST	М	М	TS 24.301
		Required traffic flow QoS	BEARER RESOURCE ALLOCATION REQUEST BEARER RESOURCE MODIFICATION REQUEST	М	М	TS 24.301
		PDN type	PDN CONNECTIVITY REQUEST	М	М	TS 24.301
		IMSI	DETACH NOTIFICATION CS PAGING INDICATON	м	м	TS 29.274
S3	GTPv2-C	TMSI	CS PAGING INDICATON	М	М	TS 29.274
		Cause	DETACH NOTIFICATION DETACH ACKNOWLEDGE	м	м	TS 29.274
		IMSI	RELOCATION CANCEL REQUEST IDENTIFICATION RESPONSE CONTEXT RESPONSE CONTEXT REQUEST FORWARD RELOCATION REQUEST	м	м	TS 29.274
		GUTI	CONTEXT REQUEST IDENTIFICATION REQUEST	м	м	TS 29.274
		RAI	IDENTIFICATION REQUEST CONTEXT REQUEST	м	М	TS 29.274
S3/S10	GTPv2-C	P-TMSI	IDENTIFICATION REQUEST CONTEXT REQUEST	м	м	TS 29.274
		Indication	FORWARD RELOCATION COMPLETE NOTIFICATION FORWARD RELOCATION REQUEST	м	м	TS 29.274
		BSSGP Cause	FORWARD RELOCATION RESPONSE FORWARD RELOCATION REQUEST	м	м	TS 29.274
		RANAP Cause	FORWARD RELOCATION RESPONSE FORWARD RELOCATION REQUEST	м	м	TS 29.274
		eNodeB Cause	FORWARD RELOCATION RESPONSE	М	М	TS 29.274
		RAT Type	CONTEXT REQUEST	М	М	TS 29.274
		Target Identification	FORWARD RELOCATION REQUEST	Μ	M	TS 29.274

		Cause RAN Cause	RELOCATION CANCEL RESPONSE FORWARD SRNS CONTEXT ACKNOWLEDGE IDENTIFICATION RESPONSE CONTEXT ACKNOWLEDGE CONTEXT RESPONSE FORWARD RELOCATION COMPLETE ACKNOWLEDGE FORWARD RELOCATION RESPONSE FORWARD RELOCATION REQUEST	M	м	TS 29.274
		Selected PLMN ID	FORWARD RELOCATION REQUEST	M	M	TS 29.274
		User Name	NOTIFY REQUEST AUTHENTICATION INFORMATION REQUEST DELETE SUBSCRIBER DATA REQUEST INSERT SUBSCRIBER DATA REQUEST PURGE UE REQUEST CANCEL LOCATION REQUEST UPDATE LOCATION REQUEST	M	м	TS 29.272
		Terminal Infomration	NOTIFY REQUEST	м	м	TS 29.272
S6a Diamete	Diameter	Result	UPDATE LOCATION REQUEST NOTIFY ANSWER AUTHENTICATION INFORMATION ANSWER DELETE SUBSCRIBER DATA ANSWER INSERT SUBSCRIBER DATA ANSWER PURGE UE ANSWER CANCEL LOCATION ANSWER UPDATE LOCATION ANSWER	М	М	TS 29.272
		RAT Type	UPDATE LOCATION REQUEST	М	М	TS 29.272
		APN	NOTIFY REQUEST			
		Visited PLMN Id	AUTHENTICATION INFORMATION REQUEST UPDATE LOCATION REQUEST	м	м	TS 29.272
		IMSI	CREATE SESSION REQUEST CHANGE NOTIFICATION REQUEST CHANGE NOTIFICATION RESPONSE SUSPEND NOTIFICATION SUSPEND ACKNOWLEDGE RESUME NOTIFICATION RESUME ACKNOWLEDGE	М	М	TS 29.274
		APN	CREATE SESSION REQUEST	М	м	TS 29.274
		Indication Flags	MODIFY BEARER REQUEST DELETE SESSION REQUEST	М	М	TS 29.274
S11	S11 GTPv2-C	EPS Bearer ID	CREATE SESSION RESPONSE CREATE BEARER RESPONSE MODIFY BEARER REQUEST MODIFY BEARER RESPONSE DELETE BEARER RESPONSE UPDATE USER PLANE RESPONSE MODIFY BEARER COMMAND MODIFY BEARER FAILURE INDICATION UPDATE BEARER RESPONSE DELETE BEARER RESPONSE DELETE BEARER FAILURE INDICATION CREATE INDIRECT DATA FOPRWARDING TUNNEL RESPONSE UPDATE BEARER COMPLETE	М	М	TS 29.274

3GPP TS 32.423 version 16.4.0 Release 16

		MME-CSID	CREATE SESSION REQUEST CREATE BEARER RESPONSE	М	м	TS 29.274
		SGW-CSID	DELETE BEARER RESPONSE CREATE SESSION REQUEST CREATE SESSION RESPONSE CREATE BEARER REQUEST CREATE BEARER RESPONSE DELETE BEARER REQUEST DELETE BEARER RESPONSE	М	м	TS 29.274
		MSISDN	CREATE SESSION REQUEST MODIFY BEARER RESPONSE	М	м	TS 29.274
		Bearer Level QoS	CREATE SESSION REQUEST CREATE BEARER REQUEST MODIFY BEARER REQUEST MODIFY BEARER RESPONSE MODIFY BEARER COMMAND UPDATE BEARER REQUEST	М	м	TS 29.274
	RAT Туре	CREATE SESSION REQUEST MODIFY BEARER REQUEST CHANGE NOTIFICATION REQUEST	М	М	TS 29.274	
		MEI	CREATE SESSION REQUEST MODIFY BEARER REQUEST	М	м	TS 29.274
		Cause	CREATE SESSION RESPONSE CREATE BEARER RESPONSE BEARER RESOURCE FAILURE INDICATION MODIFY BEARER RESPONSE DELETE SESSION RESPONSE DOWNLINK DATA NOTIFICATION ACKNOWLEDGEMENT DOWNLINK DATA NOTIFICATION ACKNOWLEDGEMENT DOWNLINK DATA NOTIFICATION INDICATION UPDATE USER PLANE RESPONSE MODIFY BEARER FAILURE INDICATION UPDATE BEARER RESPONSE DELETE BEARER FAILURE INDICATION UPDATE BEARER FAILURE INDICATION CREATE INDIRECT DATA FOPRWARDING TUNNEL RESPONSE UPDATE BEARER COMPLETE CHANGE NOTIFICATION RESPONSE CREATE FORWARDING TUNNEL RESPONSE	М	М	TS 29.274
		PGW-CSID	CREATE BEARER REQUEST DELETE BEARER REQUEST	М	м	TS 29.274
		E-RAB ID	All messages where it is present	М	М	TS 36.413
S1	S1AP	E-RAB Level QoS Parameters	E-RAB SETUP REQUEST E-RAB MODIFY REQUEST INITIAL CONTEXT SETUP REQUEST	М	М	TS 36.413

		Cause	INITIAL CONTEXT SETUP FAILURE UE CONTEXT RELEASE REQUEST UE CONTEXT RELEASE COMMAND UE CONTEXT MODIFICATION FAILURE HANDOVER REQUIRED HANDOVER PREPARATION FAILURE HANDOVER REQUEST HANDOVER FAILURE HANDOVER CANCEL PATH SWITCH REQUEST FAILURE NAS NON DELIVERY INDICATION	м	М	TS 36.413
		Handover Type	HANDOVER REQUIRED HANDOVER COMMAND HANDOVER REQUEST	М	М	TS 36.413
		E-UTRAN CGI	HANDOVER NOTIFY PATH SWITCH REQUEST INITIAL UE MESSAGE UPLINK NAS TRANSPORT	м	М	TS 36.413
		ТАІ	HANDOVER NOTIFY PATH SWITCH REQUEST UPLINK NAS TRANSPORT PAGING	М	М	TS 36.413
		Target ID	HANDOVER REQUIRED	М	М	TS 36.413
		CDMA2000 HO Status	DOWNLINK S1 CDMA2000 TUNNELING	М	М	TS 36.413
		CDMA2000 RAT Type	DOWNLINK S1 CDMA2000 TUNNELING UPLINK S1 CDMA2000 TUNNELING	м	М	TS 36.413
		CDMA2000 Sector ID	UPLINK S1 CDMA2000 TUNNELING	М	М	TS 36.413
		CDMA2000 HO Required Indication	UPLINK S1 CDMA2000 TUNNELING	М	М	TS 36.413
S13	Diameter	Terminal Information	ME Identity Check Request	М	М	TS 29.272
010	Blameter	Result	ME Identity Check Answer	М	М	TS 29.272

4.13 E-UTRAN Trace Record Content

For eNB, the Maximum level of detail shall be supported. The trace record is the same for management based activation and for signalling based activation.

	E a mar at	Leve	el of de	tails	Description
Interface (specific messages)	Format	Min	Med	Max	Description
		М	М	0	Message name
		0	0	0	Record extensions
RRC (without rrc dedicated	Decoded	М	М	Х	Global eNBID of traced eNB
measurements)		м	М	Х	Dedicated IE extracted from RRC messages between the traced eNB and the UE. A subset of IEs as given in the table 4.13.2. is provided.
	ASN.1	Х	Х	М	Raw Uu Messages: RRC messages between the traced eNB and the UE. The encoded content of the message is provided
		М	М	0	Message name
		0	0	0	Record extensions
S1	Decoded	М	М	Х	Global eNBID of traced eNB MME ID of the connected MME
51		м	М	Х	E-RabId + Dedicated IE extracted from S1AP messages between the traced eNB and Core Network. A subset of IEs as given in the table 4.13.2. is provided.
	ASN.1	х	Х	М	Raw S1 Messages S1AP: messages between the traced eNB and Core Network The encoded content of the message is provided
		М	М	0	Message name
		0	0	0	Record extensions
X2	Decoded	М	М	x	Global eNBID of traced eNB Global eNBID of neighbouring eNB Global gNBID of connected gNB-CU-CP node over X2 (for NSA)
		м	М	Х	Dedicated IE extracted from X2AP messages between the traced eNB and the neighbouring eNB/connected gNB-CU-CP. A subset of IEs as given in the table 4.13.2 is provided
	ASN.1	х	Х	М	Raw X2 Messages:X2AP messages between the traced eNB and the neighbouring eNB/connected gNB-CU-CP. The encoded content of the message is provided
RRC (only dedicated	Decoded	Х	М	Х	Uu IEs from RRC measurement reports messages
measurements)	ASN.1	Х	Х	Μ	RRC measurement reports messages

Table 4.13.1 : E-UTRAN Trace Record Content

NOTE: For the security keys in IEs or part of IEs that are containing security keys used by the eNB (e.g. KeNB), the value 0 shall be written in the trace file.

Definitions:

- Global eNBID of traced eNB: The id of the eNB traced, e.g. the eNB which handles the connection of the traced MS, during the Trace Recording Session. The id corresponds to the "Global eNB ID", as defined in [16] and [17].
- Global eNBID of neighbouring eNB: The ids of all Neighbouring eNB involved in the X2 procedures during the Trace Recording Session. The id corresponds to the "Global eNB ID", as defined in [16] and [17].
- Global gNBID of connected gNB-CU-CP node over X2 (for NSA): The ids of all connected NSA nodes involved during the Trace Recording Session. The id corresponds to the "Global gNB ID", as defined in [16] and [17].

3GPP TS 32.423 version 16.4.0 Release 16

- cell Id: The cell Ids of the cells involved in the X2 procedures during the Trace Recording Session. The cell Ids is provided with each X2AP messages for which the cId is relevant.
- E-RABId: Specific recorded IE that contains the E-RAB identifier.

Message name: Name of the protocol message

- Record extensions: A set of manufacturer specific extensions to the record
- Decoded: Some IEs shall be decoded (cf. detailed list in table 4.6.2. depending on trace depth)
- ASN.1: Messages in encoded format

1	Prot.		Manager (a)		depth	Netes
Interface name	name	IE name	Message name(s)	Min	Med	Notes
		Cs fallback indicator	MOBILITY FROM EUTRA COMMAND	м	м	TS 36.331
		CN domain	PAGING	0	0	TS 36.331
		S-TMSI	PAGING	0	0	TS 36.331
		ReestablishmentCause	RRC CONNECTION REESTABLISHMENT REQUEST	м	м	TS 36.331
		Wait time	RRC CONNECTION REJECT	СМ	м	TS 36.331
		Release Cause	RRC CONNECTION RELEASE	м	м	TS 36.331
		Redirection Information	RRC CONNECTION RELEASE	м	м	TS 36.331
		Establishment Cause	RRC CONNECTION REQUEST	СМ	СМ	TS 36.331
Uu	RRC	Selected PLMN-Identity	RRC CONNECTION SETUP COMPLETE	СМ	СМ	TS 36.331
	_	RegisteredMME	RRC CONNECTION SETUP COMPLETE	СМ	СМ	TS 36.331
		Rat-Type	UE CAPABILITY INFORMATION	м	м	TS 36.331
		Measured Results	MEASUREMENT REPORT	х	м	TS 36.331
		CDMA2000-Type	HANDOVER FROM EUTRA PREPARATION REQUEST UL HANDOVER PREPARATION TRANSFER UL INFORMATION TRANSFER	м	М	TS 36.331
		Target RAT Type	MOBILITY FROM EUTRA COMMAND	м	м	TS 36.331
		ConnEstFailReport-r11	UE INFORMATION RESPONSE	Х	М	TS 36.331
		RLF-Report-r9	UE INFORMATION RESPONSE	х	м	TS 36.331
		E-RAB ID	All messages where it is present	м	м	TS 36.413
		E-RAB Level QoS Parameters	E-RAB SETUP REQUEST E-RAB MODIFY REQUEST INITIAL CONTEXT SETUP REQUEST	м	М	TS 36.413
S1	S1AP	Cause	INITIAL CONTEXT SETUP FAILURE UE CONTEXT RELEASE REQUEST UE CONTEXT RELEASE COMMAND UE CONTEXT MODIFICATION FAILURE HANDOVER REQUIRED HANDOVER PREPARATION FAILURE HANDOVER REQUEST HANDOVER FAILURE HANDOVER CANCEL PATH SWITCH REQUEST FAILURE NAS NON DELIVERY INDICATION	М	м	TS 36.413
		Handover Type	HANDOVER REQUIRED HANDOVER COMMAND HANDOVER REQUEST	м	М	TS 36.413

		E-UTRAN CGI	HANDOVER NOTIFY PATH SWITCH REQUEST INITIAL UE MESSAGE UPLINK NAS TRANSPORT	СМ	СМ	TS 36.413
		TAI	HANDOVER NOTIFY PATH SWITCH REQUEST UPLINK NAS TRANSPORT	М	М	TS 36.413
		Target ID	HANDOVER REQUIRED	М	М	TS 36.413
		CDMA2000 HO Status	DOWNLINK S1 CDMA2000 TUNNELING	м	м	TS 36.413
		CDMA2000 RAT Type	DOWNLINK S1 CDMA2000 TUNNELING UPLINK S1 CDMA2000 TUNNELING	м	м	TS 36.413
		CDMA2000 Sector ID	UPLINK S1 CDMA2000 TUNNELING	М	м	TS 36.413
		CDMA2000 HO Required Indication	UPLINK S1 CDMA2000 TUNNELING	м	м	TS 36.413
		E-RAB id	All messages where it is present	м	м	TS 36.423
		E-RAB Level QoS	HANDOVER REQUEST SGNB ADDITION REQUEST SGNB ADDITION REQUEST ACKNOWLEDGE SGNB MODIFICATION REQUEST SGNB MODIFICATION REQUEST ACKNOWLEDGE SGNB MODIFICATION REQUIRED	М	М	TS 36.423
X2	X2AP	Cause	HANDOVER REQUEST HANDOVER PREPARATION FAILURE HANDOVER CANCEL SGNB ADDITION REQUEST REJECT SGNB RECONFIGURATION COMPLETE SGNB MODIFICATION REQUEST SGNB MODIFICATION REQUEST REJECT SGNB MODIFICATION REQUIRED SGNB MODIFICATION REFUSE SGNB RELEASE REQUEST SGNB RELEASE REQUEST SGNB RELEASE REQUIRED SGNB CHANGE REQUIRED SGNB CHANGE REFUSE	М	М	TS 36.423
		Target Cell ID	HANDOVER REQUEST	м	М	TS 36.423
		GUMMEI	HANDOVER REQUEST	м	М	TS 36.423
		UE History Information	HANDOVER REQUEST	м	М	TS 36.423
		UE RLF Report Container	RLF INDICATION	Х	М	TS 36.423

Constraints:

The condition for capturing the following Information Element is that Cell Traffic Trace is used:

- Wait time from RRC protocol.
- Establishment Cause from RRC protocol.
- Selected PLMN-Identity from RRC protocol.
- RegisteredMME from RRC protocol.
- E-UTRAN CGI from S1 interface from the following messages: Initial UE message, Handover Notify.

4.14 SGW Trace Record Content

The following table shows the trace record content for SGW.

The trace record is the same for management based activation and for signalling based activation.

SGW shall support at least one of the following trace depth levels - Maximum, Medium or Minimum.

Interface (specific	Format	Lev	evel of details		Description		
messages)	Tornat	Min	Med	Max	Description		
		М	Μ	0	Message name		
		0	0	0	Record extensions		
	Decoded	м	м	х	MME ID of the connected MME		
S11	Decoueu	IVI	IVI	^	SGW ID of the traced SGW		
311		м	м	х	Dedicated IE extracted from S11 messages between the traced MME and		
		IVI	IVI	^	the SGW. A subset of IEs as given in the table 4.14.2.is provided		
	Encoded*	х	х	м	Raw S11 messages between the traced MME and the SGW. The		
	LIICOUEU	^	^	IVI	encoded content of the message is provided		
		Μ	Μ	0	Message name		
		0	0	0	Record extensions		
	Decoded	м	м	х	PGW ID of the connected PGW		
S5/S8	Decoueu	IVI	IVI	^	SGW of the traced SGW		
55/50		м	м	х	IE extracted from S5/S8 messages between the traced SGW and PGW. A		
		IVI	IVI	^	subset of IEs as given in the table 4.14.2. is provided.		
	Encoded*	х	х	м	Raw S5/S8 Messages: messages between the traced SGW and PGW.		
	Encoded	^			The encoded content of the message is provided		
		М	М	0	Message name		
		0	0	0	Record extensions		
	Decoded	м	м	х	SGSNID of the connected SGSN		
S4	Decoucu			^	SGWID of the traced SGW		
04		м	м	х	Dedicated IE extracted from S4 messages between the traced SGW and		
				~	the SGSN. A subset of IEs as given in the table 4.14.2.is provided		
	Encoded*	х	х	м	Raw S4 messages between the traced PGW and the AAA. The encoded		
	Encoded				content of the message is provided		
		Μ	М	0	Message name		
		0	0	0	Record extensions		
	Decoded	м	м	х	PCRF ID of the connected PCRF		
Gxc	Decouca		141	~	SGW ID of the traced SGW		
		м	м	х	Dedicated IE extracted from Gx messages between the traced SGW and		
				~	another PCRF. A subset of IEs as given in the table 4.14.2.is provided		
	Encoded*	х	х	м	Raw Gx messages between the traced SGW and another PCRF. The		
	LICOUCU	^	~	141	encoded content of the message is provided		

Table 4.14.1 : SGW Trace Record Content

Encoded* - the messages are left encoded in the format it was received.

Table 4.14.2 : SGW trace record description for minimum and medium trace depth

Interface name	Prot. name	IE name	Message name(s)		ace pth Med	Notes
		IMSI	Create Session Request Suspend Notification Suspend Acknowledge Resume Notification Resume Acknowledge	м	M	TS 29.274
		MSISDN	Create Session Request Modify Bearer Response	м	м	TS 29.274
		RAT type	Create Session Request Modify Bearer Request	м	м	TS 29.274
		Serving Network	Create Session Request Modify Bearer Request	м	м	TS 29.274
		Access Point Name (APN)	Create Session Request	м	М	TS 29.274
		PDN Type	Create Session Request	М	М	TS 29.274
S11 GTPv2C		Bearer Contexts	Create Session Request Create Bearer Request Create Bearer Response Delete Bearer Response Modify Bearer Command Modify Bearer Failure Indication Update Bearer Request Update Bearer Request Update Bearer Response Delete Bearer Command Delete Bearer Failure Indication Create Indirect Data Forwarding Tunnel Request Create Indirect Data Forwarding Tunnel Response Update Bearer Complete	м	м	TS 29.274
	GTPv2C	Cause	Create Session Response Create Bearer Response Bearer Resource Failure Indication Modify Bearer Response Delete Session Response Downlink Data Notification Acknowledgement Downlink Data Notification Failure Indication Modify Bearer Failure Indication Update Bearer Response Delete Bearer Failure Indication Create Indirect Data Forwarding Tunnel Response Update Bearer Complete	м	м	TS 29.274
		Bearer Contexts created	Create Session Response	м	м	TS 29.274
		APN Restriction	Create Session Response	м	М	TS 29.274
		Linked Bearer Identity (LBI)	Create Bearer Request Bearer Resource Command Delete Session Request Delete Bearer Request Delete Bearer Response	м	М	TS 29.274
		Traffic Aggregate Description (TAD)	Bearer Resource Command	м	М	TS 29.274
		Linked EPS Bearer ID	Bearer Resource Command	м	М	TS 29.274
		Bearer Contexts to be removed	Modify Bearer Request	м	м	TS 29.274
		Bearer Contexts modified	Modify Bearer Response	м	м	TS 29.274
		Bearer Contexts marked for removal	Modify Bearer Response Update User Plane Response	м	м	TS 29.274

		Bearer Contexts to be	Update User Plane Request	м	м	TS
		updated Bearer Contexts to be	Update User Plane Request	м	м	29.274 TS
		removed				29.274 TS
		Bearer Contexts updated Bearer Contexts to be	Update User Plane Response	М	М	29.274 TS
		modified	Modify Bearer Request	М	м	29.274
		Traffic Aggregate Description (TAD)	Bearer Resource Command	М	м	TS 29.274
		Linked Bearer Identity (LBI)	Bearer Resource Command Create Bearer Request Delete Bearer Response	м	м	TS 29.274
		Linked EPS Bearer ID	Bearer Resource Failure Indication Delete Session Request Delete Bearer Request	М	м	TS 29.274
		Cause	Bearer Resource Failure Indication Create Session Response Create Bearer Response Modify Bearer Response Delete Session Response Delete Bearer Response Downlink Data Notification Acknowledgement Downlink Data Notification Failure Indication Update Bearer Response Create Indirect Data Forwarding Tunnel Response Update Bearer Complete	М	М	TS 29.274
		Bearer Contexts to be modified	Modify Bearer Request	м	м	TS 29.274
		Bearer Contexts to be removed	Modify Bearer Request	м	м	TS 29.274
		IMSI	Create Session Request Update Bearer Request	м	м	TS 29.274
S4	GTPv2C	MSISDN	Create Session Request Modify Bearer Response	м	м	TS 29.274
		Serving Network	Create Session Request	м	м	TS 29.274
		Access Point Name (APN)	Create Session Request	М	м	TS 29.274
		PDN Type	Create Session Request	М	м	TS 29.274
		Bearer Contexts	Create Session Request Create Bearer Request Create Bearer Response Delete Bearer Response Update Bearer Response Update Bearer Response Create Indirect Data Forwarding Tunnel Request Create Indirect Data Forwarding Tunnel Response Update Bearer Complete	Μ	М	TS 29.274
		RAT Туре	Create Session Request Modify Bearer Request	м	м	TS 29.274
		Bearer Contexts created	Create Session Response	М	М	TS 29.274
		Bearer Contexts marked for removal	Create Session Response	М	м	TS 29.274
		Bearer Contexts modified	Modify Bearer Response	м	м	TS 29.274
		Bearer Contexts marked for removal	Modify Bearer Response	м	м	TS 29.274
S5/S8	GTPv2C	IMSI	Create Session Request Update Bearer Request	м	м	TS 29.274
			· · · · · · · · · · · · · · · · · · ·	ι		۱

		MSISDN	Create Session Request Modify Bearer Response	м	м	TS 29.274
		Serving Network	Create Session Request Modify Bearer Request	м	м	TS 29.274
		Access Point Name (APN)	Create Session Request	м	м	TS 29.274
		PDN Type	Create Session Request	м	М	TS 29.274
		Bearer Contexts	Create Session Request Create Bearer Request Create Bearer Response Delete Bearer Response Modify Bearer Response Modify Bearer Failure Indication Update Bearer Request Update Bearer Response Delete Bearer Command Delete Bearer Failure Indication	М	М	TS 29.274
		Cause	Create Session Response Create Bearer Response Bearer Resource Failure Indication Modify Bearer Response Delete Session Response Delete Bearer Response Modify Bearer Failure Indication Update Bearer Response Delete Bearer Failure Indication	м	М	TS 29.274
		Bearer Contexts created	Create Session Response	м	м	TS 29.274
		Bearer Contexts marked for removal	Create Session Response	м	м	TS 29.274
		APN Restriction	Create Session Response	М	М	TS 29.274
		Linked Bearer Identity (LBI)	Create Bearer Request Bearer Resource Command Delete Bearer Response	м	м	TS 29.274
		Traffic Aggregate Description (TAD)	Bearer Resource Command	м	м	TS 29.274
		Linked EPS Bearer ID	Bearer Resource Failure Indication Delete Session Request Delete Bearer Request	м	м	TS 29.274
		RAT Туре	Create Session Request Modify Bearer Request	м	м	TS 29.274
		Bearer Contexts to be modified	Modify Bearer Request	м	м	TS 29.274
		Bearer Contexts to be removed	Modify Bearer Request	м	м	TS 29.274
		Bearer Contexts modified		м	м	TS 29.274
		Bearer Contexts marked for removal		м	м	TS 29.274
		IP-CAN-Type	CCR	м	м	TS 29.212
		RAT-Type	CCR	м	м	TS 29.212
	Diometer	QoS-Information	CCR CCA RAR	м	м	TS 29.212
Gxc	Diameter	QoS-Negotiation	CCR	м	м	TS 29.212
		QoS-Rule-Report	CCR RAA	м	м	TS 29.212
		Default-EPS-Bearer- QoS	CCR CCA RAR	м	м	TS 29.212

Supported-Features	CCR CCA RAR RAA	М	м	TS 29.212
Event-Trigger	CCR CCA RAR	Μ	м	TS 29.212
Result Code	RAA	М	м	TS 29.212
Origin-Realm	CCR CCA RAR RAA	М	м	TS 29.212
QoS-Rule-Remove	RAR CAA	М	м	TS 29.212
QoS-Rule-Install	RAR CAA	М	м	TS 29.212
Destination-Realm	CCR RAR	м	м	TS 29.212

4.15 EIR Trace Record Content

The following table contains the Trace record description for the minimum and medium trace depth for MAP(F), S13, S13', MAP(Gf) interfaces in the EIR.

The trace record is the same for management based activation and for signalling based activation.

Interface name	Prot. name	IE name Message name(s)		Trace depth		Notes
			Min	Med	Notes	
F	MAP	IMEI(SV)	MAP_CHECK_IMEI	М	М	TS 29.002 TS 23.018
		Equipment status	MAP_CHECK_IMEI	М	М	TS 29.002 TS 23.018
		User error	Every message where it appears	Μ	Μ	TS 29.002
		Provider error	Every message where it appears	Μ	М	TS 29.002
S13/S13'	Diameter	Terminal Information	ME Identity Check Request	М	Μ	TS 29.272
		Result	ME Identity Check Answer	Μ	Μ	TS 29.272
Gf	MAP	IMEI(SV)	MAP_CHECK_IMEI	М	М	TS 29.002
		Equipment status	MAP_CHECK_IMEI	М	М	TS 29.002
		User error	Every message where it appears	М	М	TS 29.002
		Provider error	Every message where it appears	М	Μ	TS 29.002

4.16 LTE MDT Trace Record Content

4.16.1 Trace Record for Immediate MDT measurements

The following table contains the Trace record description for LTE immediate MDT measurements. The trace record is the same for management based activation and for signalling based activation.

MDT measurement name	Measurement attribute name(s)	Measurement attribute definition	Notes
	RSRPs	List of RSRP values received in RRC measurement report. One value per measured cell.	TS 32.422 [3] TS 37.320 [32]
	RSRQs	List of RSRQ values received in RRC measurement report. One value per measured cell.	TS 32.422 [3] TS 37.320 [32]
M1	SINRs	List of SINR values received in RRC measurement report. One value per measured cell.	TS 32.422 [3] TS 36.214 [38]
	PCIs	List of Physical Cell Identity of measured cells. The order of PCI values in the list should be the same as the corresponding measured values in the RSRPs and RSRQs attributes.	TS 36.331 [28]
	Triggering event	Event that triggered the M1 measurement report, used only in case of RRM configured measurements (events A1, A2, A3, A4, A5, A6, B1 or B2)	TS 32.422 [3] TS 37.320 [32]
M2	PH distr	Distribution of the power headroom samples reported by the UE during the collectionperiod. The distribution is the interval of [40; -23] dB.	TS 36.213 [33] TS 32.422 [3] TS 37.320 [32]
M3	RIP distr	Distribution of the measured Received Interference Power samples obtained during the collection period. The distribution is in the interval of [-126, -75] dBm.	TS 36.133 [34] TS 32.422 [3] TS 37.320 [32]
	UL volumes	List of measured UL volumes in bytes per E-RAB. One value per E-RAB.	TS 32.422 [3] TS 37.320 [32]
M4	DL volumes	List of measured DL volumes in bytes per E-RAB. One value per E-RAB.	TS 32.422 [3] TS 37.320 [32]
	QCIs	List of QCIs of the E-RABs for which the volume and throughput measurements apply. The order of QCI values in the list should be the same as the corresponding measured values in the UL volumes and DL volumes attributes.	TS 32.422 [3] TS 37.320 [32]
	UL Thp Time	Throughput time used for calculation of the uplink throughput (per UE).	TS 36.314 [31] TS 32.422 [3] TS 37.320 [32]
	UL Thp Volume	Throughput volume used for calculation of the uplink throughput (per UE).	TS 36.314 [31] TS 32.422 [3] TS 37.320 [32]
M5	UL LastTTI Volume	Volume transmitted in the last TTI and excluded from throughput calculation in the uplink.	TS 36.314 [31] TS 32.422 [3] TS 37.320
	DL Thp Times	List of throughput times used for calculation of the downlink throughput (per E-RAB). One value per E-RAB.	[32] TS 36.314 [31] TS 32.422 [3] TS 37.320 [32]
	DL Thp Volumes	List of Throughput volumes used for calculation of the downlink throughput (per E-RAB). One value per E-RAB.	[32] TS 36.314 [31] TS 32.422 [3] TS 37.320 [32]

1			1 1
	QCIs	List of QCIs of the E-RABs for which the volume and throughput measurements apply. The order of QCI values in the list should be the same as the corresponding measured values in the DL Thp Volumes and DL Thp Times attributes.	TS 32.422 [3] TS 37.320 [32]
	DL Thp Time UE	Throughput time used for calculation of the downlink throughput (per UE).	TS 36.314 [31] TS 32.422 [3] TS 37.320 [32]
	DL Thp Volume UE	Throughput volume used for calculation of the downlink throughput (per UE).	TS 36.314 [31] TS 32.422 [3] TS 37.320 [32]
	DL LastTTI Volume	Volume transmitted in the last TTI and excluded from the throughput calculation in the downlink (per UE).	TS 36.314 [31] TS 32.422 [3] TS 37.320 [32]
	DL packet delay per QCI	L2 Packet Delay for OAM performance observability or for QoS verification of MDT (per QCI).	TS 36.314 [31] TS 37.320 [32]
M6	UL packet delay per QCI	Excess Packet Delay Ratio in Layer PDCP for QoS verification of MDT (per QCI).	TS 36.314 [31] TS 37.320 [32]
	DL packet loss rate per QCI	packets that are lost at Uu transmission, for OAM performance observability.	TS 36.314 [31] TS 37.320 [32]
M7	UL packet loss rate per QCI	packets that are lost in the UL, for OAM performance observability or QoS verification of MDT.	TS 36.314 [31] TS 37.320 [32]
M8	RSSI (WLAN, Bluetooth®)	RSSI measurement by UE.	TS 36.331 [28] TS 37.320 [32]
M9	RTT (WLAN)	RTT measurement by UE.	TS 36.331 [28] TS 37.320 [32]

4.16.2 Trace Record for UE location information

The following table contains the Trace record description for LTE UE location information. The trace record is the same for management based activation and for signalling based activation.

MDT measurement name	Measurement attribute name(s)	Measurement attribute definition	Notes
	GNSS pos	GNSS based coordinates, including (latitude, longitude), as reported by the UE. The IE can be any of ellipsoidPoint, ellipsoidPointWithUncertaintyCircle, ellipsoidPointWithUncertaintyEllipse, ellipsoidPointWithAltitude, ellipsoidPointWithAltitudeAndUncertaintyEllipsoid, ellipsoidArc, polygon depending on the IE present in the RRC message.	TS 36.331
UE location	UE rx-tx	The UE reported UE rx-tx time difference measurement. The attribute is used to record E-CID positioning measurements, if available.	TS 32.422 TS 37.320 TS 36.331
	eNB rx-tx	The eNB measured eNB rx-tx time difference. The attribute is used to record E-CID positioning measurements, if available.	TS 32.422 TS 37.320 TS 36.214
	АоА	The eNB measured angle of arrival measurement. The attribute is used to record E-CID positioning measurements, if available.	TS 32.422 TS 37.320 TS 36.214

4.17 UMTS MDT Trace Record Content

4.17.1 Trace Record for Immediate MDT measurements

The following table contains the Trace record description for UMTS immediate MDT measurements. The trace record is the same for management based activation and for signalling based activation.

MDT measurement name	Measurement attribute name(s)	Measurement attribute definition	Notes
	RSCPs	List of RSCP values received in RRC measurement report. One value per measured cell.	TS 32.422 [3] TS 37.320 [32]
M1	Ec/Nos	List of Ec/No values received in RRC measurement report. One value per measured cell.	TS 32.422 [3] TS 37.320 [32]
	SCs	List of Scrambling Codes of measured cells. The order of SC values in the list should be the same as the corresponding measured values in the RSCPs and Ec/Nos attributes.	TS 25.331 [30]
	RSCPs	List of RSCP values received in RRC measurement report. One value per measured cell.	TS 32.422 [3] TS 37.320 [32]
M2	ISCPs	List of ISCP values received in RRC measurement report. One value per measured cell.	TS 32.422 [3] TS 37.320 [32]
	SCs	List of Scrambling Codes of measured cells. The order of SC values in the list should be the same as the corresponding measured values in the RSCPs and ISCPs attributes.	TS 25.331 [30]
	SIR	Distribution of the SIR samples measured by the network during the collection period.	TS 32.422 [3] TS 37.320 [32]
M3	SIR error	Distribution of the SIRerror samples measured by the network during the collection period.	TS 32.422 [3] TS 37.320 [32]
M4	EDCH PH distr	Distribution of the power headroom samples reported by the UE according to RRM configuration during the collection period.	TS 32.422 [3] TS 37.320 [32]
M5	RTWP distr	Distribution of the measured Total Wideband Power samples obtained during the collection period. The distribution is in the interval of [-112, -50] dBm.	TS 32.422 [3] TS 37.320 [32]
	UL volumes	List of measured UL volumes in bytes per RAB. One value per RAB.	TS 32.422 [3] TS 37.320 [32]
M6	DL volumes	List of measured DL volumes in bytes per RAB. One value per RAB.	TS 32.422 [3] TS 37.320 [32]
	Traffic classes	List of Traffic class parameters (conversational, streaming, interactive, background) of the RABs for which the volume and throughput measurements apply. The order of Traffic class values in the list should be the same as the corresponding measured values in the UL volumes and DL volumes attributes.	TS 25.331 [30]
M7	UL Thps	List of measured UL throughputs in bytes/sec per RAB. One value per RAB.	TS 32.422 [3] TS 37.320 [32]
М7	DL Thps	List of measured DL throughputs in bytes/sec per RAB. One value per RAB.	TS 32.422 [3] TS 37.320 [32]

Traffic classes	List of Traffic class parameters (conversational, streaming, interactive, background) of the RABs for which the volume and throughput measurements apply. The order of Traffic class values in the list should be the same as the corresponding measured values in the UL Thps and DL Thps attributes.	TS 23.107 [29]
UL Thp UE	Measured UL throughput in bytes/sec per UE.	TS 32.422 [3] TS 37.320 [32]
DL Thp UE	Measured DL throughput in bytes/sec per UE.	TS 32.422 [3] TS 37.320 [32]

4.17.2 Trace Record for UE location information

The following table contains the Trace record description for UMTS UE location information. The trace record is the same for management based activation and for signalling based activation.

MDT measurement name	Measurement attribute name(s)	Measurement attribute definition	Notes
UE location	GNSS pos	GNSS based coordinates, including (latitude, longitude) as reported by the UE.	TS 32.422 TS 37.320

4.18 AMF Trace Record Content

The following table shows the trace record content for AMF.

The trace record is the same for management based activation and for signalling based activation.

AMF shall support at least one of the following trace depth levels - Maximum, Medium or Minimum.

	Format		el of de	1	Description
messagés)		Min	Med	Max	
		<u>М</u> О	M	0	Message name
Interface (specific messages) N1 N1 NAS PDU IE N8 N11 N12 N14 N15 N20 N22 N26		0	0		Record extensions ID of the connected gNB-CU-CP node/ng-eNB
	Decoded	М	М	Х	ID of the traced AMF
N1					IE extracted from N1 messages between the traced AMF and the gNB-CU
		0	0	Х	CP/ng-eNB node.
			~		Raw Messages: N1 messages between the traced AMF and the gNB-CU-
	ASN.1	Х	Х	м	CP/ng-eNB node. The encoded content of the message is provided.
					Hexdata dump of the decrypted NAS message formatted according to
N1 NAS PDU IE	Encoded*	х	Х	м	3GPP TS 24.501 [x10], sections 8 and 9, recorded as a separate message
					entry in the call trace file
		Μ	М	0	Message name
		0	0	0	Record extensions
	Decoded	м	м	х	UDM ID of the connected UDM
N8		IVI	IVI	^	AMF ID of the traced AMF
		0	0	Х	IE extracted from N8 messages between the traced AMF and the UDM.
	Encoded*	х	х	м	Raw N8 messages between the traced AMF and the UDM. The encoded
	Encoded	~	^	IVI	content of the message is provided
		М	М	0	Message name
		0	0	0	Record extensions
	Decoded	м	м	х	SMF ID of the connected SMF
N11		141	141	^	AMF ID of the traced AMF
		0	0	Х	IE extracted from N11 messages between the traced AMF and the SMF.
	Encoded*	х	х	м	Raw N11 messages between the traced AMF and the SMF. The encoded
	21100000				content of the message is provided
		М	М	0	Message name
		0	0	0	Record extensions
N12 Encod	Decoded	м	м	х	AUSF ID of the connected AUSF
					AMF ID of the traced AMF
		0	0	Х	IE extracted from N12 messages between the traced AMF and AUSF.
	Encoded*	х	х	м	Raw N12 messages between the traced AMF and AUSF. The encoded
	Enecada				content of the message is provided
		Μ	M	0	Message name
		0	0	0	Record extensions
	Decoded	м	м	х	AMF ID of the connected AMF
N14					AMF ID of the traced AMF
		ο	0	х	IE extracted from N14 messages between the traced AMF and another
					AMF.
	Encoded*	Х	Х	М	Raw N14 messages between the traced AMF and another AMF. The
		м	M	0	encoded content of the message is provided Message name
		0	M	0	Record extensions
	Decoded	0	0	_	PCF ID of the connected PCF
N15	Decoded	М	М	Х	AMF ID of the traced AMF
IN IO		•	0	v	
		0	0	Х	IE extracted from N15 messages between the traced AMF and PCF. Raw N15 messages between the traced AMF and PCF. The encoded
	Encoded*	Х	Х	м	content of the message is provided
		м	м	0	Message name
		0	0	0	Record extensions
	Decoded	-			SMSF ID of the connected SMSF
N20	2000000	М	м	Х	AMF ID of the traced AMF
		0	0	Х	IE extracted from N20 messages between the traced AMF and SMSF.
		-			Raw N20 messages between the traced AMF and SMSF. The encoded
	Encoded*	Х	х	м	content of the message is provided
		М	м	0	Message name
		0	0	ō	Record extensions
	Decoded				NSSF ID of the connected NSSF
	Decoded	М	м	Х	AMF ID of the traced AMF
N22			0	Х	IE extracted from N22 messages between the traced AMF and NSSF.
N22		0	0		
N22		0			Raw N22 messages between the traced AMF and NSSF. The encoded
N22	Encoded*	O X	x	м	Raw N22 messages between the traced AMF and NSSF. The encoded content of the message is provided
N22	Encoded*			M O	content of the message is provided
N22	Encoded*	х	Х		
N22	Encoded*	X M O	X M O	0	content of the message is provided Message name
		X M	X M	0	content of the message is provided Message name Record extensions
		X M O	X M O	0	content of the message is provided Message name Record extensions MME ID of the connected MME AMF ID of the traced AMF
		X M O M	X M O M	0 0 X	content of the message is provided Message name Record extensions MME ID of the connected MME

Table 4.18.1 : AMF Trace Record Content

Encoded* - the messages are left encoded in the format it was received.

4.19 SMF Trace Record Content

The following table shows the trace record content for SMF.

The trace record is the same for management based activation and for signalling based activation.

SMF shall support at least one of the following trace depth levels - Maximum, Medium or Minimum.

Table 4.19.1 : SMF Trace Record Content

Interface (specific	Format	Lev	el of de	tails	Description
messages)	Format	Min	Med	Max	Description
		Μ	М	0	Message name
		0	0	0	Record extensions
N4	Decoded	М	м	х	UPF ID of the connected UPF node SMF ID of the traced SMF
		0	0	Х	IE extracted from N4 messages between the traced SMF and the UPF.
	Encoded*	х	х	м	Raw Messages: N4 messages between the traced SMF node and the UPF. The encoded content of the message is provided.
		М	М	0	Message name
D N7		0	0	0	Record extensions
	Decoded	М	м	х	PCF ID of the connected PCF SMF ID of the traced SMF
		0	0	Х	IE extracted from N7 messages between the traced SMF and PCF.
	Encoded*	Х			Raw N7 messages between the traced SMF and PCF. The encoded content of the message is provided
messages) Fol N4 Dec Enc Enc N7 Dec N10 Enc N10 Dec S5-C Dec		М	М	0	Message name
	Decoded	0	0	0	Record extensions
		М	м	х	UDM ID of the connected UDM SMF ID of the traced SMF
		0	0	Х	IE extracted from N10 messages between the traced SMF and the UDM.
	Encoded*	Х	х	м	Raw N10 messages between the traced SMF and the UDM. The encoded content of the message is provided
		М	М	0	Message name
		0	0	0	Record extensions
N11	Decoded	М	м	х	AMF ID of the connected AMF SMF ID of the traced SMF
		0	0	Х	IE extracted from N11 messages between the traced SMF and the AMF.
	Encoded*	х	Х	м	Raw N11 messages between the traced SMF and the AMF. The encoded content of the message is provided
		М	М	0	Message name
		0	0	0	Record extensions
S5-C	Decoded	М	м	х	PGW ID of the connected PGW SMF ID of the traced SMF
		0	0	Х	IE extracted from S5-C messages between the traced SMF and PGW.
	Encoded*	х	Х	М	Raw S5-C messages between the traced SMF and PGW. The encoded content of the message is provided

Encoded* - the messages are left encoded in the format it was received.

4.20 PCF Trace Record Content

The following table shows the trace record content for PCF.

The trace record is the same for management based activation and for signalling based activation.

PCF shall support at least one of the following trace depth levels - Maximum, Medium or Minimum.

Interface		Lev	el of de	tails		
(specific messages)	Format	Min			Description	
		М	Μ	0	Message name	
		0	0	0	Record extensions	
N5	Decoded	М	М	х	AF ID of the connected AF PCF ID of the traced PCF	
		0	0	Х	IE extracted from N5 messages between the traced PCF and the AF.	
	ASN.1	х	ХМ		Raw Messages: N5 messages between the traced PCF and the AF. The encoded content of the message is provided.	
	Decoded	Μ	М	0	Message name	
N7		0	0	0	Record extensions	
		М	М	х	SMF ID of the connected SMF PCF ID of the traced PCF	
		0	0	Х	IE extracted from N7 messages between the traced PCF and SMF.	
	Encoded*	Х	Х	М	Raw N7 Messages: messages between the traced PCF and SMF.	
		М	М	0	Message name	
		0	0	0	Record extensions	
N15	Decoded	М	М	Х	AMF ID of the connected AMF PCF ID of the traced PCF	
		0	0	Х	IE extracted from N15 messages between the traced PCF and the AMF.	
	Encoded*	X	Х	м	Raw N15 messages between the traced PCF and the AMF. The encoded content of the message is provided	

Table 4.20.1 : PCF Trace Record Content

Encoded* - the messages are left encoded in the format it was received.

4.21 AUSF Trace Record Content

The following table shows the trace record content for AUSF.

The trace record is the same for management based activation and for signalling based activation.

AUSF shall support at least one of the following trace depth levels - Maximum, Medium or Minimum.

Interface (specific	E a mus at	Lev	el of de	tails	Description	
messages)	Format	Min			Description	
		М	М	0	Message name	
N12		0	0	0	Record extensions	
	Decoded	м	м	х	AMF ID of the connected AMF	
	Decoueu	IVI	141	^	AUSF ID of the traced AUSF	
		0	0	х	IE extracted from N12 messages between the traced AUSF and the	
				~	AMF.	
	Encoded*	* X	х	м	Raw Messages: N12 messages between the traced AUSF and the AMF.	
					The encoded content of the message is provided.	
		М	М	0	Message name	
		0	0	0	Record extensions	
	Decoded	м	м	х	UDM of the connected UDM	
N13		IVI	IVI	^	AUSF ID of the traced AUSF	
		0	0	Х	IE extracted from N13 messages between the traced AUSF and UDM.	
	Encoded*	х	х	м	Raw N13 Messages: messages between the traced AUSF and UDM.	
	Elicoded	^	^	X M	The encoded content of the message is provided	

Table 4.21.1 : AUSF Trace Record Content

Encoded* - the messages are left encoded in the format it was received.

4.22 NEF Trace Record Content

The following table shows the trace record content for NEF.

The trace record is the same for management based activation and for signalling based activation.

NEF shall support at least one of the following trace depth levels - Maximum, Medium or Minimum.

Interface (specific	Format	Lev	el of de	tails	Description	
messages)	Format			Max	Description	
		М	М	0	Message name	
N29		0	0	0	Record extensions	
	Decoded	м	м	х	SMF ID of the connected SMF	
		IVI	IVI	^	NEF ID of the traced NEF	
		0	0	Х	IE extracted from N29 messages between the traced NEF and the SMF.	
	Encoded*	v	v	м	Raw Messages: N29 messages between the traced NEF and the SMF.	
	Encoded	^	^	IVI	The encoded content of the message is provided.	
De N30		M M		0	Message name	
	Decoded	0	0 0 0		Record extensions	
		мм	v	PCF ID of the connected PCF		
			IAI	^	NEF ID of the traced NEF	
		0	0	Х	IE extracted from N30 messages between the traced NEF and PCF.	
	Encoded*	v	v	м	Raw N30 Messages: messages between the traced NEF and PCF. The	
	LIICOUEU	^	^	IVI	encoded content of the message is provided	
		Μ	X X M The encoded content of the message is provided. M M O Message name O O Record extensions M M X PCF ID of the connected PCF NEF ID of the traced NEF O O X IE extracted from N30 messages between the traced NEF and PCF. X X M Raw N30 Messages: messages between the traced NEF and PCF. The encoded content of the message is provided M M O Message name O O Record extensions M D Message name O O D D D Message name			
		0	0	0	Record extensions	
	Decoded	м	м	х	AF ID of the connected AF	
N33		141	141	^	NEF ID of the traced NEF	
		0	0	Х	IE extracted from N33 messages between the traced NEF and AF.	
	Encoded*	х	х	м	Raw N33 Messages: messages between the traced NEF and AF. The	
	Encoded	^	^	141	encoded content of the message is provided	

Table 4.22.1 : NEF Trace Record Content

Encoded* - the messages are left encoded in the format it was received.

4.23 NRF Trace Record Content

The following table shows the trace record content for NRF.

The trace record is the same for management based activation and for signalling based activation.

NRF shall support at least one of the following trace depth levels - Maximum, Medium or Minimum.

Table 4.23.1	: NRF	Trace	Record Content	

Format	Lev	el of details		Description
Format	Min	Med	Max	Description
	М	М	0	Message name
	0	0	0	Record extensions
Decoded	М	М	х	NRF ID of the connected NRF NRF ID of the traced NRF
	0	0	Х	IE extracted from N27 messages between the traced NRF and the NRF.
Encoded*	Х	Х	М	Raw Messages: N27 messages between the traced NRF and the NRF. The encoded content of the message is provided.
	Encoded*	Format Min Min O Decoded M O Encoded* X	Format Min Med M M M Decoded M M O O O Decoded M M	Min Med Max M M O Decoded M M O M M O O O M M M X X Encoded* X X M

Encoded* - the messages are left encoded in the format it was received.

4.24 NSSF Trace Record Content

The following table shows the trace record content for NSSF.

The trace record is the same for management based activation and for signalling based activation.

NSSF shall support at least one of the following trace depth levels - Maximum, Medium or Minimum.

Interface (specific	Format	Lev	el of de	tails	Description
messages)	Format	Min	Med	Max	Description
		М	М	0	Message name
		0	0	0	Record extensions
	Decoded	м	м	х	AMF ID of the connected AMF NSSF of the traced NSSF
N22		0	ο	х	IE extracted from N22 messages between the traced NSSF and the AMF.
	Encoded*	х	Х	м	Raw Messages: N22 messages between the traced NSSF and the AMF. The encoded content of the message is provided.
		М	М	0	Message name
		0	0	0	Record extensions
N31	Decoded	М	м	х	NSSF ID of the connected NSSF NSSF ID of the traced NSSF
		0	0	Х	IE extracted from N31 messages between the traced NSSF and NSSF.
	Encoded*	Х	х	м	Raw N31 Messages: messages between the traced NSSF and NSSF. The encoded content of the message is provided

Table 4.24.1 : NSSF Trace Record Content

Encoded* - the messages are left encoded in the format it was received.

4.25 UDM Trace Record Content

The following table shows the trace record content for UDM.

The trace record is the same for management based activation and for signalling based activation.

UDM shall support at least one of the following trace depth levels - Maximum, Medium or Minimum.

Interface (specific	Format	Lev	Level of details		Description
messages)	Format	Min	Med	Max	Description
e ,		М	М	0	Message name
		0	0	0	Record extensions
	Decoded	м	м	х	AMF ID of the connected AMF
N8		IVI	IVI	^	UDM ID of the traced UDM
		0	0	Х	IE extracted from N8 messages between the traced UDM and AMF.
	Encoded*	х	х	м	Raw N8 Messages: messages between the traced UDM and AMF. The
	LIICOUEU				encoded content of the message is provided
		М	М	0	Message name
		0	0	0	Record extensions
	Decoded	м	м	х	SMF ID of the connected SMF
N10	Decouca			~	UDM ID of the traced UDM
1110		ο	0	х	IE extracted from N10 messages between the traced UDM and the
		•	•	~	SMF.
	Encoded*	x	х	м	Raw N10 messages between the traced UDM and the SMF. The
					encoded content of the message is provided
		M	M	0	Message name
		0	0	0	Record extensions
	Decoded	м	м	х	AUSF ID of the connected AUSF
N13					UDM ID of the traced UDM
		ο	ο	х	IE extracted from N13 messages between the traced UDM and the
					AUSF
	Encoded*	х	Х	м	Raw N13 messages between the traced UDM and the AUSF. The
		м	м	0	encoded content of the message is provided
		0	0	0	Message name Record extensions
	Deceded	0	0	0	
N21	Decoded	М	м	Х	SMSF ID of the connected SMSF UDM ID of the traced UDM
INZ I		_	_	х	
		0	0	~	IE extracted from N21 messages between the traced UDM and SMSF
	Encoded*	х	х	м	Raw N21 messages between the traced UDM and SMSF. The encoded
F		L		- (content of the message is provided

Table 4.25.1 : UDM Trace Record Content

Encoded* - the messages are left encoded in the format it was received.

4.26 UPF Trace Record Content

The following table shows the trace record content for UPF.

The trace record is the same for management based activation and for signalling based activation.

UPF shall support at least one of the following trace depth levels - Maximum, Medium or Minimum.

Interface (specific	Format	Lev	Level of de		Description
messages)	Format	Min	Med	Max	Description
		М	М	0	Message name
		0	0	0	Record extensions
	Decoded	м	м	х	SMF ID of the connected SMF
N4		IVI		^	UPF ID of the traced UPF
		0	0	Х	IE extracted from N4 messages between the traced UPF and the SMF.
	Encoded*	х	х	м	Raw Messages: N4 messages between the traced UPF and the SMF.
				IVI	The encoded content of the message is provided.

Encoded* - the messages are left encoded in the format it was received.

4.27 SMSF Trace Record Content

The following table shows the trace record content for SMSF.

The trace record is the same for management based activation and for signalling based activation.

SMSF shall support at least one of the following trace depth levels - Maximum, Medium or Minimum.

Interface (specific	Format	Lev	Level of details		Description
messages)	Format	Min	Med	Max	Description
		Μ	М	0	Message name
		0	0	0	Record extensions
N20	Decoded	М	м	х	AMF ID of the connected AMF SMSF ID of the traced SMSF
1120		0	ο	х	IE extracted from N20 messages between the traced AMF and the SMSF.
	Encoded*	Х	х	м	Raw Messages: N20 messages between the traced AMF and the SMSF. The encoded content of the message is provided.
		М	М	0	Message name
		0	0	0	Record extensions
N21	Decoded	м	м	х	UDM ID of the connected UDM SMSF ID of the traced SMSF
		0	0	Х	IE extracted from N21 messages between the traced SMSF and UDM.
	Encoded*	Х	х	м	Raw N21 Messages: messages between the traced SMSF and UDM. The encoded content of the message is provided

Table 4.27.1 : SMSF Trace Record Content

Encoded* - the messages are left encoded in the format it was received.

4.28 AF Trace Record Content

The following table shows the trace record content for AF.

The trace record is the same for management based activation and for signalling based activation.

AF shall support at least one of the following trace depth levels – Maximum, Medium or Minimum.

Interface (specific	Format	Level of details		tails	Description
messages)	Format	Min	Med	Max	Description
		М	М	0	Message name
		0	0	0	Record extensions
	Decoded	м	м	х	PCF ID of the connected PCF
N5		IVI	IVI	^	AF ID of the traced AF
		0	0	Х	IE extracted from N5 messages between the traced AF and the PCF.
	Encoded*	х	х	м	Raw Messages: N5 messages between the traced AF and the PCF.
	Encoded	^		IVI	The encoded content of the message is provided.
		Μ	М	0	Message name
		0	0	0	Record extensions
	Decoded	м	м	х	NEF ID of the connected NEF
N33		IVI	IVI	^	AF ID of the traced AF
		0	0	Х	IE extracted from N33 messages between the traced AF and NEF.
	Encoded*	Х	х	м	Raw N33 Messages: messages between the traced AF and NEF. The
			*	141	encoded content of the message is provided

Table 4.28.1 : AF Trace Record Content

Encoded* - the messages are left encoded in the format it was received.

4.29 Void

4.30 gNB-CU-CP Trace Record Content

The following table shows the trace record content for gNB-CU-CP network element

The trace record is the same for management based activation and for signalling based activation.

gNB-CU-CP shall support at least one of the following trace depth levels - Maximum, Medium or Minimum.

Interface (specific	E a mar a f	Lev	el of de	tails	Description
messages)	Format	Min	Med	Max	Description
		М	М	0	Message name
		0	0	0	Record extensions
	Decoded	М	М	Х	ID of traced gNB-CU-CP node
Uu		0	0	х	IE extracted from RRC messages between the traced gNB-CU-CP node and
		0	U	^	the UE as per 3GPP TS 38.331 [21]
	Encoded*	х	х	м	Raw Uu Messages: RRC messages between the traced gNB-CU-CP node and
	LIICOueu	^	^		the UE. The encoded content of the message is provided
		М	Μ	0	Message name
		0	0	0	Record extensions
	Decoded	м	м	х	ID of traced gNB-CU-CP node
NG-C	Decoueu	IVI	141	^	AMF ID of the connected AMF
100		0	0	х	IE extracted from NGAP messages between the traced gNB-CU-CP node and
		v	Ŭ	^	Core Network as per 3GPP TS 38.413 [23]
	Encoded*	х	х	м	Raw NG-C Messages NGAP: messages between the traced gNB-CU-CP node
	Encoucu				and Core Network The encoded content of the message is provided
		M	М	0	Message name
		0	0	0	Record extensions
	Decoded	м	м	х	ID of traced gNB-CU-CP node
	Decouca			~	ID of neighbouring gNB-CU-CP/ng-eNB node
Xn-C		ο	0	х	IE extracted from XnAP messages between the traced gNB-CU-CP node and
		•	•	~	the neighbouring gNB-CU-CP/ng-eNB node as per 3GPP TS 38.423 [24]
			x		Raw Xn-C Messages: XnAP messages between the traced gNB-CU-CP node
	Encoded*	Х		м	and the neighbouring gNB-CU-CP/ng-eNB node. The encoded content of the
				_	message is provided
		M	M	0	Message name
		0	0	0	Record extensions
	Decoded	м	м	х	ID of traced gNB-CU-CP node
X2.0					ID of connected NSA eNB node (Option 3)
X2-C		ο	ο	х	IE extracted from EN-DC X2AP messages between the traced gNB-CU-CP
					node and the connected NSA eNB node as per 3GPP TS 36.423 [17]
	Encodo-!*	v	х	м	Raw EN-DC X2-C Messages: EN-DC X2AP messages between the traced
	Encoded*	х	^	IVI	gNB-CU-CP node and the connected NSA eNB node. The encoded content of
		м	м	0	the message is provided
F1-C	Decoded	0	0	0	Message name Record extensions
		0	0	0	Record extensions

Table 4.30.1 : gNB-CU-CP Trace Record Content

		М	М	х	ID of traced gNB-CU-CP ID of connected gNB-DU
		0	0	Х	IE extracted from F1AP messages between the traced gNB-CU-CP and the gNB-DU as per 3GPP TS 38.473 [26]
	Encoded*	х	х	м	Raw F1-C Messages: F1AP messages between the traced gNB-CU-CP and the gNB-DU. The encoded content of the message is provided
		М	М	0	Message name
		0	0	0	Record extensions
E1	Decoded	М	М	х	ID of traced gNB-CU-CP ID of connected gNB-CU-UP
		0	0	Х	IE extracted from E1AP messages between the traced gNB-CU-CP and the gNB-CU-UP as per 3GPP TS 38.473 [26]
	Encoded*	х	Х	М	Raw E1 Messages: E1AP messages between the traced gNB-CU-CP and the gNB-CU-UP. The encoded content of the message is provided

Encoded* - the messages are left encoded in the format it was received.

4.31 gNB-CU-UP Trace Record Content

The following table shows the trace record content for gNB-CU-UP network element

The trace record is the same for management based activation and for signalling based activation.

gNB-CU-UP shall support at least one of the following trace depth levels - Maximum, Medium or Minimum.

Table 4.31.1 : gNB-CU-UP Trace Record Content

Interface (specific	Lev		Level of details		Description
messages)	Format	Min	Med	Max	Description
		М	М	0	Message name
		0	0	0	Record extensions
Decede	Decoded	м	м	х	ID of traced gNB-CU-UP
E1	Decoueu	141			ID of connected gNB-CU-CP
		0	0	х	IE extracted from E1AP messages between the traced gNB-CU-UP and the
		0		^	gNB-CU-CP as per 3GPP TS 38.473 [26]
	Encoded*	х	х	м	Raw E1 Messages: E1AP messages between the traced gNB-CU-UP and the
	Elicoded			141	gNB-CU-CP. The encoded content of the message is provided

Encoded* - the messages are left encoded in the format it was received.

4.32 gNB-DU Trace Record Content

The following table shows the trace record content for gNB-DU network element

The trace record is the same for management based activation and for signalling based activation.

gNB-DU shall support at least one of the following trace depth levels - Maximum, Medium or Minimum.

Table 4.32.1 : gNB-DU Trace Record Content

Interface (specific	Format	Level of d		etails	Description
messages)	Format	Min	Med	Max	Description
		М	М	0	Message name
Deceded		0	0	0	Record extensions
	Decoded	м	м	х	ID of traced gNB-DU
F1	Decoueu				ID of connected gNB-CU-CP
		ο	ο	v	IE extracted from F1AP messages between the traced gNB-DU and the gNB-
				^	CU-CP as per 3GPP TS 38.473 [26]
	Encoded*	х	х	м	Raw F1-C Messages: F1AP messages between the traced gNB-DU and the
				IVI	gNB-CU-CP. The encoded content of the message is provided

Encoded* - the messages are left encoded in the format it was received.

4.33 ng-eNB Trace Record Content

The following table shows the trace record content for ng-eNB network element

The trace record is the same for management based activation and for signalling based activation.

ng-eNB shall support at least one of the following trace depth levels - Maximum, Medium or Minimum.

Interface (specific	Format	Level of detail		etails	Description
messages)	Format	Min	Med	Max	Description
		М	М	0	Message name
		0	0	0	Record extensions
	Decoded	М	М	Х	ID of traced ng-eNB node
Uu		0	0	х	IE extracted from RRC messages between the traced ng-eNB node and the UE as per 3GPP TS 36.331 [28]
	Encoded*	X	Х	м	Raw Uu Messages: RRC messages between the traced ng-eNB node and the UE. The encoded content of the message is provided
		М	М	0	Message name
		0	0	0	Record extensions
	Decoded	м	м	х	ID of traced ng-eNB node
NG-C	Decoded	141			AMF ID of the connected AMF
		ο	ο	х	IE extracted from NGAP messages between the traced ng-eNB node and Core
			•	^	Network as per 3GPP TS 38.413 [23]
	Encoded*	x x	м	Raw NG-C Messages NGAP: messages between the traced ng-eNB node and Core Network The encoded content of the message is provided	
		м	м	0	Message name
		0	0	0	Record extensions
		0	0	-	ID of traced ng-eNB node
	Decoded	М	М	Х	ID of neighbouring NG-RAN node (i.e. ng-eNB or gNB)
Xn-C		•	•	v	IE extracted from XnAP messages between the traced ng-eNB and the
		0	0	Х	neighbouring NG-RAN node as per 3GPP TS 38.423 [24]
	Encoded*	x	х	м	Raw Xn-C Messages: XnAP messages between the traced ng-eNB node and the neighbouring NG-RAN node. The encoded content of the message is provided

Table 4.33.1 : ng-eNB Trace Record Content

Encoded* - the messages are left encoded in the format it was received.

4.34 NR MDT Trace Record Content

4.34.1 Trace Record for Immediate MDT measurements

The following table contains the Trace record description for NR immediate MDT measurements. The trace record is the same for management based activation and for signalling based activation.

MDT measurement name	Measurement attribute name(s)	Measurement attribute definition	Notes
	RSRPs	List of RSRP values received in RRC measurement report. One value per measured cell. For beam level granularity, one value per measured beam.	TS 32.422 [3] TS 37.320 [32] TS 38.331 [21]
	RSRQs	List of RSRQ values received in RRC measurement report. One value per measured cell. For beam level granularity, one value per measured beam.	TS 32.422 [3] TS 37.320 [32] TS 38.331 [21]
M1	PCIs	List of Physical Cell Identity of measured cells. The order of PCI values in the list should be the same as the corresponding measured values in the RSRPs, RSRQs and SINRs attributes.	TS 38.331 [21]
	SINRs	List of SINR values received in RRC measurement report. One value per measured cell.	TS 38.215 [42] TS 32.422 [3] TS 37.320 [32]
	Triggering event	Event that triggered the M1 measurement report, used only in case of RRM configured measurements (events A1, A2, A3, A4, A5, A6, B1 or B2)	TS 32.422 [3] TS 37.320 [32]
	UE location	UE positioning information and sensors data	TS 38.331 [21]
M2	PH distr	Distribution of the power headroom samples reported by the UE during the collection period.	TS 38.213 [37] TS 32.422 [3] TS 37.320 [32]
M3 (Not supported in rel. 16)			
	UL volumes	List of measured UL volumes in bytes per DRB. One value per DRB per UE.	TS 32.422 [3] TS 37.320 [32] TS 28.552 [36] TS 32.425 [39]
M4	DL volumes	List of measured DL volumes in bytes per DRB. One value per DRB per UE.	TS 32.422 [3] TS 37.320 [32] TS 28.552 [36]
	QoS level (QCI in option 3 or mapped 5QI in other options).	List of QoS levels of the DRBs for which the volume and throughput measurements apply. The order of QoS values in the list should be the same as the corresponding measured values in the UL volumes and DL volumes attributes.	TS 32.422 [3] TS 37.320 [32] TS 28.552 [36] TS 32.425 [39] TS 32.425 [39]
	UL Thp Time	Throughput time used for calculation of the uplink throughput (per UE).	TS 38.314 [35] TS 32.422 [3] TS 37.320 [32]
	UL Thp Volume	Throughput volume used for calculation of the uplink throughput (per UE).	TS 38.314 [35] TS 32.422 [3] TS 37.320 [32]
	UL LastTTI Volume	Volume transmitted in the last TTI and excluded from throughput calculation in the uplink.	TS 38.314 [35] TS 32.422 [3] TS 37.320 [32]
	DL Thp Times	List of throughput times used for calculation of the downlink throughput per QoS level (per QCI in option 3 or mapped 5QI in other options). One value per QoS level.	TS 38.314 [35] TS 32.422 [3] TS 37.320 [32] TS 32.425 [39]
M5	DL Thp Volumes	List of throughput times used for calculation of the downlink throughput per DRB per UE. One value per DRB.	TS 38.314 [35] TS 32.422 [3] TS 37.320 [32] TS 32.425 [39]
	QoS level (QCI in option 3 or mapped 5QI in other options).	List of QoS levels of the DRBs for which the volume and throughput measurements apply. The order of QoS values in the list should be the same as the corresponding measured values in the UL volumes and DL volumes attributes.	TS 32.422 [3] TS 37.320 [32] TS 28.552 [36] TS 32.425 [39]
	DL Thp Time UE	Throughput time used for calculation of the downlink throughput (per UE).	TS 38.314 [35] TS 32.422 [3] TS 37.320 [32]
	DL Thp Volume UE	Throughput volume used for calculation of the downlink throughput (per UE).	TS 38.314 [35] TS 32.422 [3] TS 37.320 [32]
	DL LastTTI Volume	Volume transmitted in the last TTI and excluded from the throughput calculation in the downlink (per UE).	TS 38.314 [35] TS 32.422 [3] TS 37.320 [32]
	DL packet delay per QoS level (per QCI in option 3 or mapped 5QI in other options).	L2 Packet Delay for OAM performance observability or for QoS verification of MDT per DRB per UE.	TS 37.320 [32] TS 28.552 [36] TS 32.425 [39]
M6	UL packet delay per QoS level (per QCI in option 3 or mapped 5QI in other options).	Excess Packet Delay Ratio in Layer PDCP for QoS verification of MDT per DRB per UE.	TS 38.314 [W] TS 37.320 [32] TS 28.552 [36] TS 32.425 [39]

	DL packet loss rate per QoS	packets that are lost at Uu transmission, for OAM	TS 37.320 [32]
	level (per QCI in option 3 or	performance observability per DRB per UE.	TS 28.552 [36]
	mapped 5QI in other options).		TS 32.425 [39]
M7	UL packet loss rate per QoS	packets that are lost in the UL, for OAM performance	TS 38.314 [W]
	level (per QCI in option 3 or	observability or QoS verification of MDT per DRB per	TS 37.320 [32]
	mapped 5QI in other options).	UE.	TS 28.552 [36]
	mapped SQI in other options).		TS 32.425 [39]
M8	RSSI (WLAN, Bluetooth®)	RSSI measurement by UE.	TS 37.320 [32]
M9	RTT (WLAN)	RTT measurement by UE.	TS 37.320 [32]

4.34.2 Trace Record for UE location information

The following table contains the Trace record description for NR UE location information. The trace record is the same for management based activation and for signalling based activation.

MDT measurement name	Measurement attribute name(s)	Measurement attribute definition	Notes
	GNSS pos	GNSS based coordinates, including (latitude, longitude), as reported by the UE. The IE can be any of ellipsoidPoint, ellipsoidPointWithUncertaintyCircle, ellipsoidPointWithUncertaintyEllipse, ellipsoidPointWithAltitude, ellipsoidPointWithAltitudeAndUncertaintyEllipsoid, ellipsoidArc, polygon depending on the IE present in the RRC message.	TS 32.422 [3] TS 37.320 [32] TS 38.305 [44]
UE location	UE rx-tx	The UE reported UE rx-tx time difference measurement. If available.	TS 32.422 [3] TS 37.320 [32] TS 38.305 [44]
	gNB rx-tx	The gNB measured gNB rx-tx time difference.If available.	TS 32.422 [3] TS 37.320 [32] TS 38.305 [44]
	AoA	The gNB measured angle of arrival measurement. If available.	TS 32.422 [3] TS 37.320 [32] TS 38.305 [44]
	Sensor information	The UE reported sensor data (such as barometric pressure and/or motion). If available: a gyroscope, an accelerometer and a barometer data.	TS 32.422 [3] TS 37.320 [32] TS 38.305 [44]

5 Trace streaming format

5.1 Introduction

In Streaming Trace data reporting the individual trace records are carried in payload of the transport protocol messages Figure 5.1-1 illustrates the concept.

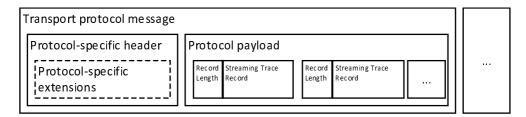


Figure 5.1-1: Transport of Trace Records

As depicted in the Figure 5.1-1, each streaming protocol-specific message delivers one or more trace records from the MnS Producer to the MnS Consumer. The header of the transport protocol message is protocol-specific. It may contain protocol specific extensions and/or options related to the transport stream. The payload of the transport protocol carries one of more Streaming Trace Records. The format of the individual Streaming Trace Records is specified in clause 5.2.

The procedures related to the connection establishment and meta-data exchange between the Streaming Trace data reporting MnS Producer and MnS Consumer are out of scope of the present document and are specified in TS 28.532 [43]

5.2 Streaming Trace Record

5.2.1 Introduction

The Streaming Trace Record comprises a header and payload as shown in Figure 5.2.1-1.

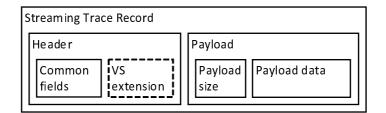


Figure 5.2.1.1: Trace Record

The format of the Header in Streaming Trace Record specified in the clause 5.2.2. The format of the Payload in Streaming Trace Record specified in the clause 5.2.3.

The Streaming Trace Records may be used to carry the captured Trace data being reported by the MnS Producer to the MnS Consumer or to convey various administrative messages from the MnS Producer to the MnS Consumer. These cases are further explained in clause 5.2.4. Cases where MnS Consumer may transfer data or convey administrative messages to the MnS Producer are out of scope of the present document.

5.2.2 Streaming Trace Record Header

The streaming trace record header contains the common fields as specified in the Table 5.2.2-1, in addition it may also contain vendor specific extensions.

Trace Record Header field name	Description
timeStamp (M)	Time stamp (in milliseconds since Epoch) of when the streaming
	trace record is produced internally in the Producer encoded as
	(64 bit integer)
nfInstanceld (M)	Unique id of the Producer NF instance that produced this
	streaming trace record represented by a (String)
nfType (M)	Type of the Producer NF that produced this streaming trace
	record represented by a (String)
traceReference (M)	Trace Reference (see clause 5.6 of 3GPP TS 32.422 [23])
	(represented by a 3 bytes octet string)
traceRecordingSessionReference (M)	Trace Recording Session Reference (see clause 5.7 of 3GPP TS
	32.422 [23]) represented by a (2 byte octet string. See Note 1.)
traceRecordTypeId (M)	Identifier of the trace record type (see clause 5.2.4 for details)
	represented by an ENUM with the following values: NORMAL
	TRACE_SESSION_START,
	TRACE_SESSION_STOP,
	TRACE_RECORDING_SESSION_START,
	TRACE_RECORDING_SESSION_STOP,
	TRACE_STREAM_HEARTBEAT.
	TRACE_RECORDING_SESSION_NOT_STARTED,
	TRACE_RECORDING_SESSION_DROPPED_EVENTS,
	(See Note 2).
ranUeld (O)	RAN defined UE Id (see 3GPP TS 38.463 [25] and 38.473 [26])
	represented as of the UE (8 byte octet string. See Note 3.)
payloadSchemaURI (O)	URI identifying the schema to be used in order to decode the
	payload represented by a (String. See Note 4.)
vendorExtension (O)	Vendor-specific extension(s) represented by a (Arraylist of String.
	See Note 5.)
	<i>Reference</i> must be present for the Streaming Trace Records with
	e the payload carries data captured for a Trace Recording Session
and in administrative messa	ges related to a Trace Recording Session (e.g. "Trace Recording
Session Start" or "Trace Red	cording Session Stop").
NOTE 2: The <i>traceRecordTypeId</i> with	value "NORMAL" is used for Streaming Trace Records that do
not carry an administrative	message.
	·
NOTE 3: The <i>ranUeId</i> field is present	in the trace record header if it has been captured in the traced
signaling messages.	
	ot required for Streaming Trace Records with payload of zero-size,
or payload using common p	ayload format (e.g. used to convey Streaming Trace administrative
messages).	
C ,	
NOTE 5: The vendorExtension is typic	cally a generic list of key-value pairs.
• 1	· -

 Table 5.2.2.1 : Common fields in the streaming trace record header

5.2.3 Streaming Trace Record Payload

The streaming trace record payload carries the captured Trace data being reported by the MnS Producer to the MnS Consumer and comprises the fields defined in Table 5.2.3-1.

Trace Record Payload parameter name	Description		
payloadSize (O)	Size of payload, in bytes represented by a (64 bit integer. The		
	field may be omitted if the solution set specific		
	encoding/decoding has its own support for indicating the size.)		
payload (M)	Sequence of bytes representing the binary encoded data of the		
	specific trace recordArray of bytes. See Note 1.		
NOTE 1: For example, trace record content per clause 4 of the present document with schema indicated			
in the header field payloadSch	nemaURI required for decoding.		

Table 5.2.3.1 : Fields in the trace record payload

5.2.4 Streaming Trace administrative messages

5.2.4.1 Introduction

The following administrative messages are defined to for trace stream management purposes:

- Trace Session Start
- Trace Session Stop
- Trace Recording Session Start
- Trace Recording Session Stop
- Trace Stream Heartbeat
- Trace Recording Session Not Started
- Trace Recording Session Dropped Events

5.2.4.2 Trace Session Start administrative message

The Trace Session Start administrative message shall be used to convey the start of a Trace Session (see 3GPP TS 32.422 [3] for details). The Streaming Trace Record in this case may have zero-size payload. The value of the traceRecordTypeId field in the Streaming Trace Record Header is set to "TRACE_SESSION_START". The start trace session administrative message is not used for signalling based activation as there is no separate trigger for starting the session and the trace recording session.

5.2.4.3 Trace Session Stop administrative message

The Trace Session Stop administrative message shall be used to convey the stop of a Trace Session (see 3GPP TS 32.422 [3] for details). The Streaming Trace Record in this case may have zero-size payload. The value of the traceRecordTypeId field in the Streaming Trace Record Header is set to "TRACE_SESSION_STOP". The stop trace session administrative message is not used for signalling based activation as there is no separate trigger for stoping the session and the trace recording session.

5.2.4.3a Trace Recording Session Start administrative message

The Trace Recording Session Start administrative message shall be used to convey the start of a Trace Recording Session (see 3GPP TS 32.422 [3] for details). The Streaming Trace Record in this case may have zero-size payload. The value of the traceRecordTypeId field in the Streaming Trace Record Header is set to "TRACE_ RECORDING_SESSION_START".

5.2.4.3b Trace Recording Session Stop administrative message

The Trace Recording Session Stop administrative message shall be used to convey the stop of a Trace Recording Session (see 3GPP TS 32.422 [3] for details). The Streaming Trace Record in this case may have zero-size payload. The value of the traceRecordTypeId field in the Streaming Trace Record Header is set to "TRACE_ RECORDING_SESSION_STOP".

5.2.4.4 Trace Stream Heartbeat administrative message

The Trace Stream Heartbeat administrative message may be used in absence of the captured trace data and other administrative messages from the MnS Producer to the MnS Consumer. The message is intended to indicate that a streaming trace connection is alive and does not indicate whether there is an ongoing Trace Session or not.

Transport protocol level keep-alive mechanisms may be used as an alternative (e.g. use of Ping and Pong WebSocket frames in IETF RFC 6455 [40]) and are out of scope of the present document.

5.2.4.5 Trace Recording Session Not Started administrative message

The Trace Recording Session Not Started administrative message shall be used to convey that a trace recording session could not be started. For example, the number of simultaneous UE traces may be limited so that UE traces are not started when this limit is reached. It includes the detailed reason as string in the payload.

5.2.4.6 Trace Recording Session Dropped Events administrative message

The Trace Recording Session Dropped Events administrative message shall be used to convey the number of dropped trace records. The message provides indication that trace records are dropped from a particular trace recording session. It includes the number of trace records dropped in the payload.

5.2.5 Void

5.3 Void

Annex A (normative): Trace Report File Format

A.0 Introduction

This annex describes the format of trace or MDT result files. Those files are to be transferred from the network (NEs or EM) to the NM.

The following conditions have been considered for the definition of this file format:

- The trace data volume and trace duration is not predictable. Depending on the data retrieval and storage mechanisms, several consecutive trace result files could be generated for a single traced call. The file naming convention shall allow rebuilding the temporal file sequences.
- Since the files are transferred via a machine-machine interface, the files should be machine-readable using standard tools.
- The file format should be independent from the data transfer protocol used to carry the file from one system to another.
- The file format should be generic across UMTS and EPS systems.
- The file format should be flexible enough to support further trace data types and decoded IEs, as well as vendor specific trace data.

A.1 Parameter description and mapping table

The following table describes the XML trace file parameters.

Table : XML trace file parameters

XML element / XML attribute specification	Description
traceCollecFile	This is the top-level element. It identifies the file as a collection of trace or MDT data. This element includes:
	 a file header (element "fileHeader") the collection of trace data items (elements "traceRecSession").
fileHeader	This is the trace file header element. This element includes:
TITENEAGET	- a version indicator (attribute specification "fileFormatVersion")
	- the PLMN for the Participating Operator on who's behalf the Trace Session was performed
	(element "pOPLMN")
	- the vendor name of the sending network node (attribute specification "vendorName")
	- the name of the sending network node (attribute specification "fileSender elementDn")
	 the type of the sending network node (attribute specification "fileSender elementType")
	- a time stamp (attribute specification "traceCollec beginTime").
fileHeader	This attribute specification identifies the file format version applied by the sender. The format version
fileFormatVersion	defined in the present document shall be the abridged number and version of this 3GPP document
	(see below).
	The abridged number and version of a 3GPP document is constructed from its version specific full
	reference "3GPP [] (yyyy-mm)" by:
	- removing the leading "3GPP TS"
	- removing everything including and after the version third digit, representing editorial only
	changes, together with its preceding dot character
	- from the resulting string, removing leading and trailing white space, replacing every multi
	character white space by a single space character and changing the case of all characters
fileHeader pOPLMN	to uppercase. Optional element identifies the PLMN for the Participating Operator. This parameter can be used
TITEHEader por Link	when the node that is recording the data is shared between operators.
fileHeader vendorName	Optional attribute specification that has the following value part: vendor of the equipment that
	provided the trace file.
fileSender elementDn	Optional attribute specification that uniquely identifies the NE or EM that assembled this trace file,
	according to the definitions in 3GPP TS 32.300 [11].
fileSender elementType	Optional attribute specification that identifies type of the network node that generated the file. For
	MDT case, this attribute only has the type of "RNC" or ""eNodeB".
traceCollec beginTime	This attribute specification contains a timestamp that refers to the start of the first trace data that is
	stored in this file. It is a complete timestamp including day, time and delta UTC hour. E.g. "2001-
	09-11T09:30:47-05:00".
traceRecSession	Optional element that contains the traced data associated to a Trace Recording Session. It includes:
	- the DN prefix (attribute specification "dnPrefix")
	- the trace session identifier (element specification "traceSessionRef")
	- the trace recording session identifier (attribute specification "traceRecSessionRef")
	 the start time of the call (attribute specification "stime") the ue identifier (element "ue")
	 the traced messages (elements "msg") for trace or the UE measurements (elements "meas") for MDT
traceRecSession	Optional attribute specification that provides the DN prefix (see 3GPP TS 32.300 [11]).
dnPrefix	
traceSessionRef	This element provides a unique trace session identifier as described in 3GPP TS 32.421 [2]. Trace
	Reference is composed of MCC digits, MNC digits, and Trace ID where:
	 MCC is in BCD format, 3 digits in length (element specification "MCC")
	- MNC is in BCD format, 1 to 3 digits in length, with no filler digit for MNCs less than 3 digits
	(element specification "MNC")
	- Trace ID is in hexadecimal format, 6 digits in length, hex letters (A through F) are
	capitalized(element specification "TRACE_ID").
traceRecSession	Attribute specification that provides a unique trace recording session identifier as described in
traceRecSessionRef	3GPP TS 32.421 [2] and 3GPP TS 32.422 [3]. Trace Recording Session Reference is represented
	in hexadecimal format. No filler digits for hex numbers of less than four digits. All hex letters (A thru
	F) are capitalized.
	Optional attribute specification that provides the start time of the call.
traceRecSession stime	
traceRecSession stime ue	This element gives the ue identifier provided in trace activation messages. It includes:
	This element gives the ue identifier provided in trace activation messages. It includes:

XML element / XML attribute specification	Description
ue idType	Attribute specification that provides the ue identifier type (IMSI, IMEI (SV), TAC, or Public User Identity). For management based MDT, IMSI or IMEI(SV) can not be selected as ue idType.
ue idValue	Attribute specification that provides the ue identifier value, represented in decimal. This attribute is optional for management based MDT.
msg	This element contains the information associated to a traced message. This element will not be included if the file is from the MME for retrieving the IMSI/IMEI (SV) information. It includes: - the function name associated to the traced message (attribute specification "function") - the time difference with attribute specification "traceCollec beginTime" (attribute
	 specification "changeTime") a boolean value that indicates if the message is vendor specific (attribute specification "vendorSpecific")
	 the protocol message name (attribute specification "name") the NE initiator of the protocol message (element "initiator")
	 the NE target(s) of the protocol message (element "target") the encoded protocol message (element "rawMsg") the traced IEs, either simple (elements "ie") or complex (elements "ieGroup"), in any order
msg function	 This element is trace specific and not used for MDT. Attribute specification that provides the function name associated to the traced message (e.g. luu, lu CS, lub, Intra frequency measurement, Gb,). This attribute is trace specific and not used for MDT.
msg changeTime	Attribute specification that provides the time difference with attribute specification "traceCollec beginTime". It is expressed in number of seconds and milliseconds (nbsec.ms). This attribute is trace specific and not used for MDT.
msg vendorSpecific	Attribute specification whose value part is a boolean value that indicates if the message is vendor specific (true) or not (false). This attribute is trace specific and not used for MDT.
msg name	Attribute specification that provides the protocol message name. This attribute is trace specific and not used for MDT.
initiator	 Optional element that identifies the NE initiator of the protocol message. Each includes: the type of the network node that initiate the message (attribute specification "type") the LDN of NE initiator of the protocol message (element's content). The element's content may be empty in case the initiator is the sender or the mobile This element is trace specific and not used for MDT.
initiator type	Optional attribute specification that provides the type of the network node that initiate the message, e.g. "RNC", "SGSN". This element is trace specific and not used for MDT.
target	 Optional element that identifies the NE target(s) of the protocol message. It includes: the type of the network node that receive the message (attribute specification "type") the LDN or IP Address of NE target of the protocol message (element's content). The element's content may be empty in case the target is the sender or the mobile
target type	This element is trace specific and not used for MDT. Optional attribute specification that provides the type of the network node that receive the message, e.g. "RNC", "SGSN". This element is trace specific and not used for MDT.
NumOfTargets	Optional attribute specification that provides the number of targets that the message is sent to. This is populated ONLY if the Target is not explicitly specified and is useful when there are a large number of targets that the message is sent to. This attribute is trace specific and not used for MDT.
rawMsg	Optional element that contains the encoded protocol message. It includes: the protocol name associated to the event (attribute specification "protocol") the protocol version (attribute specification "version") the hexadecimal encoded form of the message (element's content) This element is available only if the trace depth is maximum.
rawMsg protocol	This attribute is trace specific and not used for MDT. Attribute specification that provides the protocol name associated to the event (e.g. "Ranap"). This attribute is trace specific and not used for MDT.
rawMsg version	Attribute specification that provides the protocol version. This attribute is trace specific and not used for MDT.
ieGroup	Optional element that contains a complex traced IE, i.e. an IE that contains other traced IEs. It includes: - the IE group name (attribute specification "name") - the IE group value (attribute specification "value") - zero or more traced IEs, either simple (elements "ie") or complex (elements "ieGroup"), in any order
1.0	This element is available only if the trace depth is medium or minimum. This attribute is trace specific and not used for MDT.
ieGroup name ieGroup value	Optional attribute specification that provides the IE group name (e.g. "RAB parameters"). Optional attribute specification that provides the IE group value when it exists (e.g. "RAB identificat"). This attribute is trace specific and not used for MDT
ie	identifier"). This attribute is trace specific and not used for MDT. Optional element that contains a simple traced IE, i.e. an IE decoded from the traced message. It includes: the IE name (attribute specification "name") the IE value (element's content) This element is available only if the trace depth is medium or minimum.
ie name	This attribute is trace specific and not used for MDT. Attribute specification that provides the IE name (e.g. "Minimum DL Power"). This attribute is trace
	specific and not used for MDT.

XML element / XML attribute specification	Description
meas	This element contains the information associated to a UE measurement in MDT task. It includes:
	- the measurement name (attribute specification "meas name")
	- the measurement value (element's content)
	This element is MDT specific and not used for trace.
meas name	Attribute specification that provides the IE name. The IEs are specified in the Trace Record for Immediate MDT measurements table. This attribute is MDT specific and not used for trace.
meas changeTime	Attribute specification that provides the time difference with attribute specification "traceCollec beginTime". It is expressed in number of seconds and milliseconds (nbsec.ms). This attribute is
	MDT specific and not used for trace.
meas vendorSpecific	Attribute specification whose value part is a boolean value that indicates if the measurement is vendor specific (true) or not (false). The vendor specific measurements are taken at eNB or RNC. This attribute is MDT specific and not used for trace.
target cell	Attribute identifies the serving cell that the UE measurement is taken. This attribute is MDT specific and not used for trace.
UE location	Optional attribute that identifies the UE location information when the measurement is taken. The IEs are specified in the Trace Record for UE location information table. This attribute is MDT specific and not used for trace.

A.2 XML file format definition

For encoding of the information content, XML (see Extensible Markup Language (XML) 1.0, W3C Recommendation [5], [6], [7], [8] and [9]) will be used. The XML schema contains the mark-up declarations that provide a grammar for the trace file format. The XML schema is defined below.

A.2.1 XML trace/MDT file diagram

The following figure A.2.1-1 describes the XML element structure of a trace/MDT XML file.

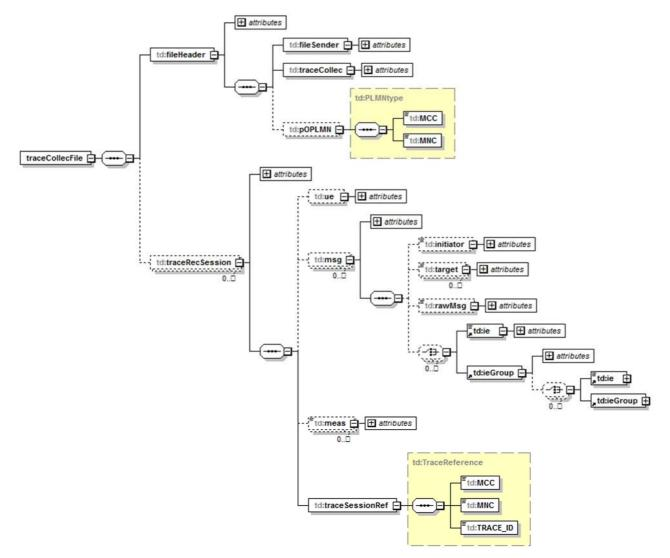


Figure A.2.1-1 : XML trace/MDT file diagram

NOTE: In case a trace only recording session, the elements/attributes (such as "meas") which are specific to MDT but not used for trace should be excluded from the file; In case a MDT only recording session, the elements/attributes (such as "msg") which are specific to trace but not used for MDT should be excluded from the file: In case of a combined trace and MDT recording session, all the elements/attributes are included in the file.

A.2.2 Trace data file XML schema

The following XML schema traceData.xsd is the schema for trace or MDT data XML files:

```
<?xml version="1.0" encoding="UTF-8"?>
<!--
 3GPP TS 32.423 Subscriber and Equipment Trace or MDT data definition and management
 Trace data file XML schema
 traceData.xsd
-->
<schema
 targetNamespace=
"http://www.3gpp.org/ftp/specs/archive/32_series/32.423#traceData"
 elementFormDefault="qualified"
 xmlns="http://www.w3.org/2001/XMLSchema"
 xmlns:td=
"http://www.3gpp.org/ftp/specs/archive/32_series/32.423#traceData"
<!-- XML types specific for Trace data file -->
<complexType name="TraceReference">
    <sequence>
        <element name="MCC" type="td:MCCtype"/>
        <element name="MNC" type="td:MNCtype"/>
        <element name="TRACE_ID" type="td:Trace_IDtype"/>
    </sequence>
</complexType>
    <simpleType name="traceRecSessionRef">
        <restriction base="hexBinary">
            <maxLength value="2"/>
        </restriction>
    </simpleType>
    <simpleType name="MCCtype">
        <restriction base="string">
           <pattern value="\d{3}"/>
        </restriction>
    </simpleType>
    <simpleType name="MNCtype">
        <restriction base="positiveInteger">
            <maxExclusive value="1000"/>
        </restriction>
    </simpleType>
    <complexType name="PLMNtype">
        <sequence>
            <element name="MCC" type="td:MCCtype"/>
            <element name="MNC" type="td:MNCtype"/>
    </sequence>
    </complexType>
    <simpleType name="Trace_IDtype">
    <restriction base=" hexBinary">
            <length value="3"/>
        </restriction>
    </simpleType>
    <!-- Trace data file root XML element -->
    <element name="traceCollecFile">
        <complexType>
            <sequence>
                <element name="fileHeader">
                    <complexType>
                         <sequence>
                             <element name="fileSender">
                                 <complexType>
                                     <attribute name="elementDn" type="string" use="optional"/>
                                     <attribute name="elementType" type="string" use="optional"/>
                                 </complexType>
                             </element>
                             <element name="traceCollec">
                                 <complexType>
                                     <attribute name="beginTime" type="dateTime" use="required"/>
                                 </complexType>
                             </element>
                             <element name="pOPLMN" type="td:PLMNtype" minOccurs="0" maxOccurs="1"/>
                         </sequence>
                         <attribute name="fileFormatVersion" type="string" use="required"/>
                         <attribute name="vendorName" type="string" use="optional"/>
                    </complexType>
                </element>
```

<element name="traceRecSession" minOccurs="0" maxOccurs="unbounded"> <complexType> <sequence> <element name="ue" minOccurs="0"> <complexType> <attribute name="idType" type="string" use="required" /> <attribute name="idValue" type="long" use="required"/> </complexType> </element> <!-- Element specific to trace data file --> <element name="msg" minOccurs="0" maxOccurs="unbounded"> <complexType> <sequence> <element name="initiator" minOccurs="0"> <complexType> <simpleContent> <extension base="string"> <attribute name="type" type="NCName" use="optional"/> </extension> </simpleContent> </complexType> </element> <element name="target" minOccurs="0" maxOccurs="unbounded"> <complexType> <simpleContent> <extension base="string"> <attribute name="type" type="NCName" use="optional"/> </extension> </simpleContent> </complexType> </element> <element name="rawMsg" minOccurs="0"> <complexType> <simpleContent> <extension base="hexBinary"> <attribute name="protocol" type="string" use="required"/> <attribute name="version" type="string" use="required"/> <attribute name="NumOfTargets" type="integer" use="optional"/> </extension> </simpleContent> </complexType> </element> <choice minOccurs="0" maxOccurs="unbounded"> <element ref="td:ie"/> <element ref="td:ieGroup"/> </choice> </sequence> <attribute name="function" type="string" use="required"/> <attribute name="name" type="string" use="required"/>
<attribute name="changeTime" type="float" use="required"/> <attribute name="vendorSpecific" type="boolean" use="required"/> </complexType> </element> <!-- Element specific to MDT data file --> <element name="meas" minOccurs="0" maxOccurs="unbounded"> <complexType> <simpleContent> <extension base="string"> <attribute name="name" type="string" use="required"/> <attribute name="changeTime" type="float" use="required"/> <attribute name="vendorSpecific" type="boolean" use="required"/> <attribute name="targetCell" type="string" use="required"/> <attribute name="ueLocation" type="string" use="optional"/> </extension> </simpleContent> </complexType> </element> <element name="traceSessionRef" type="td:TraceReference"/> </sequence> <attribute name="dnPrefix" type="string" use="optional"/> <attribute name="traceRecSessionRef" type="td:traceRecSessionRef"</pre>

use="required"/>

3GPP TS 32.423 version 16.4.0 Release 16

100

```
<attribute name="stime" type="dateTime" use="optional"/>
                    </complexType>
               </element>
           </sequence>
        </complexType>
   </element>
   <!-- Additional supporting XML elements -->
   <element name="ieGroup">
        <complexType>
           <choice minOccurs="0" maxOccurs="unbounded">
               <element ref="td:ie"/>
               <element ref="td:ieGroup"/>
           </choice>
            <attribute name="name" type="string" use="optional"/>
           <attribute name="value" type="string" use="optional"/>
        </complexType>
   </element>
   <element name="ie">
        <complexType>
           <simpleContent>
               <extension base="string">
           <attribute name="name" type="string" use="required"/>
           </extension>
           </simpleContent>
        </complexType>
   </element>
</schema>
```

Annex B (normative): Trace Report File Conventions and Transfer Procedure

B.0 Introduction

This annex describes naming conventions of files containing trace results and the procedure to transfer these files from the network to the NM.

B.1 File naming convention

The following convention shall be applied for trace result file naming:

<Type><Startdate>.<Starttime>-<SenderType>.<SenderName>.[<TraceReference>].[<TraceRecordingSessionRef>]

- 1) The Type field indicates if the file contains trace data for single or multiple calls, where:
 - "A" means single Trace Recording Session, single sender NE;
 - "B" means multiple Trace Recording Sessions, single sender NE;
 - "C" means IMSI/IMEI (SV) information for cell traffic trace or IMEI-TAC if area based MDT trace is involved (3GPP TS 32.422 [3] clause 4.4).
- 2) The Startdate field indicates the date of the first record in the trace file. The Startdate field is of the form YYYYMMDD, where:
 - YYYY is the year in four-digit notation;
 - MM is the month in two digit notation (01 12);
 - DD is the day in two digit notation (01 31).
- 3) The Starttime field indicates the time of the first record in the trace file. The Starttime field is of the form HHMMSSshhmm, where:
 - HH is the two digit hour of the day (local time), based on 24 hour clock (00 23);
 - MM is the two digit minute of the hour (local time) (00-59);
 - SS is the two digit second of the minute (local time) (00 59);
 - s is the sign of the local time differential from UTC (+ or -), in case the time differential to UTC is 0 then the sign may be arbitrarily set to "+" or "-";
 - hh is the two digit number of hours of the local time differential from UTC (00-23);
 - mm is the two digit number of minutes of the local time differential from UTC (00-59).
- 4) SenderType field is the type of NE defined by IOC attribute managedElementType in 3GPP TS 32.622 [12] that recorded and sent the trace file; SenderName field is the identifier of the NE that recorded and sent the trace file.
- 5) TraceRecordingSessionReference field is set only if the type field is A, and is represented in hexa-decimal format. TraceRecordingSessionReference is a 4 digit hexadecimal number and will not include filler digits for values less than 4 digits in length. All hexadecimal letters (A thru F) are capitalized.
- 6) TraceReference field is set if the type field is A. For type B the Trace Reference is optional and will be used when one trace file is created per trace session with multiple trace recording session. Trace Reference is represented in hexadecimal format. Trace Reference as defined in 3GPP TS 32.422 [3] is composed of PLMN ID (MCC, MNC) and Trace ID. The PLMN identity consists of 3 digits for MCC followed by either a filler digit plus 2 digits from MNC (in case of 2 digit MNC) or 3 digits from MNC (in case of a 3 digit MNC). MCC and MNC are in BCD format.

Example: If MCC: 405, MNC: 139

octet 1: 0x04 (MCC digit 2, MCC digit 1)

octet 2: 0x15 (MNC digit 1, MCC digit 3)

octet 3: 0x93 (MNC digit 3, MNC digit 2)

Also if the MNC is 2 digits (MCC: 405 and MNC 39)

octet 1: 0x04 (MCC digit 2, MCC digit 1)

octet 2: 0xF5 (MNC digit 1, MCC digit 3)

octet 3: 0x93 (MNC digit 3, MNC digit 2)

7) Trace Reference is set if the type field is C.

See bullet 6 above for details regarding the representation of the Trace Reference.Some examples describing file naming convention:

1) file name: A20090928.231500+0200-MME.MME5. 13F23200056.125,

meaning: file produced by MME< MME5> on September 28, 2009, first trace record at 23:15:00 local time with a time differential of +2 hours against UTC. The file contains trace data for the Trace Session with the Trace reference 13F232000056 (where MCC is 312, MNC is 23, and Trace ID is 000056, all in hexadecimal format) and for the Trace Recording Session with the reference 125.

2) file name: B20030115.170000-0300-RNC.RNC02,

meaning: file produced by RNC<RNC02> on January 15, 2003, first trace record at 17:00:00 local time with a time differential of -3 hours against UTC. The file contains trace data for several Trace Recording Sessions.

3) file name: B20030115.170000-0300-RNC.RNC02. 4358070034D7,

meaning: file produced by RNC<RNC02> on January 15, 2003, first trace record at 17:00:00 local time with a time differential of -3 hours against UTC. The file contains trace 4358070034D7 (where MCC is 348, MNC is 570, and Trace ID is 0034D7) data for Trace reference and several Trace Recording Sessions.

4) file name C20030115.170000-0300-MME.MME02. 26F452550021

Meaning: file produced by MME<MME02> on January 15, 2003, first trace record at 17:00:00 local time with a time differential of -3 hours against UTC. The file contains IMSI/IMEI (SV) or IMEI-TAC information for one or more UEs traced at eNB with Trace Reference26F452550021 (where MCC is 624, MNC is 25, and Trace ID is 550021).

B.2 File transfer

- Data retrieval and storage mechanisms are vendor specific.
- There is no constraint on data retrieval periodicity.

Annex C (informative): Trace Functional Architecture: Reporting

C.1 Figure of Trace Reporting

The following represents the trace reporting procedures.

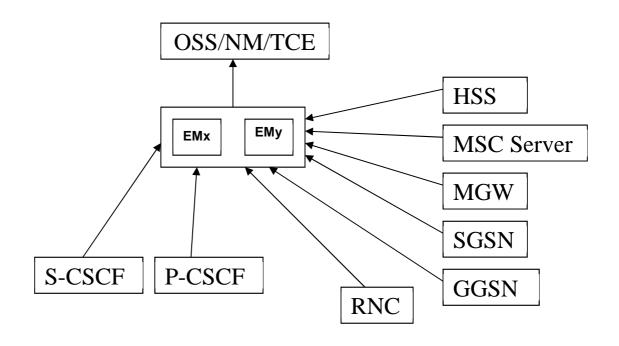


Figure C.1.1: Trace Reporting in System context A

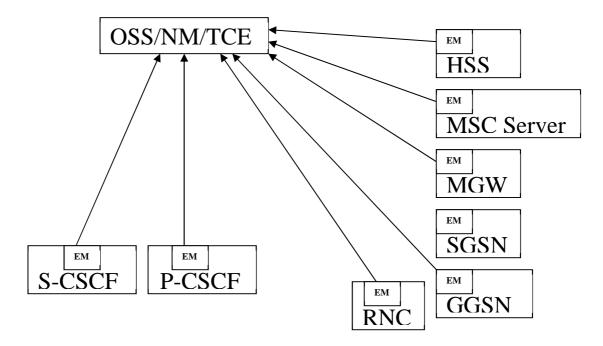


Figure C.1.2: Trace Reporting in System Context B

Annex D (informative): Examples of trace files

<?xml version="1.0" encoding="UTF-8"?>

D.1 Examples of trace XML file

D.1.1 Example of XML trace file with the maximum level of details

```
<traceCollecFile xmlns="http://www.3gpp.org/ftp/specs/archive/32_series/32.423#traceData"
xmlns:xsi="http://www.w3.org/2001/XMLSchema-instance"
xsi:schemaLocation="http://www.3gpp.org/ftp/specs/archive/32_series/32.423#traceData
http://www.3gpp.org/ftp/specs/archive/32_series/32423#traceData">
<fileHeader fileFormatVersion="32.423 V6.0" vendorName="Company NN">
        <pOPLMN>
            <MCC>460</MCC>
            <MNC>10</MNC>
        </pOPLMN>
        <fileSender elementDn="DC=al.companyNN.com,SubNetwork=1, ManagedElement=RNC-1"</pre>
elementType="RNC"/
        <traceCollec beginTime="2001-09-11T09:30:47-05:00"/>
    </fileHeader>
    <traceRecSession dnPrefix="DC=al.companyNN.com,SubNetwork=1" traceRecSessionRef=" A1"</pre>
stime="2001-09-11T09:30:47-05:00">
        <ue idType="IMSI" idValue="32795"/>
        <msg function="Iub" name="Radio LinkSetup Request" changeTime="0.005"
vendorSpecific="false">
            <target type="Cell">SubNetwork=1,ManagedElement=Cell-1</target>
            <rawMsg protocol="Nbap" version="001">A9FD64E12C</rawMsg>
        </msq>
        <traceSessionRef>
            <MCC>460</MCC>
            <MNC>10</MNC>
            <TRACE_ID>000122</TRACE_ID>
        </traceSessionRef>
    </traceRecSession>
</traceCollecFile>
An additional example added;
<?xml version="1.0" encoding="UTF-8"?>
<traceCollecFile xmlns="http://www.3gpp.org/ftp/specs/archive/32_series/32.423#traceData"
xmlns:xsi="http://www.w3.org/2001/XMLSchema-instance"
xsi:schemaLocation="http://www.3gpp.org/ftp/specs/archive/32_series/32.423#traceData
http://www.3qpp.org/ftp/specs/archive/32 series/32423#traceData">
<fileHeader fileFormatVersion="32.423 V9.0" vendorName="Company NN">
        <pOPLMN>
            <MCC>460</MCC>
            <MNC>10</MNC>
        </more </
        <fileSender elementDn="DC=al.companyNN.com,SubNetwork=1, ManagedElement=MME-1 "</pre>
elementType="MME"/>
        <traceCollec beginTime="2001-09-11T09:30:47-05:00"/>
    </fileHeader>
    <traceRecSession dnPrefix="DC=al.companyNN.com,SubNetwork=1" traceRecSessionRef=" B2"</pre>
stime="2001-09-11T09:30:47-05:00">
        <ue idType="IMSI" idValue="32795"/>
        <msg function="SIAP" name="Handover Request" changeTime="0.005" vendorSpecific="false">
            <target type="Cell">SubNetwork=1, ManagedElement=Cell-1</target>
            <target type="Cell">SubNetwork=1,ManagedElement=Cell-2</target>
            <target type="Cell">123.222.213.5 </target>
            <rawMsg protocol="SIAP" version="001" NumOfTargets="3">A9FD64E12C</rawMsg>
        </msq>
        <traceSessionRef>
            <MCC>460</MCC>
            <MNC>10</MNC>
            <TRACE_ID>000122</TRACE_ID>
        </traceSessionRef>
    </traceRecSession>
</traceCollecFile >
```

D.1.2 Example of XML trace file with the minimum level of details

```
<?xml version="1.0" encoding="UTF-8"?>
<traceCollecFile xmlns="http://www.3gpp.org/ftp/specs/archive/32_series/32.423#traceData"
xmlns:xsi="http://www.w3.org/2001/XMLSchema-instance"
xsi:schemaLocation="http://www.3gpp.org/ftp/specs/archive/32_series/32.423#traceData
http://www.3gpp.org/ftp/specs/archive/32_series/32.423#traceData">
    <fileHeader fileFormatVersion="32.423 V6.0" vendorName="Company NN">
        <pOPLMN>
            <MCC>460</MCC>
            <MNC>10</MNC>
        </MJ40q/>>
        <fileSender elementDn="DC=al.companyNN.com,SubNetwork=1, ManagedElement=RNC-1"</pre>
elementType="RNC"/>
        <traceCollec beginTime="2001-09-11T09:30:47-05:00"/>
    </fileHeader>
    <traceRecSession dnPrefix="DC=al.companyNN.com,SubNetwork=1" traceRecSessionRef="C3"
stime="2001-09-11T09:30:47-05:00">
        <ue idType="IMSI" idValue="32795"/>
        <msg function="Iub" name="Radio Link Setup Request" changeTime="0.005"
vendorSpecific="false">
            <target type="Cell">SubNetwork=1,ManagedElement=Cell-1</target>
            <ie name="UL Scrambling Code">54</ie>
            <ie name="UL SIR Target">17.3</ie>
            <ie name="Min UL Channelisation Code Length">8</ie>
            <ie name="Poncture Limit">2</ie>
            <ieGroup name="RadioLink" value="1">
                <ie name="DL Scrambling Code">1</ie>
                <ie name="DL Channelisation Code Number">15</ie>
                <ie name="Maximum DL Power">9.3</ie>
                <ie name="Minimum DL Power">-10.1</ie>
            </ieGroup>
        </msq>
        <msg function="IuPs" name="RAB Assignment Response" changeTime="0.010"</pre>
vendorSpecific="false">
            <ieGroup name="RAB" value="1">
                <ieGroup name="RAB Failed To Setup Or Modify">
                    <ie name="cause">2</ie>
                </ieGroup>
            </ieGroup>
        </msa>
        <traceSessionRef>
            <MCC>460</MCC>
            <MNC>10</MNC>
            <TRACE_ID>000130</TRACE_ID>
        </traceSessionRef>
    </traceRecSession>
</traceCollecFile>
```

D.1.3 Example of XML trace file for IMSI information from the MME

```
<?xml version="1.0" encoding="UTF-8"?>
<traceCollecFile xmlns=http://www.3gpp.org/ftp/specs/archive/32_series/32.423#traceData
xmlns:xsi="http://www.w3.org/2001/XMLSchema-instance"
xsi:schemaLocation="http://www.3gpp.org/ftp/specs/archive/32_series/32.423#traceData
http://www.3gpp.org/ftp/specs/archive/32_series/32423#traceData">
<fileHeader fileFormatVersion="32.423 V8.0" vendorName="Company NN">
        <pOPLMN>
            <MCC>460</MCC>
            <MNC>10</MNC>
        <fileSender elementDn="DC=al.companyNN.com,SubNetwork=1, ManagedElement=MME"</pre>
elementType="MME"/>
        <traceCollec beginTime="2001-09-11T09:30:47-05:00"/>
</fileHeader>
<traceRecSession dnPrefix="DC=al.companyNN.com,SubNetwork=1" traceRecSessionRef=" A1" stime="2001-</pre>
09-11T09:30:47-05:00">
        <ue idType="IMSI" idValue="32795"/>
        <traceSessionRef>
            <MCC>460</MCC>
            <MNC>10</MNC>
            <TRACE_ID>000130</TRACE_ID>
        </traceSessionRef>
</traceRecSession>
<traceRecSession dnPrefix="DC=al.companyNN.com,SubNetwork=1" traceRecSessionRef=" B2" stime="2001-</pre>
09-11T09:30:47-05:00">
        <ue idType="IMSI" idValue="12345"/>
```

<traceSessionRef> <MCC>460</MCC> <MNC>10</MNC> <TRACE_ID>000150</TRACE_ID> </traceSessionRef> </traceRecSession> </traceCollecFile>

D.1.4 Example of MDT XML file

```
<?xml version="1.0" encoding="UTF-8"?>
<traceCollecFile xmlns="http://www.3qpp.org/ftp/specs/archive/32_series/32.423#traceData"
xmlns:xsi="http://www.w3.org/2001/XMLSchema-instance"
xsi:schemaLocation="http://www.3gpp.org/ftp/specs/archive/32_series/32.423#traceData
http://www.3gpp.org/ftp/specs/archive/32_series/32.423#traceData">
    <fileHeader fileFormatVersion="32.423 V6.0" vendorName="Company NN">
        <pOPLMN>
            <MCC>460</MCC>
            <MNC>10</MNC>
        </poplms>
        <fileSender elementDn="DC=al.companyNN.com,SubNetwork=1, ManagedElement=RNC-1"
elementType="RNC"/>
        <traceCollec beginTime="2001-09-11T09:30:47-05:00"/>
    </fileHeader>
    <traceRecSession dnPrefix="DC=al.companyNN.com,SubNetwork=1" traceRecSessionRef=" Al",</pre>
stime="2001-09-11T09:30:47-05:00">
        <ue idType="IMSI" idValue="32795"/>
        <meas name="RSRP" changeTime="0.005" vendorSpecific="false" targetCell="Cell-1"> 97 </meas>
        <meas name="RSRQ" changeTime="0.010" vendorSpecific="false" targetCell="Cell-2"> 34 </meas>
        <meas name="Power Headroom" changeTime="0.015" vendorSpecific="false" targetCell="Cell-1"> 5
</meas>
        <traceSessionRef>
            <MCC>460</MCC>
            <MNC>10</MNC>
            <TRACE_ID>000150</TRACE_ID>
        </traceSessionRef>
    </traceRecSession>
</traceCollecFile>
```

Annex E (informative): Void Annex F (Informative): Void

Annex G (normative): Trace Record Protocol Buffer (GPB)

G.1 Transport Protocol Payload Format

The payload of one transport protocol message can carry one or more streaming trace records as specified in clause 5.1. For GPB streaming trace payload, the overall encoding format shall adhere to the following rules:

- Each streaming trace record is encoded as a single TraceRecord GPBv3 message following the schema in clause G.Y.
- Each TraceRecord message is preceded by a length field indicating the size in bytes of the following GPB message. This length field is encoded using the GPB 'varint' wire format.
- If the transport message payload includes multiple trace records, the length field for the next TraceRecord
 message shall immediately follow the preceding message.
- No extra padding (unused bytes) is allowed anywhere in the transport message payload.
- NOTE: The total length of the transport message payload is assumed to be available but encoding of this value is specific to the transport protocol in use.

G.2 Trace Record Protocol Buffer (GPB) definitions

Normative GPB Trace Record schema, defined per clause 5.2:

```
syntax = "proto3";
/* Trace Record per 3GPP 32.423 specification.
 * v16
 * /
enum TraceRecordType {
    NORMAL = 0;
    TRACE SESSION START = 1;
    TRACE_SESSION_STOP = 2;
    TRACE_RECORDING_SESSION_START = 3;
    TRACE_RECORDING_SESSION_STOP = 4;
    TRACE_STREAM_HEARTBEAT = 5;
    TRACE_RECORDING_SESSION_DROPPED_EVENTS = 6;
    TRACE_RECORDING_SESSION_NOT_STARTED = 7
  }
message TraceRecordHeader {
  int64 time_stamp = 1;
  string nf_instance_id = 2;
  string nf_type = 3;
  bytes trace_reference = 4;
  bytes trace_recording_session_ref = 5;
  TraceRecordType trace_rec_type_id = 6;
  bytes ran_ue_id = 7;
  string payload_schema_uri = 8;
  map<string, string> vendor_extension = 9;
}
message TraceSessionStart {
  map<string, string> vendor_extension = 1;
}
message TraceSessionStop {
 map<string, string> vendor_extension = 1;
}
```

```
message TraceRecordingSessionStart {
map<string, string> vendor_extension = 1;
}
message TraceRecordingSessionStop {
 map<string, string> vendor_extension = 1;
}
message TraceStreamHeartbeat {
 map<string, string> vendor_extension = 1;
}
message TraceRecordingSessionDroppedEvents {
 int64 number_of_dropped_events = 1;
  map<string, string> vendor_extension = 2;
}
message TraceRecordingSessionNotStarted {
  string reason = 1;
  map<string, string> vendor_extension = 2;
}
message CommonTracePayload {
  oneof record_payload {
   TraceSessionStart trace_session_start = 1;
    TraceSessionStop trace_session_stop = 2;
    TraceRecordingSessionStart trace_recording_session_start = 3;
    TraceRecordingSessionStop trace_recording_session_stop = 4;
    TraceStreamHeartbeat trace_stream_heartbeat = 5;
    TraceRecordingSessionDroppedEvents trace_recording_session_dropped_events = 6;
   TraceRecordingSessionNotStarted trace_recording_session_not_started = 7;
  }
}
message TraceRecord {
  TraceRecordHeader header = 1;
  bytespayload = 2;
}
```

Annex H (informative): Examples of Protocol Buffer (GPB) encoded Streaming Trace administrative messages

The following examples illustrate the use of Prococol Buffer encoding for Streaming Trace administrative messages according to the definitions in clause 5.2.4.

The examples are in compact GPB format, using the schema defined in Annex G.

Example 1, Decoded Trace Session start message:

```
TraceRecord {
    header {
        time_stamp: 1584103023591,
        nf_instance_id: NETWORK_MANAGED_ELEMENT_ID,
        nf_type: RadioNode,
        trace_reference: ''H,
        trace_recording_session_reference: ''H,
        trace_rec_type_id: TRACE_SESSION_START,
        ran_ue_id: ''H,
    },
    payload: ''H
},
CommonTracePayload
```

Example 2, Decoded Trace Session stop message:

}

```
TraceRecord {
   header {
      time_stamp: 158415623591,
      nf_instance_id: NETWORK_MANAGED_ELEMENT_ID,
     nf_type: RadioNode,
      trace_reference: ''H,
      trace_recording_session_reference: ''H,
      trace_rec_type_id: TRACE_SESSION_STOP,
      ran_ue_id: ''H,
    },
   payload: 'OA 01 09 11'H
  },
  CommonTracePayload
    trace_session_stop
                       {
    }
  }
```

Example 3, Decoded Trace Recording Session Dropped Events message:

```
TraceRecord {
   header {
      time_stamp: 1584103023591,
      nf_instance_id: NETWORK_MANAGED_ELEMENT_ID,
     nf_type: RadioNode,
     trace_reference: ''H,
      trace_recording_session_reference: ''H,
      trace_rec_type_id: TRACE_RECORDING_SESSION_DROPPED_EVENTS,
     ran_ue_id: ''H,
    },
   payload: 'OA'H
  },
  CommonTracePayload {
   trace_recording_session_dropped_events {
number_of dropped_events: 6
    }
  }
```

Annex I (informative): Change history

Change history								
Date		TSG Doc.	CR	Rev			Old	New
		SP-050623	0004	1	Clarify Trace Messages for FDD and TDD modes	В		7.0.0
		SP-050690	0007		Differentiate Trace Contents for FDD and TDD	В		7.1.0
		SP-050709	8000		Remove SFN-SFN observed time difference - Align with 25.331	A	7.0.0	7.1.0
		SP-050709	0009		Correction to name space URI A		7.0.0	7.1.0
Jun 2006	SA_32	SP-060258	0011		Correction for compilation errors of schema and addition of the missing link	A	7.1.0	7.2.0
Sep 2006	SA 33	SP-060533	0013		Correct UTRA Carrier RSSI for trace contents- Align with RAN2's 25.331	Δ	7.2.0	7.3.0
			0015		Correct CFN-SFN observed time difference for trace IE - Align with	A	7.2.0	7.3.0
000 2000	0/1_00	0. 000000	0010		RAN2's 25.331		1.2.0	1.0.0
Sep 2006	SA_33	SP-060552	0016		Add Trace IEs to differentiate UARFCN for FDD and TDD - Align with	С	7.2.0	7.3.0
					RAN2's 25.331			
		SP-060552	0018		Correction in XML schema and examples	F	7.2.0	7.3.0
		SP-060728	0019		Correct the errors in figure and examples	F		7.4.0
		SP-090207	0020		Constraint of the presence for the "ue" element	F	7.4.0	8.0.0
		SP-090207	0021		Adding PGW trace record content	В	7.4.0	8.0.0
Mar 2009	SA_43	SP-090207	0022		Alignment with 32.421 and 32.422. Introduction medium and minimum	В	7.4.0	8.0.0
Max 2000	CA 40	CD 000007	0000		trace dept IEs for the GTP and S1AP protools in MME	6	740	0.0.0
		SP-090207	0023		Alignment with 32.421 and 32.422. Introduction of E-UTRAN	B F	7.4.0	8.0.0
Jun 2009	SA_44	SP-090289	0024		Alignment with 32.421 and 32.422 - Introduction medium and minimum trace depth IEs in MME.	F	8.0.0	8.1.0
Jun 2009	SA 44	SP-090289	0025		Add missing SGW Trace Record content	F	8.0.0	8.1.0
		SP-090289	0025		Add missing PGW Trace Record content for Gx and S6b interfaces	F	8.0.0	8.1.0
		SP-090289	0020		Alignment with 32.421 and 32.422 - Introduction medium and minimum	F	8.0.0	8.1.0
Juli 2003	57_44	51-030203	0027		trace dept IEs for NAS in MME.	1	0.0.0	0.1.0
Sep 2009	SA 45	SP-090534			Correction in TS 32.423 Trace Depth requirements for MME, SGW and			
000 2000	0/(_10	0. 000001	0028		PGW	F	8.1.0	8.2.0
Sep 2009	SA 45	SP-090534	0030		Unable to uniquely identify file name when one file per UE trace	F	8.1.0	8.2.0
		SP-090534			Added a file format and example for sending the IMSI/IMEI (SV)			
			0031		information from the MME	F	8.1.0	8.2.0
Sep 2009	SA-45	SP-090542	0029		Correction on XML file format for Trace failure notification	F	8.2.0	9.0.0
		SP-090719	0032		Clarify Trace Reference and Trace Recording Session Reference format	F	9.0.0	9.1.0
Jan 2010					Removal of track changes		9.1.0	9.1.1
Mar 2010	SA-47	SP-100034	0034		Align with 32.421 and 33.401	А	9.1.1	9.2.0
Sep 2010	SA-49	SP-100487	0039		Correcting references	А	9.2.0	9.3.0
Sep 2010	SA-49	SP-100489	0036		Add Diameter in HSS Trace Record Content	В	9.2.0	9.3.0
Sep 2010	SA-49	SP-100488	0035		Correct call trace file format to allow multiple targets	F	9.3.0	10.0.0
Dec 2010	SA-50	SP-100833			Add trace Record Content in MME trace and SGSN trace - Align with			
			0040	1	32.421 and 32.422	С	10.0.0	10.1.0
Dec 2010	SA-50	SP-100858			Correcting the Trace Reference definition - Align with RAN3 TS 36.423,			
5	<u></u>	0.5. (0.0.0.0	0042		36.413	A		10.1.0
		SP-100833	0043		Adding the S6a trace interface for HSS	В	10.0.0	10.1.0
Dec 2010	SA-50	SP-100833	0044		Correcting the Identification of IMS Subscriber Tracing - Align with	-	10.0.0	10.1.0
Dec 2010	SA 50	SP-100831	0044		32.421 Add missing interfaces S3, S4 and S6d trace record contents of SGSN -	F	10.0.0	10.1.0
Dec 2010	3A-50	3F-100631	0047		Align with 32.422	А	10.0.0	10.1.0
Mar 2011	SA-51	SP-110095	0047		Addition of trace Record Content of EIR Trace	B		10.2.0
		SP-110292	0045	1	Applying trace data file to MDT data format	В		10.3.0
		SP-110715	0000		Correcting the description of meas vendorSpecific attribute in the XML	D	10.2.0	10.0.0
000 2011	0/104		0054		trace file	F	10.3.0	10.4.0
Dec 2011	SA-54	SP-110716	0047		Clarification of eNB ID in E-UTRAN Trace Record	В	10.4.0	11.0.0
		SP-110716			Rel11 CR to 32423 Update the trace record content for Uu and X2			
			0053		interfaces	С	10.4.0	11.0.0
March	SA55	SP-120053						
2012			0058	1	Correct IMSI retrieval file to include MDT anonymization info	А	11.0.0	11.1.0
March	SA-55	SP-120044						
2012			0061	1	Modify E-UTRAN Trace Record Content	А		11.1.0
Sep-2012	SA-57	SP-120627	0064	1	Reference list correction to align with the corrected TS 29.212 title	F	11.1.0	11.2.0
		SP-120783		Ι.	Correction of inconsistent specification of data type for Trace Recording	_		
		0.0	0065	1	Session Reference Length (TRSR)	F		
Dic-2012	SA-58	SP-120796	0066	1	Specifying trace record content for immediate MDT measurements	В	11.2.0	11.3.0
		SP-120796	0067	-	Add RCEF in Uu interface trace	С	ł	
Max 0040	04.50	SP-120795	0068	1	Correction on the scope and reference related to MDT	ΨL	44.0.0	44.4.0
	SA-59	SP-130057	0069	-	RCEF reporting in UMTS	F	11.3.0	11.4.0
June-	SA-60	SP-130265	0072	1	Correct trace file name format	A	11.4.0	11.5.0
2013 Sep-2013		SP-130304	0073	2	Correct the XML shcema for MDT data	F		
Sen-2013		SP-130432	0075	2		A		11.6.0
					Corrections of Trace Session identifier	A	11160	11.7.0
Mar-2014			0079	1		<i>/</i> \	11.0.0	
Mar-2014		SP-140029 SP-140344		1	Corrections on the trace record content for immediate MDT			
Mar-2014 Jun-2014	SA-64		0079	- 1		F	11.7.0	11.8.0 12.0.0

Dec-2014	SA-66	SP-140798	0093	1	Remove characters in the Trace file name	F		
		SP-140800	0094	1	Introduction of network sharing.	В	12.0.0	12.1.0
Jan 2016					Update to Rel-13 (MCC)		12.1.0	13.0.0

	Change history								
Date	Meeting	TDoc	CR	Rev	Cat	Subject/Comment	New version		
2017-03	SA#75					Promotion to Release 14 without technical change	14.0.0		
2018-06	SA#80	SP-180434	0095	-	В	Add support for 5G Trace	15.0.0		
2019-06	SA#84	SP-190385	0097	1	F	Update Trace Record Content to reflect the NR NRM in 28.541 for NSA support	15.1.0		
2020-03	SA#87E	SP-200165	0099	1	F	Add missing MDT trace record for LTE measurements	15.2.0		
2020-03	SA#87E	SP-200173	0100	1	В	Add MDT trace record for NR measurements	16.0.0		
2020-03	SA#87E	SP-200175	0101	1	В	Add streaming format for Trace Record Reporting	16.0.0		
2020-07	SA#88E	SP-200488	0112	-	Α	clean up of the editor notes	16.1.0		
2020-07	SA#88E	SP-200485	0113	1	F	Adding SINR measurement in M1 for Immediate MDT	16.1.0		
2020-07	SA#88E	SP-200483	0115	1	F	Correction of the Trace streaming format definitions	16.1.0		
2020-09	SA#89e	SP-200723	0116	-	F	Add support for new administration messages when streaming trace data	16.2.0		
2020-12	SA#90e	SP-201074	0117	-	F	Correct streaming trace record concept figure	16.3.0		
2020-12	SA#90e	SP-201063	0118	-	F	Fix inconsistencies in NR positioning method	16.3.0		
2021-03	SA#91e	SP-210168	0120	-	F	Correct trace record information for immediate MDT measurement in NR	16.4.0		

History

	Document history						
V16.1.0	August 2020	Publication					
V16.2.0	November 2020	Publication					
V16.3.0	January 2021	Publication					
V16.4.0	April 2021	Publication					