## ETSI TS 138 425 V15.5.0 (2019-05)



5G; NG-RAN; NR user plane protocol (3GPP TS 38.425 version 15.5.0 Release 15)



# Reference RTS/TSGR-0338425vf50 Keywords 5G

#### **ETSI**

650 Route des Lucioles F-06921 Sophia Antipolis Cedex - FRANCE

Tel.: +33 4 92 94 42 00 Fax: +33 4 93 65 47 16

Siret N° 348 623 562 00017 - NAF 742 C Association à but non lucratif enregistrée à la Sous-Préfecture de Grasse (06) N° 7803/88

#### Important notice

The present document can be downloaded from: <u>http://www.etsi.org/standards-search</u>

The present document may be made available in electronic versions and/or in print. The content of any electronic and/or print versions of the present document shall not be modified without the prior written authorization of ETSI. In case of any existing or perceived difference in contents between such versions and/or in print, the prevailing version of an ETSI deliverable is the one made publicly available in PDF format at <a href="https://www.etsi.org/deliver">www.etsi.org/deliver</a>.

Users of the present document should be aware that the document may be subject to revision or change of status.

Information on the current status of this and other ETSI documents is available at <a href="https://portal.etsi.org/TB/ETSIDeliverableStatus.aspx">https://portal.etsi.org/TB/ETSIDeliverableStatus.aspx</a>

If you find errors in the present document, please send your comment to one of the following services: https://portal.etsi.org/People/CommiteeSupportStaff.aspx

#### **Copyright Notification**

No part may be reproduced or utilized in any form or by any means, electronic or mechanical, including photocopying and microfilm except as authorized by written permission of ETSI.

The content of the PDF version shall not be modified without the written authorization of ETSI.

The copyright and the foregoing restriction extend to reproduction in all media.

© ETSI 2019. All rights reserved.

**DECT**<sup>TM</sup>, **PLUGTESTS**<sup>TM</sup>, **UMTS**<sup>TM</sup> and the ETSI logo are trademarks of ETSI registered for the benefit of its Members. **3GPP**<sup>TM</sup> and **LTE**<sup>TM</sup> are trademarks of ETSI registered for the benefit of its Members and of the 3GPP Organizational Partners.

oneM2M<sup>™</sup> logo is a trademark of ETSI registered for the benefit of its Members and of the oneM2M Partners.

GSM® and the GSM logo are trademarks registered and owned by the GSM Association.

## Intellectual Property Rights

#### **Essential patents**

IPRs essential or potentially essential to normative deliverables may have been declared to ETSI. The information pertaining to these essential IPRs, if any, is publicly available for **ETSI members and non-members**, and can be found in ETSI SR 000 314: "Intellectual Property Rights (IPRs); Essential, or potentially Essential, IPRs notified to ETSI in respect of ETSI standards", which is available from the ETSI Secretariat. Latest updates are available on the ETSI Web server (https://ipr.etsi.org/).

Pursuant to the ETSI IPR Policy, no investigation, including IPR searches, has been carried out by ETSI. No guarantee can be given as to the existence of other IPRs not referenced in ETSI SR 000 314 (or the updates on the ETSI Web server) which are, or may be, or may become, essential to the present document.

#### **Trademarks**

The present document may include trademarks and/or tradenames which are asserted and/or registered by their owners. ETSI claims no ownership of these except for any which are indicated as being the property of ETSI, and conveys no right to use or reproduce any trademark and/or tradename. Mention of those trademarks in the present document does not constitute an endorsement by ETSI of products, services or organizations associated with those trademarks.

## **Foreword**

This Technical Specification (TS) has been produced by ETSI 3rd Generation Partnership Project (3GPP).

The present document may refer to technical specifications or reports using their 3GPP identities, UMTS identities or GSM identities. These should be interpreted as being references to the corresponding ETSI deliverables.

The cross reference between GSM, UMTS, 3GPP and ETSI identities can be found under <a href="http://webapp.etsi.org/key/queryform.asp">http://webapp.etsi.org/key/queryform.asp</a>.

## Modal verbs terminology

In the present document "shall", "shall not", "should", "should not", "may", "need not", "will", "will not", "can" and "cannot" are to be interpreted as described in clause 3.2 of the <u>ETSI Drafting Rules</u> (Verbal forms for the expression of provisions).

"must" and "must not" are NOT allowed in ETSI deliverables except when used in direct citation.

## Contents

Intelle	ectual Property Rights	2
Forew	/ord	2
Moda	l verbs terminology	2
Forew	vord	5
1	Scope	6
2	References	6
3	Definitions and abbreviations	6
3.1	Definitions	6
3.2	Abbreviations	
	General	
4.1	General aspects	
	NR user plane protocol	
5.1	General	
5.2	NR user plane protocol layer services	
5.3	Services expected from the Transport Network Layer	
5.4	Elementary procedures	
5.4.1	Transfer of Downlink User Data	
5.4.1.1	1	
5.4.1.2	Unsuccessful operation	10
5.4.2	Downlink Data Delivery Status	10
5.4.2.1	Successful operation	10
5.4.2.2	Unsuccessful operation	11
5.4.3	Transfer of Assistance Information	11
5.4.3.1		
5.5	Elements for the NR user plane protocol	
5.5.1	General	
5.5.2	Frame format for the NR user plane protocol	
5.5.2.1		
5.5.2.2		
5.5.2.3		
5.5.2.3 5.5.3	Coding of information elements in frames	
5.5.3.1	· · · · · · · · · · · · · · · · · · ·	
5.5.3.1 5.5.3.2	**	
5.5.3.3 5.5.2.4	1 1 0	
5.5.3.4	1	
5.5.3.5		
5.5.3.6		
5.5.3.7		
5.5.3.8		
5.5.3.9		
5.5.3.1		
5.5.3.1		
5.5.3.1		
5.5.3.1		
5.5.3.1		
5.5.3.1		
5.5.3.1		
5.5.3.1	7 End of lost NR-U Sequence Number range	18
5.5.3.1		
5.5.3.1		
5.5.3.2		
5.5.3.2	· · · · · · · · · · · · · · · · · · ·	
5.5.3.2		
	Т	

5.5.3.23	Cause Value	18
5.5.3.24	Padding	19
5.5.3.28	Void	19
5.5.3.29	Retransmission flag	19
5.5.3.30	Delivered Retransmitted NR PDCP SN Ind	19
5.5.3.31	Retransmitted NR PDCP SN Ind	19
5.5.3.32	Successfully delivered retransmitted NR PDCP Sequence Number	19
5.5.3.33	Retransmitted NR PDCP Sequence Number	19
5.5.3.34	Data Rate Indication	
5.5.3.35	PDCP Duplication Indication	20
5.5.3.36	PDCP Duplication Activation Suggestion	20
5.5.3.37	Number of Assistance Information Field	20
5.5.3.38	Assistance Information Type	20
5.5.3.39	Radio Quality Assistance Information	20
5.5.3.40	Assistance Information Report Polling Flag	
5.5.3.41	Report Delivered	21
5.5.3.42	DL report NR PDCP PDU SN	21
5.5.3.43	User data existence flag	
5.5.3.44	Number of octets for Radio Quality Assistance Information Field	
5.5.3.45	Assistance Information Indication	21
5.5.4	Timers	
5.6	Handling of unknown, unforeseen and erroneous protocol data	21
Annex A	A (informative): Example of using future Extension	22
A.1 E	xample of using Future Extension field	22
A.1.1	New IE Flags	
Annex I	3 (informative): Change history	23
	•	

## **Foreword**

This Technical Specification has been produced by the 3rd Generation Partnership Project (3GPP).

The contents of the present document are subject to continuing work within the TSG and may change following formal TSG approval. Should the TSG modify the contents of the present document, it will be re-released by the TSG with an identifying change of release date and an increase in version number as follows:

Version x.y.z

#### where:

- x the first digit:
  - 1 presented to TSG for information;
  - 2 presented to TSG for approval;
  - 3 or greater indicates TSG approved document under change control.
- y the second digit is incremented for all changes of substance, i.e. technical enhancements, corrections, updates, etc.
- z the third digit is incremented when editorial only changes have been incorporated in the document.

## 1 Scope

The present document specifies the NR user plane protocol functions used within NG-RAN and, for EN-DC, within E-UTRAN. NR user plane protocol functions may reside in nodes terminating either the X2-U (for EN-DC) or the Xn-U or the F1-U interface.

## 2 References

The following documents contain provisions which, through reference in this text, constitute provisions of the present document.

- References are either specific (identified by date of publication, edition number, version number, etc.) or non-specific.
- For a specific reference, subsequent revisions do not apply.
- For a non-specific reference, the latest version applies. In the case of a reference to a 3GPP document (including a GSM document), a non-specific reference implicitly refers to the latest version of that document *in the same Release as the present document*.
- [1] 3GPP TR 21.905: "Vocabulary for 3GPP Specifications".
- [2] 3GPP TS 29.281: "General Packet Radio System (GPRS) Tunnelling Protocol User Plane (GTPv1-U)".
- [3] 3GPP TS 37.340: "NR; Multi-connectivity; Overall description; Stage-2".
- [4] 3GPP TS 36.321: "Evolved Universal Terrestrial Radio Access (E-UTRA); Medium Access Control (MAC) protocol specification".
- [5] 3GPP TS 38.321: "NR; Medium Access Control (MAC) protocol specification".
- [6] 3GPP TS 36.322: "Evolved Universal Terrestrial Radio Access (E-UTRA); Radio Link Control (RLC) protocol specification".
- [7] 3GPP TS 38.322: "NR; Radio Link Control (RLC) protocol specification".

## 3 Definitions and abbreviations

#### 3.1 Definitions

For the purposes of the present document, the terms and definitions given in 3GPP TR 21.905 [1] and the following apply. A term defined in the present document takes precedence over the definition of the same term, if any, in 3GPP TR 21.905 [1].

Corresponding node: a node interacting with a node hosting NR PDCP for flow control.

Master node: as defined in TS 37.340 [3].

**Secondary node:** as defined in TS 37.340 [3].

#### 3.2 Abbreviations

For the purposes of the present document, the abbreviations given in 3GPP TR 21.905 [1] and the following apply. An abbreviation defined in the present document takes precedence over the definition of the same abbreviation, if any, in 3GPP TR 21.905 [1].

EN-DC E-UTRA-NR Dual Connectivity

MR-DC Multi-RAT Dual Connectivity

## 4 General

## 4.1 General aspects

The NR user plane protocol is located in the User Plane of the Radio Network layer over either the Xn or the X2 or the F1 interface.

The NR user plane protocol is used to convey control information related to the user data flow management of data radio bearers.

Each NR user plane protocol instance is associated to one data radio bearer only. There is one NR user plane instance per GTP tunnel. When a GTP tunnel is set up, a new NR user plane instance is set up.

If configured, NR user plane protocol instances exist at the Master node and the Secondary node in the context of DC or at nodes hosting F1-U protocol terminations. The NR user plane protocol supports direct communication between NR user plane protocol entities, regardless of whether they terminate the same or different user plane interfaces.

NOTE: User data radio bearers may be setup for data forwarding purposes during Xn HO or during DC related mobility without requiring the execution of any additional data radio bearer related user plane protocol functions related to an NR user plane protocol instance.

On each data radio bearer, the NR user plane protocol operates with RLC AM or RLC UM.

In this version of the present document, NR user plane protocol data is conveyed by GTP-U protocol means, more specifically, by means of the "NR RAN Container" GTP-U extension header as defined in TS 29.281 [2].

## 5 NR user plane protocol

#### 5.1 General

The NR user plane protocol layer is using services of the transport network layer in order to allow flow control of user data packets transferred from the node hosting NR PDCP to the corresponding node.

## 5.2 NR user plane protocol layer services

The following functions are provided by the NR user plane protocol:

- Provision of NR user plane specific sequence number information for user data transferred from the node hosting NR PDCP to the corresponding node for a specific data radio bearer.
- Information of successful in sequence delivery of NR PDCP PDUs to the UE from the corresponding node for user data associated with a specific data radio bearer.
- Information of NR PDCP PDUs that were not delivered to the UE or not transmitted to the lower layers.
- Information of NR PDCP PDUs transmitted to the lower layers for user data associated with a specific data radio bearer
- Information of downlink NR PDCP PDUs to be discarded for user data associated with a specific data radio bearer;
- Information of the currently desired buffer size at the corresponding node for transmitting to the UE user data associated with a specific data radio bearer.

- Information of the currently desired data rate in bytes at the corresponding node for transmitting to the UE user data associated with a specific data radio bearer;
- Information of successful in sequence delivery of NR PDCP PDUs to the UE from the corresponding node for retransmission user data associate with a specific data radio bearer;
- Information of NR PDCP PDUs transmitted to the lower layers for retransmission user data associated with a specific data radio bearer.
- Information of the specific events at the corresponding node.
- Information on Radio Link Quality from the corresponding node for user data associated with a specific data radio bearer.

## 5.3 Services expected from the Transport Network Layer

The NR user plane protocol layer expects the following services from the Transport Network Layer:

- Transfer of user data.

## 5.4 Elementary procedures

#### 5.4.1 Transfer of Downlink User Data

#### 5.4.1.1 Successful operation

The purpose of the Transfer of Downlink User Data procedure is to provide NR-U specific sequence number information at the transfer of user data carrying a DL NR PDCP PDU from the node hosting the NR PDCP entity to the corresponding node.

An NR user plane protocol instance making use of the Transfer of Downlink User Data procedure is associated to a single data radio bearer only.

The node hosting the NR PDCP entity shall assign consecutive NR-U sequence numbers to each transferred NR-U packet. A retransmitted NR PDCP PDU shall be assigned a new NR-U sequence number.

The node hosting the NR PDCP entity indicates to the corresponding node whether this NR-U packet is a retransmission of NR PDCP PDU.

The node hosting the NR PDCP entity can indicate to the corresponding node to either discard all NR PDCP PDUs up to and including a defined DL discard NR PDCP PDU SN or discard one or a number of blocks of downlink NR PDCP PDUs.

If the Assistance Information Report Polling Flag is equal to 1, the corresponding node shall, if supported, send the ASSISTANCE INFORMATION DATA to the node hosting the NR PDCP entity.

The corresponding node shall detect whether an NR-U packet was lost and memorise the respective sequence number after it has declared the respective NR-U packet as being "lost".

The corresponding node shall transfer the remaining NR PDCP PDUs towards the UE and memorise the highest NR PDCP PDU sequence number of the NR PDCP PDU that was successfully delivered (as defined in TS 36.322 [6] and TS 38.322 [7]) in sequence towards the UE (in case RLC AM is used) and the highest NR PDCP PDU sequence number of the NR PDCP PDU that was transmitted to the lower layers.

The corresponding node shall send the DL DATA DELIVERY STATUS if the Report Polling Flag is set to 1 or when the NR PDCP PDU with the indicated DL report NR PDCP PDU SN has been successfully delivered, unless a situation of overload at the corresponding node is encountered. The DL DATA DELIVERY STATUS sent as a response to a specific DL report NR PDCP PDU SN shall be sent only when all PDCP PDU SNs up to this DL report NR PDCP PDU have been successfully delivered in-sequence.

NOTE: The Transfer of Downlink User Data procedure and the associated feedback of lost NR-U packets assist the node hosting the NR PDCP entity in avoiding NR PDCP HFN de-synchronisation. If a deployment decides to not use the Transfer of Downlink User Data procedure, NR PDCP HFN synchronization should be ensured by other means.

If the User data existence flag is set to 1, the corresponding node assumes that the node hosting the NR PDCP entity has some user data for the concerned data radio bearer. The corresponding node decides whether and when to use DRX for the UE (i.e. the corresponding node may indicate the UE to use DRX even if the flag is set to 1 and the received DL USER DATA frame contains no user data).

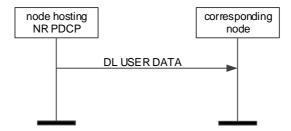


Figure 5.4.1.1-1: Successful Transfer of Downlink User Data

#### 5.4.1.2 Unsuccessful operation

Void.

### 5.4.2 Downlink Data Delivery Status

#### 5.4.2.1 Successful operation

The purpose of the Downlink Data Delivery Status procedure is to provide feedback from the corresponding node to the node hosting the NR PDCP entity to allow the node hosting the NR PDCP entity to control the downlink user data flow via the corresponding node for the respective data radio bearer. The corresponding node may also transfer uplink user data for the concerned data radio bearer to the node hosting the NR PDCP entity together with a DL DATA DELIVERY STATUS frame within the same GTP-U PDU.

The Downlink Data Delivery Status procedure is also used to provide feedback from the corresponding node to the node hosting the NR PDCP entity to allow the node hosting the NR PDCP entity to control the successful delivery of DL control data to the corresponding node.

When the corresponding node decides to trigger the feedback for Downlink Data Delivery procedure it shall report as specified in section 5.2:

- a) in case of RLC AM, the highest NR PDCP PDU sequence number successfully delivered in sequence to the UE among those NR PDCP PDUs received from the node hosting the NR PDCP entity i.e. excludes those retransmission NR PDCP PDUs;
- b) the desired buffer size in bytes for the concerned data radio bearer;
- c) optionally, the desired data rate in bytes associated with a specific data radio bearer configured for the UE;
- d) the NR-U packets that were declared as being "lost" by the corresponding node and have not yet been reported to the node hosting the NR PDCP entity within the DL DATA DELIVERY STATUS frame;
- e) if retransmission NR PDCP PDUs have been delivered, the NR PDCP PDU sequence number associated with the highest NR-U sequence number among the retransmission NR PDCP PDUs successfully delivered to the UE in sequence of NR-U sequence number;
- f) if retransmission NR PDCP PDUs have been transmitted to the lower layers, the NR PDCP PDU sequence number associated with the highest NR-U sequence number among the retransmission NR PDCP PDUs transmitted to the lower layers in sequence of NR-U sequence number;
- g) the highest NR PDCP PDU sequence number transmitted to the lower layers among those NR PDCP PDUs received from the node hosting the NR PDCP entity i.e. excludes those retransmission NR PDCP PDUs.

NOTE: If a deployment has decided not to use the Transfer of Downlink User Data procedure, d), e) and f) above are not applicable.

As soon as the corresponding node detects the successful RACH access by the UE for the corresponding data radio bearer(s), the corresponding node shall send initial DL DATA DELIVERY STATUS frame to the node(s) hosting the NR PDCP entity(ies). The node hosting NR PDCP entity may start sending DL data before receiving the initial DL DATA DELIVERY STATUS frame. In case the DL DATA DELIVERY STATUS frame is sent before any NR PDCP PDU is transferred to lower layers, the information on the highest NR PDCP PDU sequence number successfully delivered in sequence to the UE and the highest NR PDCP PDU sequence number transmitted to the lower layers may not be provided.

The DL DATA DELIVERY STATUS frame shall also include a final frame indication when this frame is the last DL status report. When receiving such indication, the node hosting the NR PDCP entity considers that no more UL or DL data is expected to be transmitted between the corresponding node and the UE.

The DL DATA DELIVERY STATUS frame may also include an indication of detected radio link outage or radio link resume for the concerned data radio bearer. When receiving an indication of radio link outage detection, the node hosting the NR PDCP entity considers that traffic delivery over the data radio bearer configured for the UE is unavailable at the corresponding node both in UL and DL. When receiving an indication of radio link resume detection, the node hosting the NR PDCP entity considers that traffic delivery over the data radio bearer configured for the UE is

available at the corresponding node both in UL and in DL. When receiving an indication of UL or DL radio link outage detection, the node hosting the NR PDCP entity considers that traffic delivery over the data radio bearer configured for the UE is unavailable at the corresponding node for UL or DL, depending on the indicated outage. When receiving an indication of UL or DL radio link resume detection, the node hosting the NR PDCP entity considers that traffic delivery over the data radio bearer configured for the UE is available at the corresponding node in UL or in DL, depending on the indicated resume.

The node hosting the NR PDCP entity, when receiving the DL DATA DELIVERY STATUS frame:

- regards the desired buffer size under b) and the data rate under c) above as the amount of data to be sent from the hosting node:
  - If the value of the desired buffer size is 0, the hosting node shall stop sending any data per bearer.
  - If the value of the desired buffer size in b) above is greater than 0, the hosting node may send up to this amount of data per bearer beyond the "Highest successfully delivered NR PDCP Sequence Number" for RLC AM, or the hosting node may send up to this amount of data per bearer beyond the "Highest transmitted NR PDCP Sequence Number" for RLC UM.
  - The value of the desired data rate in c) above is the amount of data desired to be received in a specific amount of time. The amount of time is 1 sec.
  - The information of the buffer size in b) above and of the data rate in c) above is valid until the next DL DATA DELIVERY STATUS frame is received.
- is allowed to remove the buffered NR PDCP PDUs of a RLC AM bearer, according to the feedback of successfully delivered NR PDCP PDUs;
- decides upon the actions necessary to take for NR PDCP PDUs reported other than transmitted and/or successfully delivered.

In case of RLC AM, after the highest NR PDCP PDU sequence number successfully delivered in sequence is reported to the node hosting the NR PDCP entity, the corresponding node removes the respective NR PDCP PDUs. For RLC UM, the corresponding node may remove the respective NR PDCP PDUs after transmitting to lower layers.




Figure 5.4.2.1-1: Successful Downlink Data Delivery Status

#### 5.4.2.2 Unsuccessful operation

Void.

#### 5.4.3 Transfer of Assistance Information

#### 5.4.3.1 Successful operation

The purpose of the Transfer of Assistance Information procedure is to provide assistance information to the node hosting the NR PDCP entity. Such information may be taken into consideration by the node hosting the NR PDCP entity for UP management and optimisation procedures.

An NR user plane protocol instance making use of the Transfer of Assistance Information procedure is associated to a single data radio bearer only.

The Transfer of Assistance Information procedure may be invoked if the corresponding node decides to send the Radio Quality Assistance Information and/or the PDCP duplication activation suggestion to the node hosting the NR PDCP entity for the concerned data radio bearer.

The ASSISTANCE INFORMATION DATA frame may include one or more Radio Quality Assistance Information. The information shall consist of the information indicated in the Assistance Information Type.

The ASSISTANCE INFORMATION DATA shall be sent, if supported, when the corresponding node receives a DL USER DATA PDU including the Assistance Information Report Polling Flag set to 1.

The ASSISTANCE INFORMATION DATA frame may include the PDCP Duplication Activation Suggestion, which informs the node hosting the NR PDCP entity of the suggestion from the corresponding node on whether to activate or not activate DL PDCP duplication. The node hosting the NR PDCP entity may take this information into account to take a decision on whether to activate or not activate PDCP duplication.

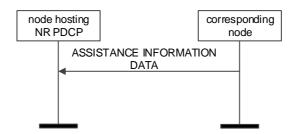


Figure 5.4.3.1-1: Successful Transfer of Assistance Information Data

## 5.5 Elements for the NR user plane protocol

#### 5.5.1 General

In the present document the structure of frames is specified by using figures similar to figure 5.5.1-1.

		Number of Octets							
7	6	5	4	3	2	1	0	r of	
	Fie	ld 1		Fie	ld 2		1	Octet 1	
		Fie	ld 3			Fie	ld 4	2	Octet 2
	Field 4		Octet 3						
	Sp	are		Field 5				1	Octet 4
		2	Octet 5						
Field 6 continue Padding Bits									Octet 6
Future Extension									
Padding									

Figure 5.5.1-1: Example frame format

Unless otherwise indicated, fields which consist of multiple bits within an octet have the most significant bit located at the highest bit position of the field (according to the bit numbers indicated above frame in figure 5.5.1-1). In addition, if a field spans several octets, most significant bits are located in lower numbered octets (right of frame in figure 5.5.1-1).

The frame is transmitted starting from the lowest numbered octet. Within each octet, the bits are sent according decreasing bit position (bit position 7 first).

Bits labelled "Spare" should be set to "0" by the sender and should not be checked by the receiver.

The header part of the frame is always an integer number of octets. The payload part is octet aligned (by adding 'Padding Bits' when needed). The total size of the frame shall not exceed 1018 octets (see TS 29.281 [2]).

The receiver should be able to remove an additional Future Extension field that may be present. See description of Future Extension field in A.1.

Padding octets may be added at the end of the frame, see Padding in 5.5.3.24

#### 5.5.2 Frame format for the NR user plane protocol

#### 5.5.2.1 DL USER DATA (PDU Type 0)

This frame format is defined to allow the corresponding node to detect lost NR-U packets and is associated with the transfer of a Downlink NR PDCP PDU.

The following shows the respective DL USER DATA frame.

	Bits									
7	6	5	4	3	2	1	0	Number of Octets		
	PDU Type (=0)  Spare  DL Discard Flush Polling									
	Spare  Report User Assista Retran data nce smissi existen lnfo. ce flag Flag  Report Deliver data nce smissi existen lnfo. ce flag Flag									
	NR-U Sequence Number									
	DL discard NR PDCP PDU SN									
	DL discard Number of blocks									
	DL discard NR PDCP PDU SN start (first block)									
	Discarded Block size (first block)									
DL discard NR PDCP PDU SN start (last block)								0 or 3		
Discarded Block size (last block)								0 or 1		
	DL report NR PDCP PDU SN									
			Pad	dding				0-3		

Figure 5.5.2.1-1: DL USER DATA (PDU Type 0) Format

## 5.5.2.2 DL DATA DELIVERY STATUS (PDU Type 1)

This frame format is defined to transfer feedback to allow the receiving node (i.e. the node that hosts the NR PDCP entity) to control the downlink user data flow via the sending node (i.e. the corresponding node).

The following shows the respective DL DATA DELIVERY STATUS frame. The Figure shows an example of how a frame is structured when all optional IEs (i.e. those whose presence is indicated by an associated flag) are present.

Absence of such an IE changes the position of all subsequent IEs on octet level.

	Bits										
7	6	5	4	3	2	1	0	Number of Octets			
	PDU Type (=1)  Highest Transmi Delivere tted NR PDCP PDCP SN Ind SN Ind  Highest Delivere Frame Ind. Packet Report										
	Spa	are		Data rate Ind.	Retrans mitted NR PDCP SN Ind	Deliver ed Retrans mitted NR PDCP SN Ind	Cause Report	1			
	D	esired buff	er size f	or the data	radio bea	rer		4			
			Desired	Data Rate	9			0 or 4			
	Number of lost NR-U Sequence Number ranges reported										
	Start of lost NR-U Sequence Number range										
	End of lost NR-U Sequence Number range										
Н	Highest successfully delivered NR PDCP Sequence Number										
	Highest transmitted NR PDCP Sequence Number										
Cause Value								0 or 1			
Suc	Successfully delivered retransmitted NR PDCP Sequence Number										
	Retransmitted NR PDCP Sequence Number										
			Pa	dding				0-3			

Figure 5.5.2.2-1: DL DATA DELIVERY STATUS (PDU Type 1) Format

## 5.5.2.3 ASSISTANCE INFORMATION DATA (PDU Type 2)

This frame format is defined to allow the node hosting the NR PDCP entity to receive assistance information.

The following shows the respective ASSISTANCE INFORMATION DATA frame.

	Bits									
7	7 6 5 4 3 2 1 0									
	PDU Type (=2) PDCP Assista Spare Dupl. nce Ind. Info. Ind.									
	Spare PDCP Duplic ation Activat ion Sugge stion									
	Number of Assistance Information Fields									
	Assistance Information Type									
Number of octets for Radio Quality Assistance Information Fields							(2*Number of Assistance Info Fields + sum			
	Radio Quality Assistance Information							of Number of octets for Radio Quality Assistance Information Fields)		

Figure 5.5.2.3-1: ASSISTANCE INFORMATION DATA (PDU Type 2) Format

## 5.5.3 Coding of information elements in frames

#### 5.5.3.1 PDU Type

**Description:** The PDU Type indicates the structure of the NR user plane frame. The field takes the value of the PDU Type it identifies; e.g. "0" for PDU Type 0. The PDU type is in bit 4 to bit 7 in the first octet of the frame.

**Value range:** {0=DL USER DATA, 1=DL DATA DELIVERY STATUS, 2= ASSISTANCE INFORMATION DATA, 3-15=reserved for future PDU type extensions}

Field length: 4 bits

#### 5.5.3.2 Spare

**Description:** The spare field is set to "0" by the sender and should not be interpreted by the receiver. This field is reserved for later versions.

Value range:  $(0-2^n-1)$ .

Field Length: n bits.

#### 5.5.3.3 Report polling

**Description:** This parameter indicates that the node hosting the NR PDCP entity requests providing the downlink delivery status report.

**Value range:** {0=Downlink Data Delivery Status report not requested, 1= Downlink Data Delivery Status report requested}.

Field length: 1 bit.

#### 5.5.3.4 NR-U Sequence Number

**Description:** This parameter indicates the NR-U sequence number as assigned by the node hosting the NR PDCP entity.

Value range:  $\{0..2^{24}-1\}$ . Field length: 3 octets.

#### 5.5.3.5 Desired buffer size for the data radio bearer

**Description:** This parameter indicates the desired buffer size in bytes for the concerned data radio bearer as specified in clause 5.4.2.1.

Value range:  $\{0..2^{32}-1\}$ . Field length: 4 octets.

#### 5.5.3.6 Desired Data Rate

**Description:** This parameter indicates the amount of data desired to be received in bytes in a specific amount of time (1 s) for a specific data radio bearer established for the UE as specified in clause 5.4.2.1.

Value range:  $\{0..2^{32}-1\}$ . Field length: 4 octets.

#### 5.5.3.7 DL Flush

**Description:** This parameter indicates the presence of DL discard NR PDCP PDU SN.

**Value range:** {0= DL discard NR PDCP PDU SN not present, 1= DL discard NR PDCP PDU SN present}.

Field length: 1 bit.

#### 5.5.3.8 DL discard NR PDCP PDU SN

**Description:** This parameter indicates the downlink NR discard PDCP PDU sequence number up to and including which all the NR PDCP PDUs should be discarded.

Value range: {0..2<sup>18</sup>-1}. Field length: 3 octets.

#### 5.5.3.9 DL Discard Blocks

**Description:** This parameter indicates the presence of DL discard Number of blocks, DL discard NR PDCP PDU SN start and Discarded Block size.

**Value range:** {0= DL discard Number of blocks, DL discard NR PDCP PDU SN start and Discarded Block size not present, 1= DL discard Number of blocks, DL discard NR PDCP PDU SN start and Discarded Block size present}.

Field length: 1 bit.

#### 5.5.3.10 DL discard NR PDCP PDU SN start

**Description:** This parameter indicates the starting SN of a downlink NR PDCP PDU block to be discarded.

**Value range:**  $\{0..2^{18}-1\}.$ 

Field length: 3 octets.

#### 5.5.3.11 DL discard Number of blocks

**Description:** This parameter indicates the number of NR PDCP PDU blocks to be discarded.

**Value range:** {1..244}.

Field length: 1 octet.

#### 5.5.3.12 Discarded Block size

**Description:** This parameter indicates the number of NR PDCP PDUs counted from the starting SN to be discarded.

**Value range:** {1..255}.

Field length: 1 octet.

#### 5.5.3.13 Lost Packet Report

**Description:** This parameter indicates the presence of Number of lost NR-U Sequence Number ranges reported, Start of lost NR-U Sequence Number range and End of lost NR-U Sequence Number range.

**Value range:** {0= Number of lost NR-U Sequence Number ranges reported, Start of lost NR-U Sequence Number range and End of lost NR-U Sequence Number range not present, 1= Number of lost NR-U Sequence Number ranges reported, Start of lost NR-U Sequence Number range and End of lost NR-U Sequence Number range present}.

Field length: 1 bit.

#### 5.5.3.14 Final Frame Indication

**Description:** This parameter indicates whether the frame is the last DL status report as described in clause 5.4.2.1.

**Value range:** {0=Frame is not final, 1= Frame is final}.

Field length: 1 bit.

#### 5.5.3.15 Number of lost NR-U Sequence Number ranges reported

Description: This parameter indicates the number of NR-U Sequence Number ranges reported to be lost.

**Value range:** {1..161}.

Field length: 1 octet.

#### 5.5.3.16 Start of lost NR-U Sequence Number range

**Description:** This parameter indicates the start of an NR-U sequence number range reported to be lost.

**Value range:**  $\{0...2^{24}-1\}$ .

Field length: 3 octets.

#### 5.5.3.17 End of lost NR-U Sequence Number range

**Description:** This parameter indicates the end of an NR-U sequence number range reported to be lost.

**Value range:**  $\{0..2^{24}-1\}.$ 

Field length: 3 octets.

#### 5.5.3.18 Highest Delivered NR PDCP SN Ind

**Description:** This parameter indicates the presence of Highest successfully delivered PDCP Sequence Number.

**Value range:** {0= Highest successfully delivered PDCP Sequence Number not present, 1= Highest successfully

delivered PDCP Sequence Number present}.

Field length: 1 bit.

#### 5.5.3.19 Highest successfully delivered NR PDCP Sequence Number

**Description:** This parameter indicates feedback about the in-sequence delivery status of NR PDCP PDUs at the corresponding node towards the UE.

**Value range:**  $\{0..2^{18}-1\}.$ 

Field length: 3 octets.

#### 5.5.3.20 Highest Transmitted NR PDCP SN Ind

**Description:** This parameter indicates the presence of the Highest transmitted NR PDCP Sequence Number.

**Value range:** {0= Highest transmitted NR PDCP Sequence Number not present, 1= Highest transmitted NR PDCP

Sequence Number present \}.

Field length: 1 bit.

#### 5.5.3.21 Highest transmitted NR PDCP Sequence Number

**Description:** This parameter indicates the feedback about the transmitted status of NR PDCP PDU sequence at the corresponding node to the lower layers.

Value range:  $\{0..2^{18}-1\}$ .

Field length: 3 octets.

#### 5.5.3.22 Cause Report

**Description:** This parameter indicates the presence of Cause Value.

**Value range:** {0=Cause Value not present, 1=Cause Value present}.

Field length: 1 bit.

#### 5.5.3.23 Cause Value

**Description:** This parameter indicates specific events reported by the corresponding node.

**Value range:** {0=UNKNOWN, 1=RADIO LINK OUTAGE, 2=RADIO LINK RESUME, 3=UL RADIO LINK OUTAGE, 4=DL RADIO LINK OUTAGE, 5=UL RADIO LINK RESUME, 6=DL RADIO LINK RESUME, 7-

228=reserved for future value extensions, 229-255=reserved for test purposes}

Field length: 1 octet.

#### 5.5.3.24 Padding

**Description:** The padding is included at the end of the frame to ensure that the NR user plane protocol PDU length (including padding and the Future Extension) is (n\*4–2) octets, where n is a positive integer. If there is any Future Extension, the padding should be added after the Future Extensions.

Field Length: 0–3 octets.

5.5.3.28 Void

Void.

#### 5.5.3.29 Retransmission flag

**Description:** This parameter indicates whether the NR PDCP PDU is a retransmission NR-U packet sent by the node hosting the NR PDCP entity to the corresponding node.

**Value range:** {0= Not a retransmission NR-U packet, 1= Retransmission NR-U packet}.

Field length: 1 bit.

#### 5.5.3.30 Delivered Retransmitted NR PDCP SN Ind

**Description:** This parameter indicates the presence of successfully delivered retransmitted PDCP Sequence Number.

**Value range:** {0= Successfully delivered retransmitted PDCP Sequence Number not present, 1= Successfully delivered retransmitted PDCP Sequence Number present}.

Field length: 1 bit.

#### 5.5.3.31 Retransmitted NR PDCP SN Ind

**Description:** This parameter indicates the presence of retransmitted NR PDCP Sequence Number.

**Value range:** {0= Retransmitted NR PDCP Sequence Number not present, 1= Retransmitted NR PDCP Sequence Number present}.

Field length: 1 bit.

#### 5.5.3.32 Successfully delivered retransmitted NR PDCP Sequence Number

**Description:** This parameter indicates the NR PDCP PDU sequence number associated with the highest NR-U sequence number among the retransmission NR PDCP PDUs successfully delivered to the UE in sequence of NR-U sequence number.

Value range:  $\{0..2^{18}-1\}$ .

Field length: 3 octets.

#### 5.5.3.33 Retransmitted NR PDCP Sequence Number

**Description:** This parameter indicates the NR PDCP PDU sequence number associated with the highest NR-U sequence number among the retransmission NR PDCP PDUs transmitted to the lower layers in sequence of NR-U sequence number.

Value range:  $\{0..2^{18}-1\}$ .

Field length: 3 octets.

#### 5.5.3.34 Data Rate Indication

**Description:** This parameter indicates the presence of the Desired Data Rate.

**Value range:** {0= Desired Data Rate Information is not present, 1= Desired Data Rate Information is present}.

Field length: 1 bit.

#### 5.5.3.35 PDCP Duplication Indication

**Description:** This field indicates the presence of the PDCP Duplication Activation Suggestion.

**Value range:** {0= PDCP Duplication Activation Suggestion not present, 1= PDCP Duplication Activation Suggestion

present \}.

Field length: 1 bit.

#### 5.5.3.36 PDCP Duplication Activation Suggestion

**Description:** This parameter indicates the suggestion given by the corresponding node on whether PDCP duplication should be activated or not.

**Value range:** {0= Do not duplicate, 1= Duplicate}.

Field length: 1 bit.

#### 5.5.3.37 Number of Assistance Information Field

**Description:** This field indicates the number of Assistance Information Type and Radio Quality Assistance Information pairs concatenated.

Value range:  $\{1...2^8-1\}$ .

Field length: 1 octet.

#### 5.5.3.38 Assistance Information Type

**Description:** This field describes the type of radio quality assistance information provided, if supported, by the corresponding node to the node hosting the NR PDCP entity. The DL Radio Quality Index is a numerical index expressing the radio quality of the data radio bearer in DL, where the value 0 represents the lowest quality. The UL Radio Quality Index is a numerical index expressing the radio quality of the data radio bearer in UL, where the value 0 represents the lowest quality. The averaging window for the Average CQI, Average HARQ Failure and Average HARQ Retransmission is set by means of configuration. Power Headroom Report is PHR MAC control element reported by as defined in 3GPP TS 36.321[4] and 3GPP TS 38.321[5]

**Value range:** {0=UNKNOWN, 1=Average CQI, 2=Average HARQ Failure, 3=Average HARQ Retransmissions, 4= DL Radio Quality Index, 5= UL Radio Quality Index, 6= Power Headroom Report, 7-228=reserved for future value extensions, 229-255=reserved for test purposes}.

Field length: 1 octet.

#### 5.5.3.39 Radio Quality Assistance Information

**Description:** This parameter indicates one of the assistance information indicated by the Assistance Information Type.

**Value range:**  $\{0...2^8-1\}$ .

Field length: 1 octet.

#### 5.5.3.40 Assistance Information Report Polling Flag

**Description:** This parameter indicates that the node hosting the NR PDCP entity requests the corresponding node to send an ASSISTANCE INFORMATION DATA PDU.

**Value range:** {0= Assistance Information Data not requested, 1= Assistance Information Data requested}.

Field length: 1 bit.

#### 5.5.3.41 Report Delivered

**Description:** This parameter indicates the presence of DL report NR PDCP PDU SN.

Value range: {0= DL report NR PDCP PDU SN not present, 1= DL discard NR PDCP PDU SN present}.

Field length: 1 bit.

#### 5.5.3.42 DL report NR PDCP PDU SN

**Description:** This parameter indicates that the node hosting PDCP entity requests providing the down link delivery status report when the NR PDCP PDU with this sequence number has been successfully delivered.

**Value range:**  $\{0..2^{24}-1\}$ .

Field length: 3 octets.

#### 5.5.3.43 User data existence flag

**Description:** This parameter indicates whether the node hosting the NR PDCP entity has some user data for the concerned data radio bearer.

**Value range:** {0= the node hosting the NR PDCP entity has no more user data for the concerned data radio bearer, 1= the node hosting the NR PDCP entity has some user data for the concerned data radio bearer}.

Field length: 1 bit.

#### 5.5.3.44 Number of octets for Radio Quality Assistance Information Field

**Description:** This field indicates the number of octets for Radio Quality Assistance Information exists. For Average CQI, Average HARQ Failure, Average HARQ Retransmissions, DL Radio Quality Index, UL Radio Quality Index, this field shall indicate as "1." For Power Headroom Report, this filed shall indicate octet length of Power Headroom Report as defined in 3GPP TS 36.321[4] and 3GPP TS 38.321[5].

**Value range:**  $\{0...2^8-1\}$ .

Field length: 1 octets.

#### 5.5.3.45 Assistance Information Indication

**Description:** This field indicates the presence of the Number of Assistance Information Fields.

**Value range:** {0= Number of Assistance Information Fields not present, 1= Number of Assistance Information Fields present}.

#### 5.5.4 Timers

Not applicable.

## 5.6 Handling of unknown, unforeseen and erroneous protocol data

Void.

## Annex A (informative): Example of using future Extension

## A.1 Example of using Future Extension field

New IE	ew IE   New IE							
flag	flag	flag	flag	flag	flag	flag	flag	New IE Flags
7(E)								
	New IE 1							
	2 Octets							

Figure X.Y: Example of Future Extension field

In the Example of the Future Extension field, New IE flag 0 indicates if the New IE 1 is present or not. New IE flag 1 indicates if the new IE 2 is present or not.

## A.1.1 New IE Flags

**Description:** The *New IE Flags* IE is only present if at least one new IE is present. The *New IE Flags* IE contains flags indicating which new IEs that are present following the *New IE Flags* IE. The last bit position of the *New IE Flags* IE is used as the Extension Flag to allow the extension of the *New IE Flags* IE in the future. Extension octets of the *New IE Flags* IE shall follow directly after the first octet of the *New IE Flags* IE. When an extension octet of the *New IE Flags* IE is present, then all previous extension octets of the *New IE Flags* IE and the *New IE Flags* IE shall also be present, even if they have all their flag bits indicating no presence of their respective new IEs.

## Annex B (informative): Change history

Version   Vers							Change history	
2017-04	Date	Meeting	TDoc	CR	Rev	Cat	Subject/Comment	
2017-04	2047.04	DO#OFF	D0 474470				TC chalates	
2017-05   R3#96   R3-171743				_	-			
2017-06   R3#ark				-	-			
			R3-1/1/43	-	-		1 11 11 11 11 11	
R3-174222	2017-06			-	-	-	Submission	0.1.0
R3-17492   R3-175031   R3-175031   R3-174982   R3-175031   R3-174982   R3-180488   R3-19492   R3-180488   R3-	2017-10	R3#97bis		-	-	-		0.2.0
2017-12   RP-78   RP-180468   DOID   1   F   Rapporteur's update to TS38.425   15.10   2018-03   RP-79   RP-180468   DOID   1   F   Rapporteur's update to TS38.425   15.10   2018-03   RP-79   RP-180468   DOID   1   F   Rapporteur's update to TS38.425   15.10   2018-03   RP-79   RP-180468   DOID   2   F   Corrections to NR UP protocol   15.1.0   2018-03   RP-79   RP-180468   DOID   2   F   Avoiding exceeding the max size of the NR RAN Container   15.10   2018-03   RP-79   RP-180468   DOID   2   F   Ciarification and correction on U-plane for EN-DC   15.1.0   2018-03   RP-79   RP-180468   DOID   4   F   Correction of frame structure and Spare extension   15.1.0   2018-03   RP-79   RP-180468   DOID   4   F   Correction of frame structure and Spare extension   15.1.0   2018-03   RP-79   RP-180468   DOID   5   F   Triggering of DDDS delivery   15.1.0   2018-03   RP-79   RP-180468   DOID   5   F   Correction on Intial DDDS triggering   15.1.0   2018-03   RP-79   RP-180468   DOID   5   F   Correction on Intial DDDS triggering   15.1.0   2018-03   RP-80   RP-181238   DO22   1   F   Correction on Intial DDDS triggering   15.2.0   2018-06   RP-80   RP-181238   DO22   1   F   Correction of Reporting PDCP SN   15.2.0   2018-06   RP-80   RP-181238   DO29   1   F   Correction the max value of one cotet   15.2.0   2018-06   RP-80   RP-181239   DO34   1   F   Correction the max value of one cotet   15.2.0   2018-06   RP-80   RP-181239   DO34   1   F   F   F   F   F   F   F   F   F	2017-11	R3#98	R3-174792 R3-175031	-	-	-	Incorporated agreed pCRs from R3#98	0.3.0
2018-03         RP-79         RP-180468         0001         1         F         Rapporteur's update to TS38.425         15.1.0           2018-03         RP-79         RP-180468         0002         -         F         Corrections to NR LP Protocol         15.1.0           2018-03         RP-79         RP-180468         0003         1         B         Data Retransmission Indication         15.1.0           2018-03         RP-79         RP-180468         0006         2         F         Avoiding exceeding the max size of the NR RAN Container         15.1.0           2018-03         RP-79         RP-180468         0010         2         F         Clarification and correction on U-plane for EN-DC         15.1.0           2018-03         RP-79         RP-180468         0015         1         F         Correction of Inser structure and Spare extension         15.1.0           2018-03         RP-79         RP-180468         0015         1         F         Triggering of DDDS delivery         15.1.0           2018-03         RP-79         RP-180468         0015         1         F         Triggering of DDDS delivery         15.1.0           2018-06         RP-80         RP-181238         0022         1         F         Correction to DDD Stead	2017-12	RP-78						1.0.0
2018-03   RP-79   RP-180468   0002   - F   Corrections to NR UP protocol   15.1.0	2017-12	RP-78					TS approved by RAN plenary	15.0.0
2018-03   RP-79   RP-180468   0002   - F   Corrections to NR UP protocol   15.1.0	2018-03	RP-79	RP-180468	0001	1	F	Rapporteur's update to TS38.425	15.1.0
2018-03         RP-79         RP-180468         0006         2         F         Avoiding exceeding the max size of the NR RAN Container         15.1.0           2018-03         RP-79         RP-180468         0010         2         F         Clarification and correction on U-plane for EN-DC         15.1.0           2018-03         RP-79         RP-180468         0015         1         F         Triggering of DDDS delivery         15.1.0           2018-03         RP-79         RP-180468         0016         -         F         Correction to DL Discard         15.1.0           2018-03         RP-79         RP-180468         0017         1         F         Correction to DL Discard         15.1.0           2018-03         RP-79         RP-181238         0022         1         F         Correction on Initial DDS triggering         15.2.0           2018-06         RP-80         RP-181238         0024         1         F         Correction of the use of the desired buffer size         15.2.0           2018-06         RP-80         RP-181238         0024         1         F         Correction of Reporting PDCP SN         15.2.0           2018-06         RP-80         RP-181239         0034         1         F         Final Frame Indication <td>2018-03</td> <td>RP-79</td> <td>RP-180468</td> <td>0002</td> <td>-</td> <td>F</td> <td>Corrections to NR UP protocol</td> <td>15.1.0</td>	2018-03	RP-79	RP-180468	0002	-	F	Corrections to NR UP protocol	15.1.0
2018-03         RP-79         RP-180468         0010         2         F         Clarification and correction on U-plane for EN-DC         15.1.0           2018-03         RP-79         RP-180468         0014         1         F         Correction of frame structure and Spare extension         15.1.0           2018-03         RP-79         RP-180468         0015         1         F         Triggering of DDDS delivery         15.1.0           2018-03         RP-79         RP-180468         0017         1         F         Correction to DL Discard         15.1.0           2018-06         RP-80         RP-181238         0022         1         F         Correction on Initial DDDS triggering         15.2.0           2018-06         RP-80         RP-181238         0024         1         F         Correction of Reporting PDCP SN         15.2.0           2018-06         RP-80         RP-181238         0029         -         F         Correction the max value of one octet         15.2.0           2018-06         RP-80         RP-181239         0034         1         F         F F Final Frame Indication         15.2.0           2018-06         RP-80         RP-181239         0034         1         F         F F Correction on padding         <	2018-03	RP-79	RP-180468	0003	1	В	Data Retransmission Indication	15.1.0
2018-03         RP-79         RP-180468         0010         2         F         Clarification and correction on U-plane for EN-DC         15.1.0           2018-03         RP-79         RP-180468         0014         1         F         Correction of frame structure and Spare extension         15.1.0           2018-03         RP-79         RP-180468         0015         1         F         Triggering of DDDS delivery         15.1.0           2018-03         RP-79         RP-180468         0017         1         F         Correction to DL Discard         15.1.0           2018-06         RP-80         RP-181238         0022         1         F         Correction on Initial DDDS triggering         15.2.0           2018-06         RP-80         RP-181238         0024         1         F         Correction of Reporting PDCP SN         15.2.0           2018-06         RP-80         RP-181238         0029         -         F         Correction the max value of one octet         15.2.0           2018-06         RP-80         RP-181239         0034         1         F         F F Final Frame Indication         15.2.0           2018-06         RP-80         RP-181239         0034         1         F         F F Correction on padding         <	2018-03	RP-79	RP-180468	0006	2	F	Avoiding exceeding the max size of the NR RAN Container	15.1.0
2018-03         RP-79         RP-180468         0014         1         F         Correction of frame structure and Spare extension         15.1.0           2018-03         RP-79         RP-180468         0015         1         F         Triggering of DDDS delivery         15.1.0           2018-03         RP-79         RP-180468         0016         -         F         Correction to DL Discard         15.1.0           2018-06         RP-80         RP-181238         0022         1         F         Clarifications on UP IE presence         15.1.0           2018-06         RP-80         RP-181238         0022         1         F         Correction on Initial DDDS triggering         15.2.0           2018-06         RP-80         RP-181238         0022         1         F         Correction on Reporting PDCP SN         15.2.0           2018-06         RP-80         RP-181238         0023         3         F         Correction the max value of one octet         15.2.0           2018-06         RP-80         RP-181272         0032         3         F         Introduction of assistance information for DL PDCP duplication (38.425 Baseline CR covering RAN3 agreements)         15.2.0           2018-06         RP-80         RP-181239         0034         1	2018-03	RP-79	RP-180468	0010	2	F		15.1.0
2018-03   RP-79   RP-180468   0015   1   F   Triggering of DDDS delivery   15.1.0	2018-03	RP-79	RP-180468	0014		F		15.1.0
2018-03   RP-79   RP-180468   0016   -   F   Correction to DL Discard   15.1.0		RP-79	RP-180468	0015	1	F		15.1.0
2018-03   RP-79   RP-180468   0017   1   F   Clarifications on UP IE presence   15.1.0					-	F		
2018-06   RP-80   RP-181238   0022   1   F   Correction on Initial DDDS triggering   15.2.0		RP-79			1			15.1.0
2018-06         RP-80         RP-181238         0024         1         F         Clarification of the use of the desired buffer size         15.2.0           2018-06         RP-80         RP-181238         0028         1         F         Correction of Reporting PDCP SN         15.2.0           2018-06         RP-80         RP-181272         0032         3         F         Correction the max value of one octet         15.2.0           2018-06         RP-80         RP-181272         0032         3         F         Introduction of assistance information for DL PDCP duplication (38.425 Baseline CR covering RAN3 agreements)         15.2.0           2018-06         RP-80         RP-181239         0034         1         F         Final Frame Indication         15.2.0           2018-06         RP-80         RP-181238         0035         -         F         Correction on padding         15.2.0           2018-06         RP-80         RP-181239         0037         1         F         U and DL outage         15.2.0           2018-06         RP-80         RP-181239         0039         1         F         Various corrections for the NR UP         15.2.0           2018-06         RP-80         RP-181239         0045         1         F         Ra					1			15.2.0
2018-06         RP-80         RP-181238         0028         1         F         Correction of Reporting PDCP SN         15.2.0           2018-06         RP-80         RP-181373         0029         -         F         Correction the max value of one octet         15.2.0           2018-06         RP-80         RP-181272         0032         3         F         Introduction of assistance information for DL PDCP duplication (38.425 Baseline CR covering RAN3 agreements)         15.2.0           2018-06         RP-80         RP-181238         0035         -         F         Correction on padding         15.2.0           2018-06         RP-80         RP-181238         0035         -         F         Correction on padding         15.2.0           2018-06         RP-80         RP-181238         0037         1         F         UL and DL outage         15.2.0           2018-06         RP-80         RP-181239         0039         1         F         Various corrections for the NR UP         15.2.0           2018-06         RP-80         RP-181239         0047         -         F         Correction on length for retransmission         15.2.0           2018-09         RP-81         RP-181922         0049         4         F         NR Corrections	2018-06	RP-80		0024	1			15.2.0
2018-06         RP-80         RP-181373         0029         -         F         Correction the max value of one octet         15.2.0           2018-06         RP-80         RP-181272         0032         3         F         Introduction of assistance information for DL PDCP duplication (38.425 Baseline CR covering RAN3 agreements)         15.2.0           2018-06         RP-80         RP-181238         0035         -         F         Final Frame Indication         15.2.0           2018-06         RP-80         RP-181238         0035         -         F         Correction on padding         15.2.0           2018-06         RP-80         RP-181238         0037         1         F         UL and DL outage         15.2.0           2018-06         RP-80         RP-181239         0039         1         F         Various corrections for the NR UP         15.2.0           2018-06         RP-80         RP-181239         0045         1         F         Rapporteur's update to TS38.425 v15.1.0         15.2.0           2018-09         RP-81         RP-181239         0047         -         F         Correction on length for retransmission         15.2.0           2018-09         RP-81         RP-181922         0049         4         F         NR Co					1		Correction of Reporting PDCP SN	15.2.0
2018-06   RP-80   RP-181272   0032   3   F   Introduction of assistance information for DL PDCP duplication (38.425 Baseline CR covering RAN3 agreements)   15.2.0	2018-06		RP-181373	0029	-	F		15.2.0
2018-06         RP-80         RP-181239         0034         1         F         Final Frame Indication         15.2.0           2018-06         RP-80         RP-181238         0035         -         F         Correction on padding         15.2.0           2018-06         RP-80         RP-181238         0037         1         F         UL and DL outage         15.2.0           2018-06         RP-80         RP-181239         0039         1         F         Various corrections for the NR UP         15.2.0           2018-06         RP-80         RP-181239         0045         1         F         Rapporteur's update to TS38.425 v15.1.0         15.2.0           2018-06         RP-80         RP-181239         0047         -         F         Correction on length for retransmission         15.2.0           2018-09         RP-81         RP-181922         0049         4         F         NR Corrections (38.425 Baseline CR covering RAN3-101 agreements)         15.3.0           2018-09         RP-81         RP-181920         0050         2         F         CR on data existence indication for split bearer         15.3.0           2018-09         RP-81         RP-181920         0051         1         F         Carrect the range of the DL discard Nu					3	F	Introduction of assistance information for DL PDCP duplication	15.2.0
2018-06         RP-80         RP-181238         0035         -         F         Correction on padding         15.2.0           2018-06         RP-80         RP-181238         0037         1         F         UL and DL outage         15.2.0           2018-06         RP-80         RP-181239         0039         1         F         Various corrections for the NR UP         15.2.0           2018-06         RP-80         RP-181239         0045         1         F         Rapporteur's update to TS38.425 v15.1.0         15.2.0           2018-06         RP-80         RP-181239         0047         -         F         Correction on length for retransmission         15.2.0           2018-09         RP-81         RP-181922         0049         4         F         NR Corrections (38.425 Baseline CR covering RAN3-101 agreements)         15.3.0           2018-09         RP-81         RP-181920         0050         2         F         CR on data existence indication for split bearer         15.3.0           2018-09         RP-81         RP-181920         0054         -         F         Correct the range of the DL discard Number of blocks IE         15.3.0           2018-19         RP-81         RP-181921         0057         2         F         Corre	2018-06	RP-80	RP-181239	0034	1	F		15.2.0
2018-06         RP-80         RP-181238         0037         1         F         UL and DL outage         15.2.0           2018-06         RP-80         RP-181239         0039         1         F         Various corrections for the NR UP         15.2.0           2018-06         RP-80         RP-181239         0045         1         F         Rapporteur's update to TS38.425 v15.1.0         15.2.0           2018-06         RP-80         RP-181239         0047         -         F         Correction on length for retransmission         15.2.0           2018-09         RP-81         RP-181922         0049         4         F         NR Corrections (38.425 Baseline CR covering RAN3-101 agreements)         15.3.0           2018-09         RP-81         RP-181920         0050         2         F         CR on data existence indication for split bearer         15.3.0           2018-09         RP-81         RP-181920         0051         1         F         CR on Radio Quality Assistance Information for PHR         15.3.0           2018-09         RP-81         RP-181920         0054         -         F         Correct the range of the DL discard Number of blocks IE         15.3.0           2018-12         RP-82         RP-1819246         0061         1								
2018-06         RP-80         RP-181239         0039         1         F         Various corrections for the NR UP         15.2.0           2018-06         RP-80         RP-181239         0045         1         F         Rapporteur's update to TS38.425 v15.1.0         15.2.0           2018-06         RP-80         RP-181239         0047         -         F         Correction on length for retransmission         15.2.0           2018-09         RP-81         RP-181922         0049         4         F         NR Corrections (38.425 Baseline CR covering RAN3-101 agreements)         15.3.0           2018-09         RP-81         RP-181920         0050         2         F         CR on data existence indication for split bearer         15.3.0           2018-09         RP-81         RP-181920         0051         1         F         CR on Radio Quality Assistance Information for PHR         15.3.0           2018-09         RP-81         RP-181920         0054         -         F         Correct the range of the DL discard Number of blocks IE         15.3.0           2018-09         RP-81         RP-181921         0057         2         F         Correction on PDCP duplication indication         15.3.0           2018-12         RP-82         RP-182446         0066								
2018-06         RP-80         RP-181239         0045         1         F         Rapporteur's update to TS38.425 v15.1.0         15.2.0           2018-06         RP-80         RP-181239         0047         -         F         Correction on length for retransmission         15.2.0           2018-09         RP-81         RP-181922         0049         4         F         NR Corrections (38.425 Baseline CR covering RAN3-101 agreements)         15.3.0           2018-09         RP-81         RP-181920         0050         2         F         CR on data existence indication for split bearer         15.3.0           2018-09         RP-81         RP-181920         0051         1         F         CR on Radio Quality Assistance Information for PHR         15.3.0           2018-09         RP-81         RP-181920         0054         -         F         Correct the range of the DL discard Number of blocks IE         15.3.0           2018-09         RP-81         RP-181921         0057         2         F         Correction on PDCP duplication indication         15.3.0           2018-12         RP-82         RP-182446         0061         1         F         Clarification of the NR UP initialisation         15.4.0           2018-12         RP-82         RP-182446         006							Various corrections for the NR LIP	
2018-06         RP-80         RP-181239         0047         -         F         Correction on length for retransmission         15.2.0           2018-09         RP-81         RP-181922         0049         4         F         NR Corrections (38.425 Baseline CR covering RAN3-101 agreements)         15.3.0           2018-09         RP-81         RP-181920         0050         2         F         CR on data existence indication for split bearer         15.3.0           2018-09         RP-81         RP-181920         0051         1         F         CR on Radio Quality Assistance Information for PHR         15.3.0           2018-09         RP-81         RP-181920         0054         -         F         Correct the range of the DL discard Number of blocks IE         15.3.0           2018-09         RP-81         RP-181921         0057         2         F         Correction on PDCP duplication indication         15.3.0           2018-12         RP-82         RP-182446         0061         1         F         Clarification of the NR UP initialisation         15.4.0           2018-12         RP-82         RP-182446         0066         -         F         Differentiate RLC AM and UM for user plane         15.4.0           2018-12         RP-82         RP-182446								
2018-09         RP-81         RP-181922         0049         4         F         NR Corrections (38.425 Baseline CR covering RAN3-101 agreements)         15.3.0           2018-09         RP-81         RP-181920         0050         2         F         CR on data existence indication for split bearer         15.3.0           2018-09         RP-81         RP-181920         0051         1         F         CR on Radio Quality Assistance Information for PHR         15.3.0           2018-09         RP-81         RP-181920         0054         -         F         Correct the range of the DL discard Number of blocks IE         15.3.0           2018-09         RP-81         RP-181921         0057         2         F         Correction on PDCP duplication indication         15.3.0           2018-12         RP-82         RP-182446         0061         1         F         Clarification of the NR UP initialisation         15.4.0           2018-12         RP-82         RP-182446         0066         -         F         Differentiate RLC AM and UM for user plane         15.4.0           2018-12         RP-82         RP-182446         0068         -         F         Corrections on DL USER DATA frame         15.4.0           2018-12         RP-82         RP-182447         0070 </td <td></td> <td></td> <td></td> <td></td> <td></td> <td></td> <td></td> <td></td>								
2018-09         RP-81         RP-181920         0050         2         F         CR on data existence indication for split bearer         15.3.0           2018-09         RP-81         RP-181920         0051         1         F         CR on Radio Quality Assistance Information for PHR         15.3.0           2018-09         RP-81         RP-181920         0054         -         F         Correct the range of the DL discard Number of blocks IE         15.3.0           2018-09         RP-81         RP-181921         0057         2         F         Correction on PDCP duplication indication         15.3.0           2018-12         RP-82         RP-182446         0061         1         F         Clarification of the NR UP initialisation         15.4.0           2018-12         RP-82         RP-182446         0066         -         F         Differentiate RLC AM and UM for user plane         15.4.0           2018-12         RP-82         RP-182446         0067         -         F         Corrections on DL USER DATA frame         15.4.0           2018-12         RP-82         RP-182446         0068         -         F         Miscellaneous corrections for User Plane         15.4.0           2018-12         RP-82         RP-182447         0070         -							NR Corrections (38.425 Baseline CR covering RAN3-101	15.3.0
2018-09         RP-81         RP-181920         0051         1         F         CR on Radio Quality Assistance Information for PHR         15.3.0           2018-09         RP-81         RP-181920         0054         -         F         Correct the range of the DL discard Number of blocks IE         15.3.0           2018-09         RP-81         RP-181921         0057         2         F         Correction on PDCP duplication indication         15.3.0           2018-12         RP-82         RP-182446         0061         1         F         Clarification of the NR UP initialisation         15.4.0           2018-12         RP-82         RP-182446         0066         -         F         Differentiate RLC AM and UM for user plane         15.4.0           2018-12         RP-82         RP-182446         0067         -         F         Corrections on DL USER DATA frame         15.4.0           2018-12         RP-82         RP-182446         0068         -         F         Miscellaneous corrections for User Plane         15.4.0           2018-12         RP-82         RP-182447         0070         -         F         DDDS polling clarification         15.4.0           2018-12         RP-82         RP-182447         0073         1         F	2018-09	RP-81	RP-181920	0050	2	F		15.3.0
2018-09         RP-81         RP-181920         0054         -         F         Correct the range of the DL discard Number of blocks IE         15.3.0           2018-09         RP-81         RP-181921         0057         2         F         Correction on PDCP duplication indication         15.3.0           2018-12         RP-82         RP-182446         0061         1         F         Clarification of the NR UP initialisation         15.4.0           2018-12         RP-82         RP-182446         0066         -         F         Differentiate RLC AM and UM for user plane         15.4.0           2018-12         RP-82         RP-182446         0067         -         F         Corrections on DL USER DATA frame         15.4.0           2018-12         RP-82         RP-182446         0068         -         F         Miscellaneous corrections for User Plane         15.4.0           2018-12         RP-82         RP-182447         0070         -         F         DDDS polling clarification         15.4.0           2018-12         RP-82         RP-182447         0073         1         F         Retransmission Status in UP         15.4.0								
2018-09         RP-81         RP-181921         0057         2         F         Correction on PDCP duplication indication         15.3.0           2018-12         RP-82         RP-182446         0061         1         F         Clarification of the NR UP initialisation         15.4.0           2018-12         RP-82         RP-182446         0066         -         F         Differentiate RLC AM and UM for user plane         15.4.0           2018-12         RP-82         RP-182446         0067         -         F         Corrections on DL USER DATA frame         15.4.0           2018-12         RP-82         RP-182446         0068         -         F         Miscellaneous corrections for User Plane         15.4.0           2018-12         RP-82         RP-182447         0070         -         F         DDDS polling clarification         15.4.0           2018-12         RP-82         RP-182447         0073         1         F         Retransmission Status in UP         15.4.0				_				
2018-12         RP-82         RP-182446         0061         1         F         Clarification of the NR UP initialisation         15.4.0           2018-12         RP-82         RP-182446         0066         -         F         Differentiate RLC AM and UM for user plane         15.4.0           2018-12         RP-82         RP-182446         0067         -         F         Corrections on DL USER DATA frame         15.4.0           2018-12         RP-82         RP-182446         0068         -         F         Miscellaneous corrections for User Plane         15.4.0           2018-12         RP-82         RP-182447         0070         -         F         DDDS polling clarification         15.4.0           2018-12         RP-82         RP-182447         0073         1         F         Retransmission Status in UP         15.4.0								
2018-12         RP-82         RP-182446         0066         -         F         Differentiate RLC AM and UM for user plane         15.4.0           2018-12         RP-82         RP-182446         0067         -         F         Corrections on DL USER DATA frame         15.4.0           2018-12         RP-82         RP-182446         0068         -         F         Miscellaneous corrections for User Plane         15.4.0           2018-12         RP-82         RP-182447         0070         -         F         DDDS polling clarification         15.4.0           2018-12         RP-82         RP-182447         0073         1         F         Retransmission Status in UP         15.4.0								
2018-12         RP-82         RP-182446         0067         -         F         Corrections on DL USER DATA frame         15.4.0           2018-12         RP-82         RP-182446         0068         -         F         Miscellaneous corrections for User Plane         15.4.0           2018-12         RP-82         RP-182447         0070         -         F         DDDS polling clarification         15.4.0           2018-12         RP-82         RP-182447         0073         1         F         Retransmission Status in UP         15.4.0								
2018-12         RP-82         RP-182446         0068         -         F         Miscellaneous corrections for User Plane         15.4.0           2018-12         RP-82         RP-182447         0070         -         F         DDDS polling clarification         15.4.0           2018-12         RP-82         RP-182447         0073         1         F         Retransmission Status in UP         15.4.0								
2018-12         RP-82         RP-182447         0070         -         F         DDDS polling clarification         15.4.0           2018-12         RP-82         RP-182447         0073         1         F         Retransmission Status in UP         15.4.0								
2018-12 RP-82 RP-182447 0073 1 F Retransmission Status in UP 15.4.0								
	2019-03	RP-83	RP-190555	0073	1	F	Final Frame Indication in NR-UP	15.4.0

## History

	Document history							
V15.2.0	July 2018	Publication						
V15.3.0	September 2018	Publication						
V15.4.0	April 2019	Publication						
V15.5.0	May 2019	Publication						