ETSI TS 128 536 V18.0.0 (2024-05)



LTE; 5G;

Management and orchestration;
Management services for communication service assurance;
Stage 2 and stage 3
(3GPP TS 28.536 version 18.0.0 Release 18)



Reference RTS/TSGS-0528536vi00 Keywords 5G,LTE

ETSI

650 Route des Lucioles F-06921 Sophia Antipolis Cedex - FRANCE

Tel.: +33 4 92 94 42 00 Fax: +33 4 93 65 47 16

Siret N° 348 623 562 00017 - APE 7112B Association à but non lucratif enregistrée à la Sous-Préfecture de Grasse (06) N° w061004871

Important notice

The present document can be downloaded from: https://www.etsi.org/standards-search

The present document may be made available in electronic versions and/or in print. The content of any electronic and/or print versions of the present document shall not be modified without the prior written authorization of ETSI. In case of any existing or perceived difference in contents between such versions and/or in print, the prevailing version of an ETSI deliverable is the one made publicly available in PDF format at www.etsi.org/deliver.

Users of the present document should be aware that the document may be subject to revision or change of status.

Information on the current status of this and other ETSI documents is available at https://portal.etsi.org/TB/ETSIDeliverableStatus.aspx

If you find errors in the present document, please send your comment to one of the following services: https://portal.etsi.org/People/CommiteeSupportStaff.aspx

If you find a security vulnerability in the present document, please report it through our Coordinated Vulnerability Disclosure Program:

https://www.etsi.org/standards/coordinated-vulnerability-disclosure

Notice of disclaimer & limitation of liability

The information provided in the present deliverable is directed solely to professionals who have the appropriate degree of experience to understand and interpret its content in accordance with generally accepted engineering or other professional standard and applicable regulations.

No recommendation as to products and services or vendors is made or should be implied.

No representation or warranty is made that this deliverable is technically accurate or sufficient or conforms to any law and/or governmental rule and/or regulation and further, no representation or warranty is made of merchantability or fitness for any particular purpose or against infringement of intellectual property rights.

In no event shall ETSI be held liable for loss of profits or any other incidental or consequential damages.

Any software contained in this deliverable is provided "AS IS" with no warranties, express or implied, including but not limited to, the warranties of merchantability, fitness for a particular purpose and non-infringement of intellectual property rights and ETSI shall not be held liable in any event for any damages whatsoever (including, without limitation, damages for loss of profits, business interruption, loss of information, or any other pecuniary loss) arising out of or related to the use of or inability to use the software.

Copyright Notification

No part may be reproduced or utilized in any form or by any means, electronic or mechanical, including photocopying and microfilm except as authorized by written permission of ETSI.

The content of the PDF version shall not be modified without the written authorization of ETSI.

The copyright and the foregoing restriction extend to reproduction in all media.

© ETSI 2024. All rights reserved.

Intellectual Property Rights

Essential patents

IPRs essential or potentially essential to normative deliverables may have been declared to ETSI. The declarations pertaining to these essential IPRs, if any, are publicly available for **ETSI members and non-members**, and can be found in ETSI SR 000 314: "Intellectual Property Rights (IPRs); Essential, or potentially Essential, IPRs notified to ETSI in respect of ETSI standards", which is available from the ETSI Secretariat. Latest updates are available on the ETSI Web server (https://ipr.etsi.org/).

Pursuant to the ETSI Directives including the ETSI IPR Policy, no investigation regarding the essentiality of IPRs, including IPR searches, has been carried out by ETSI. No guarantee can be given as to the existence of other IPRs not referenced in ETSI SR 000 314 (or the updates on the ETSI Web server) which are, or may be, or may become, essential to the present document.

Trademarks

The present document may include trademarks and/or tradenames which are asserted and/or registered by their owners. ETSI claims no ownership of these except for any which are indicated as being the property of ETSI, and conveys no right to use or reproduce any trademark and/or tradename. Mention of those trademarks in the present document does not constitute an endorsement by ETSI of products, services or organizations associated with those trademarks.

DECTTM, **PLUGTESTS**TM, **UMTS**TM and the ETSI logo are trademarks of ETSI registered for the benefit of its Members. **3GPP**TM and **LTE**TM are trademarks of ETSI registered for the benefit of its Members and of the 3GPP Organizational Partners. **oneM2M**TM logo is a trademark of ETSI registered for the benefit of its Members and of the oneM2M Partners. **GSM**[®] and the GSM logo are trademarks registered and owned by the GSM Association.

Legal Notice

This Technical Specification (TS) has been produced by ETSI 3rd Generation Partnership Project (3GPP).

The present document may refer to technical specifications or reports using their 3GPP identities. These shall be interpreted as being references to the corresponding ETSI deliverables.

The cross reference between 3GPP and ETSI identities can be found under https://webapp.etsi.org/key/queryform.asp.

Modal verbs terminology

In the present document "shall", "shall not", "should", "should not", "may", "need not", "will", "will not", "can" and "cannot" are to be interpreted as described in clause 3.2 of the <u>ETSI Drafting Rules</u> (Verbal forms for the expression of provisions).

"must" and "must not" are NOT allowed in ETSI deliverables except when used in direct citation.

Contents

Intelle	ectual Property Rights	2
Legal	Notice	2
Moda	al verbs terminology	2
Forew	vord	5
Introd	luction	
1	Scope	
2	References	
3	Definitions of terms, symbols and abbreviations	8
3.1	Terms	
3.2	Symbols	
3.3	Abbreviations	
4	Communication service assurance service	C
4 4.1	Stage 2	
4.1 4.1.1	Void	
4.1.1		
4.1.2 4.1.2.1	Model Imported and associated information entities	
4.1.2.1	•	
4.1.2.1	•	
4.1.2.1		
4.1.2.2	· · · · · · · · · · · · · · · · · · ·	
4.1.2.2	•	
4.1.2.3		
4.1.2.3		
4.1.2.3		
4.1.2.3		
4.1.2.3		
4.1.2.3		
4.1.2.3		
4.1.2.3		
4.1.2.3		
4.1.2.3	-	
4.1.2.3		
4.1.2.3 4.1.2.4		
4.1.2.4 4.1.2.4		
4.1.2.4		
4.1.2.4		
4.1.2.5		
4.1.2.5		
4.1.2.5		
4.1.3	Procedures	
4.1.3.1		
4.2	Stage 3	
4.2.1	Solution Set (SS) for JSON/YAML	
Anne	ex A (informative): Control loop deployed in different layers	23
A.1	Introduction	
A.2	Control loop in communication service layer	
A.3	Control loop in network slice layer	
A.4	Control loop in network slice subnet layer	24
A.5	Control loop in NF layer	24
Anne	ex B (normative): OpenAPI definition of the COSLA NRM	25

B.1	General		25
B.2 B.2.1	3 7	itionsTS28536_CoslaNrm.yml"	
Anne	ex C (normative):	AssuranceClosedControlLoop state management	29
Anne	ex D (informative):	Appendix with UML code for model diagrams	31
D.1	UML code for Figure 4	l.1.2.2.1.1	31
D.2	UML code for Figure 4	1.1.2.2.2.1	31
Anne	ex E (informative):	Change history	32
Histo	r v		33

Foreword

This Technical Specification has been produced by the 3rd Generation Partnership Project (3GPP).

The contents of the present document are subject to continuing work within the TSG and may change following formal TSG approval. Should the TSG modify the contents of the present document, it will be re-released by the TSG with an identifying change of release date and an increase in version number as follows:

Version x.y.z

where:

- x the first digit:
 - 1 presented to TSG for information;
 - 2 presented to TSG for approval;
 - 3 or greater indicates TSG approved document under change control.
- y the second digit is incremented for all changes of substance, i.e. technical enhancements, corrections, updates, etc.
- z the third digit is incremented when editorial only changes have been incorporated in the document.

In the present document, modal verbs have the following meanings:

shall indicates a mandatory requirement to do somethingshall not indicates an interdiction (prohibition) to do something

The constructions "shall" and "shall not" are confined to the context of normative provisions, and do not appear in Technical Reports.

The constructions "must" and "must not" are not used as substitutes for "shall" and "shall not". Their use is avoided insofar as possible, and they are not used in a normative context except in a direct citation from an external, referenced, non-3GPP document, or so as to maintain continuity of style when extending or modifying the provisions of such a referenced document.

should indicates a recommendation to do something

should not indicates a recommendation not to do something

may indicates permission to do something

need not indicates permission not to do something

The construction "may not" is ambiguous and is not used in normative elements. The unambiguous constructions "might not" or "shall not" are used instead, depending upon the meaning intended.

can indicates that something is possiblecannot indicates that something is impossible

The constructions "can" and "cannot" are not substitutes for "may" and "need not".

will indicates that something is certain or expected to happen as a result of action taken by an agency

the behaviour of which is outside the scope of the present document

will not indicates that something is certain or expected not to happen as a result of action taken by an

agency the behaviour of which is outside the scope of the present document

might indicates a likelihood that something will happen as a result of action taken by some agency the

behaviour of which is outside the scope of the present document

might not indicates a likelihood that something will not happen as a result of action taken by some agency

the behaviour of which is outside the scope of the present document

In addition:

is (or any other verb in the indicative mood) indicates a statement of fact

is not (or any other negative verb in the indicative mood) indicates a statement of fact

The constructions "is" and "is not" do not indicate requirements.

Introduction

The present document describes closed control loop assurance solution enabling a service provider or an operator to continuously deliver the requested level of communication service quality to the customer and is part of a TS-family covering the 3rd Generation Partnership Project Technical Specification Group Services and System Aspects Management and orchestration of networks, as identified below:

TS 28.535: Management Services for Communication Service Assurance; Requirements

TS 28.536: Management Services for Communication Service Assurance; Stage 2 and stage 3

The solution described builds upon the management services specifications as identified below:

TS 28.530: Management and orchestration; Concepts, use cases and requirements

TS 28.533: Management and orchestration; Architecture framework

TS 28.532: Management and orchestration; Generic management services.

TS 28.540: Management and orchestration; 5G Network Resource Model (NRM); Stage 1

TS 28.541: Management and orchestration; 5G Network Resource Model (NRM); Stage 2 and stage 3

TS 28.531: Management and orchestration; Provisioning

TS 28.545: Management and orchestration; Fault Supervision (FS)

TS 28.550: Management and orchestration; Performance assurance

TS 28.552: Management and orchestration; 5G performance measurements

TS 28.554: Management and orchestration; 5G End to end Key Performance Indicators (KPI)

1 Scope

The present document describes the management services for communication service assurance and specifies stage 2 and stage 3 for closed control loop communication service assurance solution that adjusts and optimizes the services provided by NG-RAN and 5GC.

2 References

The following documents contain provisions which, through reference in this text, constitute provisions of the present document.

- References are either specific (identified by date of publication, edition number, version number, etc.) or non-specific.
- For a specific reference, subsequent revisions do not apply.
- For a non-specific reference, the latest version applies. In the case of a reference to a 3GPP document (including a GSM document), a non-specific reference implicitly refers to the latest version of that document *in the same Release as the present document*.

[1]	3GPP TR 21.905: "Vocabulary for 3GPP Specifications".
[2]	Void
[3]	3GPP TS 28.550: "Management and orchestration; Performance assurance".
[4]	Void
[5]	3GPP TS 28.622: "Telecommunication management; Generic Network Resource Model (NRM) Integration Reference Point (IRP); Information Service (IS)".
[6]	3GPP TS 28.541: "Management and orchestration; 5G Network Resource Model (NRM); Stage 2 and stage 3".
[7]	3GPP TS 28.532: "Management and orchestration; Generic management services".
[8]	3GPP TS 32.302: "Telecommunication management; Configuration Management (CM); Notification Integration Reference Point (IRP); Information Service (IS)".
[9]	Void
[10]	3GPP TS 32.160: "Management and orchestration; Management service template".
[11]	3GPP TS 29.520: "5G System; Network Data Analytics Services; Stage 3".
[12]	Void
[13]	Void
[14]	3GPP TS 28.625: "State Management Data Definition Integration Reference Point (IRP); Information Service (IS)".
[15]	ITU-T Recommendation X.731: "Information technology - Open Systems Interconnection - Systems Management: State management function".
[16]	Void
[17]	3GPP TS 28.535: "Management and orchestration; Management services for communication service assurance; Requirements".

3 Definitions of terms, symbols and abbreviations

3.1 Terms

For the purposes of the present document, the terms given in TR 21.905 [1] and the following apply. A term defined in the present document takes precedence over the definition of the same term, if any, in TR 21.905 [1].

3.2 Symbols

Void.

3.3 Abbreviations

For the purposes of the present document, the abbreviations given in TR 21.905 [1] and the following apply. An abbreviation defined in the present document takes precedence over the definition of the same abbreviation, if any, in TR 21.905 [1].

COSLA	Closed control loop SLS Assurance
CSC	Communication Service Customer
CSP	Communication Service Provider
IOC	Information Object Class
JSON	JavaScript Object Notation
YAML	YAML Ain't Markup Language
MDAS	Management Data Analytics Service
MDT	Minimization of Drive Tests
MnS	Management Service
NF	Network Function
NRM	Network Resource Model
NSSI	NetworkSlice Subnet Instance
NWDAF	NetWork Data Analytics Function
QoE	Quality of Experience
SLA	Service Level agreement
SLS	Service Level Specification

4 Communication service assurance service

4.1 Stage 2

4.1.1 Void

4.1.2 Model

4.1.2.1 Imported and associated information entities

4.1.2.1.1 Imported information entities and local labels

Label reference	Local label		
TS 28.622 [5], IOC, Top	Тор		

4.1.2.1.2 Associated information entities and local labels

Label reference	Local label
TS 28.622 [5], IOC, SubNetwork	SubNetwork
TS 28.541 [6], IOC, NetWorkSlice	NetworkSlice
TS 28.541 [6], IOC, NetWorkSliceSubnet	NetworkSliceSubnet
TS 28.622 [5], IOC, ManagedElement	ManagedElement
TS 28.541 [6], attribute, serviceProfileId	serviceProfileId
TS 28.541 [6], attribute, sliceProfileId	sliceProfileId
TS 28.541 [6], attribute, taiList	taiList

4.1.2.2 Class diagram

4.1.2.2.1 Relationships

This clause depicts the set of classes that encapsulates the information relevant for this MnS. This clause provides an overview of the relationships between relevant classes in UML. This clause provides an overview of the relationships between relevant classes in UML. Subsequent clauses provide more detailed specification of various aspects of these classes.

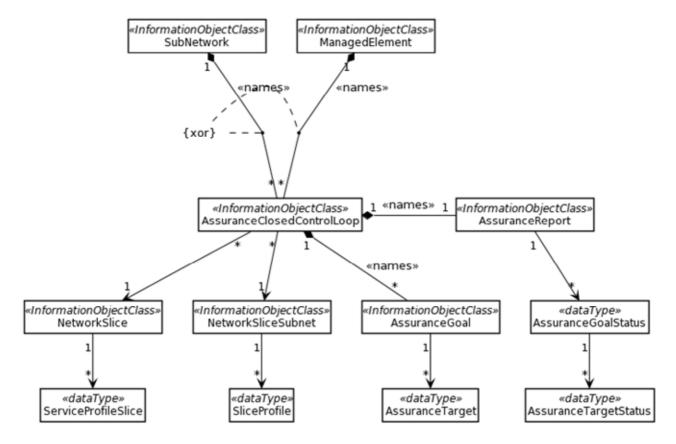


Figure 4.1.2.2.1.1: Assurance management NRM fragment

4.1.2.2.2 Inheritance

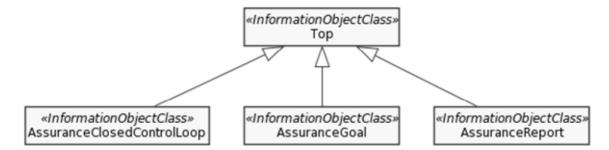


Figure 4.1.2.2.2.1: Assurance management inheritance relationships

4.1.2.3 Class definitions

4.1.2.3.1 AssuranceClosedControlLoop

4.1.2.3.1.1 Definition

This class represents the information for controlling and monitoring an assurance closed control loop associated with a NetworkSlice or NetworkSliceSubnet. It can be name-contained by SubNetwork or ManagedElement.

To express the assurance closed control loop goals, the MnS consumer needs to request the MnS producer to create an AssuranceClosedControlLoop on the MnS producer. The MnS producer may trigger to create the AssuranceClosedControlLoop as well, for example, when an instance of NetworkSlice or NetworkSliceSubnet is created, MnS producer may create an instance of AssuranceClosedControlLoop associated to the instance of NetworkSlice or NetworkSliceSubnet to assure the target described in ServiceProfile or SliceProfile. For the deletion of the assurance closed control loop, the MnS consumer needs to request the MnS producer to delete the AssuranceClosedControlLoop to free up resources on the MnS producer. MnS producer also can trigger to delete AssuranceClosedControlLoop to free up resources by itself.

For temporary deactivation of the assurance closed control loop, the MnS consumer can modify the value of the administrative state attribute to "LOCKED". The MnS producer may disable the assurance closed control loop, for example in conflict situations, by setting the operational state attribute to "disabled". When a closed control loop is enabled by the MnS producer, the operational state is set again to "enabled". For the activation of an assurance closed control loop, the MnS consumer can modify the value of the administrative state attribute to "UNLOCKED".

An AssuranceClosedControlLoop can name-contain multiple instances of AssuranceGoal which represents the assurance goal and corresponding observed or predicted goal fulfilment information (see clause 4.1.2.3.2). The AssuranceGoal may optionally include an assurance scope in terms of location (see clause 4.1.2.3.2).

The attribute "controlLoopLifeCyclePhase" is used to keep track of the lifecycle of an AssuranceClosedControlLoop.

The attribute aCCLDisallowedList is used to descope the ACCL.-See clause 6.1.6 of TS 28.535 [17]. Each entry in the list indicates a specific list of attributes belonging to a managedEntity identified by the managedEntityIdentifier which the ACCL is not allowed to modify.

4.1.2.3.1.2 Attributes

The AssuranceClosedControlLoop IOC includes attributes inherited from Top IOC (defined TS 28.622[5]) and the following attributes:

Attribute name	S	isReadable	isWritable	isInvariant	isNotifyable
operationalState	M	Т	F	F	Т
administrativeState	M	Т	Т	F	Т
controlLoopLifeCyclePhase	М	Т	Т	F	T
aCCLDisallowedList	0	Т	Т	F	Т
Attributes related to role					
networkSliceRef	CM	Т	Т	F	Т
networkSliceSubnetRef	CM	Т	Т	F	Т

4.1.2.3.1.3 Constraints

Name	Definition
networkSliceSubnetRef	Condition: the AssuranceGoal applies to a NetworkSliceSubNet
networkSliceRef	Condition: the AssuranceGoal applies to a NetworkSlice

4.1.2.3.1.4 Notifications

The common notifications defined in clause 4.1.2.5 are valid for this IOC, without exceptions or additions.

4.1.2.3.2 AssuranceGoal

4.1.2.3.2.1 Definition

This IOC represents assurance goal.

To express a new assurance goal for the assurance closed control loop, the MnS consumer needs to request the MnS producer to create an instance of AssuranceGoal. MnS producer can also trigger the creation of an instance of AssuranceGoal. For example, when a new instance NetworkSlice or NetworkSliceSubnet is created on the MnS producer and the corresponding SLS needs to be assured, a new instance of AssuranceGoal needs to be created and associated to the new instance NetworkSlice or NetworkSliceSubnet by configuring the attributes "networkSliceRef" or "networkSliceSubnetRef" and corresponding attributes "serviceProfileId" and "sliceProfileId".

The attribute "assuranceTargetList" defines a list of assurance targets (the subset of attributes from an SLS, i.e. a ServiceProfile or a SliceProfile, that are subject to assurance requirements.) that should be assured by the AssuranceClosedControlLoop. The attribute "assuranceTargetList" is configured by MnS producer based on the specified ServiceProfile or SliceProfile.

NOTE: Multiple instances of AssuranceGoal can be created for a single instance of NetworkSlice or NetworkSliceSubnet.

4.1.2.3.2.2 Attributes

The AssuranceGoal IOC includes attributes inherited from Top IOC (defined TS 28.622[5]) and the following attributes:

Attribute name	S	isReadable	isWritable	isInvariant	isNotifyable
assuranceTargetList	М	Т	F	F	Т
sliceProfileId	CM	Т	Т	F	Т
serviceProfileId	CM	Т	Т	F	Т
observationTime	M	Т	Т	F	Т
assuranceScope	0	Т	F	F	Т

4.1.2.3.2.3 Attribute constraints

Name	Definition
sliceProfileId	Condition: the AssuranceGoal applies to a NetworkSliceSubNet
serviceProfileId	Condition: the AssuranceGoal applies to a NetworkSlice

4.1.2.3.2.4 Notifications

The common notifications defined in subclause 4.1.2.5 are valid for this IOC, without exceptions or additions.

4.1.2.3.3 Void

4.1.2.3.4 Void

4.1.2.3.5 AssuranceTarget <<dataType>>

4.1.2.3.5.1 Definition

This data type represents a single attribute name-value-pair of which one or more are included in an AssuranceGoal.

4.1.2.3.5.2 Attributes

Attribute name	S	isReadable	isWritable	isInvariant	isNotifyable
assuranceTargetName	M	Т	Т	F	T
assuranceTargetValue	M	Т	F	F	Т

4.1.2.3.5.3 Attribute constraints

No constraints have been defined for this document.

4.1.2.3.5.4 Notifications

The common notifications defined in clause 4.1.2.5 are valid for the <<IOC>> using this <<dataType>> as one of its attributes, shall be applicable.

4.1.2.3.6 AssuranceGoalStatus <<dataType>>

4.1.2.3.6.1 Definition

This data type represents the observed and/or predicted AssuranceGoal fulfilment status.

To obtain the observed predicted status of the the goal fulfilment information, the MnS consumer can query the attributes "AssuranceGoalStatusObserved" and "AssuranceGoalStatusPredicted" from MnS producer. The attributes "AssuranceGoalStatusObserved" and "AssuranceGoalStatusPredicted" are configured by MnS producer at the end of an observation period. The observation period is assigned by MnS consumer through requesting the MnS producer to set attribute "observationTime". The status of the goal fulfilment is considered FULFILLED if all the constituent targets are FULFILLED.

4.1.2.3.6.2 Attributes

Attribute name	Support Qualifier	isReadable	isWritable	isInvariant	isNotifyable
assuranceGoalStatusId	M	Т	F	F	Т
assuranceGoalId	0	Т	F	F	Т
assuranceGoalStatusObserved	0	T	F	F	T
assuranceGoalStatusPredicted	0	T	F	F	Т
assuranceTargetStatusList	0	Т	F	F	Т

4.1.2.3.6.3 Attribute constraints

No constraints have been defined for this document.

4.1.2.3.6.4 Notifications

The common notifications defined in clause 4.1.2.5 are valid for this <<IOC>>>, without exceptions or additions.

4.1.2.3.7 AssuranceTargetStatus <<dataType>>

4.1.2.3.7.1 Definition

This data type represents the observed and/or predicted target fulfilment status.

To obtain the observed predicted status of the target fulfilment information, the MnS consumer can query the attributes "AssuranceTargetStatusObserved" and "AssuranceTargetPredicted" from MnS producer. The attributes "AssuranceTargetStatusObserved" and

"AssuranceTargetStatusPredicted" are configured by MnS producer at the end of an observation period. The observation period is assigned by MnS consumer through requesting the MnS producer to set attribute "observationTime". The status of the target fullfilment is considered FULFILLED if all the constituent target are FULFILLED.

Attribute name	Support Qualifier	isReadable	isWritable	isInvariant	isNotifyable
assuranceTargetStatusId	M	Т	F	F	Т
assuranceTargetName	0	Т	F	F	Т
assuranceTargetStatusObserved	0	Т	F	F	T
assuranceTargetStatusPredicted	0	Т	F	F	T

4.1.2.3.7.3 Attribute constraints

No constraints have been defined for this document.

4.1.2.3.7.4 Notifications

The common notifications defined in clause 4.1.2.5 are valid for the <<IOC>> using this <<dataType>> as one of its attributes, shall be applicable.

4.1.2.3.8 AssuranceReport <<IOC>>

4.1.2.3.8.1 Definition

This class represents the attributes of assurance report, e.g, the information about one or multiple AssuranceGoalStatus and one or multiple AssuranceTargetStatus.

The attribute "assuranceGoalStatusList" defines a list of AssuranceGoalStatus.

AssuranceReport represents the monitoring information of an assurance closed control loop. An AssuranceReport is contained by an AssuranceClosedControlLoop. There is one AssuranceReport per assurance closed control loop for an observation time. The content of the AssuranceReport may be different for different observation time. According to the AssuranceGoal and the AssuranceReport, the consumer performs closed control loop governance as described in clause "4.2.5 Closed control loop governance and monitoring" in TS 28.535 [17].

4.1.2.3.8.2 Attributes

Attribute name	Support Qualifier	isReadable	isWritable	isInvariant	isNotifyable
assuranceGoalStatusList	0	T	F	F	T
Attributes related to role					
assuranceGoalRef	0	T	F	F	T

4.1.2.3.8.3 Attribute constraints

No constraints have been defined for this document

4.1.2.3.8.4 Notifications

The common notifications defined in subclause 4.1.2.5 are valid for this IOC, without exceptions or additions.

4.1.2.3.9 AssuranceScope <<dataType>>

4.1.2.3.9.1 Definition

It indicates the target for assurance goal in terms of location. A particular ACCL can target for a particular location. The assurance goal status is ascertained based on the appropriately collected performance measurements as per the target location.

4.1.2.3.9.2 Attributes

Attribute name	S	isReadable	isWritable	isInvariant	isNotifyable
taiList	0	Т	F	F	T

4.1.2.3.9.3 Attribute constraints

No constraints have been defined for this document.

4.1.2.3.9.4 Notifications

The common notifications defined in clause 4.1.2.5 are valid for the <<IOC>> using this <<dataType>> as one of its attributes, shall be applicable.

4.1.2.3.10 ACCLDisallowedAttributes <<datatype>>

4.1.2.3.10.1 Definition

This data type represents attributes which an ACCL is not allowed to change. The first attribute "managedEntityIdentifier" identifies the DN of the SubNetwork or ManagedElement, the second attribute is a list of attributeNames of the Subnetwork or ManagedElement.

4.1.2.3.10.2 Attributes

Attribute name	Support Qualifier	isReadable	isWritable	isInvariant	isNotifyable
managedEntityIdentifier	M	Т	Т	F	Т
attributeNameList	M	Т	Т	F	Т

4.1.2.3.10.3 Constraints

No constraints have been defined for this document.

4.1.2.3.10 .4 Notifications

The common notifications defined in clause 4.1.2.5 are valid for this IOC, without exceptions or additions.

4.1.2.4 Attribute definitions

4.1.2.4.1 Attribute properties

The following table defines the properties of attributes that are specified in the present document.

Table 4.1.2.4.1.1

Attribute Name	Documentation and Allowed Values	Properties
controlLoopLifeCyclePhas e	It indicates the lifecycle phase of the AssuranceClosedControlLoop instance.	type: Enum multiplicity: 1 isOrdered: N/A
	AllowedValues: Preparation, Commissioning, Operation and Decommissioning.	isUnique: N/A defaultValue: NULL isNullable: False
assuranceTargetName	The name of the attribute which is part of AssuranceTarget and AssuranceTargetStatus. The assuranceTargetName uniquely identifies the name of an AssuranceTarget instance in corresponding AssuranceTargetStatus instance. The assuranceTargetName shall be equal to the name of an attribute in the relevant ServiceProfile or SliceProfile. The relevant ServiceProfile or SliceProfile is identified by the attribute serviceProfileId or sliceProfileId in the	type: String multiplicity: 1 isOrdered: N/A isUnique: N/A defaultValue: None isNullable: False
assuranceTargetValue	AssuranceGoal. The value of the attribute which is part of AssuranceTarget	type: String multiplicity: 1 isOrdered: N/A isUnique: N/A defaultValue: None isNullable: False
assuranceTargetList	This is an attribute containing a list of AssuranceTarget(s) that are part of an AssuranceGoal	type: AssuranceTarget multiplicity: 1* isOrdered: False isUnique: True defaultValue: None isNullable: False
observationTime	It indicates the observation period of assuranceGoalStatusObserved and assuranceGoalStatusPredicted. The assurance goal will be observed from the start of each observation period, then at the end of each observation period, the value for assuranceGoalStatusObserved and assuranceGoalStatusPredicted will be derived and configured. The observation time is expressed in seconds.	type: Integer multiplicity: 1 isOrdered: N/A isUnique: N/A defaultValue: None isNullable: False
assuranceGoalStatusObser ved	It holds the status of the observed goal fulfilment to the assuranceGoal. The value is FULFILLED only if all the constituent assuranceTargetStatusObserved are FULFILLED. During the initial operation of a closed control loop no fulfilment information may be available to report, the value NO_REPORT will be used. allowedValues: "NO_REPORT, "FULFILLED", "NOT_FULFILLED Editor's Note: Whether a more suiteable phrase for NO_REPLY is needed is FFS.	type: ENUM multiplicity: 1 isOrdered: N/A isUnique: N/A defaultValue: None isNullable: False

assuranceGoalStatusPredicted	It holds the status of the predicted future goal fulfilment to the assuranceGoal . The value is FULFILLED only if all the constituent assuranceTargetStatusPredicted are FULFILLED. During the initial operation of a closed control loop no fulfilment information may be available to report, the value NO_REPORT will be used. allowedValues: "NO_REPORT", "FULFILLED", "NOT_FULFILLED". Editor's Note: Whether a more suiteable phrase for NO_REPLY is needed is FFS.	type: ENUM multiplicity: 1 isOrdered: N/A isUnique: N/A defaultValue: None isNullable: False
assuranceTargetStatusObs erved	It holds the status of the observed target fulfilment to the assuranceGoal. allowedValues: "FULFILLED", "NOT_FULFILLED	type: ENUM multiplicity: 1 isOrdered: N/A isUnique: N/A defaultValue: None isNullable: False
assuranceTargetStatusPre dicted	It holds the status of the predicted future target fulfilment to the assuranceGoal allowedValues: "FULFILLED", "NOT_FULFILLED"	type: ENUM multiplicity: 1 isOrdered: N/A isUnique: N/A defaultValue: None isNullable: False
networkSliceRef	It holds the reference to the NetworkSlice instance subject to assurance requirements	type: Dn multiplicity: 1 isOrdered: N/A isUnique: N/A defaultValue: None isNullable: False
networkSliceSubnetRef	It holds the reference to the NetworkSliceSubnet instance subject to assurance requirements	type: Dn multiplicity: 1 isOrdered: N/A isUnique: N/A defaultValue: None isNullable: False
operationalState	It indicates the operational state of the AssuranceClosedControlLoop instance. It describes whether the resource is installed and partially or fully operable (Enabled) or the resource is not installed or not operable (Disabled). Allowed values; Enabled/Disabled allowedValues: "ENABLED", "DISABLED". The meaning of these values is as defined in 3GPP TS 28.625 [14] and ITU-T X.731 [15].	type: ENUM multiplicity: 1 isOrdered: N/A isUnique: N/A defaultValue: Disabled isNullable: False
administrativeState	It indicates the administrative state of the AssuranceClosedControlLoop instance. It describes the permission to use or the prohibition against using the AssuranceClosedControlLoop instance. The administrative state is set by the MnS consumer. Allowed values; Locked/Unlocked allowedValues: "LOCKED", "UNLOCKED". The meaning of these values is as defined in 3GPP TS 28.625 [14] and ITU-T X.731 [15].	type: ENUM multiplicity: 1 isOrdered: N/A isUnique: N/A defaultValue: Locked isNullable: False

assuranceScope	It indicates the target for assurance goal in terms of	type: AssuranceScope
	a particular location.	multiplicity: 1
	'	isOrdered: N/A
	Allowed values: Not Applicable	isUnique: N/A
		defaultValue: NA
		isNullable: False
ManagedEntityIdentifier	The DN of a managed entity	Type: DN
		multiplicity: 01
	Allowed values: not applicable	isOrdered: N/A
		isUnique: N/A
		defaultValue: NA
	TI :	isNullable: False
attributeNameList	This is a list parameter identifies a list of the attributes	Type:
	names of a ManagedElement or a Subnetwork	AttributeNameList of
	identified with ManagedEntityIdentifier that are not	String
	allowed to be modified by an ACCL.	multiplicity: * isOrdered: TrueFalse
		isUnique: True
	Allowed values: not applicable	defaultValue: NA
		isNullable: False
aCCLDisallowedList	This is a list of ACCLDisallowedAttributesparameter	Type:
accept barrow can rate	identifies the list of ManagedElement or Subnetwork	ACCLDisallowedAttribu
	identified with ManagedEntityIdentifier and	tes
	corresponding attributes that are not allowed to be	multiplicity: *
	modified by an ACCL.	isOrdered: TrueFalse
	modified by an ACCL.	isUnique: True
	Alleriadicalizations and applicable	defaultValue: NA
	Allowed values: not applicable	isNullable: False
assuranceGoalStatusId	The indication of the AssuranceGoalStatus.	type: IntegerString
		multiplicity: 1
		isOrdered: N/A
		isUnique: N/A
		defaultValue: None
		isNullable: False
assuranceTargetStatusId	The indication of the AssuranceTargetStatus.	type: IntegerString
		multiplicity: 1
		isOrdered: N/A
		isUnique: N/A
		defaultValue: None
	This is an attribute containing a list of	isNullable: False
assuranceGoalStatusList	This is an attribute containing a list of	type:
	assuranceGoalStatus	AssuranceGoalStatus
		multiplicity: 1* isOrdered: N/A
		isUnique: N/A
		defaultValue: None
		isNullable: False
assuranceTargetStatusLis	This is an attribute containing a list of	type:
t	assuranceTargetStatus	AssuranceTargetStatus
		multiplicity: 1*
		isOrdered: N/A
		isUnique: N/A
		defaultValue: None
		isNullable: False
assuranceGoalDnId	It holds the identity in AssuranceGoalStatus that	type: Dn
	uniquely identifies the corresponding Dn of the	multiplicity: 1
	AssuranceGoal instance for which the	isOrdered: N/A
	assuranceGoalStatus applies	isUnique: N/A
		defaultValue: None
		isNullable: False
NOTE 1: Void		
NOTE 2: Void		

4.1.2.4.2 Constraints

No constraints have been identified for this document.

4.1.2.4.3 Notifications

This subclause presents a list of notifications, defined in [7], that provisioning management service consumer can receive. The notification parameter objectClass/objectInstance, defined in [10], would capture the DN of an instance of an IOC defined in the present document.

4.1.2.5 Common notifications

4.1.2.5.1 Alarm notifications

This clause presents a list of notifications, defined in TS 28.532 [7], that an MnS consumer may receive. The notification header attribute objectClass/objectInstance, defined in TS 32.302 [8], shall capture the DN of an instance of a class defined in the present document.

Name	Qualifier	Notes
notifyNewAlarm	М	
notifyClearedAlarm	М	-
notifyAckStateChanged	M	
notifyAlarmListRebuilt	M	-
notifyChangedAlarm	0	-
notifyCorrelatedNotificationChanged	0	-
notifyChangedAlarmGeneral	0	-
notifyComments	0	-
notifyPotentialFaultyAlarmList	0	

4.1.2.5.2 Configuration notifications

This clause presents a list of notifications, defined in TS 28.532 [7], that an MnS consumer may receive. The notification header attribute objectClass/objectInstance, defined in TS 32.302 [8], shall capture the DN of an instance of a class defined in the present document.

Name	Qualifier	Notes
notifyMOICreation	0	
notifyMOIDeletion	0	
notifyMOIAttributeValueChanges	0	
notifyMOIChanges	0	
notifyEvent	0	

4.1.3 Procedures

4.1.3.1 SLS Assurance Procedure

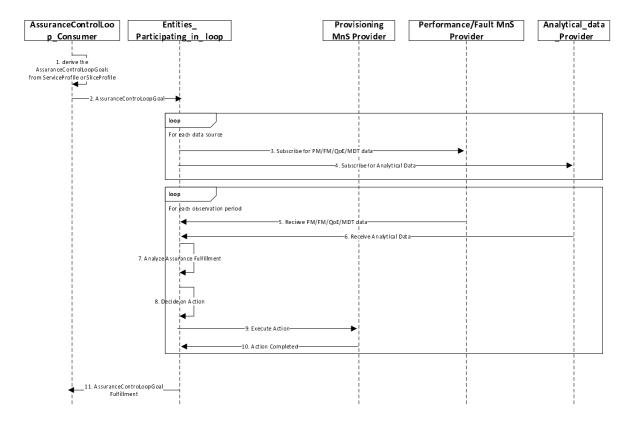


Figure 4.1.3.1.1 SLS assurance procedure

For the purpose of the procedure shown in Figure 4.1.3.1.1 "entities participating in the loop" refers to any entity in the 3GPP management system responsible for the functioning of an ACCL to ensure the AssuranceControlLoopGoal required by an AssuranceControlLoop_Consumer.

- 1. AssuranceControlLoop_consumer derives AssuranceControlLoopGoal from the ServiceProfile or SliceProfile.
- 2. AssuranceControlLoop_consumer provides the AssuranceControlLoopGoal to Entities_Participating_in_loop by utilizing the provision management services defined in as defined in clause 11.1.1.3 of TS 28.532 [7].
- NOTE 1: In case the Entities_Participating_in_loop represents CrossDomain_Entities_Participating_in_loop, the AssuranceControlLoopGoal is the attribute(s) of the ServiceProfile. In case the Entities_Participating_in_loop represents Domain_Entities_Participating_in_loop, the AssuranceControlLoopGoal is the attribute(s) of the SliceProfile.
- 3. Entities_Participating_in_loop subscribes the related performance data (e.g., the packet delay related measurements), fault data, QoE data (e.g., buffer level) and MDT data from respective sources by utilizing the Operation establishStreamingConnection as defined in clause 6.2.1 of TS 28.550 [3].
- 4. Entities_Participating_in_loop, optionally, subscribes the related analytical data from MDAS producer or network functions, e.g., NWDAF. In case of NWDAF as a provider, Nnwdaf_EventsSubscription Service as defined in clause 4.2 of TS 29.520 [11] is used.
- 5. Entities_Participating_in_loop collects the related performance, fault, QoE and MDT data (e.g., the packet delay related measurements), fault data, QoE data (e.g., buffer level) and MDT data from respective sources by utilizing the Operation establishStreamingConnection as defined in clause 6.2.1 of TS 28.550 [3].
- 6. Entities_Participating_in_loop, optionally, collects the related analytical data from MDAS producer or network functions, e.g., NWDAF. In case of NWDAF as a provider, Nnwdaf_EventsSubscription Service as defined in clause 4.2 of TS 29.520 [11] is used.

- 7. Entities_Participating_in_loop assesses if the AssuranceControlLoopGoal has been fulfilled.
- 8. Entities_Participating_in_loop assesses if and which action to take in case the AssuranceControlLoopGoal has not been fulfilled.
- 9. As per the mitigation action (e.g., scale out) resources are changed, the generic provisioning management service as defined in clause 11.1 of TS 28.532 [7] is utilized for the same.
- 10. Action completed.
- NOTE 2: The Entities_Participating_in_loop continues to monitor and analyse the performance and perform the adjustment until the attribute(s) of SliceProfile is assured.
- 11. AssuranceControlLoop_consumer receives the confirmation of assurance fulfilment from Entities_Participating_in_loop by utilizing the provision management services defined in clause 11.1.1.3 of TS 28.532 [7].

4.2 Stage 3

4.2.1 Solution Set (SS) for JSON/YAML

The JSON/YAML solution set is documented in clause B.2.

Annex A (informative): Control loop deployed in different layers

A.1 Introduction

This example gives a high-level view of control loops deployed in different layers, which consists of control loop in communication service layer, control loop in network slice layer, control loop in network slice subnet layer and control loop in NF layer, as described as Figure A.1.1, where the analytic could be leverage MDAS, and different control loops can provide input (interact with) to other control loops (in the same layer or different layers) and obtain the output from other control loops (in the same layer or different layers).

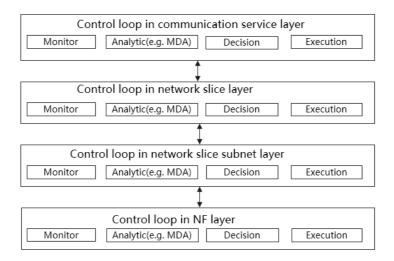


Figure A.1.1: Control loop in different layers

A.2 Control loop in communication service layer

SLA/SLS requirements provided from CSC are translated into serviceProfile, which represents the requirements for communication service assurance to the CSP. Coordination between control loop in communication service layer and control loop in network slice layer is needed to calculate the communication service requirements and to assure the communication service SLA/SLS requirements.

When the communication service is active, network slice performance is monitored and analysed for the communication service according to end user service experiences.

If service degradation occurs or it is predicted, the 3GPP management system could take actions, i.e. the allocated resources are scaled up or the SLS is adjusted based on pre-agreement/interaction between CSP and CSC.

A.3 Control loop in network slice layer

After receiving SLA/SLS requirements from service profile and completing the network slice provisioning, the network slice performance (e.g. KPI, QoE) are monitored and reported. Compared to the SLA/SLS requirements from service profile, when network slice performance is not met, the 3GPP management system identifies the root cause and may reconfigure the resources according to analytical report from MDAS producer. The network slice resources are also modified accordantly in case the network slice performance requirement needs to be changed based on communication service requirement adjustment.

A.4 Control loop in network slice subnet layer

After decomposing service profile to slice profile, the performance requirements for each network slice subnet are obtained. The 3GPP management system could have the capability of service observation (e.g., the supervision to the NSSI) based on MDAS. Based on such observation and comparison with initial subnet performance requirements, management actions on the NSSI might be performed if NSSI performance requirements fulfillment indicates a problem. Another possible scenario is that, when the NSSI performance requirement is changed because of the network slice modification management action, the NSSI resources might be also reconfigured.

A.5 Control loop in NF layer

NOTE: The control loop in NF layer is not addressed in the present document.

Annex B (normative): OpenAPI definition of the COSLA NRM

B.1 General

This annex contains the OpenAPI definition of the COSLA NRM in YAML format.

The Information Service (IS) of the COSLA NRM is defined in clause 4.

Mapping rules to produce the OpenAPI definition based on the IS are defined in TS 32.160 [10].

B.2 Solution Set (SS) definitions

B.2.1 OpenAPI document " TS28536_CoslaNrm.yml"

```
<CODE BEGINS>
openapi: 3.0.1
 title: coslaNrm
 version: 17.4.0
 description: >-
   OAS 3.0.1 specification of the Cosla NRM
   © 2024, 3GPP Organizational Partners (ARIB, ATIS, CCSA, ETSI, TSDSI, TTA, TTC).
   All rights reserved.
externalDocs:
 description: 3GPP TS 28.536 V17.3.0; Cosla NRM
 url: http://www.3gpp.org/ftp/Specs/archive/28_series/28.536/
paths: {}
components:
 schemas:
#----- Type definitions ------
   ControlLoopLifeCyclePhase:
     type: string
     enum:
       - PREPARATION
       - COMMISSIONING
       - OPERATION
       - DECOMMISSIONING
   ObservationTime:
      type: integer
   AssuranceGoalStatusObserved:
     type: string
     enum:
       - FULFILLED
       - NOT_FULFILLED
   AssuranceGoalStatusPredicted:
     type: string
      enum:
       - FULFILLED
       - NOT_FULFILLED
   AssuranceTargetStatusObserved:
     type: string
     enum:
       - FULFILLED
       - NOT_FULFILLED
```

```
AssuranceTargetStatusPredicted:
 type: string
  enum:
    - FULFILLED
    - NOT_FULFILLED
AssuranceTargetName:
  type: string
AssuranceTarget:
  type: object
  properties:
    assuranceTargetName:
     $ref: '#/components/schemas/AssuranceTargetName'
    assuranceTargetValue:
     type: string
AssuranceTargetList:
  type: array
  items:
    $ref: '#/components/schemas/AssuranceTarget'
AssuranceGoalStatus:
  type: object
 properties:
    assuranceGoalStatusId:
     type: string
    assuranceGoalId:
     $ref: 'TS28623_ComDefs.yaml#/components/schemas/Dn'
    assuranceGoalStatusObserved:
     $ref: '#/components/schemas/AssuranceGoalStatusObserved'
    assuranceGoalStatusPredicted:
     $ref: '#/components/schemas/AssuranceGoalStatusPredicted'
    assuranceGoalRef:
      $ref: 'TS28623_ComDefs.yaml#/components/schemas/Dn'
AssuranceGoalStatusList:
  type: array
  items:
    $ref: '#/components/schemas/AssuranceGoalStatus'
AssuranceTargetStatus:
  type: object
 properties:
   assuranceTargetStatusId:
     type: string
    assuranceTargetName:
      $ref: '#/components/schemas/AssuranceTargetName'
    assuranceTargetStatusObserved:
     $ref: '#/components/schemas/AssuranceTargetStatusObserved'
    assuranceTargetStatusPredicted:
     $ref: '#/components/schemas/AssuranceTargetStatusPredicted'
AssuranceTargetStatusList:
  type: array
  items:
     $ref: '#/components/schemas/AssuranceTargetStatus'
AttributeNameList:
  type: array
  items:
     type: string
ACCLDisallowedAttributes:
  type: object
 properties:
   managedEntityIdentifier:
      $ref: 'TS28623_ComDefs.yaml#/components/schemas/Dn'
    attributeNameList:
      $ref: '#/components/schemas/AttributeNameList'
AssuranceScope:
  type: object
  properties:
      $ref: 'TS28541_NrNrm.yaml#/components/schemas/TaiList'
```

```
#----- Definition of types for name-containments -----
   SubNetwork-ncO-CoslaNrm:
     type: object
     properties:
       AssuranceClosedControlLoop:
         $ref: '#/components/schemas/AssuranceClosedControlLoop-Multiple'
   ManagedElement-ncO-CoslaNrm:
      type: object
     properties:
       AssuranceClosedControlLoop:
         $ref: '#/components/schemas/AssuranceClosedControlLoop-Multiple'
#----- Definition of concrete IOCs ------
   MnS:
     oneOf:
        - type: object
         properties:
           SubNetwork:
             type: array
             items:
               $ref: '#/components/schemas/SubNetwork-ncO-CoslaNrm'
        - type: object
         properties:
           ManagedElement:
             type: array
             items:
               $ref: '#/components/schemas/ManagedElement-ncO-CoslaNrm'
   AssuranceClosedControlLoop-Single:
     allOf:
        - $ref: 'TS28623_GenericNrm.yaml#/components/schemas/Top'
        - type: object
         properties:
           attributes:
             type: object
             properties:
                   operationalState:
                     $ref: 'TS28623_ComDefs.yaml#/components/schemas/OperationalState'
                    administrativeState:
                     $ref: 'TS28623_ComDefs.yaml#/components/schemas/AdministrativeState'
                    controlLoopLifeCyclePhase:
                      $ref: '#/components/schemas/ControlLoopLifeCyclePhase'
                    aCCLDisallowedList:
                      $ref: '#/components/schemas/ACCLDisallowedAttributes'
           AssuranceGoal:
             $ref: '#/components/schemas/AssuranceGoal-Multiple'
             networkSliceRef:
               $ref: 'TS28623_ComDefs.yaml#/components/schemas/Dn'
             networkSliceSubnetRef:
               $ref: 'TS28623_ComDefs.yaml#/components/schemas/Dn'
   AssuranceGoal-Single:
      allOf:
       - - $ref: 'TS28623_GenericNrm.yaml#/components/schemas/Top'
        - type: object
         properties:
           attributes:
             allOf:
                - type: object
                  properties:
                   observationTime:
                     $ref: '#/components/schemas/ObservationTime'
                   assuranceTargetList:
                     $ref: '#/components/schemas/AssuranceTargetList'
                   assuranceScope:
                     $ref: '#/components/schemas/AssuranceScope'
                    serviceProfileId:
                     type: string
                    sliceProfileId:
                     type: string
   AssuranceReport-Single:
     allOf:
        - $ref: 'TS28623_GenericNrm.yaml#/components/schemas/Top'
        - type: object
         properties:
           attributes:
```

```
allOf:
                - type: object
                 properties:
                   assuranceGoalStatusList:
                     $ref: '#/components/schemas/AssuranceGoalStatusList'
#----- Definition of JSON arrays for name-contained IOCs -----
   {\tt AssuranceClosedControlLoop-Multiple:}
      type: array
      items:
       $ref: '#/components/schemas/AssuranceClosedControlLoop-Single'
   AssuranceGoal-Multiple:
     type: array
      items:
       $ref: '#/components/schemas/AssuranceGoal-Single'
#----- Definitions in TS 28.536 for TS 28.623 -----
   resources-coslaNrm:
      oneOf:
       - $ref: '#/components/schemas/MnS'
- $ref: '#/components/schemas/AssuranceClosedControlLoop-Single'
       - $ref: '#/components/schemas/AssuranceGoal-Single'
      - $ref: '#/components/schemas/AssuranceReport-Single'
<CODE ENDS>
```

Annex C (normative): AssuranceClosedControlLoop state management

An AssuranceClosedControlLoop is a logical object in the management system that represents complex interaction between the assurance information and configuration information of a grouping of resources. At any time, the management system needs to know the state of an AssuranceClosedControlLoop.

The ITU-T X.731 [15], to which [14] refers, has defined the inter-relation between the administrative state and operational state of systems in general. Figure X.1 shows the state diagram of an AssuranceClosedControlLoop, where the number in the Figure identify the state changes. The explanations for the state changes are described in Table C.1.

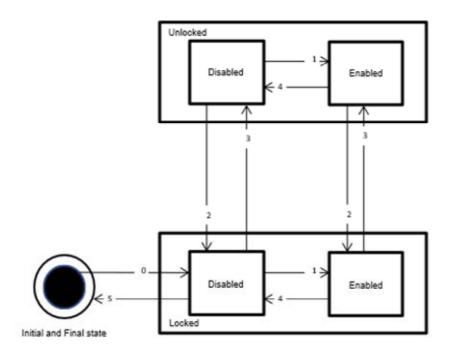


Figure C.1: AssuranceClosedControlLoop state diagram

In an AssuranceClosedControlLoop deployment scenario, the interactions between various management services allow the reconfiguration of the resources controlled by the AssuranceClosedControlLoop based on predefined goal(s). The interactions specified under the column "The state transition events and actions" of Table C.1 shall be present for the state transition.

Table C.1: The AssuranceClosedControlLoop state transition table

Trigger number	The state transition events and actions	State
0	The Assurance MnS producer responds positively to the "create ACCL" message, the ACCL is created and the state is set to Locked	Locked & Disabled
1	The Assurance MnS producer has assurance goals to fulfil and starts or resumes operation by setting the operational state to Enabled	Locked & Enabled
2	The Assurance MnS consumer suspends operation of the ACCL by setting the adminstrative state to Locked	Locked (Enabled or Disabled)
3	The Assurance MnS consumer resumes operation of the ACCL by setting the administrative state to Unlocked.	Unlocked

		(Enabled or Disabled)
4	The Assurance MnS producer does not have any assurance goals to fulfil and suspends operation by setting the operational state to Disabled	Disabled (Locked or Unlocked)
5	The Assurance MnS producer responds positively to the "delete ACCL" message, the ACCL is deleted, and the state is set to NULL (the Initial and Final state)	NULL

NOTE: The trigger numbers in the first column represent the state changes in Figure C.1

Annex D (informative): Appendix with UML code for model diagrams

D.1 UML code for Figure 4.1.2.2.1.1

```
@startum1
skinparam backgroundColor white
skinparam classBackgroundColor white
skinparam classBorderColor black
skinparam Shadowing false
skinparam noteBackgroundColor white
skinparam noteBorderColor black
skinparam NotelBorderColor red
skinparam arrowColor black
hide circle
hide members
class SubNetwork <<InformationObjectClass>>
class ManagedElement <<InformationObjectClass>>
class AssuranceClosedControlLoop <<InformationObjectClass>>
class AssuranceGoal <<InformationObjectClass>>
class NetworkSlice <<InformationObjectClass>>
class NetworkSliceSubnet <<InformationObjectClass>>
SubNetwork "1" *-- "*" AssuranceClosedControlLoop: <<names>> ManagedElement "1" *-- "*" AssuranceClosedControlLoop: <<names>>
AssuranceClosedControlLoop "1" *-left- "*" AssuranceGoal: <<names>> AssuranceClosedControlLoop "*" --> "1" NetworkSlice
AssuranceClosedControlLoop "*" --> "1" NetworkSliceSubnet
note "{xor}" as Note1
Note1 .. (SubNetwork, AssuranceClosedControlLoop)
Notel .. (ManagedElement, AssuranceClosedControlLoop)
@endum1
```

D.2 UML code for Figure 4.1.2.2.2.1

```
skinparam backgroundColor white
skinparam classBackgroundColor white
skinparam classBorderColor black
skinparam Shadowing false
skinparam noteBackgroundColor white
skinparam noteBorderColor black
skinparam NotelBorderColor red
skinparam arrowColor black
hide circle
hide members
class Top <<InformationObjectClass>>
class AssuranceClosedControlLoop <<InformationObjectClass>>
class AssuranceGoal <<InformationObjectClass>>
Top < | -- AssuranceClosedControlLoop
Top < | -- AssuranceGoal
@enduml
```

Annex E (informative): Change history

						Change history	
Date	Meeting	TDoc	CR	Rev	Cat	Subject/Comment	New
							version
2020-07	SA#88e					Upgrade to change control version	16.0.0
2020-09	SA#89e	SP-200749	0001	-	F	Update control loop deployed in different layers with SLA decomposition	16.1.0
2020-09	SA#89e	SP-200750	0004	_	F	Add references to clause 4.1.2.3	16.1.0
2020-09	SA#89e	SP-200750		_	F	Correct title and add references in clause 4.1.1	16.1.0
2020-09	SA#89e	SP-200750		_	F	Remove Editor's Note in clause 4.1.1	16.1.0
2020-09	SA#89e	SP-200750		_	F	Replace Editors Note in clause 4.1.1	16.1.0
2020-09	SA#89e	SP-200750		_	F	Add abbreviations to clause 3.3	16.1.0
2020-09	SA#09e SA#90e	SP-201050		_	F	Update references to other specifications	16.2.0
2020-12	SA#90e SA#90e	SP-201056		_	F	Update and make closed control loop term consistent	16.2.0
2020-12	SA#90e SA#90e	SP-201056			F	Add Annex on state management	16.2.0
2020-12	SA#90e	SP-201056		_	F	Implement Assurance Closed Loop model changes	16.2.0
2020-12	SA#90e SA#90e	3F-201030	0010	_		Correction in history table of SP numbers	16.2.1
2020-12	SA#90e SA#91e	SP-210151	0017	_	F	Remove conflicting attribute definitions	16.3.0
2021-03	SA#91e	SP-210151	0017	 	F	Clarify modelling of AssuranceGoal	16.3.0
2021-03	SA#91e	SP-210151		3	F	Correct OpenAPI definition of the COSLA NRM	16.3.0
2021-03	SA#91e SA#91e	SP-210151		3	F	Remove overview from stage 2 description	16.3.0
2021-03	SA#91e SA#91e	SP-210151	0022	2	F	Correct the misalignment information for COSLA NRM	16.3.0
2021-03	SA#91e SA#91e	SP-210151		1	F	Add explanation of entities in closed loop	16.3.0
2021-03	SA#91e SA#92e	SP-210405		-	C	Moving Assurance Observed and Predicted	17.0.0
2021-06	SA#92e SA#92e	SP-210405		_	В	Improve the readability of closed control loop NRM fragment	17.0.0
2021-00	SA#92e SA#94e	SP-211469		1	В	Focused ACCL	17.0.0
2021-12	SA#94e SA#94e	SP-211469	0036	1	F	Update the definition for attribute observationTime	17.1.0
2021-12	SA#94e SA#95e	SP-220174		1	F	Editorial on the definition of AssuranceClosedControlLoop	17.1.0
2022-03	SA#95e	SP-220174		1	F	Fixing the S qualifier	17.2.0
2022-03	SA#95e	SP-220174		-	В	Add with code of UML model diagrams	17.2.0
2022-03	SA#956	SP-220497	0039	_	A	Fixing OpenAPI Discoverability issue in CoslaNrm.yaml stage 3	17.2.0
2022-06	SA#96	SP-220497		 	A	OpenAPI file name and dependence change for coslaNrm.yaml	17.3.0
2022-06	SA#96	SP-220503			C	DraftCR fro TS 28.536	17.3.0
2022-06	SA#96	SP-220503		1	В	Add solution for disabling CL	17.3.0
2022-06	SA#96	SP-220504		-	A	Minor correction on the format for cosla yaml file	17.3.0
2022-06	SA#96	SP-220504		<u> </u>	A	Correct attribute properties of assuranceTargetList	17.3.0
2022-06	SA#96	31 -220304	0034	<u> </u>		CR implementation errors corrections	17.3.1
2022-00	SA#97e	SP-220860	0056	1	F	Add missing tags in stage 3	17.4.0
2022-09	SA#97e	31 -220000	0030	-	-	Alignment with FORGE code	17.4.1
2023-09	SA#99	SP-230196	0057		F	Adding missing assuranceScope in AssuranceGoal	17.5.0
2023-09	5A#33	31 -230190	0037		'	Adding missing assurance ocope in Assurance oda	17.5.0
2023-09	SA#101	SP-230944	0058	1	F	Rel-17 CR for TS28.536 Fix isWritable property of assuranceScope	17.6.0
						in AssuranceGoal	
2023-09	SA#101	SP-230944	0059	1	F	Rel-17 CR for TS28.536 Fix wrong clauses numbering in class definitions	17.6.0
0000 00	0.4.//.04	OD 000045	0001				47.0.0
2023-09	SA#101	SP-230940	0061	1	Α	Rel-17 CR for TS28.536 Fix ambiguous description in SLS Assurance Procedure	17.6.0
2023-12	SA#102	SP-231490	0064	-	F	Fix the properties of attributes	17.7.0
2023-12	SA#102	SP-231490	0065	1	F	Correction of attribute properties	17.7.0
2024-03	SA#103	SP-240186	0066	-	F	TS28.536 Rel18 correction to Schema definition Issues for SubNetwork and ManagedElement of OpenAPI SS	18.0.0

History

Document history		
V18.0.0	May 2024	Publication