ETSI TS 128 622 V18.8.0 (2024-10)



Universal Mobile Telecommunications System (UMTS);

LTE; 5G;

Telecommunication management;
Generic Network Resource Model (NRM)
Integration Reference Point (IRP);
Information Service (IS)
(3GPP TS 28.622 version 18.8.0 Release 18)



Reference RTS/TSGS-0528622vi80 Keywords 5G,LTE,UMTS

ETSI

650 Route des Lucioles F-06921 Sophia Antipolis Cedex - FRANCE

Tel.: +33 4 92 94 42 00 Fax: +33 4 93 65 47 16

Siret N° 348 623 562 00017 - APE 7112B Association à but non lucratif enregistrée à la Sous-Préfecture de Grasse (06) N° w061004871

Important notice

The present document can be downloaded from the ETSI Search & Browse Standards application.

The present document may be made available in electronic versions and/or in print. The content of any electronic and/or print versions of the present document shall not be modified without the prior written authorization of ETSI. In case of any existing or perceived difference in contents between such versions and/or in print, the prevailing version of an ETSI deliverable is the one made publicly available in PDF format on ETSI deliver.

Users should be aware that the present document may be revised or have its status changed, this information is available in the Milestones listing.

If you find errors in the present document, please send your comments to the relevant service listed under <u>Committee Support Staff</u>.

If you find a security vulnerability in the present document, please report it through our Coordinated Vulnerability Disclosure (CVD) program.

Notice of disclaimer & limitation of liability

The information provided in the present deliverable is directed solely to professionals who have the appropriate degree of experience to understand and interpret its content in accordance with generally accepted engineering or other professional standard and applicable regulations.

No recommendation as to products and services or vendors is made or should be implied.

No representation or warranty is made that this deliverable is technically accurate or sufficient or conforms to any law and/or governmental rule and/or regulation and further, no representation or warranty is made of merchantability or fitness for any particular purpose or against infringement of intellectual property rights.

In no event shall ETSI be held liable for loss of profits or any other incidental or consequential damages.

Any software contained in this deliverable is provided "AS IS" with no warranties, express or implied, including but not limited to, the warranties of merchantability, fitness for a particular purpose and non-infringement of intellectual property rights and ETSI shall not be held liable in any event for any damages whatsoever (including, without limitation, damages for loss of profits, business interruption, loss of information, or any other pecuniary loss) arising out of or related to the use of or inability to use the software.

Copyright Notification

No part may be reproduced or utilized in any form or by any means, electronic or mechanical, including photocopying and microfilm except as authorized by written permission of ETSI.

The content of the PDF version shall not be modified without the written authorization of ETSI.

The copyright and the foregoing restriction extend to reproduction in all media.

© ETSI 2024. All rights reserved.

Intellectual Property Rights

Essential patents

IPRs essential or potentially essential to normative deliverables may have been declared to ETSI. The declarations pertaining to these essential IPRs, if any, are publicly available for **ETSI members and non-members**, and can be found in ETSI SR 000 314: "Intellectual Property Rights (IPRs); Essential, or potentially Essential, IPRs notified to ETSI in respect of ETSI standards", which is available from the ETSI Secretariat. Latest updates are available on the ETSI Web server (https://ipr.etsi.org/).

Pursuant to the ETSI Directives including the ETSI IPR Policy, no investigation regarding the essentiality of IPRs, including IPR searches, has been carried out by ETSI. No guarantee can be given as to the existence of other IPRs not referenced in ETSI SR 000 314 (or the updates on the ETSI Web server) which are, or may be, or may become, essential to the present document.

Trademarks

The present document may include trademarks and/or tradenames which are asserted and/or registered by their owners. ETSI claims no ownership of these except for any which are indicated as being the property of ETSI, and conveys no right to use or reproduce any trademark and/or tradename. Mention of those trademarks in the present document does not constitute an endorsement by ETSI of products, services or organizations associated with those trademarks.

DECTTM, **PLUGTESTS**TM, **UMTS**TM and the ETSI logo are trademarks of ETSI registered for the benefit of its Members. **3GPP**TM and **LTE**TM are trademarks of ETSI registered for the benefit of its Members and of the 3GPP Organizational Partners. **oneM2M**TM logo is a trademark of ETSI registered for the benefit of its Members and of the oneM2M Partners. **GSM**[®] and the GSM logo are trademarks registered and owned by the GSM Association.

Legal Notice

This Technical Specification (TS) has been produced by ETSI 3rd Generation Partnership Project (3GPP).

The present document may refer to technical specifications or reports using their 3GPP identities. These shall be interpreted as being references to the corresponding ETSI deliverables.

The cross reference between 3GPP and ETSI identities can be found under https://webapp.etsi.org/key/queryform.asp.

Modal verbs terminology

In the present document "shall", "shall not", "should", "should not", "may", "need not", "will", "will not", "can" and "cannot" are to be interpreted as described in clause 3.2 of the <u>ETSI Drafting Rules</u> (Verbal forms for the expression of provisions).

"must" and "must not" are NOT allowed in ETSI deliverables except when used in direct citation.

Contents

Intelle	ectual Property Rights	2
Legal	Notice	2
Moda	al verbs terminology	2
Forew	word	9
Introd	duction	9
1	Scope	10
2	References	10
3	Definitions and abbreviations	12
3.1		
3.2		
4	Model	15
4 4.1		
4.2		
4.2.1		
4.2.2		
4.3		
4.3.1		
4.3.1.1	<u> </u>	
4.3.1.2		
4.3.2		
4.3.2a		
4.3.3	tal verbs terminology 2 sword 9 oduction 9 Scope 10 References 10 Definitions and abbreviations 12 Abbreviations 14 Model 15 Imported information entities and local labels 15 Class diagrams 15 Relationships 15 Inheritance 20 Class definitions 24 Ary 24 Arthoute 24 2 Arthoutes 24 3 Attribute constraints 24 4 Notifications 24 2a MnsAgent 24 2a MnsAgent 24 2a Attribute constraints 25 2a Attribute constraints 25 2a MnsAgedElement 25 2a MnsagedFunction 25 2a MnsagedFunction 26 2a Mithibute constraints 26 2a Minibute constraints 27 2a Minibute constraints 27 2a Minibute constraints 27 2a Minib	
4.3.3.1		
4.3.3.2		
4.3.3.3		
4.3.3.4	al Notice	
4.3.4	References 10 Definitions and abbreviations 12 1 Definitions 12 2 Abbreviations 14 Model 15 1 Imported information entities and local labels 15 2 Class diagrams 15 2.1 Relationships 15 2.2 Inheritance 20 3 Class definitions 24 3.1 Any 24 3.1.1 Definition 24 3.1.2 Attribute constraints 24 3.1.3 Attribute constraints 24 3.2 Void 24 3.2.1 Definition 24 3.2.2 Void 24 3.2.2 Attribute constraints 24 3.2.2.1 Definition 24 3.2.2.2 Attributes 25 3.2.2.3 Attribute constraints 25 3.2.2.4 Notifications 25 3.3.2 Attribute constraints 25 3.3.1 Definition 25 3.3.2 Attribute constraints 26 3.3.1 Definition 25 3.3.2 Attribute constraints <td< td=""></td<>	
4.3.4.1	_	
4.3.4.2		
4.3.4.3		
4.3.4.4		
4.3.5		
4.3.5.1		
4.3.5.2		
4.3.5.3		
4.3.5.4	4 Notifications	27
4.3.6	MeContext	27
4.3.6.1		
4.3.6.2		
4.3.6.3		
4.3.6.4	4 Notifications	28
4.3.7		28
4.3.7.1	1 Definition	28
4.3.7.2		-
4.3.7.3		
4.3.7.4		

4.3.8	TopX	
4.3.8.1	Definition	
4.3.8.2	Attributes	
4.3.8.3	Attribute constraints	
4.3.8.4	Notifications	
4.3.9	VsDataContainer	
4.3.9.1	Definition	
4.3.9.2	Attributes	
4.3.9.3	Attribute constraints	
4.3.9.4 4.3.10	NotificationsLink	
4.3.10	Definition	
4.3.10.1	Attributes	
4.3.10.2	Attributes Attribute constraints Attribute constraints	
4.3.10.4	Notifications	
4.3.11	EP_RP	
4.3.11.1	Definition	
4.3.11.2	Attributes	
4.3.11.3	Attribute constraints	
4.3.11.4	Notifications	31
4.3.12	Void	31
4.3.13	Void	
4.3.14	Void	
4.3.15	Void	
4.3.16	ThresholdMonitor	
4.3.16.1	Definition	
4.3.16.2	Attributes	
4.3.16.3 4.3.16.4	Attribute constraints	
4.3.16.4 4.3.17	Notifications	
4.3.17 4.3.17.1	Definition	
4.3.17.1	Attributes	
4.3.17.2	Attributes Attribute constraints	
4.3.17.4	Notifications	
4.3.18	Operation < <datatype>></datatype>	
4.3.18.1	Definition	
4.3.18.2	Attributes	
4.3.18.3	Attribute constraints	33
4.3.18.4	Notifications	33
4.3.19	SAP < <datatype>></datatype>	33
4.3.19.1	Definition	
4.3.19.2	Attributes	
4.3.19.3	Attribute constraints	
4.3.19.4	Notifications	
4.3.20	ManagedEntity < <proxyclass>></proxyclass>	
4.3.20.1 4.3.20.2	Definition	
4.3.20.2	Attributes	
4.3.20.4	Notifications	
4.3.21	HeartbeatControl	
4.3.21.1	Definition	
4.3.21.2	Attributes	
4.3.21.3	Attribute constraints	
4.3.21.4	Notifications	
4.3.22	NtfSubscriptionControl	35
4.3.22.1	Definition	
4.3.22.2	Attributes	
4.3.22.3	Attribute constraints	
4.3.22.4	Notifications	
4.3.23	Scope < <datatype>></datatype>	
4.3.23.1	Definition	36

4.3.23.2	Attributes	37
4.3.23.3	Attribute constraints	37
4.3.23.4	Notifications	37
4.3.24	Void	37
4.3.25	Void	37
4.3.27	Void	37
4.3.28	Void	37
4.3.29	Top	37
4.3.29.1	Definition	37
4.3.29.2	Attributes	37
4.3.29.3	Attribute constraints	37
4.3.29.4	Notifications	37
4.3.30	TraceJob	37
4.3.30.1	Definition	37
4.3.30.2	Attributes	38
4.3.30.3	Attribute constraints	39
4.3.30.4	Notifications	39
4.3.31	PerfMetricJob	39
4.3.31.1	Definition	39
4.3.31.2	Attributes	
4.3.31.3	Attribute constraints	
4.3.31.4	Notifications	
4.3.32	SupportedPerfMetricGroup < <datatype>></datatype>	
4.3.32.1	Definition	
4.3.32.2	Attributes	
4.3.32.3	Attribute constraints	
4.3.32.4	Notifications	
4.3.33	ReportingCtrl < <choice>></choice>	
4.3.33.1	Definition	
4.3.33.2	Attributes	
4.3.33.3	Attribute constraints	
4.3.33.4	Notifications	
4.3.34	ThresholdInfo < <datatype>></datatype>	
4.3.34.1	Definition	
4.3.34.2	Attributes	
4.3.34.3	Attribute constraints	
4.3.34.4	Notifications	
4.3.35	TraceReference < <datatype>></datatype>	
4.3.35.1		43
4.3.35.1	Attributes	
4.3.35.3	Attributes	
4.3.35.4	Notifications	
4.3.36	AreaConfig < <datatype>></datatype>	
4.3.36.1	Definition	
4.3.36.2	Attributes	
4.3.36.3	Attributes	
4.3.36.4	Notifications	
4.3.37	FreqInfo < <datatype>></datatype>	
	-	
4.3.37.1	Definition Attailantee	
4.3.37.2 4.3.37.3	Attributes	
	Attribute constraints	
4.3.37.4	Notifications	
4.3.38	AreaScope < <datatype>></datatype>	
4.3.38.1	Definition	
4.3.38.2	Attributes	
4.3.38.3	Attribute constraints	
4.3.38.4	Notifications	
4.3.39	Tai < <datatype>></datatype>	
4.3.39.1	Definition	
4.3.39.2	Attributes	
4.3.39.3	Attribute constraints	45

4.3.39.4	Notifications	45
4.3.40	MbsfnArea < <datatype>></datatype>	45
4.3.40.1	Definition	45
4.3.40.2	Attributes	45
4.3.40.3	Attribute constraints	
4.3.40.4	Notifications	45
4.3.41	MnsRegistry	45
4.3.41.1	Definition	45
4.3.41.2	Attributes	46
4.3.41.3	Attribute constraints	
4.3.41.4	Notifications	46
4.3.42	MnsInfo	46
4.3.42.1	Definition	46
4.3.42.2	Attributes	46
4.3.42.3	Attribute constraints	46
4.3.42.4	Notifications	46
4.3.43	ProcessMonitor < <datatype>></datatype>	47
4.3.43.1	Definition	
4.3.43.2	Attributes	47
4.3.43.3	Attribute constraints	48
4.3.43.4	Notifications	
4.3.44	Files	
4.3.44.1	Definition	
4.3.44.2	Attributes	
4.3.44.3	Attribute constraints	
4.3.44.4	Notifications	
4.3.45	File	
4.3.45.1	Definition	
4.3.45.2	Attributes	
4.3.45.3	Attribute constraints	
4.3.45.4	Notifications	
4.3.46	FileDownloadJob	
4.3.46.1	Definition	
4.3.46.2	Attributes	
4.3.46.3	Attribute constraints	
4.3.46.4	Notifications	
4.3.47	ManagementDataCollection	
4.3.47.1	Definition	
4.3.47.2	Attributes	
4.3.47.3	Attributes	50
4.3.47.4	Notifications	
4.3.48	TimeWindow < <choice>></choice>	
4.3.48.1	Definition Definition	
4.3.48.2	Attributes	
4.3.48.3	Attributes	
4.3.48.4	Notifications	
4.3.49	NodeFilter < <datatype>></datatype>	
4.3.49.1	Definition	
4.3.49.1 4.3.49.2	Attributes	
4.3.49.2 4.3.49.3	Attributes	
4.3.49.3 4.3.49.4	Notifications	
	Notifications	
4.3.50	ManagementData < <cnoice>></cnoice>	
4.3.50.1		
4.3.50.2	Attributes	
4.3.50.3	Attribute constraints	
4.3.50.4	Notifications	
4.3.51	AreaOfInterest < <choice>></choice>	
4.3.51.1	Definition	
4.3.51.2	Attributes	
4.3.51.3	Attribute constraints	
4 3 51 4	Notifications	55

4.3.52	GeoAreaToCellMapping < <datatype>></datatype>	
4.3.52.1	Definition	55
4.3.52.2	Attributes	
4.3.52.3	Attribute constraints	
4.3.52.4	Notifications	
4.3.53	GeoCoordinate < <datatype>></datatype>	
4.3.53.1	Definition	
4.3.53.2	Attributes	
4.3.53.3	Attribute constraints	
4.3.53.4	Notifications	
4.3.54	QMCJob	
4.3.54.1	Definition	
4.3.54.2	Attributes	
4.3.54.3	Attribute constraints	
4.3.54.4	Notifications	
4.3.55	GeoArea < <datatype>></datatype>	
4.3.55.1	Definition	
4.3.55.2	Attributes	
4.3.56	ExcessPacketDelayThresholds < <datatype>></datatype>	
4.3.56.1	Definition	
4.3.56.2	Attributes	
4.3.56.3	Attribute constraints	
4.3.56.4	Notifications	
4.3.57	TraceConfig < <datatype>></datatype>	
4.3.57.1	Definition	
4.3.57.2 4.3.57.3	Attributes	
4.3.57.3 4.3.57.4	Attribute constraints	
4.3.58	MdtConfig < <datatype>> Definition</datatype>	
4.3.58.1 4.3.58.2	Attributes	
4.3.58.3	Attributes	
4.3.58.4	Notifications	
4.3.59	ImmediateMdtConfig < <datatype>></datatype>	
4.3.59.1	Definition	
4.3.59.2	Attributes	
4.3.59.3	Attribute constraints	
4.3.59.4	Notifications	
4.3.60	LoggedMdtConfig < <datatype>></datatype>	
4.3.60.1	Definition	
4.3.60.2	Attributes	
4.3.60.3	Attribute constraints	65
4.3.60.4	Notifications	65
4.3.61	SupportedNotifications	65
4.3.61.1	Definition	65
4.3.61.2	Attributes	
4.3.61.3	Attribute constraints	
4.3.61.4	Notifications	
4.3.62	Scheduler	
4.3.62.1	Definition	
4.3.62.2	Attributes	
4.3.62.3	Attribute constraints	
4.3.62.4	Notifications	
4.3.63	SchedulingTime < <choice>></choice>	
4.3.63.1	Definition	
4.3.63.2	Attributes	
4.3.63.3 4.3.63.4	Attribute constraints	
4.3.63.4 4.3.64	Notifications TimeInterval < <datatype>></datatype>	
4.3.64.1	Definition	
4.3.64.2	Attributes	
1.J.U F.4	4 AVALUM WWW.	

History .			11
Annex (C (informative):	Change history	100
Annex l	B (informative):	PlanUML for figures	104
Annex A	A (informative):	Alternate class diagram	103
4.5.3	Threshold Crossir	g notifications	102
4.5.2	<u> </u>	ifications	
4.5.1		1S	
4.5		S	
4.4.2	Constraints		101
4.4.1		es	
4.4	Attribute definitions.		70
4.3.67.4	Notifications		69
4.3.67.3		traints	
4.3.67.2			
4.3.67.1		iiiig (\dataiype//	
4.3.67		nfig < <datatype>></datatype>	
4.3.66.4			
4.3.66.3		traints	
4.3.66.2			
4.3.66.1	_	CE->	
4.3.66		ce>>	
4.3.65.4		traints	
4.3.65.2 4.3.65.3			
4.3.65.1			
4.3.65		itor	
4.3.64.4			
4.3.64.3	1 10110 000 001012 01110		

Foreword

This Technical Specification has been produced by the 3rd Generation Partnership Project (3GPP).

The contents of the present document are subject to continuing work within the TSG and may change following formal TSG approval. Should the TSG modify the contents of the present document, it will be re-released by the TSG with an identifying change of release date and an increase in version number as follows:

Version x.y.z

where:

- x the first digit:
 - 1 presented to TSG for information;
 - 2 presented to TSG for approval;
 - 3 or greater indicates TSG approved document under change control.
- y the second digit is incremented for all changes of substance, i.e. technical enhancements, corrections, updates, etc.
- z the third digit is incremented when editorial only changes have been incorporated in the document.

Introduction

The present document is part of a TS-family covering the 3rd Generation Partnership Project; Technical Specification Group Services and System Aspects; Telecommunication management; as identified below:

28.621 Generic Network Resource Model (NRM) Integration Reference Point (IRP); Requirements;

28.622 Generic Network Resource Model (NRM) Integration Reference Point (IRP); Information Service (IS) :

28.623 Generic Network Resource Model (NRM) Integration Reference Point (IRP); Solution Set (SS) definitions.

The interface Itf-N, defined in 3GPP TS 32.102 [2], is built up by a number of Integration Reference Points (IRPs) and a related Name Convention, which realise the functional capabilities over this interface. The basic structure of the IRPs is defined in 3GPP TS 32.150 [4].

The present document is part of a set that has been developed for converged management solutions.

The present document is part of a set that is used for management and orchestration of 5G networks and network slicing.

1 Scope

The present document specifies the Generic network resource information that can be communicated between an MnS producer and MnS consumer for telecommunication network management purposes, including management of converged networks and networks that include virtualized network functions.

This document specifies the semantics of information object class attributes and relations visible across the reference point in a protocol and technology neutral way. It does not define their syntax and encoding.

This document supports the Federated Network Information Model (FNIM) concept described in [8] in that the relevant Information Object Class (IOC)s defined in this specification are directly or indirectly inherited from those specified in the Umbrella Information Model (UIM) of [9].

Note that the present document is applicable to deployment scenarios using the Service Based Management Architecture (SBMA) as defined in TS 28.533 [32]. For deployment scenarios using the IRP framework as defined in TS 32.102 [2] the latest Rel-14 version of TS 28.622 is applicable.

2 References

[12]

Void

The following documents contain provisions which, through reference in this text, constitute provisions of the present document.

- References are either specific (identified by date of publication, edition number, version number, etc.) or non-specific.
- For a specific reference, subsequent revisions do not apply.
- For a non-specific reference, the latest version applies. In the case of a reference to a 3GPP document (including a GSM document), a non-specific reference implicitly refers to the latest version of that document *in the same Release as the present document*.

[1]	3GPP TS 32.101: "Telecommunication management; Principles and high level requirements".
[2]	3GPP TS 32.102: "Telecommunication management; Architecture".
[3]	3GPP TS 32.302: "Telecommunication management; Configuration Management (CM); Notification Integration Reference Point (IRP): Information Service (IS)".
[4]	3GPP TS 32.150: "Telecommunication management; Integration Reference Point (IRP) Concept and Definitions".
[5]	3GPP TS 23.003: "Technical Specification Group Core Network and Terminals; Numbering, addressing and identification"
[6]	Void
[7]	ITU-T Recommendation X.710 (1991): "Common Management Information Service Definition for CCITT Applications".
[8]	TS 32.107: "Telecommunication management; Fixed Mobile Convergence (FMC) Federated Network Information Model (FNIM)"
[9]	TS 28.620: "Telecommunication management; Fixed Mobile Convergence (FMC) Federated Network Information Model (FNIM) Umbrella Information Model (UIM)"
[10]	TS 32.156: "Telecommunication management; Fixed Mobile Convergence (FMC) Model Repertoire"
[11]	Void

[13]	3GPP TS 32.300: "Telecommunication management; Configuration Management (CM); Name convention for Managed Objects".
[14]	3GPP TS 32.600: "Telecommunication management; Configuration Management (CM); Concept and high-level requirements".
[15]	ETSI GS NFV 003 V1.1.1: "Network Functions Virtualisation (NFV); Terminology for Main Concepts in NFV".
[16]	ETSI GS NFV-IFA 008 v2.1.1: "Network Functions Virtualisation (NFV); Management and Orchestration; Ve-Vnfm reference point - Interface and Information Model Specification".
[17]	ETSI GS NFV-IFA 015 v2.1.2: "Network Functions Virtualisation (NFV); Management and Orchestration; Report on NFV Information Model".
[18]	ETSI ES 202 336-12 V1.1.1: "Environmental Engineering (EE); Monitoring and control interface for infrastructure equipment (power, cooling and building environment systems used in telecommunication networks); Part 12: ICT equipment power, energy and environmental parameters monitoring information model".
[19]	ITU-T Recommendation X.731: "Information technology - Open Systems Interconnection - Systems Management: State management function".
[20]	3GPP TS 28.552: "Management and orchestration; 5G performance measurements".
[21]	3GPP TS 28.625: "State Management Data Definition Integration Reference Point (IRP); Information Service (IS) ".
[22]	3GPP TS 23.501: "System Architecture for the 5G System".
[23]	3GPP TS 23.502: "Procedures for the 5G System; Stage 2".
[24]	IETF RFC 791: "Internet Protocol".
[25]	IETF RFC 2373: "IP Version 6 Addressing Architecture".
[26]	3GPP TR 21.905: "Vocabulary for 3GPP Specifications".
[27]	3GPP TS 28.532: "Management and orchestration; Generic management services".
[28]	3GPP TS 28.554: "Management and orchestration; 5G end to end Key Performance Indicators (KPI)".
[29]	3GPP TS 32.421: "Telecommunication management; Subscriber and equipment trace; Trace concepts and requirements".
[30]	Void.
[31]	$ITU-T\ Recommendation\ X.733\ (02/92): "Information\ technology\ -\ Open\ Systems\ Interconnection\ -\ Systems\ Management:\ Alarm\ reporting\ function".$
[32]	3GPP TS 28.533: "Management and orchestration; Architecture framework".
[33]	3GPP TS 38.300: "NR; NR and NG-RAN Overall Description; Stage 2".
[34]	3GPP TS 38.413: "NG-RAN; NG Application Protocol (NGAP)".
[35]	3GPP TS 38.104: "NR; Base Station (BS) radio transmission and reception".
[36]	3GPP TS 38.321: "NR; Medium Access Control (MAC) protocol specification".
[37]	3GPP TS 36.321: "Evolved Universal Terrestrial Radio Access (E-UTRA); Medium Access Control (MAC) protocol specification".
[38]	3GPP TS 38.331: "NR; Radio Resource Control (RRC); Protocol specification".

[39]	3GPP TS 36.331: "Evolved Universal Terrestrial Radio Access (E-UTRA); Radio Resource Control (RRC); Protocol specification".
[40]	3GPP TS 25.321: "Medium Access Control (MAC) protocol specification".
[41]	3GPP TS 25.331: "Radio Resource Control (RRC); Protocol specification".
[42]	3GPP TS 38.304: "NR; User Equipment (UE) procedures in Idle mode and RRC Inactive state".
[43]	3GPP TS 37.320: "Universal Terrestrial Radio Access (UTRA) and Evolved Universal Terrestrial Radio Access (E-UTRA); Radio measurement collection for Minimization of Drive Tests (MDT); Overall description; Stage 2".
[44]	3GPP TS 28.705: "Telecommunication management; IP Multimedia Subsystem (IMS) Network Resource Model (NRM) Integration Reference Point (IRP); Information Service (IS)".
[45]	3GPP TS 28.702: "Telecommunication management; Core Network (CN) Network Resource Model (NRM) Integration Reference Point (IRP); Information Service (IS)".
[46]	3GPP TS 28.652: "Telecommunication management; Universal Terrestrial Radio Access Network (UTRAN) Network Resource Model (NRM) Integration Reference Point (IRP); Information Service (IS)".
[47]	3GPP TS 28.708: "Telecommunication management; Evolved Packet Core (EPC) Network Resource Model (NRM) Integration Reference Point (IRP); Information Service (IS)".
[48]	3GPP TS 28.541: " Management and orchestration; 5G Network Resource Model (NRM); Stage 2 and stage 3".
[49]	IETF RFC 8089: "The "file" URI Scheme".
[50]	3GPP TS 28.405: "Telecommunication management; Quality of Experience (QoE) measurement collection; Control and configuration".
[51]	3GPP TS 26.247: "Transparent end-to-end Packet-switched Streaming Service (PSS); Progressive Download and Dynamic Adaptive Streaming over HTTP (3GP-DASH)".
[52]	3GPP TS 26.114: "IP Multimedia Subsystem (IMS); Multimedia Telephony; Media handling and interaction".
[53]	3GPP TS 26.118: "Virtual Reality (VR) profiles for streaming applications".
[54]	IETF RFC 3339: "Date and Time on the Internet: Timestamps".
[55]	IETF RFC 6991: "Common YANG Data Types".
[56]	3GPP TS 28.658: "Telecommunication management; Evolved Universal Terrestrial Radio Access Network (E-UTRAN) Network Resource Model (NRM) Integration Reference Point (IRP); Information Service (IS)".
[57]	3GPP TS 28.558: "Management and orchestration; UE level measurements for 5G system".
[58]	3GPP TS 28.111: "Fault management"
[59]	3GPP TS 32.404: "Performance Management (PM); Performance measurements; Definitions and template".

3 Definitions and abbreviations

3.1 Definitions

For the purposes of the present document, the following terms and definitions apply. For terms and definitions not found here, please refer to 3GPP TS 32.101 [1], 3GPP TS 32.102 [2], 3GPP TS 32.150 [4] and 3GPP TS 32.600 [14].

Association: In general, it is used to model relationships between Managed Objects. Associations can be implemented in several ways, such as:

- 1) name bindings,
- 2) reference attributes, and
- 3) association objects.

This IRP stipulates that name containment associations shall be expressed through name bindings, but it does not stipulate the implementation for other types of associations as a general rule. These are specified as separate entities in the object models (UML diagrams). Currently however, all (non-containment) associations are modelled by means of reference attributes of the participating MOs.

Information Object Class (IOC): An IOC represents the management aspect of a network resource. It describes the information that can be passed/used in management interfaces. Their representations are technology agnostic software objects. IOC has attributes that represents the various properties of the class of objects. See the term "attribute" defined in [10]. Furthermore, IOC can support operations providing network management services invocable on demand for that class of objects. An IOC may support notifications that report event occurrences relevant for that class of objects. It is modelled using the stereotype "Class" in the UML meta-model. See TS 32.156 [10] for additional information on IOC.

Managed Object (MO): A MO is an instance of a Managed Object Class (MOC) representing the management aspects of a network resource. Its representation is a technology specific software object. It is sometimes called MO instance (MOI). The MOC is a class of such technology specific software objects. An MOC is the same as an IOC except that the former is defined in technology specific terms and the latter is defined in technology agnostic terms. MOCs are used/defined in SS level specifications. IOCs are used/defined in IS level specifications.

Management Information Base (MIB): A MIB is an instance of an NRM and has some values on the defined attributes and associations specific for that instance. In the context of the present document, an MIB consists of:

- 1) a Name space (describing the MO containment hierarchy in the MIB through Distinguished Names),
- 2) a number of Managed Objects with their attributes and
- 3) a number of Associations between these MOs. Also note that TMN (ITU-T Recommendation X.710 [7]) defines a concept of a Management Information Tree (also known as a Naming Tree) that corresponds to the name space (containment hierarchy) portion of this MIB definition. Figure 3.1 depicts the relationships between a Name space and a number of participating MOs (the shown association is of a non-containment type)

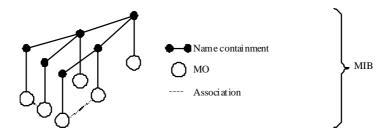


Figure 3.1: Relationships between a Name space and a number of participating MOs

Name space: A name space is a collection of names. The IRP name convention (see 3GPP TS 32.300 [13]) restricts the name space to a hierarchical containment structure, including its simplest form - the one-level, flat name space. All Managed Objects in a MIB are included in the corresponding name space and the MIB/name space shall only support a strict hierarchical containment structure (with one root object). A Managed Object that contains another is said to be the superior (parent); the contained Managed Object is referred to as the subordinate (child). The parent of all MOs in a single name space is called a Local Root. The ultimate parent of all MOs of all managed systems is called the Global Root.

Network resource: discrete entity represented by an Information Object Class (IOC) for the purpose of network and service management.

NOTE: A network resource may represent intelligence, information, hardware and software of a telecommunication network.

Network Resource Model (NRM): A collection of IOCs, inclusive of their associations, attributes and operations, representing a set of network resources under management.

Data node: This term is defined in TS 32.156 [10].

3.2 Abbreviations

For the purposes of the present document, the abbreviations given in 3GPP TR 21.905 [26] and the following apply. An abbreviation defined in the present document takes precedence over the definition of the same abbreviation, if any, in 3GPP TR 21.905 [26].

CAG Closed Access Group

DN Distinguished Name (see 3GPP TS 32.300 [13])

IOC Information Object Class

MN Main Node
MO Managed Object
MOC Managed Object Class
MOI Managed Object Instance

NID Network ID

NFVI Network Functions Virtualisation Infrastructure (NFVI): Defined in ETSI GS NFV 003 [15].

NPN Non-Public Network

PNI-NPN Public Network Integrated Non-Public Network

RDN Relative Distinguished Name (see 3GPP TS 32.300 [13])

SN Secondary Node

SNPN Standalone Non-Public Network

SS Solution Set

VNF Virtualised Network Function

4 Model

4.1 Imported information entities and local labels

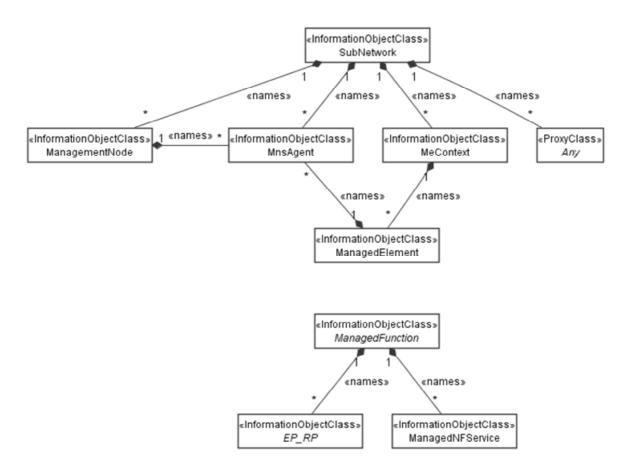
Label reference	Local label
3GPP TS 28.532 [27], notification, notifyMOICreation	notifyMOICreation
3GPP TS 28.532 [27], notification, notifyMOIDeletion	notifyMOIDeletion
3GPP TS 28.532 [27], notification, notifyMOIAttributeValueChanges	notifyMOIAttributeValueChanges
3GPP TS 28.532 [27], notification, notifyMOIChanges	notifyMOIChanges
3GPP TS 28.111 [58], notification, notifyNewAlarm	notifyNewAlarm
3GPP TS 28.111 [58], notification, notifyClearedAlarm	notifyClearedAlarm
3GPP TS 28.111 [58], notification, notifyChangedAlarm	notifyChangedAlarm
3GPP TS 28.111 [58], notification, notifyChangedAlarmGeneral	notifyChangedAlarmGeneral
3GPP TS 28.111 [58], notification, notifyCorrelatedNotificationChanged	notifyCorrelatedNotificationChanged
3GPP TS 28.111 [58], notification, notifyAckStateChanged	notifyAckStateChanged
3GPP TS 28.111 [58], notification, notifyComments	notifyComments
3GPP TS 28.111 [58], notification, notifyPotentialFaultyAlarmlist	notifyPotentialFaultyAlarmList
3GPP TS 28.111 [58], notification, notifyAlarmlistRebuilt	notifyAlarmListRebuilt
3GPP TS 28.532 [27], notification, notifyFileReady	notifyFileReady
3GPP TS 28.532 [27], notification, notifyFilePreparationError	notifyFilePreparationError
3GPP TS 28.620 [9], IOC, Domain_	Domain_
3GPP TS 28.620 [9], IOC, ManagedElement_	ManagedElement_
3GPP TS 28.620 [9], IOC, Function_	Function_
3GPP TS 28.620 [9], IOC, ManagementSystem_	ManagementSystem_
3GPP TS 28.620 [9], IOC, TopologicalLink_	TopologicalLink_
3GPP TS 28.620 [9], IOC, <i>Top_</i>	Top_
3GPP TS 28.541 [48], dataType, S-NSSAI	S-NSSAI
3GPP TS 28.658 [56], dataType, PLMNId	PLMNId

4.2 Class diagrams

4.2.1 Relationships

This clause depicts the set of classes (e.g. IOCs) that encapsulates the information relevant for this IRP. This clause provides the overview of the relationships of relevant classes in UML. Subsequent clauses provide more detailed specification of various aspects of these classes.

The following figure shows the containment/naming hierarchy and the associations of the classes defined in the present document. See Annex A of a class diagram that combines this figure with Figure 1 of [2], the class diagram of UIM.



NOTE 1: ManagedElement may be contained either

- -in a SubNetwork (since *SubNetwork* inherits from *Domain_* and *ManagedElement* inherits from *ManagedElement_* and *Domain_* name-contained *ManagedElement_* as observed in the figure of Annex A) or
- -in a MeContext instance as observed by the above figure or in the figure of Annex A. This either-or relation cannot be shown by using an {xor} constraint in the above figure. ManagedElement may also have no parent instance at all.
- NOTE 2: Void
- NOTE 3: If the configuration contains several instances of SubNetwork, exactly one SubNetwork instance shall directly or indirectly contain all the other SubNetwork instances.
- NOTE 4: The SubNetwork instance not contained in any other instance of SubNetwork is referred to as "the root SubNetwork instance".
- NOTE 5: ManagementNode shall be contained in the root SubNetwork instance.
- NOTE 6: If contained in a SubNetwork instance, MnsAgent shall be contained in the root SubNetwork instance.
- NOTE 7: Void
- NOTE 8: Void

Figure 4.2.1-1: NRM fragment

Each Managed Object is identified with a Distinguished Name (DN) according to 3GPP TS 32.300 [13] that expresses its containment hierarchy. As an example, the DN of a ManagedElement instance could have a format like:

 ${\tt SubNetwork=Sweden, MeContext=MEC-Gbg-1, ManagedElement=RNC-Gbg-1.}$



NOTE 8: Void NOTE 9: Void

Figure 4.2.1-2: Vendor specific data container NRM fragment

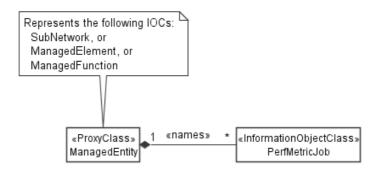


Figure 4.2.1-3: PM control NRM fragment

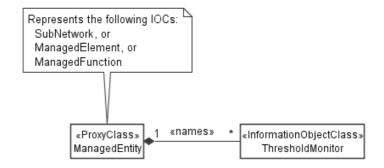


Figure 4.2.1-4: Threshold monitoring control NRM fragment

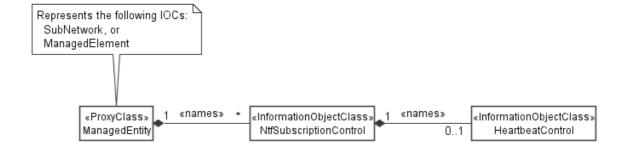


Figure 4.2.1-5: Notification subscription and heartbeat notification control NRM fragment

Figure 4.2.1-6: Void

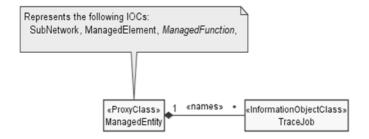


Figure 4.2.1-7: Trace control NRM fragment

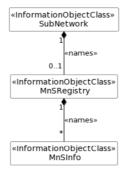


Figure 4.2.1-8: MnS Registry NRM fragment

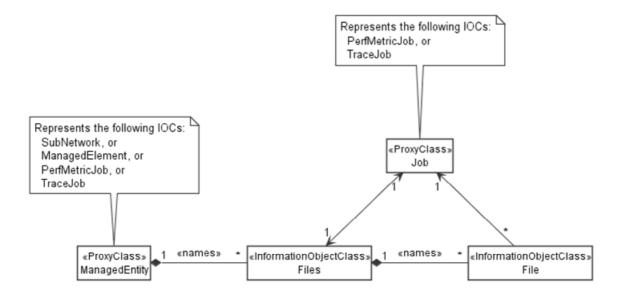


Figure 4.2.1-9: File retrieval NRM fragment

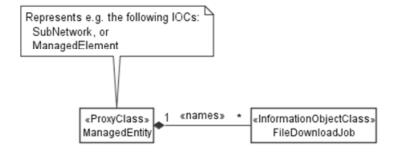


Figure 4.2.1-10: File download NRM fragment

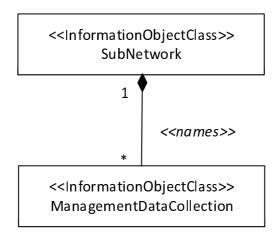


Figure 4.2.1-11: Management data collection NRM fragment

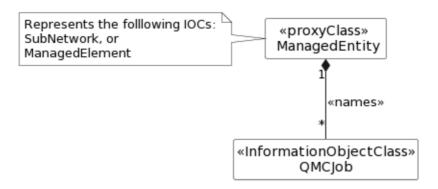


Figure 4.2.1-12: QoE Measurement Collection NRM fragment

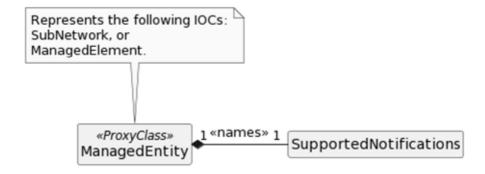


Figure 4.2.1-13: SupportedNotifications NRM fragment

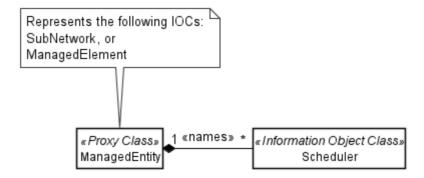


Figure 4.2.1-14: Scheduler NRM fragment

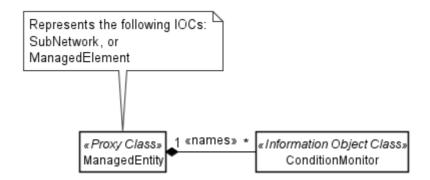


Figure 4.2.1-15: Condition monitor NRM fragment

4.2.2 Inheritance

This clause depicts the inheritance relationships.

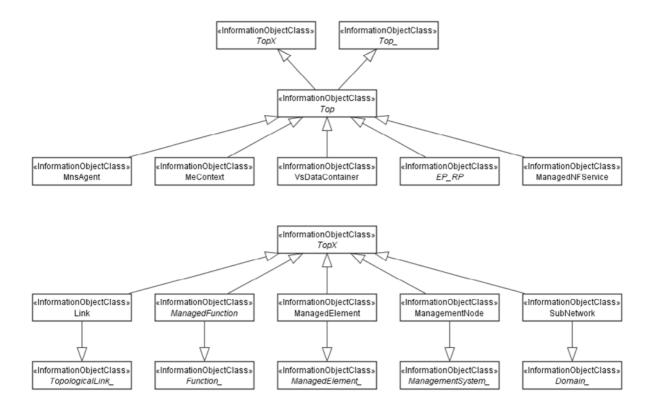


Figure 4.2.2-1: NRM fragment




Figure 4.2.2-2: PM control NRM fragment




Figure 4.2.2-3: Threshold monitoring control NRM fragment

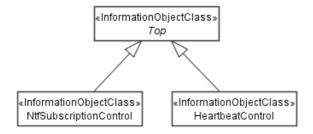


Figure 4.2.2-4: Notification subscription and heartbeat notification control NRM fragment

Figure 4.2.2-5: Void

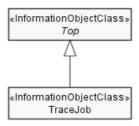


Figure 4.2.2-6: Trace control NRM fragment

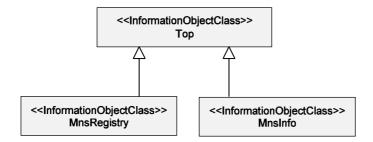


Figure 4.2.2-7: MnS Registry NRM fragment

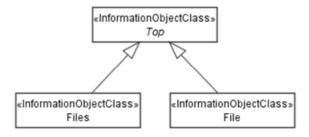


Figure 4.2.2-8: File retrieval NRM fragment



Figure 4.2.2-9: File download NRM fragment

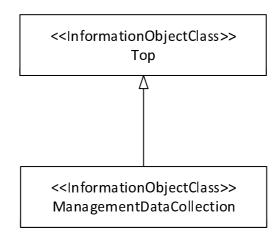


Figure 4.2.2-10: Management data collection NRM fragment

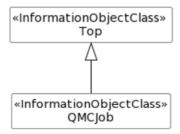


Figure 4.2.2-11: QoE Measurement Collection NRM fragment

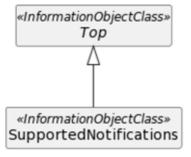


Figure 4.2.2-12: SupportedNotifications NRM fragment

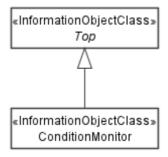


Figure 4.2.2-13: ConditionMonitor control NRM fragment

4.3 Class definitions

4.3.1 Any

4.3.1.1 Definition

This class represents the classes (e.g. IOC) that are not defined in this specification but are or will be defined in other IRP specification(s).

4.3.1.2 Attributes

None

4.3.1.3 Attribute constraints

None

4.3.1.4 Notifications

This class does not support any notification.

4.3.2 Void

4.3.2a MnsAgent

4.3.2a.1 Definition

The MnsAgent represents the MnS producers, incl. the supporting hardware and software, available for a certain management scope that is related to the object name-containing the MnS Agent.

The MnSAgent can be name-contained under an IOC as follows:

- 1) ManagementNode;
- 2) SubNetwork, if the SubNetwork does not contain a ManagementNode;
- 3) ManagedElement, if it is the root element.

In case the MnsAgent is name-contained under a ManagementNode, the management scope is the complete management scope of the ManagementNode or a subset thereof.

In case the MnsAgent is name-contained under a SubNetwork, the management scope is the complete SubNetwork or a subset thereof.

In case the MnsAgent is name-contained under a ManagedElement, the management scope is the complete ManagedElement or a subset thereof.

4.3.2a.2 Attributes

The MnSAgent IOC includes the attributes inherited from Top_IOC (defined in TS 28.620 [9]), attributes inherited from Top IOC (defined in clause 4.3.8) and the following attributes:

Attribute Name	S	isReadable	isWritable	isInvariant	isNotifyable
systemDN	М	Т	F	F	T

4.3.2a.3 Attribute constraints

None.

4.3.2a.4 Notifications

The common notifications defined in clause 4.5 are valid for this IOC, without exceptions or additions.

4.3.3 ManagedElement

contains equipment that may or may not be geographically distributed.

4.3.3.1 Definition

This IOC represents telecommunications equipment or TMN entities within the telecommunications network providing support and/or service to the subscriber.

A ManagedElement IOC is used to represent a Network Element defined in TS 32.101[1] including virtualization or non-virtualization scenario. ManagementElement instance is used for communicating with a manager (directly or indirectly) over one or more management interfaces for the purpose of being monitored and/or controlled.

ManagedElement may or may not additionally perform element management functionality. A ManagedElement

A telecommunication equipment has software and hardware components. The ManagedElement IOC described above represents the following two cases:

- In the case when the software component is designed to run on dedicated hardware component, the ManagedElement IOC description includes both software and hardware component.
- In the case when the software is designed to run on ETSI NFV defined NFVI [15], the ManagedElement IOC description would exclude the NFVI component supporting the above mentioned subject software.

A ManagedElement may be contained in either a SubNetwork or in a MeContext instance. A ManagedElement may also exist stand-alone with no parent at all.

 $The \ relation \ of \ \texttt{ManagedElement} \ IOC \ and \ \texttt{ManagedFunction} \ \ IOC \ can \ be \ described \ as \ following:$

- A ManagedElement instance may have 1..1 containment relationship to a ManagedFunction instance. In this case, the ManagedElement IOC may be used to represent a NE with single ManagedFunction functionality. For example, a ManagedElement is used to represent the 3GPP defined RNC node.
- A ManagedElement instances may have 1..N containment relationship to multiple ManagedFunction IOC instances. In this case, the ManagedElement IOC may be used to represent a NE with combined ManagedFunction functionality (as indicated by the managedElementType attribute and the contained instances of different ManagedFunction IOCs). For example, a ManagedElement is used to represent the combined functionality of 3GPP defined gNBCUCPFunction, gNBCUUPFunction and gNBDUFunction.

NOTE: For some specific functional IOCs a 1..N containment relationship is permitted. The specific functional entities are identified in the NRMs that define subclasses of ManagedFunction.

4.3.3.2 Attributes

The ManagedElement IOC includes the attributes inherited from ManagedElement_IOC (defined in TS 28.620 [9]), attributes inherited from TopX IOC (defined in clause 4.3.8) and the following attributes:

Attribute Name	S	isReadable	isWritable	isInvariant	isNotifyable
vendorName	М	T	F	F	Т
userDefinedState	М	T	T	F	Т
swVersion	М	T	F	F	Т
priorityLabel	0	T	T	F	Т
supportedPerfMetricGroups	0	T	F	F	Т
supportedTraceMetrics	0	Т	F	F	Т

4.3.3.3 Attribute constraints

Attribute constrains for dnPrefix: The attribute dnPrefix shall be supported if an instance of ManagedElement is the local root instance of the MIB. Otherwise the attribute shall be absent or carry no information.

4.3.3.4 Notifications

The common notifications defined in clause 4.5 are valid for this IOC. In addition, the following set of notifications is also valid.

Name	S	Notes
notifyFileReady	М	
notifyFilePreparationError	М	

4.3.4 ManagedFunction

4.3.4.1 Definition

This IOC is provided for sub-classing only. It provides attribute(s) that are common to functional IOCs. Note that a ManagedElement may contain several managed functions, a managed function may contain other managed functions as specified for the specific subclass.. The ManagedFunction may be extended in the future if more common characteristics to functional objects are identified.

This IOC can represent a telecommunication function either realized by software running on dedicated hardware or realized by software running on NFVI. Each ManagedFunction instance communicates with a manager (directly or indirectly) over one or more management interfaces exposed via its containing ME instance.

4.3.4.2 Attributes

The ManagedFunction IOC includes the attributes inherited from Function_IOC (defined in TS 28.620 [9]), attributes inherited from TopX IOC (defined in clause 4.3.8) and the following attributes:

Attribute Name	S	isReadable	isWritable	isInvariant	isNotifyable
vnfParametersList	CM	Т	Т	F	Т
peeParametersList	CM	Т	Т	F	Т
priorityLabel	0	Т	Т	F	Т
supportedPerfMetricGroups	0	Т	F	F	Т
supportedTraceMetrics	0	Т	F	F	Т

4.3.4.3 Attribute constraints

Name	Definition
vnfParametersList	Condition: The ManagedFunction instance is realized by one or more VNF instance(s).
Support Qualifier	Otherwise this attribute shall be absent.
peeParametersList	Condition: The control and monitoring of PEE parameters is supported by the
Support Qualifier	ManagedFunction or sub-class instance.

4.3.4.4 Notifications

There is no notification defined.

4.3.5 ManagementNode

4.3.5.1 Definition

This IOC represents a telecommunications management system (EM) within the TMN that contains functionality for managing a number of ManagedElements (MEs). The management system communicates with the MEs directly or indirectly over one or more interfaces for the purpose of monitoring and/or controlling these MEs.

This class has similar characteristics as the ManagedElement. The main difference between these two classes is that the ManagementNode has a special association to the managed elements that it is responsible for managing.

4.3.5.2 Attributes

The ManagementNode IOC includes the attributes inherited from ManagementSystem_ IOC (defined in TS 28.620 [9]), attributes inherited from TopX IOC (defined in clause 4.3.8) and the following attributes:

Attribute Name	S	isReadable	isWritable	isInvariant	isNotifyable
vendorName	М	Т	F	F	Т
userDefinedState	М	Т	Т	F	Т
locationName	М	Т	F	F	Т
swVersion	М	Т	F	F	Т

4.3.5.3 Attribute constraints

None

4.3.5.4 Notifications

The common notifications defined in clause 4.5 are valid for this IOC. In addition, the following set of notifications is also valid.

Name	S	Notes
notifyFileReady	М	
notifyFilePreparationError	М	

4.3.6 MeContext

4.3.6.1 Definition

This IOC is introduced for naming purposes. It may support creation of unique DNs in scenarios when some MEs have the same RDNs due to the fact that they have been manufacturer pre-configured.

If some MEs have the same RDNs (for the above mentioned reason) and they are contained in the same SubNetwork instance, some measure shall be taken in order to assure the global uniqueness of DNs for all IOC instances under those MEs. One way could be to set different dnPrefix for those NEs, but that would require either that:

- a) all LDNs or DNs are locally modified using the new dnPrefix for the upper portion of the DNs, or
- b) a mapping (translation) of the old LDNs or DNs to the new DNs every time they are used externally, e.g. in alarm notifications.

As both the two alternatives above may involve unacceptable drawbacks (as the old RDNs for the MEs then would have to be changed or mapped to new values), using MeContext offers a new alternative to resolve the DN creation. Using MeContext as part of the naming tree (and thus the DN) means that the dnPrefix, including a unique MeContext for each ME, may be directly concatenated with the LDNs, without any need to change or map the existing ME RDNs to new values.

MeContext have 0..N instances. It may exist even if no SubNetwork exists. Every instance of MeContext contains exactly one ManagedElement during steady-state operations.

4.3.6.2 Attributes

The McContext IOC includes the attributes inherited from Top IOC (defined in clause 4.3.29) and the following attributes:

Attribute Name	S	isReadable	isWritable	isInvariant	isNotifyable
dnPrefix	CM	Т	F	F	Т

4.3.6.3 Attribute constraints

Name	Definition
dnPrefix	Condition: The instance of MeContext is the local root instance of the MIB. Otherwise
Support Qualifier	the attribute shall be absent or carry no information.

4.3.6.4 Notifications

The common notifications defined in clause 4.5 are valid for this IOC, without exceptions or additions.

4.3.7 SubNetwork

4.3.7.1 Definition

This IOC represents a set of managed entities. There may be zero or more instances of a SubNetwork. It shall be present if either a ManagementNode or multiple ManagedElements are present (i.e. ManagementNode and multiple ManagedElement instances shall have SubNetwork as parent).

The SubNetwork instance not contained in any other instance of SubNetwork is referred to as the "root" SubNetwork instance.

4.3.7.2 Attributes

The SubNetwork IOC includes the attributes inherited from Domain_ IOC (defined in TS 28.620 [9]), attributes inherited from TopX IOC (defined in clause 4.3.8) and the following attributes:

Attribute Name	S	isReadable	isWritable	isInvariant	isNotifyable
setOfMcc	CM	T	F	F	Т
priorityLabel	0	Т	Т	F	Т
supportedPerfMetricGroups	0	Т	F	F	Т
supportedTraceMetrics	0	Т	F	F	Т

4.3.7.3 Attribute constraints

Name	Definition
dnPrefix (inherited from Domain_)	Condition: The instance of SubNetwork is the local root
	instance of the MIB. Otherwise the attribute shall be absent or carry no information.
setOfMcc	Condition: There is more than one value in setOfMcc of the
Support Qualifier	SubNetwork ; otherwise the support is optional.

4.3.7.4 Notifications

The common notifications defined in clause 4.5 are valid for this IOC, without exceptions or additions

4.3.8 TopX

4.3.8.1 Definition

This IOC is provided for sub-classing only. All information object classes defined in all TS that claim to be conformant to 32.102 [2] shall inherit from TopX.

4.3.8.2 Attributes

Attribute Name	S	isReadable	isWritable	isInvariant	isNotifyable
objectClass	М	T	T	T	T
objectInstance	М	T	T	T	Т

4.3.8.3 Attribute constraints

None

4.3.8.4 Notifications

There is no notification defined.

4.3.9 VsDataContainer

4.3.9.1 Definition

The VsDataContainer is a container for vendor specific data. The VsDataContainer is contained by Top and hence optionally name-contained by each IOC.

4.3.9.2 Attributes

The VsDataContainer IOC includes the attributes inherited from Top IOC (defined in clause 4.3.29) and the following attributes:

Attribute Name	S	isReadable	isWritable	isInvariant	isNotifyable
vsDataType	М	Т	F	F	0
vsData	М	Т	0	F	0
vsDataFormatVersion	М	Т	F	F	0

4.3.9.3 Attribute constraints

None

4.3.9.4 Notifications

Support for notification on the change of attribute value is vendor-specific.

4.3.10 Link

4.3.10.1 Definition

This IOC is provided for sub-classing only. This IOC represents a communication link or reference point between two network entities. The Link IOC does not indicate whether the represented communication link or reference point is a physical or logical entity.

For the subclasses of Link, the following rules apply:

- 1) The subclass names shall have the form "Link_<X>_<Y>", where <X> is a string that represents the IOC at one end of the association related to the particular Link subclass, and <Y> is a string that represents the IOC at the other end of the association. For the order of the two strings, <X> shall come alphabetically before <Y>.
- 2) In case <X> and <Y> are YyyFunction IOCs (inheriting from ManagedFunction and on first level below ManagedElement), the <X> and <Y> strings shall have the same form as the legal values of the managedElementTypeList attribute (see clause 6.1 in TS 28.620 [9]), e.g. "Auc". Otherwise <X> and <Y> shall be the full IOC names.

Thus, two valid examples of Link subclass names would be: Link_As_Cscf and Link_Mrfc_Mrfp.

4.3.10.2 Attributes

The Link IOC includes the attributes inherited from TopologicalLink_ (defined in TS 28.620 [9]), attributes inherited from TopX IOC (defined in clause 4.3.8) and the following attributes:

Attribute Name	S	isReadable	isWritable	isInvariant	isNotifyable
userLabel	M	Т	Т	F	Т
linkType	0	Т	F	F	Т
protocolVersion	0	Т	F	F	Т

4.3.10.3 Attribute constraints

Name	Definition
aEnd and zEnd (inherited from TopologicalLink_)	Condition: The property multiplicity is 1.
Support Qualifier	

4.3.10.4 Notifications

The common notifications defined in subclause 4.5 are valid for this IOC, without exceptions or additions

4.3.11 *EP_RP*

4.3.11.1 Definition

This IOC is provided for sub-classing only. This IOC represents an end point of a communication link or a reference point between two network entities.

For naming the subclasses of EP_RP, the following rules shall apply:

- The name of the subclassed IOC shall have the form "EP_<rp>", where <rp> is a string that represents the name of the reference point.

Thus, two valid examples of EP_RP subclassed IOC names would be: EP_S1U and EP_X2C .

4.3.11.2 Attributes

The EP_RP IOC includes the attributes inherited from Top IOC (defined in clause 4.3.29) and the following attributes:

Attribute Name	S	isReadable	isWritable	isInvariant	isNotifyable
farEndEntity	0	Т	F	F	Т
userLabel	0	Т	Т	F	Т
supportedPerfMetricGroups	0	Т	F	F	Т

4.3.11.3 Attribute constraints

None

4.3.11.4 Notifications

This class does not support any notification.

- 4.3.12 Void
- 4.3.13 Void
- 4.3.14 Void
- 4.3.15 Void

4.3.16 ThresholdMonitor

4.3.16.1 Definition

This IOC represents a threshold monitor for performance metrics. It can be name-contained by SubNetwork, ManagedElement, or ManagedFunction. A threshold monitor checks for threshold crossings of performance metric values related to specified managed objects and generates a notification when that happens.

The ThresholdMonitor is used only when NRM based threshold monitoring is supported.

To activate threshold monitoring, a MnS consumer needs to create a ThresholdMonitor instance on the MnS producer. For ultimate deactivation of threshold monitoring, the MnS consumer should delete the monitor to free up resources on the MnS producer.

For temporary suspension of threshold monitoring, the MnS consumer can manipulate the value of the administrative state attribute. The MnS producer may disable threshold monitoring as well, for example in overload situations. This situation is indicated by the MnS producer with setting the operational state attribute to disabled. When monitoring is resumed the operational state is set again to enabled.

All object instances below and including the instance name-containing the ThresholdMonitor (base object instance) are scoped for performance metricthreshold monitoring. Performance metrics are monitored only on those object instances whose object class matches the object class associated to the performance metrics to be monitored.

The optional attributes objectInstances and rootObjectInstances allow to restrict the scope. When the attribute objectInstances is present, only the object instances identified by this attribute are scoped. When the attribute rootObjectInstances is present, then the subtrees whose root objects are identified by this attribute are scoped. Both attributes may be present at the same time meaning the total scope is equal to the sum of both scopes. Object instances may be scoped by both the objectInstances and rootObjectInstances attributes. This shall not be considered as an error by the MnS producer.

Multiple thresholds can be defined for multiple performance metric sets in a single monitor using thresholdInfoList. The attribute monitorGranularityPeriod defines the granularity period to be applied. The value is a multiple of a supported granularity period for the measurements being monitored.

A threshold is defined using the attributes thresholdValue, thresholdDirection and hysteresis.

When hysteresis is absent or carries no information, a threshold is triggered when the thresholdValue is reached or crossed. When hysteresis is present, two threshold values are specified for the threshold as follows: A high threshold value equal to the threshold value plus the hysteresis value, and a low threshold value equal to the threshold value minus the hysteresis value. When the monitored performance metric increases, the threshold is triggered when the high threshold value is reached or crossed. When the monitored performance metric decreases, the threshold is triggered when the low threshold value is reached or crossed. The hysteresis ensures that the performance metric value can oscillate around a comparison value without triggering each time the threshold when the threshold value is crossed. Using the thresholdDirection attribute a threshold can be configured in such a manner that it is triggered only when the monitored performance metric is going up or down upon reaching or crossing the threshold.

A ThresholdMonitor creation request shall be rejected, if the performance metrics requested to be monitored, the requested granularity period, or the requested combination thereof is not supported by the MnS producer. A creation request may fail, when the performance metrics requested to be monitored are not produced by a PerfMetricJob.

Creation and deletion of ThresholdMonitor instances by MnS consumers is optional; when not supported, ThresholdMonitor instances may be created and deleted by the system or be pre-installed.

A threshold crossing event detected by a "ThresholdMonitor" shall trigger a "notifyThresholdCrossing" notification. To subscribe to "notifyThresholdCrossing" notifications the MnS consumer shall specify one or more "ThresholdMonitor" instances in the subscription. All threshold crossings detected by the specified "ThresholdMonitor" instances are sent as "notifyThresholdCrossing" to subscribed MnS consumers (unless filtered out by the "notificationFilter" attribute of "NtfSubscriptionControl).

4.3.16.2 Attributes

The "ThresholdMonitor" IOC includes attributes inherited from Top IOC (defined in clause 4.3.29) and the following attributes:

Attribute name	S	isReadable	isWritable	isInvariant	isNotifyable
administrativeState	М	T	T	F	Т
operationalState	М	T	F	F	Т
thresholdInfoList	M	Т	T	F	Т
monitorGranularityPeriod	М	Т	Т	F	Т
objectInstances	0	Т	T	F	F
rootObjectInstances	0	T	T	F	F

4.3.16.3 Attribute constraints

None.

4.3.16.4 Notifications

The common notifications defined in clause 4.5 are valid for this IOC.

4.3.17 ManagedNFService

4.3.17.1 Definition

A ManagedNFService represents a Network Function (NF) service as defined in clause 7 of 3GPP TS 23.501[22].

4.3.17.2 Attributes

The ManagedNFService IOC includes attributes inherited from Top IOC (defined in clause 4.3.29) and the following attributes:

Attribute Name	S	isReadable	isWritable	isInvariant	isNotifyable
administrativeState	М	T	Т	F	Т
operationalState	М	T	F	F	Т
userLabel	0	T	Т	F	Т
nFServiceType	М	T	F	Т	F
sAP	М	Т	Т	F	Т
operations	М	T	Т	F	Т
usageState	М	Т	F	F	Т
registrationState	CM	T	F	F	T

4.3.17.3 Attribute constraints

Attribute constraint for registrationState: The attribute registrationState should be supported by instance of a ManagedNFService if the service is designed for being published and discovered by other NFs, and need to be registered to a repository function. E.g. Authentication service provided by AUSF should include this attribute. NF management services provided by NRF don't include this attribute.

4.3.17.4 Notifications

The common notifications defined in clause 4.5 are valid for this IOC, without exceptions or additions

4.3.18 Operation <<dataType>>

4.3.18.1 Definition

This data type represents an Operation. An Operation is comprised of a name, an allowedNFType and an operationSemantics (See TS 23.502 [23]).

4.3.18.2 Attributes

Attribute Name	S	isReadable	isWritable	isInvariant	isNotifyable
name	М	Т	F	Т	F
allowedNFTypes	М	Т	Т	F	Т
operationSemantics	М	Т	F	Т	Т

4.3.18.3 Attribute constraints

None

4.3.18.4 Notifications

The subclause 4.5 of the <<IOC>> using this <<dataType>> as one of its attributes, shall be applicable.

4.3.19 SAP <<dataType>>

4.3.19.1 Definition

This data type represents the access point of a managed NF service which is comprised of a host and a port.

4.3.19.2 Attributes

Attribute Name	S	isReadable	isWritable	isInvariant	isNotifyable
host	М	T	T	F	T
port	М	Т	T	F	Т

4.3.19.3 Attribute constraints

None

4.3.19.4 Notifications

The subclause 4.5 of the <<IOC>> using this <<dataType>> as one of its attributes, shall be applicable.

4.3.20 ManagedEntity <<Pre><<Pre>roxyClass>>

4.3.20.1 Definition

This <<ProxyClass>> represents one or multiple IOCs. The IOCs the <<ProxyClass>> represents are defined where the <<ProxyClass>> is used.

4.3.20.2 Attributes

See respective IOCs.

4.3.20.3 Attribute constraints

See respective IOCs.

4.3.20.4 Notifications

See respective IOCs.

4.3.21 HeartbeatControl

4.3.21.1 Definition

MnS consumers (i.e. notification recipients) use heartbeat notifications to monitor the communication channels between themselves and MnS producers configured to emit notifications such as notifyNewAlarm and notifyFileReady.

A HeartbeatControl instance allows controlling the emission of heartbeat notifications by MnS producers. The recipients of heartbeat notifications are specified by the notificationRecipientAddress attribute of the NtfSubscriptionControl instance name containing the HeartbeatControl instance.

Note that the MnS consumer managing the HeartbeatControl instance and the MnS consumer receiving the heartbeat notifications may not be the same.

As a pre-condition for the emission of heartbeat notifications, a HeartbeatControl instance needs to be created. Creation of an instance with an initial non-zero value of the heartbeatNtfPeriod attribute triggers an immediate heartbeat notification emission. Creation of an instance with an initial zero value of the heartbeatNtfPeriod attribute does not trigger an emission of a heartbeat notification. Deletion of an instance does not trigger an emission of a heartbeat notification.

Once the instance is created, heartbeat notifications are emitted with a periodicity defined by the value of the heartbeatNtfPeriod attribute. No heartbeat notifications are emitted if the value is equal to zero. Setting a zero value to a non zero value, or a non zero value to a different non zero value, triggers an immediate heartbeat notification,

that is the base for the new heartbeat period. Setting a non zero value to a zero value stops emitting heartbeats immediately; no final heartbeat notification is sent.

The attribute triggerHeartbeatNtf allows MnS consumers to trigger the emission of an immediate additional heartbeat notification. The emission of heartbeat notifications according to the heartbeat period is not impacted by this additional notification.

Creation and deletion of HeartbeatControl instances by MnS Consumers is optional; when not supported, the HeartbeatControl instances may be created and deleted by the system or be pre-installed.

The emission of heartbeat notifications is fully controlled by HeartbeatControl instances. Subscription for heartbeat notifications is not supported by NtfSubscriptionControl.

4.3.21.2 Attributes

The HeartbeatControl IOC includes attributes inherited from Top IOC (defined in clause 4.3.29) and the following attributes:

Attribute Name	S	isReadable	isWritable	isInvariant	isNotifyable
heartbeatNtfPeriod	М	Т	T	F	Т
triggerHeartbeatNtf	М	F	T	F	F

4.3.21.3 Attribute constraints

None.

4.3.21.4 Notifications

The common notifications defined in clause 4.5 are valid for this IOC. In addition, the following set of notifications is also valid.

Name	S	Notes
notifyHeartbeat	М	-

4.3.22 NtfSubscriptionControl

4.3.22.1 Definition

NtfSubscriptionControl represents a notification subscription of a notification recipient. It can be name-contained by SubNetwork or ManagedElement.

The scope attribute is used to select the data nodes included in the subscription. The base object instance of the scope (see clause 4.3.23) is the object instance name-containing the NtfSubscriptionControl instance. When the scope attribute is absent, all objects below and including the base object are scoped.

For most notification types the scope needs to identify a set of managed object instances, such as for alarm notifications. For some notification types one or more attributes, attribute fields or attribute elements may be specified as well, though, such as for attribute value change notifications. Details on this matter are specified together with the definition of the notification type.

Note that a scope may also include objects that are not created yet, for example, when a complete subtree is scoped, or when all objects with a specifc object class are scoped. Object instances added after creating the subscription are included in the subscription as well if not explicitly exluded.

The notifications related to the selected data nodes are candidates to be sent to the address specified by the notificationRecipientAddress attribute.

The notificationTypes attribute and notificationFilter attribute allow MnS consumers to control which candidate notifications are sent to the notificationRecipientAddress.

If the notificationTypes attribute is present, its value identifies the notification types that are candidates to be sent to the notificationRecipientAddress. If the notificationTypes attribute is absent, notifications of all types are candidates to be sent to notificationRecipientAddress. Notification types supported in the NtfSubscriptionControl.notificationTypes attribute are the ones listed in the attribute SupportedNotifications.notificationTypes.

If supported, the notificationFilter attribute defines a filter that is applied to the set of candidate notifications. The filter is applicable to all parameters of a notification. Only candidate notifications that pass the filter criteria are sent to the notificationRecipientAddress. If the notificationFilter attribute is absent, all candidate notificatios are sent to the notificationRecipientAddress.

To receive notifications, a MnS consumer has to create a NtfSubscriptionControl instance on the MnS producer. A MnS consumer can create a subscription for another MnS consumer since it is not required the notificationRecipientAddress be his own address.

When a MnS consumer does not wish to receive notifications any more the MnS consumer shall delete the corresponding NtfSubscriptionControl instance.

When a subscription is created and the notification scope inludes the created subscription object and the subscribed notification types include notifications reporting object creation (notifyMOICreation or notifyMOIChanges), the first notification sent related to the new subscription shall report the creation of the NtfSubscriptionControl instance. Likewise, when a subscription is deleted and the notification scope inludes the deleted subscription object and the subscribed notification types include notifications reporting object deletion (notifyMOIDeletion or notifyMOIChanges), the last notification sent related to the subscription shall report the deletion of the NtfSubscriptionControl instance.

Creation and deletion of NtfSubscriptionControl instances by MnS consumers is optional; when not supported, the NtfSubscriptionControl instances may be created and deleted by the system or be pre-installed.

4.3.22.2 Attributes

The NtfSubscriptionControl IOC includes attributes inherited from Top IOC (defined in clause 4.3.29) and the following attributes:

Attribute Name	S	isReadable	isWritable	isInvariant	isNotifyable
notificationRecipientAddress	M	Т	T	F	Т
notificationTypes	0	Т	Т	F	Т
scope	0	T	T	F	Т
notificationFilter	0	T	T	F	T

4.3.22.3 Attribute constraints

None.

4.3.22.4 Notifications

The common notifications defined in clause 4.5 are valid for this IOC, without exceptions or additions.

4.3.23 Scope <<dataType>>

4.3.23.1 Definition

This <<dataType>> allows to select data nodes in an object tree whose root is identified by the so called base managed object instance. The identification of the base object instance is not part of this <<dataType>> and needs to be specified by other means. The base managed object instance is typically a managed object instance in an object tree.

The "scopeType" and the "scopeLevel" attributes allow to select managed object instances. Attributes, attribute fields and attribute elements cannot be selected.

The "dataNodeSelector" attribute allows to select managed object instances, attributes, attribute fields, attribute elements, or attribute field elements. Its value contains a solution set specific expression for specifying the data nodes to be selected.

4.3.23.2 Attributes

Attribute Name	S	isReadable	isWritable	isInvariant	isNotifyable
CHOICE_1.1 scopeType	М	Т	T	F	Т
CHOICE_1.2 scopeLevel	0	Т	T	F	T
CHOICE_2.1 dataNodeSelector	О	T	T	F	T

4.3.23.3 Attribute constraints

None.

4.3.23.4 Notifications

The subclause 4.5 of the <<IOC>> using this <<dataType>> as one of its attributes, shall be applicable.

- 4.3.24 Void
- 4.3.25 Void
- 4.3.27 Void
- 4.3.28 Void
- 4.3.29 Top

4.3.29.1 Definition

This IOC is provided for sub-classing only. All information object classes defined in all TS that claim to be conformant to 32.102 [2] and support the Federated Network Information Model (FNIM) concept shall inherit from Top.

4.3.29.2 Attributes

This IOC includes attributes inherited from TopX IOC (defined in clause 4.3.8) and the attributes inherited from Top_IOC (defined in TS 28.620 [9]).

4.3.29.3 Attribute constraints

None

4.3.29.4 Notifications

There is no notification defined.

4.3.30 TraceJob

4.3.30.1 Definition

A TraceJob instance represents the Trace Control and Configuration parameters of a particular Trace Job (see TS 32.421 [29] and TS 32.422 [30] for details). It can be name-contained by SubNetwork, ManagedElement, ManagedFunction. In case of signalling based trace activation, it shall be name-contained by the UDM.

To activate Trace Jobs, a MnS consumer has to create TraceJob object instances on the MnS producer. A MnS consumer can activate a Trace Job for another MnS consumer since it is not required the value of traceCollectionEntityIPAddress or traceReportingConsumerUri to be his own.

For the details of Trace Job activation see clauses 4.1.1.1.2 and 4.1.2.1.2 of TS 32.422 [30].

When a MnS consumer wishes to deactivate a Trace Job, the MnS consumer shall delete the corresponding TraceJob instance. For details of management Trace Job deactivation see clauses 4.1.3.8 to 4.1.3.11 and 4.1.4.10 to 4.1.4.13 of TS 32.422 [30].

The attribute traceReference specifies a globally unique ID and identifies a Trace session. One Trace Session may be activated to multiple Network Elements. The traceReference is populated by the consumer that makes the request for a Trace Session, TS 32.422 [30].

The jobId attribute presents the job identifier of a TraceJob instance. The jobId can be used to associate multiple TraceJob instances. For example, it is possible to configure the same jobId value for multiple TraceJob instances required to produce the data (e.g. RSRP values of M1 and RLF reports) for a specific network analysis.

The attribute traceReportingFormat defines the method for reporting the produced measurements. The selectable options are file-based or stream-based reporting. In case of file-based reporting the attribute traceCollectionEntityIPAddress is used to specify the IP address to which the trace records shall be transferred, while in case of stream-based reporting the attribute traceReportingConsumerUri specifies the streaming target.

The mandatory attribute traceTarget determines the target object of the TraceJob. Dependent on the network element to which the Trace Session is activated different types of the target object are possible. The attribute pLMNTarget defines the PLMN for which sessions shall be selected in the Trace Session in case of management based activation when several PLMNs are supported in the RAN.

The attribute listOfTraceMetrics allows configuration of which metrics shall be recorded.

The attribute <code>jobType</code> specifies the kind of data to collect. In case of <code>TRACE_ONLY</code>, the configuration parameters of attribute "traceConfig" shall be applied. In case of <code>IMMEDIATE_MDT_ONLY</code>, <code>LOGGED_MDT_ONLY</code>, <code>RLF_REPORT_ONLY</code>, <code>RCEF_REPORT_ONLY</code> and <code>LOGGED_MBSFN_MDT</code> the configuration parameters of attribute "mdtConfig" or a subset of these shall be applied. In case of 5GC UE level measurements only, the configuration parameters of attribute "ueCoreMeasConfig" shall be applied. In case of any combination of Trace, Immediate MDT, and 5GC UE level measurements, the configuration parameters of the corresponding attributes, "traceConfig", "mdtConfig" and "ueCoreMeasConfig" are applicable.

Creation and deletion of TraceJob instances by MnS consumers is optional; when not supported, the TraceJob instances may be created and deleted by the system or be pre-installed.

4.3.30.2 Attributes

The TraceJob IOC includes attributes inherited from Top IOC (defined in clause 4.3.29) and the following attributes:

Attribute Name	S	isReadable	isWritable	isInvariant	isNotifyable
jobType	M	Т	Т	F	T
pLMNTarget	CM	Т	Т	F	Т
traceReportingConsumerUri	CM	Т	T	F	T
traceCollectionEntityIPAddress	M	Т	Т	F	Т
traceReference	M	Т	Т	F	Т
jobld	0	Т	Т	Т	Т
traceReportingFormat	M	Т	Т	F	Т
traceTarget	M	Т	Т	F	Т
listOfTraceMetrics	CM	Т	Т	F	Т
traceConfig	CM	Т	Т	F	Т
mdtConfig	CM	Т	Т	F	Т
ueCoreMeasConfig	CM	Т	Т	F	Т
nPNTarget	CM	Т	Т	F	Т

4.3.30.3 Attribute constraints

Name	Definition
pLMNTarget (support qualifier)	This attribute shall be present for management based
	activation when several PLMNs are supported in the RAN.
traceReportingConsumerUri (support qualifier)	This attribute shall be present if streaming trace data reporting
	is supported.
traceConfig (support qualifier)	This attribute shall be present if Trace is supported.
mdtConfig (support qualifier)	This attribute shall be present if MDT is supported.
ueCoreMeasConfig (support qualifier)	This attribute shall be present if 5GC UE level measurements
	collection is supported.
nPNTarget	This attribute shall be present for management-based
	activation when several NPNs are supported in the RAN (see
	TS 38.331 [38]). It is only applicable for NR.
listOfTraceMetrics (support qualifier)	This attribute shall be present when configuration of which
	trace metrics to report is supported.

4.3.30.4 Notifications

The common notifications defined in clause 4.5 are valid for this IOC, without exceptions. In addition, the following set of notifications is also valid.

Name	S	Notes
notifyFileReady	М	
notifyFilePreparationError	М	

4.3.31 PerfMetricJob

4.3.31.1 Definition

This IOC represents a performance metric production job. It can be name-contained by SubNetwork, ManagedElement, or ManagedFunction.

To activate the production of the specified performance metrics, a MnS consumer needs to create a PerfMetricJob instance on the MnS producer. For ultimate deactivation of metric production, the MnS consumer should delete the job to free up resources on the MnS producer.

For temporary suspension of metric production, the MnS consumer can manipulate the value of the administrative state attribute. The MnS producer may disable metric production as well, for example in overload situations. This situation is indicated by the MnS producer with setting the operational state attribute to disabled. When production is resumed the operational state is set back to enabled.

The jobId attribute can be used to associate metrics from multiple PerfMetricJob instances. The jobId can be included when reporting performance metrics to allow a MnS consumer to associate received metrics for the same purpose. For example, it is possible to configure the same jobId value for multiple PerfMetricJob instances required to produce the measurements for a specific KPI.

The attribute performanceMetrics defines the performance metrics to be produced and the attribute granularityPeriod defines the granularity period to be applied.

All object instances below and including the instance name-containing the PerfMetricJob (base object instance) are scoped for performance metric production. Performance metrics are produced only on those object instances whose object class matches the object class associated to the performance metrics to be produced.

The optional attributes objectInstances and rootObjectInstances allow to restrict the scope. When the attribute objectInstances is present, only the object instances identified by this attribute are scoped. When the attribute rootObjectInstances is present, then the subtrees whose root objects are identified by this attribute are scoped. Both attributes may be present at the same time meaning the total scope is equal to the sum of both scopes. Object instances may be scoped by both the objectInstances and rootObjectInstances attributes. This shall not be considered as an error by the MnS producer.

When the performance metric requires performance metric production on multiple managed objects, which is for example the case for KPIs, the MnS consumer needs to ensure all required objects are scoped. Otherwise a PerfMetricJob creation request shall fail.

The production of the configured performance metrics can be constrained by conditions such that metric production shall be active only if the corresponding conditions are satisfied. These conditions are not configured directly in the PerfMetricJob. Instead, the attributes schedulerRef and conditionMonitorRef are provided allowing a PerfMetricJob to refer to a Scheduler or ConditionMonitor object. Only when the conditions in the referenced object are satisfied shall metric production be enabled.

Multiple PerfMetricJob objects can be linked to the same Scheduler or ConditionMonitor object. This may be necessary, when PerfMetricJob objects need to be switched on and off synchronously.

The attribute reportingCtrl specifies the method and associated control parameters for reporting the produced measurements to MnS consumers. Three methods are available: file-based reporting with selection of the file location by the MnS producer, file-based reporting with selection of the file location by the MnS consumer, and stream-based reporting.

For file-based reporting, all performance metrics that are produced related to a "PerfMetricJob" instance for a reporting period shall be stored in a single reporting file.

When the administrative state is set to "UNLOCKED" after the creation of a "PerfMetricJob" the first granularity period shall start. When the administrative state is set to "LOCKED" or the operational state to "DISABLED", the ongoing reporting period shall be aborted, for streaming the ongoing granularity period. When the administrative state is set back to "UNLOCKED" or the operational state to "ENABLED" a new reporting period shall start, in case of streaming a new granularity period.

Changes of all other configurable attributes shall take effect only at the beginning of the next reporting period, for streaming at the beginning of the next granularity period.

When the "PerfMetricJob" is deleted, the ongoing reporting period shall be aborted, for streaming the ongoing granularity period.

A PerfMetricJob creation request shall be rejected, if the requested performance metrics, the requested granularity period, the requested reporting method, or the requested combination thereof is not supported by the MnS producer.

Creation and deletion of PerfMetricJob instances by MnS consumers is optional; when not supported, PerfMetricJob instances may be created and deleted by the system or be pre-installed.

When the file retrieval NRM fragment is supported by the MnS producer, the "_linkToFiles" attribute shall be supported, for details on the usage of this attribute see the definition of the file retrieval NRM fragment.

4.3.31.2 Attributes

The PerfMetricJob IOC includes attributes inherited from Top IOC (defined in clause 4.3.29) and the following attributes:

Attribute name	S	isReadable	isWritable	isInvariant	isNotifyable
administrativeState	M	Т	Т	F	Т
operationalState	M	Т	F	F	Т
jobld	M	Т	Т	Т	Т
performanceMetrics	M	Т	Т	F	Т
granularityPeriod	M	Т	Т	F	Т
objectInstances	0	Т	Т	F	Т
rootObjectInstances	0	Т	Т	F	Т
reportingCtrl	M	Т	Т	F	Т
_linkToFiles	CO	Т	F	Т	F
Attributes related to role					
CHOICE_1.1 schedulerRef	0	Т	Т	F	Т
CHOICE_1.2 conditionMonitorRef	0	Т	Т	F	Т

4.3.31.3 Attribute constraints

Name Definition				
_linkToFiles	This attribute should be supported, when the MnS producer supports the			
	file retrieval NRM fragment.			

4.3.31.4 Notifications

The common notifications defined in clause 4.5 are valid for this IOC. In addition, the following set of notifications is also valid.

Name	S	Notes
notifyFileReady	М	
notifyFilePreparationError	М	

4.3.32 SupportedPerfMetricGroup <<dataType>>

4.3.32.1 Definition

This <<dataType>> captures a group of supported performance metrics, and associated (production and monitoring) granularity periods and reporting methods that are supported for the specified performance metric group.

4.3.32.2 Attributes

Attribute name	S	isReadable	isWritable	isInvariant	isNotifyable
performanceMetrics	М	Т	F	F	T
granularityPeriods	М	Т	F	F	T
reportingMethods	М	Т	F	F	Т
reportingPeriods	М	Т	F	F	T

4.3.32.3 Attribute constraints

None

4.3.32.4 Notifications

Not applicable.

4.3.33 ReportingCtrl <<choice>>

4.3.33.1 Definition

This <<choice>> defines the method for reporting collected performance metrics to MnS consumers as well as the parameters for configuring the reporting function. It is a choice between the control parameter required for the reporting methods, whose presence selects the reporting method as follows:

When only the fileReportingPeriod attribute is present (CHOICE_1), the MnS producer shall store files on the MnS producer at a location selected by the MnS producer and, on condition that an appropriate subscription is in place, inform the MnS consumer about the availability of new files and the file location using the notifyFileReady notification. In case the preparation of a file fails, "notifyFilePreparationError" shall be sent instead.

When the "fileReportingPeriod" and "notificationRecipientAddress" attributes are present (CHOICE_2), then the MnS producer shall behave like described for the case that only the "fileReportingPeriod" is present. In addition, the MnS producer shall create on behalf of the MnS consumer a subscription, using "NtfSubscriptionControl", for the notification types "notifyMOICreation" and "notifyMOIDeletion" related to the "File" instances that will be produced later. In case an existing subscription does already include the "File" instances to be produced, no new subscription shall

be created. The "notificationRecipientAddress" attribute in the created "NtfSubscriptionControl" instance shall be set to the value of the "notificationRecipientAddress" in the related "PerfMetricJob". This feature is called implicit notification subscription, as opposed to the case where the MnS consumer creates the subscription (explicit notification subscription). When the related "PerfMetricJob" is deleted, the "NtfSubscriptionControl" instance created due to the request for implicit subscription shall be deleted as well.

When only the fileReportingPeriod and fileLocation attributes are present (CHOICE_3), the MnS producer shall store the files on a MnS consumer, that can be any entity such as a file server, at the location specified by fileLocation. No notification is emitted by the MnS producer.

When only the streamTarget attribute is present (CHOICE_4), the MnS producer shall stream the data to the location specified by streamTarget.

For the file-based reporting methods the fileReportingPeriod attribute specifies the time window during which collected measurements are stored into the same file before the file is closed and a new file is opened.

4.3.33.2 Attributes

Attribute name	S	isReadable	isWritable	isInvariant	isNotifyable
CHOICE_1.1 fileReportingPeriod	CM	T	T	F	Т
CHOICE_2.1 fileReportingPeriod	CM	T	T	F	Т
CHOICE_2.2 notificationRecipientAddress	CM	Т	Т	F	Т
CHOICE_3.1 fileReportingPeriod	CM	T	T	F	T
CHOICE_3.2 fileLocation	CM	T	Т	F	Т
CHOICE_4.1 streamTarget	CM	Т	Т	F	T

4.3.33.3 Attribute constraints

	Name	Definition
CHOICE_1.1	fileReportingPeriod	This attribute shall be supported, when the MnS producer supports file based reporting and storing files on the MnS producer.
011010= 0.1		
	fileReportingPeriod	These attributes shall be supported, when the MnS
CHOICE_2.2	notificationRecipientAddress	producer supports file based reporting, storing files on the
		MnS producer and implicit notification subscription.
CHOICE_3.1	fileReportingPeriod	These attributes shall be supported, when MnS producer
CHOICE_3.2	fileLocation	supports file based reporting and storing files on a MnS
		consumer.
CHOICE_4.1	streamTarget	This attribute shall be supported, when the MnS producer
_	•	supports stream-based reporting.

4.3.33.4 Notifications

The subclause 4.5 of the <<IOC>> using this <<dataType>> as one of its attributes, shall be applicable.

4.3.34 ThresholdInfo <<dataType>>

4.3.34.1 Definition

This data type defines a single threshold level.

4.3.34.2 Attributes

Attribute name	S	isReadable	isWritable	isInvariant	isNotifyable
performanceMetrics	М	Т	T	F	Т
thresholdDirection	М	Т	T	F	Т
thresholdValue	М	Т	T	F	Т
hysteresis	0	Т	Т	F	Т

4.3.34.3 Attribute constraints

None

4.3.34.4 Notifications

The subclause 4.5 of the <<IOC>> using this <<dataType>> as one of its attributes, shall be applicable.

4.3.35 TraceReference <<dataType>>

4.3.35.1 Definition

This <<dataType>> defines a globally unique identifier, which uniquely identifies the Trace Session that is created by the TraceJob. It is composed of the MCC, MNC (resulting in PLMN identifier) and the trace identifier.

4.3.35.2 Attributes

Attribute name	S	isReadable	isWritable	isInvariant	isNotifyable
mcc	М	T	T	Т	N/A
mnc	М	T	T	Т	N/A
traceld	М	T	T	T	N/A

4.3.35.3 Attribute constraints

None.

4.3.35.4 Notifications

The clause 4.5 of the <<IOC>> using this <<dataType>> as one of its attributes, shall be applicable.

4.3.36 AreaConfig <<dataType>>

4.3.36.1 Definition

This <<dataType>> defines the area for which measurement logging should be performed. It is described by a list of cells and a list of frequencies.

4.3.36.2 Attributes

Attribute name	S	isReadable	isWritable	isInvariant	isNotifyable
freqInfo	М	Т	Т	F	Т
pciList	М	Т	Т	F	Т

4.3.36.3 Attribute constraints

None.

4.3.36.4 Notifications

The clause 4.5 of the <<IOC>> using this <<dataType>> as one of its attributes, shall be applicable.

4.3.37 FreqInfo <<dataType>>

4.3.37.1 Definition

This <<dataType>> defines the RF reference frequency and the frequency operating bands used in a cell for a given direction (UL or DL) in FDD or for both UL and DL directions in TDD.

4.3.37.2 Attributes

Attribute name	S	isReadable	isWritable	isInvariant	isNotifyable
arfcn	М	Т	T	F	Т
freqBands	М	Т	Т	F	Т

4.3.37.3 Attribute constraints

None.

4.3.37.4 Notifications

The clause 4.5 of the <<IOC>> using this <<dataType>> as one of its attributes, shall be applicable.

4.3.38 AreaScope <<dataType>>

4.3.38.1 Definition

This <<dataType>> defines the area scope of MDT.

The Area Scope parameter in LTE and NR contains one of the followings:

- list of Cells, identified by E-UTRAN-CGI or NG-RAN CGI. Maximum 32 CGI can be defined.
- list of Tracking Area, identified by TAC. Maximum of 8 TAC can be defined.
- list of Tracking Area Identity, identified by TAC with associated plmn-Identity perTAC-List containing the PLMN identity for each TAC. Maximum of 8 TAI can be defined.

The Area Scope parameter in NR can also contain:

- list of NPN IDs in NR. It is either a list of PNI-NPNs identified by CAG ID with associated plmn-Identity (Maximum 256 PNI-NPNs can be defined) or a list of SNPN by Network ID with associated plmn-Identity (Maximum 16 SNPNs can be defined).

4.3.38.2 Attributes

Attribute name	S	isReadable	isWritable	isInvariant	isNotifyable
choice					
> eutraCellIdList	0	Т	Т	F	Т
> nrCellIdList	0	Т	Т	F	Т
> tacList	0	Т	Т	F	Т
> taiList	0	Т	Т	F	Т
nPNIdentityList	0	Т	Т	F	Т

4.3.38.3 Attribute constraints

None.

4.3.38.4 Notifications

The clause 4.5 of the <<IOC>> using this <<dataType>> as one of its attributes, shall be applicable.

4.3.39 Tai <<dataType>>

4.3.39.1 Definition

This <<dataType>> defines a Tracking Area Identity (TAI) as specified in clause 28.6 of TS 23.003 [5], clause 8.2 of TS 38.300 [33] and clause 9.3.3.11 of TS 38.413 [34]. It is composed of the PLMN identifier (PLMN-Id, which is composed of the MCC and MNC) and the Tracking Area Code (TAC).

4.3.39.2 Attributes

Attribute name	S	isReadable	isWritable	isInvariant	isNotifyable
mcc	M	Т	T	T	N/A
mnc	М	Т	Т	Т	N/A
tac	М	Т	Т	Т	N/A

4.3.39.3 Attribute constraints

None.

4.3.39.4 Notifications

The clause 4.5 of the <<IOC>> using this <<dataType>> as one of its attributes, shall be applicable.

4.3.40 MbsfnArea <<dataType>>

4.3.40.1 Definition

This <<dataType>> defines a MBSFN area. It is composed of the MBSFN Area identifier and the carrier frequency (EARFCN).

4.3.40.2 Attributes

Attribute name	S	isReadable	isWritable	isInvariant	isNotifyable
mbsfnAreald	М	T	T	F	T
earfcn	М	T	T	F	Т

4.3.40.3 Attribute constraints

None.

4.3.40.4 Notifications

The clause 4.5 of the <<IOC>> using this <<dataType>> as one of its attributes, shall be applicable.

4.3.41 MnsRegistry

4.3.41.1 Definition

This IOC is a container for MnsInfo IOC-s. It can be contained only by SubNetwork IOC. A SubNetwork IOC can contain only one instance of MnsRegistry.

The IOC is instantiated by the system.

4.3.41.2 Attributes

The MnsRegistry IOC includes the attributes inherited from Top IOC (defined in clause 4.3.29).

4.3.41.3 Attribute constraints

None.

4.3.41.4 Notifications

None.

4.3.42 MnsInfo

4.3.42.1 Definition

This IOC represents an available Management Service (MnS) and provides the data required to support its discovery. It is name-contained by MnsRegistry.

The present document does not specify how "MnsInfo" objects are created and maintained.

This information is used by the consumer to discover the producers of specific Management Services and to derive the addresses of the Management Service.

Attributes mnsLabel, mnsType, and mnsVersion are used to describe the Management Service.

Attribute mnsAddress is used to provide addressing information for the Management Service operations.

Attribute mnsScope is used to provide information about the management scope of the Management Service. The management scope is defined as the set of managed object instances that can be accessed using the Management Service.

4.3.42.2 Attributes

The MnsInfo IOC includes the attributes inherited from Top IOC (defined in clause 4.3.29) and the following attributes:

Attribute name	s	isReadable	isWritable	isInvariant	isNotifyable
mnsLabel	M	Т	F	F	Т
mnsType	M	Т	F	F	Т
mnsVersion	M	Т	F	F	Т
mnsAddress	M	Т	F	F	Т
mnsScope	M	T	F	F	T

4.3.42.3 Attribute constraints

None.

4.3.42.4 Notifications

The common notifications defined in clause 4.5 are valid for this IOC, without exceptions or additions.

4.3.43 ProcessMonitor <<dataType>>

4.3.43.1 Definition

This data type provides attributes to monitor the progress of processes with specific purpose and limited lifetime running on MnS producers. It may be used as data type for dedicated progress monitor attributes when specifying the management representation of these processes. The attributes in this clause are defined in a generic way. For some attributes specialisations may be provided when specifying a concrete process representation.

If a management operation on some IOCs triggers an associated asynchronous process (whose progress shall be monitored), this should also result in creating an attribute named "processMonitor" (of type "ProcessMonitor") in these IOC(s). The "processMonitor" attribute may be accompanied by use-case specific additional data items.

The progress of the process is described by the "status" and "progressPercentage" attributes. Additional textual qualifications for the "status" attribute may be provided by the "progessStateInfo" and "resultStateInfo" attributes.

When the process is instantiated, the "status" is set to "NOT_RUNNING" and the "progressPercentage" to "0". The MnS producer decides when to start executing the process and to transition into the "RUNNING" state. This time is captured in the "startTime" attribute. Alternatively, the process may start to execute directly upon its instantiation. One alternative must be selected when using this data type.

During the "RUNNING" state the "progressPercentage" attribute may be repeatedly updated. The exact semantic of this attribute is subject to further specialisation. The "progessStateInfo" attribute may be used to provide additional textual information in the "NOT_RUNNING", "CANCELLING" and "RUNNING" states. Further specialisation of "progressStateInfo" may be provided where this data type is used.

Upon successful completion of the process, the "status" attribute is set to "FINISHED", the "progressPercentage" to 100%. The time is captured in the "endTime" attribute. Additional textual information may be provided in the "resultStateInfo" attribute. The type of "resultStateInfo" in this data type definition is "String". Further specialisation of "resultStateInfo" may be provided where this data type is used.

In case the process fails to complete successfully, the "status" attribute is set to "FAILED" or "PARTIALLY_FAILED", the current value of "progressPercentage" is frozen, and the time captured in "endTime". The "resultStateInfo" specifies the reason for the failure. Specific failure reasons may be specified where the data type defined in this clause is used. The exact semantic of failure may be subject for further specialisation as well.

In case the process is cancelled, the "status" attribute is first set to "CANCELLING" and when the process is really cancelled then to "CANCELLED". The transition to "CANCELLED" is captured in the "endTime" attribute. The value of "progressPercentage" is frozen. Additional textual information may be provided in the "resultStateInfo" attribute.

The "resultStateInfo" attribute is provided only for additional textual qualification of the states "FINISHED", "FAILED", "PARTIALLY_FAILED" or "CANCELLED". It shall not be used for making the outcome, that the process may produce in case of success, available.

The process may have to be completed within a certain time after its creation, for example because required data may not be available any more after a certain time, or the process outcome is needed until a certain time and when not provided by this time is not needed any more. The time until the MnS producer automatically cancels the process is indicated by the "timer" attribute.

4.3.43.2 Attributes

Attribute name	S	isReadable	isWritable	isInvariant	isNotifyable
id	М	Т	F	F	Т
<u>status</u>	М	Т	F	F	Т
<u>progressPercentage</u>	0	Т	F	F	Т
<u>progressStateInfo</u>	0	Т	F	F	Т
<u>resultStateInfo</u>	0	Т	F	F	Т
<u>startTime</u>	0	Т	F	F	Т
endTime timer	0	Т	F	F	Т
timer	0	Т	Т	F	F

4.3.43.3 Attribute constraints

None.

4.3.43.4 Notifications

The clause 4.5 of the <<IOC>> using this <<dataType>> as one of its attributes, shall be applicable.

4.3.44 Files

4.3.44.1 Definition

This IOC represents a collection of files. It can be name-contained by "SubNetwork", "ManagedElement", "PerfMetricJob" or "TraceJob". The "Files" object name-contains "File" objects, that represent the files of the collection. File collections allow to structure related files under a common root.

Instances of "Files" are created by MnS producers. They shall be created at latest when the first file of the collection becomes available for retrieval by MnS consumers.

The attributes of "Files" represent properties of the file collection and not properties of individual files.

When the file retrieval NRM fragment is used together with a data collection job ("PerfMetricJob" or "TraceJob") the following provisions shall apply:

- The "Files" object shall be created at the same time as the object representing the data collection job.
- The attributes "jobRef" and "jobId" shall be supported and present in a "Files" instance. They shall identify the job that the files in the file collection relate to.
- A "Files" instance shall contain files related to one and only one job.
- The files produced by one job shall be contained in one and only one "Files" instance.
- The job object shall support an attribute with a link to the created "Files" instance ("_linkToFiles").
- The attribute "_linkToFiles" shall be returned in the job creation response, if the stage 3 protocol supports returning attributes in an object creation response.
- The MnS producer decides where to name-contain the "Files" instance related to a job.

The attribute "_linkToFiles" allows a MnS consumer to create simple and targeted subscriptions for "notifyFileReady" and "notifyFilePreparationError", or "notifyMOICreation", "notifyMOIChanges", and "notifyMOIDeletion" related to "File" instances created or deleted under the "Files" instance of a specific job. The subscription needs to scope simply objects one level below the "Files" object.

In addition, the attribute "_linkToFiles" allows for simple deployments not relying on notifications for reporting the availability of new files, where the MnS consumer polls regularly for new files under "Files".

4.3.44.2 Attributes

The Files IOC includes the attributes inherited from Top IOC (defined in clause 4.3.29) and the following attributes:

Attribute name	S	isReadable	isWritable	isInvariant	isNotifyable
numberOfFiles	М	Т	F	F	F
Attributes related to roles					
jobRef	CM	Т	F	T	F
jobld	СМ	Т	F	Т	F

4.3.44.3 Attribute constraints

Name	Definition
jobRef	Condition: This attribute shall be supported when "PerfMetricJob" or "TraceJob" are
Support Qualifier	supported.
jobld	Condition: This attribute shall be supported when "PerfMetricJob" or "TraceJob" are
Support Qualifier	supported.

4.3.44.4 Notifications

The common notifications defined in clause 4.5 are valid for this IOC, without exceptions or additions.

4.3.45 File

4.3.45.1 Definition

This IOC represents a file. It is name-contained by "Files".

When a file becomes available on a MnS producer for retrieval by a MnS consumer, the MnS producer shall create a "File" instance representing that file.

The time of creation shall be captured by the MnS producer in the "fileReadyTime" attribute. The MnS producer shall keep the file at least until the time specified by "fileExpirationTime". After that time the MnS producer may delete the "File" instance. The "fileExpirationTime" is determined by the MnS producer based on considerations such as available storage space or file retention policies.

The attributes "fileSize", "fileCompression", "fileDataType" and "fileFormat" describe the file properties.

The "fileLocation" attribute indicates the address where the file can be retrieved. The address includes the file transfer protocol (schema). Allowed file transfer protocols are "sftp", "ftpes" and "https".

The value of "fileLocation" can be identical to or different from the address of the "File" instance. The attribute "fileContent" is provided for retrieving the actual file content. When identifying in the Read request a "File" instance and specifying only the "fileContent" attribute be returned, then only the file content shall be returned in the response. Note, as usual, multiple attributes can be specified to be returned, so that the file content together with some or all file meta data attributes can be returned in response to a single request.

In case the "fileLocation" specifies a location different than the "File" object location, then the attribute "fileContent" cannot be used for retrieving the file content. For example, the "File" object location may be given by

"https://companyA.com/ManagedElement=1/Files=1/File=1

and the value of the "fileLocation" attribute by

"sftp://companyA.com/datastore/fileName.xml"

In this case the file needs to be retrieved using "sftp" from "sftp://companyA.com/datastore/fileName.xml". Attempts to read the "fileContent" attribute shall return an error.

When the file retrieval NRM fragment is used together with a data collection job ("PerfMetricJob" or "TraceJob") the following provisions shall apply:

- The attributes "jobRef" and "jobId" shall be supported and present. They shall identify the job that the file is related to.

The attributes "jobRef" and "jobId" allow to set notification filters in the subscription in such a way that only "notifyMOICreation", "notifyMOIDeletion" and "notifyMOIChanges" notifications are sent to subscribed MnS consumers if the created or deleted "File" instance represents data related to jobs the subscribed MnS consumer created or is interested in.

Upon creation of a "File" instance, a notification of type "notifyMOICreation" or "notifyMOIChanges" shall be emitted to subscribed MnS consumers as usual. For the case that the file contains performance metric data ("fileDataType" is "PERFORMANCE") the MnS producer shall emit either a notification of type "notifyMOICreation"

or "notifyMOIChanges" or of type "notifyFileReady". The MnS consumer selects the notification type he wishes to receive with the subscription created on the MnS producer.

The "objectClass" and "objectInstance" parameters in the notification header of "notifyFileReady" shall identify the new "File" instance, instead of the related "PerfMetricJob", "TraceJob", "ManagedElement" or "ManagementNode"as described in TS 28.532 [27], clause 11.6.1.1.1 for the case that "notifyFileReady" is used as part of the file data reporting MnS.

The notification "notifyFilePreparationError" shall be supported as well by the "File" object. It shall be sent when an error occurs during the preparation of the file. No "notifyFileReady" or "notifyMOICreation" or "notifyMOIChanges" shall be sent in that case. The "objectClass" and "objectInstance" parameters of the notification header shall identify the new "File" instance representing the corrupted file, instead of the related "PerfMetricJob", "TraceJob", "ManagedElement" or "ManagementNode"as described in 3GPP TS 28.532 [27], clause 11.6.1.1.1 for the case that "notifyFilePreparationError" is used as part of the file data reporting MnS. When the file is not created at all or deleted, the "objectClass" and "objectInstance" parameters of the notification header are populated as described in 3GPP TS 28.532 [27], clause 11.6.1.1.1. Note that to receive "notifyFilePreparationError" in that case the notification subscription needs to include these objects in its scope.

4.3.45.2 Attributes

The File IOC includes the attributes inherited from Top IOC (defined in clause 4.3.29) and the following attributes:

Attribute name	S	isReadable	isWritable	isInvariant	isNotifyable
fileLocation	М	Т	F	Т	F
fileCompression	М	Т	F	Т	F
fileSize	0	Т	F	Т	F
fileDataType	0	Т	F	Т	F
fileFormat	0	Т	F	Т	F
fileReadyTime	0	Т	F	Т	F
fileExpirationTime	0	Т	F	Т	F
fileContent	М	Т	F	Т	F
Attributes related to roles					
jobRef	CM	Т	F	Т	F
jobld	CM	Т	F	Т	F

4.3.45.3 Attribute constraints

Name	Definition
jobRef	Condition: This attribute shall be supported when "PerfMetricJob" or "TraceJob" are
Support Qualifier	supported.
jobld	Condition: This attribute shall be supported when "PerfMetricJob" or "TraceJob" are
Support Qualifier	supported.

4.3.45.4 Notifications

The common notifications defined in clause 4.5 are valid for this IOC. In addition, the following set of notifications is also valid.

Name	S	Notes
notifyFileReady	М	
notifyFilePreparationError	М	

4.3.46 FileDownloadJob

4.3.46.1 Definition

The "FileDownloadJob" represents a job on a MnS producer that downloads a file to the MnS producer. It can be name-contained by "ManagedElement" or "SubNetwork".

A "FileDownloadJob" is created by a MnS consumer to request that the MnS producer download a file from a specified location. The creation request contains the information required by the MnS producer to download the file, namely the attribute "fileLocation".

The creation request may contain as well a "notificationRecipientAddress". If present, this attribute instructs the MnS producer to create, on behalf of the MnS consumer, a subscription for attribute value change notifications of the new "FileDownloadJob" (implicit notification subscription). In case the MnS producer supports the notification type "notifyMOIChanges", the created subscription shall be for this type, otherwise for "notifyMOIAttributeValueChanges". The MnS consumer needs to be prepared to receive either of them. The "notificationRecipientAddress" attribute of the created "NtfSubscriptionControl" object shall be set to the value of the "notificationRecipientAddress" in the "FileDownloadJob" creation request.

The "jobMonitor" attribute represents the status of a file download job and includes information the MnS consumer can use to monitor the progress and result of the file download job. The data type of this attribute is "ProcessMonitor". The following specialisations are provided for this data type for the file download job:

- The "status" attribute values are "NOT_STARTED", "RUNNING", "CANCELLING", "FINISHED, "FAILED" and "CANCELLED". The values "SUSPENDED" and "PARTIALLY_FAILED" are not used.
- The MnS consumer can set the value of the "timer" attribute to specify the time by which the file download is expected to complete, i.e. to indicate how long the file is available for download. If the timer expires before the MnS producer has finished the job the "status" is set to "FAILED" and "resultStateInfo" is set to "TIMER EXPIRED".
- The "progessPercentage" attribute indicates how much percent of the file is already downloaded as measured by downloaded bytes from total file size in bytes.
- No specialisations are provided for the "progressStateInfo" attribute. Vendor specific information may be provided though.
- For the case that the "status" is equal to "FAILED" the "resultStateInfo" attribute shall indicate one of the following failure reasons: "UNKNOWN", "NO_STORAGE", "LOW_MEMROY", "NO_CONNECTION_TO_REMOTE_SERVER", "FILE_NOT_AVAILABLE", "DNS_CANNOT_BE_RESOLVED", "TIMER_EXPIRED", "OTHER".
- For the case that the "status" is equal to "FINISHED" or "CANCELLED" no specialisations are provided for the "resultStateInfo" attribute. Vendor specific information may be provided though.

Once the job is complete with "jobStatus" equal to "FINISHED", "CANCELLED", or "FAILED" the MnS consumer shall delete the "FileDownloadJob". The MnS producer may also delete the "FileDownloadJob".

4.3.46.2 Attributes

The FileDownloadJob IOC includes the attributes inherited from Top IOC (defined in clause 4.3.29) and the following attributes:

Attribute name	S	isReadable	isWritable	isInvariant	isNotifyable
fileLocation	М	Т	Т	Т	F
notificationRecipientAddress	0	Т	Т	Т	F
cancelJob	М	Т	Т	F	T
jobMonitor	М	Т	Т	F	T

4.3.46.3 Attribute constraints

None.

4.3.46.4 Notifications

The common notifications defined in clause 4.5 are valid for this IOC, without exceptions or additions.

4.3.47 ManagementDataCollection

4.3.47.1 Definition

This IOC represents a management data collection request job. The requested data could be of kind Trace, MDT (Minimization of Drive Test), RLF (Radio Link Failure) report, RCEF (RRC Connection Establishment Failure) report, PM (performance measurements), KPI (end-to-end key performance indicators) or a combination of these.

The attribute "managementData" defines the management data which shall be reported. This may either include a list of data categories or a list of management data identified with their name. For further details see clause 4.3.50. The "targetNodeFilter" attribute can be used to target object instance(s) producing the required management data. It is assumed that the consumer may not have detailed knowledge of the network and hence may not identify the exact object instance producing the required management data. In this case consumer can request management data, specified by 3GPP, produced by certain object instance (s) based on a particular location, the domain (CN or RAN) of the object instances, and the handled traffic (CP or UP) of the object instances.

To activate the production of the requested data, a MnS consumer has to create a "ManagementDataCollection" object instance on the MnS producer.

The MnS producer may derive multiple jobs ("PerfMetricJob", "TraceJob") from a single "ManagementDataCollection" job for collecting the required management data. If the MnS producer receives the collected data from multiple sources, it consolidate the data into a set of management data for reporting.

The attribute "collectionTimeWindow" specifies the time window for which the management data should be reported.

The attribute "reportingCtrl" specifies the method and associated control parameters for reporting the produced management data to MnS consumers. Three methods are available: file-based reporting with selection of the file location by the MnS producer, file-based reporting with selection of the file location by the MnS consumer and stream-based reporting.

The attribute "dataScope" configures, whether the management data should be reported per S-NSSAI or per 5QI or per PLMN, if applicable.

4.3.47.2 Attributes

The ManagementDataCollection IOC includes the attributes inherited from Top IOC (defined in clause 4.3.29) and the following attributes:

Attribute Name	S	isReadable	isWritable	isInvariant	isNotifyable
managementData	М	T	Т	Т	N/A
targetNodeFilter	М	T	T	T	N/A
collectionTimeWindow	М	T	Т	Т	N/A
reportingCtrl	М	T	T	Т	N/A
dataScope	0	T	T	Т	N/A

4.3.47.3 Attribute constraints

None.

4.3.47.4 Notifications

The common notifications defined in clause 4.5 are valid for this IOC. In addition, the following set of notifications is also valid.

Name	S	Notes
notifyFileReady	М	
notifyFilePreparationError	М	

4.3.48 TimeWindow <<choice>>

4.3.48.1 Definition

This choice defines a time window.

It is a choice between the control parameters required to define the time window as follows:

When startTime and endTime is present (CHOICE_1), the time window starts when startTime is reached and ends when endTime is reached.

When only the startTime attribute is present (CHOICE_2), the time window starts when startTime is reached and runs until deletion of the managed object instance including this timeWindow.

When only the endTime attribute is present (CHOICE_3), the time window starts when the managed object instance including this timeWindow is created and ends when endTime is reached.

4.3.48.2 Attributes

Attribute name	S	isReadable	isWritable	isInvariant	isNotifyable
CHOICE_1.1 startTime	CM	Т	T	T	Т
CHOICE_1.2 endTime	CM	Т	T	Т	Т
CHOICE_2.1 startTime	CM	Т	T	Т	Т
CHOICE_3.1 endTime	CM	Т	T	Т	Т

4.3.48.3 Attribute constraints

Name	Definition
CHOICE_1.1 startTime	These attributes shall be supported, when the MnS
CHOICE_1.2 endTime	consumer configures the start and end time of the time
	window.
	These attributes are supported for
	"ManagementDataCollection" IOC.
CHOICE_2.1 startTime	This attribute shall be supported, if the MnS consumer
	indicates only the start time of a time window and the end
	time is defined by the deletion of the managed object
	instance.
	This attribute is not supported for
	"ManagementDataCollection" IOC.
CHOICE_3.1 endTime	This attribute shall be supported, if the MnS consumer
	indicates only the end time of a time window and the start
	time is defined by the creation of the managed object
	instance.
	This attribute is not supported for
	"ManagementDataCollection" IOC.

4.3.48.4 Notifications

The clause 4.5 of the <<IOC>> using this <<dataType>> as one of its attributes, shall be applicable.

4.3.49 NodeFilter <<dataType>>

4.3.49.1 Definition

This data type defines several selection criteria for the target node(s) i.e., the node(s) producing the requested management data.

The attribute "areaOfInterest" determines the location for which the management data is collected. The system translates the area into the target managed objects. The location is either configured by a list of TAI, a list of cells (identified either by NG-RAN CGI, E-UTRAN CGI or UTRAN CGI) or by a geographical area. The geographical area

will be mapped to the cells providing coverage for this area. The cell coverage status at the time of the request is used for the mapping. Managed objects providing service to these cells are considered as target managed objects. Furthermore, an object which name contains or is associated to a managed object providing service to the considered cell, is considered as target managed object as well.

The attribute "networkDomain" is used to select a particular domain (e.g. RAN, CN) for which the management data is collected. The system translates this information into the target managed objects. Managed objects from this selected particular domain (e.g RAN, CN) are considered as target managed objects. Furthermore, an object which name contains or is associated to a managed object of that domain, is considered as target managed object as well.

The attribute "cpUpType" is used to select the traffic type (CP, UP) for which the management data is collected. The system translates this information into the target managed objects. Managed objects catering particular traffic type (CP, UP) are considered as target managed objects. Furthermore, an object which name contains or is associated to a managed object of that traffic type, shall be considered as target managed object as well.

The attribute "sst" is used to select the SST (Slice/Service Type)[22] for which the management data is collected. The system translates this information into the target managed objects. Managed objects related to particular SST will be considered as target managed objects.

If it is not possible to select the target node(s) (based on a particular selection criteria) deterministically, the selection criteria should not be used.

4.3.49.2 Attributes

Attribute name	S	isReadable	isWritable	isInvariant	isNotifyable
areaOfInterest	0	T	T	Т	N/A
networkDomain	0	T	T	Т	N/A
cpUpType	0	T	T	Т	N/A
sst	0	Т	Т	T	N/A

4.3.49.3 Attribute constraints

None.

4.3.49.4 Notifications

The subclause 4.5 of the <<IOC>> using this <<dataType>> as one of its attributes, shall be applicable.

4.3.50 ManagementData <<choice>>

4.3.50.1 Definition

This <<choice>> defines the management data which is requested. It is a choice between

- a list of data categories (attribute mgtDataCategory) This may include "COVERAGE", "CAPACITY", "MOBILITY", "ENERGY_EFFICIENCY", "ACCESSIBILITY" etc. The mapping of exact measurement with the requested category will be done at the producer and is implementation specific.
- a list of management data identified with their name (attribute "mgtDataName"). The management data name presents a specific single measurement (e.g. by selecting "RRU.PrbTotDl", see TS 28.552 [20] or "immediateMdt.nr.m1", see TS 32.422 [30]) or a set of measurements (e.g. measurement families such as RRU (radio resource utilization) or MM (mobility management) in case of PM, see TS 28.552 [20], or group of measurements such as "immediateMdt.nr" in case of MDT, see TS 32.422 [30]).

4.3.50.2 Attributes

Attribute name	S	isReadable	isWritable	isInvariant	isNotifyable
CHOICE_1.1 mgtDataCategory	М	T	T	T	N/A
CHOICE_2.1 mgtDataName	М	Т	Т	Т	N/A

4.3.50.3 Attribute constraints

None.

4.3.50.4 Notifications

The clause 4.5 of the <<IOC>> using this <<choice>> as one of its attributes, shall be applicable.

4.3.51 AreaOfInterest <<choice>>

4.3.51.1 Definition

This <<choice>> defines the area which shall be considered for the service.

4.3.51.2 Attributes

Attribute name	S	isReadable	isWritable	isInvariant	isNotifyable
CHOICE_1.1 geoAreaToCellMapping	М	Т	T	Т	N/A
CHOICE_2.1 taiList	М	Т	T	Т	N/A
CHOICE_3.1 nrCellIdList	М	Т	T	Т	N/A
CHOICE_4.1 eutraCellIdList	М	Т	T	Т	N/A
CHOICE_5.1 utraCellIdList	М	Т	Т	Т	N/A

4.3.51.3 Attribute constraints

Name	Definition
CHOICE_1.1 geoAreaToCellMapping	This attribute shall be supported, when a service is
	requested for a geographical area.
CHOICE_2.1 taiList	This attribute shall be supported, when a service is
	requested for TAI.
CHOICE_3.1 nrCellIdList	This attribute shall be supported, in case of NR cells.
CHOICE_4.1 eutraCellIdList	This attribute shall be supported, in case of E-UTRAN
	cells.
CHOICE_5.1 utraCellIdList	This attribute shall be supported, in case of UTRA cells.

4.3.51.4 Notifications

The clause 4.5 of the <<IOC>> using this <<dataType>> as one of its attributes, shall be applicable.

4.3.52 GeoAreaToCellMapping <<dataType>>

4.3.52.1 Definition

This data type contains a geographical area and an association threshold. The geo-area is defined as a convex polygon using the attribute "geoArea".

The MnS producer shall map the geographical area to cells. There are two evaluation criteria whether a cell belongs to a geographical area or not. If attribute "associationThreshold" is absent, the location of the base station antenna determines the belonging. If attribute "associationThreshold" is configured, the coverage area is considered. The attribute "associationThreshold" determines the lower boundary of the coverage ratio. For example, if the "associationThreshold" is configured to 60%, a cell shall be considered as included in the geographical area if at least 60% of the coverage area of that cell overlaps with the specified geographical area.

The mapping of the geographical area to cells is performed at instantiation of the IOC.

4.3.52.2 Attributes

Attribute name	S	isReadable	isWritable	isInvariant	isNotifyable
geoArea	М	Т	Т	F	N/A
associationThreshold	0	Т	Т	Т	N/A

4.3.52.3 Attribute constraints

None.

4.3.52.4 Notifications

The clause 4.5 of the <<IOC>> using this <<dataType>> as one of its attributes, shall be applicable.

4.3.53 GeoCoordinate <<dataType>>

4.3.53.1 Definition

This data type defines a geographical location on earth with the altitude.

4.3.53.2 Attributes

Attribute name	S	isReadable	isWritable	isInvariant	isNotifyable
latitude	M	Т	T	F	Т
longitude	М	T	T	F	T
altitude	0	Т	T	F	Т

4.3.53.3 Attribute constraints

None.

4.3.53.4 Notifications

The clause 4.5 of the <<IOC>> using this <<dataType>> as one of its attributes, shall be applicable.

4.3.54 QMCJob

4.3.54.1 Definition

The QoE Measurement Collection provides capability for collecting QoE information from:

- UEs which are in the specified area in case of Management Based Activation or
- an individual UE in case of Signalling Based Activation.

The QoE Measurement Collection enables collection of application layer measurements from the UE for specified end user service type. The supported service types are:

- Streaming services, see TS 26.247 [51].
- MTSI services, see TS 26.114 [52].
- VR services, see TS 26.118 [53].

A QMCJob instance represents the job for collecting QoE measurements according to the job parameters. For details of the QoE measurement collection configuration parameters see clause 5 of TS 28.405 [50]. A QMCJob instance can be name-contained by SubNetwork or ManagedElement.

A QMC Job is activated by creating a QMCJob object instance in the MnS producer. For details of Management Based Activation of QoE Measurement Collection see clause 4.5 and for details of Signalling Based Activation of QoE Measurement Collection see clause 4.6 of TS 28.405 [50]. The attributes plmnTarget are only relevant when Management Based Activation is used and the attribute qoeTarget is only relevant when Signalling Based Activation is used. All other attributes are common for both Management Based Activation and Signalling Based Activation.

When a MnS consumer wishes to deactivate a QMC Job, the MnS consumer shall delete the corresponding QMCJob instance.

NOTE: If the reporting is ongoing, when a request to delete a QMCJob instance is received, the reporting does not end. The QMCJob instance is deleted, when the last reporting for the QMC Job expires.

The jobId attribute presents the job identifier of a QMCJob instance. The jobId can be used to associate multiple QMCJob instances. For example, it is possible to configure the same jobId value for multiple QMCJob instances required to produce the data (e.g. Streaming services and MTSI reports) for a specific network analysis.

4.3.54.2 Attributes

The QMCJob IOC includes attributes inherited from Top IOC (defined in clause 4.3.29) and the following attributes:

Attribute Name	S	isReadable	isWritable	isInvariant	isNotifyable
serviceType	M	T	T	F	Т
areaScope	СМ	T	T	F	Τ
qoECollectionEntityAddress	M	Т	T	F	T
pLMNTarget	CM	Т	T	F	T
qoETarget	CM	Т	T	F	T
qoEReference	M	Т	T	F	Т
jobId	0	Т	T	Т	Т
sliceScope	СМ	Т	T	F	Т
qMCConfigFile	M	Т	T	F	Т
mDTAlignmentInformation	0	Т	T	F	Т
availableRANqoEMetrics	0	Т	Т	F	Т

4.3.54.3 Attribute constraints

Name	Definition
areaScope (support qualifier)	Condition: This attribute shall be supported when the QMC is targeting specific area(s).
pLMNTarget (support qualifier)	Condition: This attribute shall be supported when Management Based Activation is used and if network sharing is deployed.
qoETarget (support qualifier)	Condition: This attribute shall be supported when Signalling Based Activation is used.
sliceScope (support qualifier)	Condition: This attribute shall be supported when the QMC is targeting specific slice(s).

4.3.54.4 Notifications

The common notifications defined in clauses 4.5.1 and 4.5.2 are valid for this IOC, without exceptions.

4.3.55 GeoArea <<datatype>>

4.3.55.1 Definition

This data type defines a geographical area. The geo-area is defined using a convex polygon in the attribute "convexGeoPolygon".

4.3.55.2 Attributes

Attribute name	S	isReadable	isWritable	isInvariant	isNotifyable
convexGeoPolygon	М	Т	Т	F	N/A

4.3.56 ExcessPacketDelayThresholds <<dataType>>

4.3.56.1 Definition

This <<dataType>> defines a excess packet delay threshold information to enable the calculation of the PDCP Excess Packet Delay in the uplink in case of M6 uplink measurements are requested. The excess packet delay threshold information is specified with the 5QI value and excess packet delay threshold value.

4.3.56.2 Attributes

Attribute name	S	isReadable	isWritable	isInvariant	isNotifyable
fiveQIValue	M	T	T	F	T
excessPacketDelayThresholdValue	М	T	T	F	Т

4.3.56.3 Attribute constraints

None

4.3.56.4 Notifications

The subclause 4.5 of the <<IOC>> using this <<dataType>> as one of its attributes, shall be applicable.

4.3.57 TraceConfig <<dataType>>

4.3.57.1 Definition

This <<dataType>> defines the configuration parameters of IOC TraceJob which are specific for Trace or combined Trace and Immediate MDT.

The attribute listOfNeTypes specifies the network elements to be traced. The optional attribute listOfInterfaces allows to specify the individual interfaces of the network elements to be recorded.

The attribute traceDepth allows to configure the level of detail of the information which shall be recorded.

For trace the reporting is event based, where the triggering event is configured with attribute triggeringEvent. For each triggering event the first and last message (start/stop triggering event) to record are specified.

4.3.57.2 Attributes

Attribute name	S	isReadable	isWritable	isInvariant	isNotifyable
listOfInterfaces	0	T	T	F	T
listOfNeTypes	CM	T	T	F	Т
traceDepth	М	T	T	F	Т
triggeringEvents	М	T	T	F	T

4.3.57.3 Attribute constraints

Name	Definition
listOfNeTypes (support qualifier)	This attribute shall be present only for Trace with Signalling Based Activation

4.3.57.4 Notifications

The common notifications defined in clause 4.5 are valid for this IOC, without exceptions.

4.3.58 MdtConfig <<dataType>>

4.3.58.1 Definition

This <<dataType>> defines the configuration parameters of IOC TraceJob which are specific for MDT.

The attribute anonymizationOfMdtData specifies the level of anonymization of MDT data.

The optional attribute areaScope allows to specify the area in terms of cells or Tracking Area/Routing Area/Location area where the MDT data collection shall take place. In case of RLF_REPORT_ONLY and RCEF_REPORT_ONLY the optional attribute areaScope allows to specify the eNB or list of eNBs or gNB or list of gNBs where the reports should be collected.

The optional attribute sensorInformation allows to specify the sensor information to include.

Based on the value configured for attribute jobType in IOC TraceJob, the attributes immediateMdtConfig or loggedMdtConfig are available: In case of IMMEDIATE_MDT_ONLY or IMMEDIATE_MDT_AND_TRACE the attribute immediateMdtConfig is applicable. In case of LOGGED_MDT_ONLY or LOGGED_MBSFN_MDT the attribute loggedMdtConfig is applicable.

4.3.58.2 Attributes

Attribute name	S	isReadable	isWritable	isInvariant	isNotifyable
anonymizationOfMdtData	М	T	T	F	T
areaScope	М	T	T	F	T
sensorInformation	CO	T	T	F	T
immediateMdtConfig	СМ	T	T	F	T
loggedMdtConfig	CM	Т	Т	F	Т
mNOnly	CO	T	T	F	Т

4.3.58.3 Attribute constraints

Name	Definition
sensorInformation	This attribute shall be present only if NR MDT is supported.
immediateMdtConfig	This attribute shall be present only if Immediate MDT is supported.
	This attribute shall be present only if Logged MDT is supported.
mNOnly	This attribute shall be present if signalling based MDT for NR is supported and MN only for MDT is supported.

4.3.58.4 Notifications

The common notifications defined in clause 4.5 are valid for this IOC, without exceptions.

4.3.59 ImmediateMdtConfig <<dataType>>

4.3.59.1 Definition

This <<dataType>> defines the configuration parameters of IOC TraceJob which are specific for Immediate MDT or combine Trace and Immediate MDT.

The optional attribute positioningMethod allows to specify the positioning methods to use.

The following attributes are conditional available based on the measurements configured in listOfMeasurements:

- reportInterval (conditional for M1 in LTE or NR and M1/M2 in UMTS),
- reportAmount (conditional for M1/M2 in UMTS),
- reportAmountM1LTE (conditional for M1 in LTE),
- reportAmountM4LTE (conditional for M4 in LTE),
- reportAmountM5LTE (conditional for M5 in LTE),
- reportAmountM6LTE (conditional for M6 in LTE),
- reportAmountM7LTE (conditional for M7 in LTE),
- reportAmountM1NR (conditional for M1 in NR),
- reportAmountM4NR (conditional for M4 in NR),
- reportAmountM5NR (conditional for M5 in NR),
- reportAmountM6NR (conditional for M6 in NR),
- reportAmountM7NR (conditional for M7 in NR),
- reportingTrigger (conditional for M1 in LTE or NR and M1/M2 in UMTS),
- eventThreshold (conditional for A2 event reporting or A2 event triggered periodic reporting),
- collectionPeriodRRMNR (conditional for M4 and M5 in NR),
- collectionPeriodM6NR (conditional for M6 in NR),
- collectionPeriodM7NR (conditional for M7 in NR),
- collectionPeriodRRMLTE (conditional for M3 in LTE),
- measurementPeriodLTE (conditional for M4 and M5 in LTE),
- collectionPeriodM6LTE (conditional for M6 in LTE),
- collectionPeriodM7LTE (conditional for M7 in LTE),
- collectionPeriodRRMUMTS (conditional for M4 and M5 in UMTS),
- measurementPeriodUMTS (conditional for M6 and M7 in UMTS),
- measurementQuantity (conditional for 1F event reporting).
- beamLevelMeasurement (conditional for M1 in NR),
- excessPacketDelayThresholds (conditional for M6 UL measurement in NR).

For immediate MDT, the measurement reporting is dependent on the configured measurements:

- For measurement M1 in LTE or NR, it is possible to select between periodical, event triggered, event triggered periodic reporting or reporting according to all configured RRM event triggers. For M1 and M2 measurement in UMTS, it is possible to select between periodical, event triggered reporting or reporting according to all configured RRM event triggers. Parameter reportingTrigger determines which of the reporting methods is selected and in case of event triggered or event-triggered periodic, which is the decisive event type. For periodical reporting, parameter reportInterval and one of reportAmount, reportAmountM1LTE and reportAmountM1NR, for UMTS, LTE or NR, respectively, determine the interval between two successive reports and the number of reports. This means the periodical reporting terminates after reportAmount, reportAmountM1LTE or reportAmountM1NR reports have been sent as long as the corresponding attribute is configured with a value different from infinity. For event-triggered periodic reporting, these two parameters apply in addition to parameter eventThreshold which determines the threshold of the event. In this case up to reportAmountM1LTE or reportAmountM1NR reports are sent with a periodicity of reportInterval after the entering condition is fulfilled. The reporting is stopped, if the leaving condition is fulfulled and is restarted if the configured event reoccurs. For event based reporting, there is only one report sent after the event occurs. The parameters to configure are reportingTrigger and eventThreshold. In case of UMTS and 1F event reporting, additionally parameter measurementQuantity is necessary in order to determine for which measurement(s) the event threshold is applicable. Parameter beamLevelMeasurement determines whether beam level measurements shall be included in case of NR.
- For measurement M2 in NR or LTE, reporting is according to RRM configuration, see TS 38.321 [36], TS 36.321 [37] and TS 38.331 [38], TS 36.331 [39].
- For measurement M4 in UMTS, reporting is either according to RRM configuration, see TS 25.321 [40] and TS 25.331 [41] or periodic or event triggered periodic using parameter collectionPeriodRRMUMTS and eventThresholdUphUMTS.
- For measurement M3 in UMTS, the reporting is done upon availability, see TS 37.320 [43].
- For measurements M4, M5, M6 and M7 in NR, for measurements M3, M4, M5, M6 and M7 in LTE and for measurements M5, M6 and M7 in UMTS periodical reporting is applied. The configurable parameter is the

interval between two measurements (collectionPeriodRrmNR, collectionPeriodM6NR, collectionPeriodM7NR, collectionPeriodRrmLTE, measurementPeriodLTE, collectionPeriodM6LTE, collectionPeriodM7LTE, collectionPeriodRrmUMTS, measurementPeriodUmts) and the number of reports (reportAmountM4NR, reportAmountM5NR, reportAmountM6NR, reportAmountM7NR, reportAmountM4LTE, reportAmountM5LTE, reportAmountM6LTE, reportAmountM7LTE). If no collection period is configured for M5 in UMTS, all available measurements are logged according to RRM configuration.

- Measurements M8 and M9 in NR or LTE are reported according to configured M1 and/or M6 related UE measurement reporting.

4.3.59.2 Attributes

Attribute name	S	isReadable	isWritable	isInvariant	isNotifyable
listOfMeasurements	М	Т	Т	F	T
reportingTrigger	CM	Т	T	F	Т
reportInterval	CM	T	Т	F	Т
reportAmount	CM	Т	T	F	Т
eventThreshold	CM	Т	T	F	Т
collectionPeriodRRMNR	CM	Т	T	F	Т
collectionPeriodM6NR	CM	Т	T	F	Т
collectionPeriodM7NR	CM	Т	T	F	Т
collectionPeriodRRMLTE	СМ	T	T	F	T
measurementPeriodLTE	CM	Т	Т	F	Т
collectionPeriodM6LTE	CM	Т	T	F	Т
collectionPeriodM7LTE	CM	Т	T	F	Т
eventThresholdUphUMTS	CO	Т	T	F	Т
collectionPeriodRRMUMTS	CM	Т	T	F	Т
measurementPeriodUMTS	CM	Т	T	F	Т
measurementQuantity	CM	T	T	F	T
beamLevelMeasurement	CM	Т	T	F	Т
positioningMethod	0	Т	T	F	Т
excessPacketDelayThresholds	CO	Т	T	F	Т
reportAmountM1LTE	CM	Т	T	F	Т
reportAmountM4LTE	CM	Т	T	F	Т
reportAmountM5LTE	CM	Т	T	F	Т
reportAmountM6LTE	CM	Т	T	F	Т
reportAmountM7LTE	CM	T	Т	F	Т
reportAmountM1NR	СМ	T	T	F	Т
reportAmountM4NR	СМ	T	T	F	T
reportAmountM5NR	CM	T	T	F	Т
reportAmountM6NR	CM	T	T	F	Т
reportAmountM7NR	CM	T	T	F	Т

4.3.59.3 Attribute constraints

Name	Definition
reportingTrigger (support qualifier)	This attribute shall be present only if measurement set for M1 (in UMTS, LTE and NR) or M2 (only in UMTS) is supported.
reportInterval (support qualifier)	This attribute shall be present when these two conditions are met: measurement set for M1 (in UMTS, LTE and NR) or M2 (only in UMTS) is supported; periodic measurements or event triggered periodic measurements is supported.
reportAmount (support qualifier)	This attribute shall be present only when these two conditions are met: measurement set for M1/M2 (in UMTS) is supported; periodic measurements or event triggered periodic measurements is supported.
eventThreshold (support qualifier)	This attribute shall be present only if A2 event reporting (in LTE and NR) or 1F/1I event reporting (in UMTS) is supported.
collectionPeriodRRMNR (support qualifier)	This attribute shall be present only if measurement set for M4 (in NR) or M5 (in NR) is supported.
collectionPeriodM6NR (support qualifier)	This attribute shall be present only if measurement set for M6 (in NR) is supported.
collectionPeriodM7NR (support qualifier)	This attribute shall be present only if measurement set for M7 (in NR) is supported.
collectionPeriodRRMLTE (support qualifier)	This attribute shall be present only if measurement set for M2 (in LTE) or M3 (in LTE) is supported.
measurementPeriodLTE (support qualifier)	This attribute shall be present only if measurement set for M4 (in LTE) or M5 (in LTE) is supported.
collectionPeriodM6LTE (support qualifier)	This attribute shall be present only if measurement set for M6 (in LTE) is supported.
collectionPeriodM7LTE (support qualifier)	This attribute shall be present only if measurement set for M7 (in LTE) is supported.
eventThresholdUphUMTS (support qualifier)	This attribute shall be present only if measurement set for M4 (in UMTS) is supported.
collectionPeriodRRMUMTS (support qualifier)	This attribute shall be present only if measurement set for M3 (in UMTS), M4 (in UMTS) or M5 (in UMTS) is supported.
measurementPeriodUMTS (support qualifier)	This attribute shall be present only if measurement set for M6 (in UMTS) or M7 (in UMTS) is supported.
measurementQuantity (support qualifier)	This attribute shall be present only if 1F event reporting is supported.
beamLevelMeasurement (support qualifier)	This attribute shall be present only if measurement set for M1 (in NR) is supported.
excessPacketDelayThresholds	This attribute shall be present only if measurement set for M6 (for UL in NR) is supported.
reportAmountM1LTE (support qualifier)	This attribute shall be present only when these two conditions are met: measurement set for M1 (in LTE) is supported; periodic measurements or event triggered periodic measurements is supported.
reportAmountM4LTE (support qualifier)	This attribute shall be present only when these two conditions are met: measurement set for M4 (in LTE) is supported; periodic measurements or event triggered periodic measurements is supported.
reportAmountM5LTE (support qualifier)	This attribute shall be present only when these two conditions are met: measurement set for M5 (in LTE) is supported; periodic measurements or event triggered periodic measurements is supported.
reportAmountM6LTE (support qualifier)	This attribute shall be present only when these two conditions are met: measurement set for M6 (in LTE) is supported; periodic measurements or event triggered periodic measurements is supported.
reportAmountM7LTE (support qualifier)	This attribute shall be present only when these two conditions are met: measurement set for M7 (in LTE) is supported; periodic measurements or event triggered periodic measurements is supported.
reportAmountM1NR (support qualifier)	This attribute shall be present only when these two conditions are met: measurement set for M1 (in NR) is supported; periodic measurements or event triggered periodic measurements is supported.

reportAmountM4NR (support qualifier)	This attribute shall be present only when these two conditions are met: measurement set for M4 (in NR) is supported; periodic measurements or event triggered periodic measurements is supported.
reportAmountM5NR (support qualifier)	This attribute shall be present only when these two conditions are met: measurement set for M5 (in NR) is supported; periodic measurements or event triggered periodic measurements is supported.
reportAmountM6NR (support qualifier)	This attribute shall be present only when these two conditions are met: measurement set for M6 (in NR) is supported; periodic measurements or event triggered periodic measurements is supported.
reportAmountM7NR (support qualifier)	This attribute shall be present only when these two conditions are met: measurement set for M7 (in NR) is supported; periodic measurements or event triggered periodic measurements is supported.

4.3.59.4 Notifications

The common notifications defined in clause 4.5 are valid for this IOC, without exceptions.

4.3.60 LoggedMdtConfig <<dataType>>

4.3.60.1 Definition

This <<dataType>> defines the configuration parameters of IOC TraceJob which are specific for Logged MDT or Logged MBSFN MDT.

Based on the value configured for attribute jobType in IOC TraceJob, different attributes are available. In case of LOGGED_MDT_ONLY, the attributes reportType, eventListForEventTriggeredMeasurement, eventThresholdL1, hysteresisL1, timeToTriggerL1, areaConfigurationForNeighCells and npnIdentityList are applicable. In case of LOGGED_MBSFN_MDT, the attribute mbsfnAreaList is applicable. The optional attribute plmnList allows to specify the PLMNs where measurement collection, status indication and log reporting is allowed, the optional attribute areaConfigurationForNeighCells allows to specify the area for which UE is requested to perform measurements logging for neighbour cells which have list of frequencies

For logged MDT in UMTS and LTE, the reporting is periodical. Parameter loggingInterval determines the interval between the reports and parameter loggingDuration determines how long the configuration is valid meaning after this duration has passed no further reports are sent. In NR, the reporting can be periodical or event based, determined by parameter reportType. For periodical reporting the same parameters as in LTE and UMTS apply. For event based reporting, parameter eventListForEventTriggeredMeasurement configures the event type, namely 'out of coverage' or 'L1 event'. In case 'L1 event' is selected as event type, the logging is performed according to parameter loggingInterval at regular intervals only when the conditions indicated by eventThresholdL1, hysteresisL1, timeToTriggerL1 (defining the thresholds, hysteresis and time to trigger) are met and if UE is 'camped normally' state (TS 38.331 [38], TS 38.304 [42]). In case 'out of coverage' is selected as event type, the logging is performed according to parameter loggingInterval at regular intervals only when the UE is in 'any cell selection' state. Furthermore, logging is performed immediately upon transition from the 'any cell selection' state to the 'camped normally' state (TS 38.331 [38], TS 38.304 [42]).

4.3.60.2 Attributes

Attribute name	S	isReadable	isWritable	isInvariant	isNotifyable
traceCollectionEntityId	М	T	T	F	T
loggingDuration	M	T	T	F	T
loggingInterval	М	T	T	F	T
reportType	CM	T	T	F	T
eventListForEventTriggeredMeasurement	CM	Т	T	F	Т
eventThresholdL1	CM	Т	T	F	Т
hysteresisL1	CM	Т	T	F	Т
timeToTriggerL1	CM	Т	Т	F	Т
plmnList	CO	Т	Т	F	Т
areaConfigurationForNeighCells	CO	Т	Т	F	Т
mbsfnAreaList	CM	T	T	F	T
nPNIdentityList	CM	T	T	F	Т

4.3.60.3 Attribute constraints

Name	Definition
reportType (support qualifier)	This attribute shall be present only if NR is supported.
eventListForEventTriggeredMeasurement (support qualifier)	This attribute shall be present only if NR is supported.
eventThresholdL1 (support qualifier)	This attribute shall be present only if NR is supported.
hysteresisL1 (support qualifier)	This attribute shall be present only if NR is supported.
timeToTriggerL1 (support qualifier)	This attribute shall be present only if NR is supported.
plmnList (support qualifier)	This attribute shall be present only if several PLMNs are supported in the RAN.
areaConfigurationForNeighCells (support qualifier)	This attribute shall be present only if NR is supported.
mbsfnAreaList (support qualifier)	This attribute shall be present only if E-UTRAN is supported.
nPNIdentityList (support qualifier)	This attribute shall be present only if NR MDT is supported,
	jobType attribute is set to Logged MDT and when several
	NPNs are supported in the RAN (see TS 38.331 [38]).

4.3.60.4 Notifications

The common notifications defined in clause 4.5 are valid for this IOC, without exceptions.

4.3.61 SupportedNotifications

4.3.61.1 Definition

SupportedNotifications represents the notification related capabilities of a MnS producer. It can be name-contained by SubNetwork or ManagedElement.

The notificationTypes attribute lists notificationTypes supported by the MnSProducer. Specific IOCs can be the source of a specific but not necessary every supported notificationType.

The ${\tt notificationProtocols}$ attribute identifies the notification transport protocols supported by a MnS producer.

4.3.61.2 Attributes

The SupportedNotifications IOC includes attributes inherited from Top IOC (defined in clause 4.3.29) and the following attributes:

Attribute name	S	isReadable	isWritable	isInvariant	isNotifyable
notificationTypes	М	Т	F	F	Т
notificationProtocols	М	Т	F	F	T

4.3.61.3 Attribute constraints

None

4.3.61.4 Notifications

The common notifications defined in clause 4.5 are valid for this IOC

4.3.62 Scheduler

4.3.62.1 Definition

This IOC defines a time scheduler. It can be name-contained by SubNetwork or ManagedElement.

The attribute schedulingTimes allows to configure one or several active time intervals. The active intervals can be configured to occur once or recurring periodically.

The boolean attribute schedulerStatus switches between TRUE and FALSE depending upon whether the configured time constraints are fulfilled or not. This attribute makes the internal Scheduler status observable.

4.3.62.2 Attributes

The Scheduler IOC includes the attributes inherited from Top IOC (defined in clause 4.3.29) and the following attributes:

Attribute name	S	isReadable	isWritable	isInvariant	isNotifyable
schedulingTimes	M	T	T	F	T
schedulerStatus	М	Т	F	F	Т

4.3.62.3 Attribute constraints

None.

4.3.62.4 Notifications

The configuration notifications defined in clause 4.5.2 are valid for this IOC.

4.3.63 SchedulingTime <<choice>>

4.3.63.1 Definition

This <<choice>> defines the scheduling time and allows to configure one of four possible scheduling methods:

One time interval: The attribute timeWindow presents the active scheduling time. A duration more than one day may be configured.

Daily periodicity: Several active intervals per day can be configured in attribute timeIntervals. The active scheduling times recur each day.

Weekly periodicity: Several active intervals for one day can be configured in attribute timeIntervals. The active scheduling times recur on the days of the weeks configured by attribute daysOfWeek

Monthly periodicity: Several active intervals for one day can be configured in attribute timeIntervals. The active scheduling times recur on the days of the months configured by attribute daysOfMonth.

4.3.63.2 Attributes

Attribute name	S	isReadable	isWritable	isInvariant	isNotifyable
CHOICE_1.1 timeWindow	СМ	T	T	F	Т
CHOICE_2.1 timeIntervals	CM	Т	Т	F	Т
CHOICE_3.1 timeIntervals	CM	Т	Т	F	Т
CHOICE_3.2 daysOfWeek	CM	Т	Т	F	Т
CHOICE_4.1 timeIntervals	CM	Т	Т	F	Т
CHOICE_4.2 daysOfMonth	CM	Т	Т	F	Т

4.3.63.3 Attribute constraints

Name	Definition
CHOICE_1.1 timeWindow	This attribute shall be supported, when the MnS producer supports a management activity for a configured one-time
	interval.
CHOICE_2.1 timeIntervals	This attribute shall be supported, when the MnS producer
	supports daily repetitive interval-based functionality.
CHOICE_3.1 timeIntervals	This attribute shall be supported, when the MnS producer
CHOICE_3.2 daysOfWeek	supports weekly repetitive interval-based functionality.
CHOICE_4.1 timeIntervals	This attribute shall be supported, when the MnS producer
CHOICE_4.2 daysOfMonth	supports monthly repetitive interval-based functionality.

4.3.63.4 Notifications

The subclause 4.5 of the <<IOC>> using this <<choice>> as one of its attributes, shall be applicable.

4.3.64 TimeInterval <<dataType>>

4.3.64.1 Definition

This data type defines a time interval within one day. If the whole day shall be selected, intervalStart shall be set to 00:00:00 and intervalEnd shall be set to 23:59:59.

4.3.64.2 Attributes

Attribute name	S	isReadable	isWritable	isInvariant	isNotifyable
intervalStart	М	Т	Т	F	Т
intervalEnd	М	Т	T	F	T

4.3.64.3 Attribute constraints

None.

4.3.64.4 Notifications

The subclause 4.5 of the <<IOC>> using this <<dataType>> as one of its attributes, shall be applicable.

4.3.65 ConditionMonitor

4.3.65.1 Definition

This IOC defines one or several conditions and monitors whether these conditions are satisfied. It can be name-contained by SubNetwork or ManagedElement.

The attribute condition allows to configure one or several conditions. Possible conditions include but are not limited to scheduling requirements or parameter settings e.g. evaluation if a configuration parameter is above a certain threshold or has a certain values.

The boolean attribute conditionStatus switches between TRUE and FALSE depending upon whether the configured conditions are fulfilled or not. This attribute makes the internal ConditionMonitor status observable.

4.3.65.2 Attributes

The ConditionMonitor IOC includes the attributes inherited from Top IOC (defined in clause 4.3.29) and the following attributes:

Attribute name	S	isReadable	isWritable	isInvariant	isNotifyable
condition	М	Т	Т	F	Т
conditionStatus	М	Т	F	F	Т

4.3.65.3 Attribute constraints

None.

4.3.65.4 Notifications

The configuration notifications defined in clause 4.5.2 are valid for this IOC.

4.3.66 NpnId <<choice>>

4.3.66.1 Definition

This <<choice>> represents the NPN supported by the <<IOC>> using this <<choice>> as one of its attributes in a Non-Public Network use case.

4.3.66.2 Attributes

Attribute name	S	isReadable	isWritable	isInvariant	isNotifyable
plmnId	М	Т	T	F	Т
CHOICE_1 cAGIdList	CM	Т	Т	F	Т
CHOICE_2 nIDList	CM	Т	T	F	T

4.3.66.3 Attribute constraints

Name	Definition
CHOICE_1 cAGIdList	This attribute shall be supported when the NPN use case corresponding to PNI-NPN is supported in the RAN (see TS 38.331 [38]) .
CHOICE_2 nIDList	This attribute shall be supported when the NPN use case corresponding to SNPN is supported in the RAN (see TS 38.331 [38]).

4.3.66.4 Notifications

The common notifications defined in clause 4.5 are valid for this IOC, without exceptions.

4.3.67 UECoreMeasConfig <<dataType>>

4.3.67.1 Definition

This <<dataType>> defines the configuration parameters of IOC TraceJob which are specific for 5GC UE level measurements collection.

The attribute ueCoreMeasurements defines the measurements to be produced, and the attribute ueCoreMeasGranularityPeriod defines the granularity period to be applied.

All object instances below and including the instance name-containing the TraceJob (base object instance) are scoped for measurements collection and production. The 5GC UE level measurements are produced only on those object instances whose object class matches the object class associated to the measurements to be produced.

The optional attributes objectInstances and rootObjectInstances allow to restrict the scope. When the attribute objectInstances is present, only the object instances identified by this attribute are scoped. When the attribute rootObjectInstances is present, then the subordinated objects whose root objects are identified by this attribute are scoped. Both attributes may be present at the same time meaning the total scope is equal to the sum of both scopes. Object instances may be scoped by both the objectInstances and rootObjectInstances attributes. When they are present, this shall not be considered as an error by the MnS producer.

Changes of all other configurable attributes shall take effect only at the beginning of the next granularity period.

4.3.67.2 Attributes

Attribute name	S	isReadable	isWritable	isInvariant	isNotifyable
ueCoreMeasurements	М	Т	Т	F	Т
ueCoreMeasGranularityPeriod	0	Т	Т	F	Т
nfTypeToMeasure	CM	Т	Т	F	Т
objectInstances	0	Т	Т	F	Т
rootObjectInstances	0	Т	Т	F	Т

4.3.67.3 Attribute constraints

Name	Definition
nfTypeToMeasure (support qualifier)	This attribute shall be supported if the signalling activation of
	5GC UE level measurements collected are supported.

4.3.67.4 Notifications

The common notifications defined in clause 4.5 are valid for this IOC, without exceptions.

4.4 Attribute definitions

4.4.1 Attribute properties

The following table defines the properties of attributes specified in the present document.

Attribute Name	Documentation and Allowed Values	Properties
numberOfFiles	Number of files in a file collection.	Type: Integer multiplicity: 1
	allowedValues: NA	isOrdered: N/A isUnique: N/A defaultValue: None
file! eastion		isNullable: False
fileLocation	Location of the file incl. the file transfer protocol, and the file name for the case the file content cannot be retrieved by reading the "fileContent" attribute.	Type: String multiplicity: 1 isOrdered: N/A isUnique: N/A
	The allowed file transfer protocols are: - sftp - ftpes	defaultValue: None isNullable: False
	- https Examples:	
	"sftp://companyA.com/datastore/fileName.xml", "https://companyA.com/ManagedElement=1/Files=1/File=1	
	allowedValues: NA	
fileCompression	Name of the algorithm used for compressing the file. An empty or absent "fileCompression" parameter indicates the file is not compressed. The MnS producer selects the compression algorithm. It is encouraged to use popular algorithms such as GZIP.	Type: String multiplicity: 1 isOrdered: N/A isUnique: N/A defaultValue: None
	allowedValues: N/A	isNullable: False
fileSize	Size of the file.	Type: Integer
	Unit is byte.	multiplicity: 1 isOrdered: N/A isUnique: N/A
	allowedValues: non-negative integers	defaultValue: None isNullable: False
fileDataType	Type of the management data stored in the file.	Type: ENUM multiplicity: 1
	allowedValues: - "PERFORMANCE"	isOrdered: N/A isUnique: N/A
	- "TRACE"	defaultValue: None
	- "ANALYTICS" - "PROPRIETARY"	isNullable: False
	The value "PERFORMANCE" refers to measurements and KPIs.	
fileFormat	Identifier of the XML or ASN.1 schema (incl. its version) used to produce the file content.	Type: String multiplicity: 1
	allowedValues: N/A	isOrdered: N/A isUnique: N/A defaultValue: None isNullable: False
fileReadyTime	Date and time, when the file was closed (the last time) and made available on the MnS producer. The file content will not be	Type: DateTime multiplicity: 1
		isOrdered: N/A isUnique: N/A defaultValue: None
fileExpirationTime	Date and time after which the file may be deleted.	isNullable: False Type: DateTime
	allowedValues: N/A	multiplicity: 1 isOrdered: N/A
		isUnique: N/A defaultValue: None isNullable: False
fileContent	File content.	Type: String
	allowedValues: N/A	multiplicity: 1 isOrdered: N/A
		isUnique: N/A defaultValue: None isNullable: False

Attribute Name	Documentation and Allowed Values	Properties
jobMonitor	Provides monitoring for the file download job. The data type of	Type: ProcessMonitor
	this attribute is the "ProcessMonitor" as defined in clause 4.3.43	multiplicity: 1
	with the specialisations defined in clause 4.3.46.1.	isOrdered: N/A
		isUnique: N/A
	allowedValues: N/A	defaultValue: None
		isNullable: False
cancelJob	Setting this attribute to "TRUE" cancels the file download job. As	Type: ENUM
	specified in the definition of "ProcessMonitor", cancellation is	multiplicity: 01
	possible in the "NOT_STARTED" and "RUNNING" state. Setting	isOrdered: N/A
	the attribute to "FALSE" has no observable result.	isUnique: N/A
	allowed\/aluge: TDLIE_EALSE	defaultValue: FALSE
File Devente and John John Mareitan na	allowedValues: TRUE, FALSE	isNullable: False
sultStateInfo	Provides the following specialisation for the "resultStateInfo" attribute of the "ProcessMonitor" data type for the	Type: String
SuitStateimo	"FileDownloadJob".	multiplicity: 01 isOrdered: N/A
	FileDownloadJob .	isUnique: N/A
	In the event the file download fails, and the "status" is equal to	defaultValue: None
	"FAILED", it provides the reason for the failure.	isNullable: False
	Trueb, it provides the reason for the failure.	isi valiable. I alse
	allowedValues for "status" = "FAILED":	
	- NULL	
	- UNKNOWN	
	- NO_STORAGE	
	- LOW_MEMORY	
	- NO_CONNECTION_TO_REMOTE_SERVER	
	- FILE_NOT_AVAILABLE	
	- DNS_CANNOT_BE_RESOLVED	
	- TIMER_EXPIRED	
	- OTHER	
	T ((
	The allowed values for "FINISHED" or "CANCELLED" are	
1 (1 (1)(5)	vendor specific.	
heartbeatNtfPeriod	Periodicity of the heartbeat notification emission. The value of	type: Integer
	zero has the special meaning of stopping the heartbeat notification emission.	multiplicity: 1 isOrdered: N/A
	Houncation emission.	isUnique: N/A
	Unit is in seconds.	defaultValue: 0
	Official in Seconds.	isNullable: False
	AllowedValues: non-negative integers	ioi taliabio. I albo
triggerHeartbeatNtf	Setting this attribute to TRUE triggers an immediate additional	type: ENUM
	heartbeat notification emission. Setting the value to FALSE has	multiplicity: 1
	no observable result.	isOrdered: N/A
		isUnique: N/A
	The periodicity of notifyHeartbeat emission is not changed.	defaultValue: FALSE
		isNullable: False
	allowedValues: TRUE, FALSE	
notificationRecipientAddress	Address of the notification recipient.	type: String
·	·	multiplicity: 1
	allowedValues: N/A	isOrdered: N/A
		isUnique: N/A
		defaultValue: None
		isNullable: False

Attribute Name	Documentation and Allowed Values	Properties
notificationTypes	List of notification types.	type: ENUM
		multiplicity: *
	Below is a list of notificationType values that are defined in	isOrdered: False
	3GPP specifications Other notificationTypes defined by SDOs	isUnique: True
	or enterprises may also be supported.	defaultValue: None
	allowedValues:	isNullable: False
	- notifyMOICreation	
	- notifyMOIDeletion	
	- notifyMOIDeletion - notifyMOIAttributeValueChanges	
	- notifyMOIChanges	
	- notifyEvent	
	- notifyNewAlarm	
	- notifyChangedAlarm	
	- notifyAckStateChanged	
	- notifyComments	
	- notifyCorrelatedNotificationChanged	
	- notifyChangedAlarmGeneral	
	- notifyClearedAlarm	
	- notifyAlarmListRebuilt	
	- notifyPotentialFaultyAlarmList	
	- notifyFileReady	
	- notifyFilePreparationError	
	- notifyThresholdCrossing	
notificationFilter	Filter to be applied to candidate notifications identified by the	type: String
notinodiom noi	notificationTypes attribute. Only notifications that pass the	multiplicity: 01
	filter criteria are forwarded to the notification recipient. All other	isOrdered: N/A
	notifications are discarded.	isUnique: N/A
	The filter can be applied to any field of a notification.	defaultValue: None
	The interest be applied to any noise of a neumoditeria	isNullable: False
	allowedValues: N/A	
notificationProtocols	List of protocols supported for notifications.	type: ENUM
	TS 28.532 [27] defines options	multiplicity: 1*
	Restful HTTP and Restful HTTP aligned with VES	isOrdered: False
	Other values defined by SDOs or enterprises may also be	isUnique: True
	supported.	defaultValue: None
		isNullable: False
	allowedValues:	
	- HTTP	
	- HTTP_VES_ENCAPS	
scope	Scopes (selects) data nodes in an object tree.	type: Scope
•	, , , , , , , , , , , , , , , , , , , ,	multiplicity: 01
	allowedValues: N/A	isOrdered: N/A
		isUnique: N/A
		defaultValue: None
		isNullable: False

Attribute Name	Documentation and Allowed Values	Properties
scopeType	If the optional scopeLevel attribute is not supported or absent, allowed values of scopeType are BASE_ONLY and BASE_ALL.	type: ENUM multiplicity: 1
	The value BASE_ONLY indicates only the base object is selected.	isOrdered: N/A isUnique: N/A defaultValue: None isNullable: False
	The value BASE_ALL indicates the base object and all of its subordinate objects (incl. the leaf objects) are selected.	
	If the scopeLevel attribute is supported and present, allowed values of scopeType are BASE_NTH_LEVEL and BASE_SUBTREE.	
	The value BASE_NTH_LEVEL indicates all objects on the level, which is specified by the scopeLevel attribute, below the base object are selected. The base object is at scopeLevel zero.	
	The value BASE_SUBTREE indicates the base object and all subordinate objects down to and including the objects on the level, which is specified by the scopeLevel attribute, are	
	selected. The base object is at scopeLevel zero.	
scopal aval	allowedValues: N/A	type: Integer
scopeLevel	See definition of scopeType attribute. allowedValues: N/A	multiplicity: 1 isOrdered: N/A isUnique: N/A defaultValue: None isNullable: False
dataNodeSelector	The "dataNodeSelector" attribute allows to select one or more managed object instances, attributes, attribute fields or attribute elements. Its value contains a solution set specific expression for selecting the nodes.	type: String multiplicity: 1 isOrdered: N/A isUnique: N/A defaultValue: None
	allowedValues: N/A	isNullable: False
farEndEntity	The value of this attribute shall be the Distinguished Name of the far end network entity to which the reference point is related. As an example, with EP_Iucs, if the instance of EP_Iucs is contained by one RncFunction instance, the farEndEntity is the Distinguished Name of the MscServerFunction instance to which this lucs reference point is related.	type: DN multiplicity: 01 isOrdered: N/A isUnique: N/A defaultValue: None isNullable: False
	·	
linkType	allowedValues: N/A This attribute defines the type of the link.	type: String
шктурс	allowedValues: Signalling, Bearer, OAM&P, Other or multiple combinations of this type.	multiplicity: 0* isOrdered: False isUnique: True defaultValue: None isNullable: False
locationName	The physical location of this entity (e.g. an address).	type: String multiplicity: 01
	allowedValues: N/A	isOrdered: N/A isUnique: N/A defaultValue: None isNullable: False
monitorGranularityPeriod	Granularity period used to monitor performance metrics for threshold crossings. The period is defined in seconds.	type: Integer multiplicity: 1 isOrdered: N/A isUnique: N/A
	See Note 5	defaultValue: None isNullable: False
	allowedValues: a multiple of a supported GP of the associated performance metrics	

Attribute Name	Documentation and Allowed Values	Properties
reportingPeriods	Reporting periods supported for the associated performance metrics. The period is defined in seconds.	type: Integer multiplicity: * isOrdered: False
	allowedValues: Integer with a minimum value of 1	isUnique: True defaultValue: None isNullable: False
thresholdInfoList	List of threshold infos.	type: ThresholdInfo multiplicity: 1* isOrdered: False isUnique: True defaultValue: None isNullable: False
thresholdValue	Value against which the monitored performance metric is compared at a threshold level in case the hysteresis is zero. allowedValues: float or integer	type: Float or Integer multiplicity: 1 isOrdered: NA isUnique: NA defaultValue: None
		isNullable: False
hysteresis	Hysteresis of a threshold. If this attribute is present the monitored performance metric is not compared against the threshold value as specified by the thresholdValue attribute but against a high and low threshold value given by highThresholdValue- = thresholdValue + hysteresis lowThresholdValue = thresholdValue - hysteresis	type: Float or Integer multiplicity: 01 isOrdered: NA isUnique: NA defaultValue: None isNullable: False
	When going up, the threshold is triggered when the performance metric reaches or crosses the high threshold value. When going down, the threshold is triggered when the performance metric reaches or crosses the low threshold value. A hysteresis may be present only when the monitored	
	performance metric is not of type counter that can go up only. If present for a performance metric of type counter, it shall be ignored.	
thresholdDirection	allowedValues: non-negative float or integer Direction of a threshold indicating the direction for which a threshold crossing triggers a threshold.	type: ENUM multiplicity: 1 isOrdered: N/A
	When the threshold direction is configured to "UP", the associated treshold is triggered only when the performance metric value is going up upon reaching or crossing the threshold value. The treshold is not triggered, when the performance metric is going down upon reaching or crossing the threshold value.	isUnique: N/A defaultValue: None isNullable: False
	Vice versa, when the threshold direction is configured to "DOWN", the associated treshold is triggered only when the performance metric is going down upon reaching or crossing the threshold value. The treshold is not triggered, when the performance metric is going up upon reaching or crossing the threshold value.	
	When the threshold direction is set to "UP_AND_DOWN" the treshold is active in both directions.	
	In case a threshold with hysteresis is configured, the threshold direction attribute shall be set to "UP_AND_DOWN".	
	allowedValues: - UP - DOWN	
	- UP_AND_DOWN	

Attribute Name	Documentation and Allowed Values	Properties
objectClass	Class of a managed object instance.	type: String multiplicity: 1
	allowedValues: N/A	isOrdered: N/A
		isUnique: N/A
		defaultValue: None
		isNullable: False
objectInstance	Managed object instance identified by its DN.	type: String multiplicity: 1
	allowedValues: N/A	isOrdered: N/A
		isUnique: N/A
		defaultValue: None
		isNullable: False
objectInstances	List of managed object instances. Each object instance is	type: DN
	identified by its DN.	multiplicity: *
		isOrdered: False
	allowedValues: N/A	isUnique: True
		defaultValue: None
		isNullable: False

peeParametersList

This attribute contains the parameter list for the control and monitoring of power, energy and environmental parameters of ManagedFunction instance(s). This list contains the following parameters:

- siteIdentification
- siteLatitude (optional)
- siteLongitude (optional)
- siteAltitude (optional)
- siteDescription
- equipmentType
- environmentType
- powerInterface

siteIdentification: The identification of the site where the ManagedFunction resides.

allowedValues: N/A

siteLatitude: The latitude of the site where the ManagedFunction instance resides, based on World Geodetic System (1984 version) global reference frame (WGS 84). Positive values correspond to the northern hemisphere. This attribute is optional for BTSFunction, RNCFunction, GNBDUFunction and NRSectorCarrier instance(s).

allowedValues: -90.0000 to +90.0000

siteLongitude: The longitude of the site where the ManagedFunction instance resides, based on World Geodetic System (1984 version) global reference frame (WGS 84). Positive values correspond to degrees east of 0 degrees longitude. This attribute is optional for BTSFunction, RNCFunction, GNBDUFunction and NRSectorCarrier instance(s).

allowedValues: -180.0000 to +180.0000

siteAltitude: The altitude of the site where the ManagedFunction instance resides, in unit of meter. This attribute is optional for BTSFunction, RNCFunction, GNBDUFunction and NRSectorCarrier instance(s).

siteDescription: An operator defined description of the site where the ManagedFunction instance resides.

allowedValues: N/A

equipmentType: The type of equipment where the managedFunction instance resides.

allowedValues: see clause 4.4.1 of ETSI ES 202 336-12 [18].

environmentType: The type of environment where the managedFunction instance resides.

allowedValues: see clause 4.4.1 of ETSI ES 202 336-12 [18].

powerInterface: The type of power.

allowedValues: see clause 4.4.1 of ETSI ES 202 336-12 [18].

type: String multiplicity: 0..* isOrdered: False isUnique: True defaultValue: None isNullable: False

Attribute Name	Documentation and Allowed Values	Properties
priorityLabel	This is a label that consumer would assign a value on a concrete instance of the managed object. The management system takes the value of this attribute into account. The effect of this attribute value to the subject managed entity is not standardized	multiplicity: 1 isOrdered: N/A isUnique: N/A defaultValue: None isNullable: False
protocolVersion	Versions(s) and additional descriptive information for the protocol(s) used for the associated communication link. Syntax and semantic is not specified. allowedValues: N/A	type: String multiplicity: * isOrdered: False isUnique: True defaultValue: None isNullable: False
setOfMcc	Set of Mobile Country Code (MCC). The MCC uniquely identifies the country of domicile of the mobile subscriber. MCC is part of the IMSI (TS 23.003 [5]) This list contains all the MCC values in subordinate object instances to this SubNetwork instance. allowedValues: See clause 2.3 of TS 23.003 [5] for MCC allocation principles.	type: Integer multiplicity: 1* isOrdered: False isUnique: True defaultValue: None isNullable: False
swVersion	The software version of the ManagementNode or ManagedElement (this is used for determining which version of the vendor specific information is valid for the ManagementNode or ManagedElement). allowedValues: N/A	type: String multiplicity: 01 isOrdered: N/A isUnique: N/A defaultValue: None isNullable: False
systemDN	Distinguished Name (DN) of a MnSAgent. allowedValues: N/A	type: DN multiplicity: 01 isOrdered: N/A isUnique: N/A defaultValue: None isNullable: False
userDefinedState	An operator defined state for operator specific usage. allowedValues: N/A	type: String multiplicity: 01 isOrdered: N/A isUnique: N/A defaultValue: None isNullable: False
userLabel	A user-friendly (and user assignable) name of this object. allowedValues: N/A	type: String multiplicity: 01 isOrdered: N/A isUnique: N/A defaultValue: None isNullable: False
vendorName	The name of the vendor. allowedValues: N/A	type: String multiplicity: 01 isOrdered: N/A isUnique: N/A defaultValue: None isNullable: False

Attribute Name	Documentation and Allowed Values	Properties
vnfParametersList	This attribute contains the parameter set of the VNF instance(s) corresponding to an NE. Each entry in the list contains: - vnfInstanceId - vnfdId (optional) - flavourId (optional)	type: String multiplicity: * isOrdered: False isUnique: True defaultValue: None isNullable: False
	- autoScalable (optional)	
	vnfInstanceId: VNF instance identifier (vnfInstanceId, see section 9.4.2 of [16] and section B2.4.2.1.2.3 of [17]).	
	See Note 1.	
	vnfdId: Identifier of the VNFD on which the VNF instance is based, see section 9.4.2 of [16]. This attribute is optional. Note: the value of this attribute is identical to that of the same attribute in clause 9.4.2 of ETSI GS NFV-IFA 008 [16].	
	flavourId: Identifier of the VNF Deployment Flavour applied to this VNF instance, see section 9.4.3 of [16]. This attribute is optional. Note: the value of this attribute is identical to that of the same attribute in clause 9.4.3 of ETSI GS NFV-IFA 008 [16].	
	autoScalable: Indicator of whether the auto-scaling of this VNF instance is enabled or disabled. The type is Boolean. This attribute is optional.	
	See Note2.	
	The presence of this attribute indicates that the ManagedFunction represented by the MOI is a virtualized function.	
	See Note 3.	
	allowedValues: N/A	
	A string length of zero for vnfInstanceId means the VNF instance(s) corresponding to the MOI does not exist (e.g. has not been instantiated yet, has already been terminated).	
vsData	Vendor specific attributes of the type vsDataType. The attribute definitions including constraints (value ranges, data types, etc.) are specified in a vendor specific data format file.	type: multiplicity: isOrdered: isUnique:
	allowedValues:	defaultValue: isNullable: False
vsDataFormatVersion	Name of the data format file, including version.	type: String multiplicity: 1
	allowedValues: N/A	isOrdered: N/A isUnique: N/A defaultValue: None isNullable: False
vsDataType	Type of vendor specific data contained by this instance, e.g. relation specific algorithm parameters, cell specific parameters for power control or re-selection or a timer. The type itself is also vendor specific.	type: String multiplicity: 1 isOrdered: N/A isUnique: N/A defaultValue: None
	allowedValues: N/A	isNullable: False

Attribute Name	Documentation and Allowed Values	Properties
supportedPerfMetricGroups	A set of performance metric groups. When this attribute is contained in a managed object it may define performance metrics for this object and all descendant objects.	type: SupportedPerfMetricGr oup
	allowedValues: N/A	multiplicity: * isOrdered: False isUnique: True defaultValue: None isNullable: False
performanceMetrics	List of performance metrics identified by name	type: String
	allowedValues:.	multiplicity: 1* isOrdered: False isUnique: True
	Performance metrics include measurements defined in TS 28.552 [20] and KPIs defined in TS 28.554 [28].	defaultValue: None isNullable: False
	For measurements defined in TS 28.552 [20] the name is constructed as follows:	
	 "family.measurementName.subcounter" for measurement types with subcounters "family.measurementName" for measurement types 	
	without subcounters - "family" for measurement families	
	The individual components of the name are defined in the measurement definition template, see clause 3.3 in TS 32.404 [59], as the component designated with e).	
	For KPIs defined in TS 28.554 [28] the name is defined in the KPI definitions template, see chapter 5 in TS 28.554 [28], as the component designated with a).	
	For non-3GPP specified measurements the name is defined elsewhere.	
supportedTraceMetrics	List of trace metrics. When this attribute is contained in a managed object it defines the trace metrics supported for this object and all descendant objects.	type: String multiplicity: * isOrdered: False isUnique: True
	Trace metrics include trace messages, MDT measurements (Immediate MDT, Logged MDT, Logged MBSFN MDT), RLF and RCEF reports, see TS 32.422 [30]. Trace metrics are identified with their metric identifier. The metric identifier is constructed as defined in clause 10 of TS 32.422 [30].	defaultValue: None
	For non-3GPP specified trace metrics the name is defined elsewhere.	
	allowedValues: N/A	
listOfTraceMetrics	List of trace metrics identified by name.	type: String multiplicity: *
	Includes trace messages, MDT measurements (Immediate MDT, Logged MDT, Logged MBSFN MDT), RLF and RCEF reports, see TS 32.422 [30]. Trace messages are identified with their message identifier. Trace metric identifier is constructed as defined in clause 10 of TS 32.422 [30].	isOrdered: False isUnique: True defaultValue: None isNullable: False
	For non-3GPP specified trace metrics the name is defined elsewhere.	
	allowedValues: N/A	
rootObjectInstances	List of object instances. Each object instance is identified by its DN and designates the root of a subtree that contains the root object and all descendant objects.	type: DN multiplicity: * isOrdered: False isUnique: True defaultValue: None isNullable: False

Attribute Name	Documentation and Allowed Values	Properties
reportingMethods	List of reporting methods for performance metrics	type: ENUM
		multiplicity: *
	allowedValues:	isOrdered: False
	- "FILE_BASED_LOC_SET_BY_PRODUCER", - "FILE_BASED_LOC_SET_BY_CONSUMER",	isUnique: True defaultValue: None
	- FILE_BASED_LOC_SET_BT_CONSOMER, - "STREAM_BASED"	isNullable: False
nFServiceType	The parameter defines the type of the managed NF service	type: ENUM
	instance	multiplicity: 1
		isOrdered: N/A
	allowedValues: See clause 7.2 of TS 23.501[22]	isUnique: N/A
		defaultValue: None
		isNullable: False
operations	This parameter defines set of operations supported by the	type: Operation
	managed NF service instance.	multiplicity: 1*
		isOrdered: False
	allowedValues: See TS 23.502[23] for supporting operations	isUnique: True
		defaultValue: None
Operation name	This parameter defines the name of the operation of the	isNullable: False
Operation.name	managed NF service instance.	type: String multiplicity: 1
	managed iti corvice metanice.	isOrdered: N/A
	allowedValues: N/A	isUnique: N/A
		defaultValue: None
		isNullable: True
allowedNFTypes	This parameter identifies the type of network functions allowed to	
	access the operation of the managed NF service instance.	multiplicity: 1* isOrdered: False
	allowedValues: See TS 23.501[22] for NF types	isUnique: True
		defaultValue: None
		isNullable: False
operationSemantics	This parameter identifies the semantics type of the operation.	type: ENUM
	See TS 23.502[23]	multiplicity: 1
	allowed Nothern "Decreat/Decreas" "Cylessiile (Notife"	isOrdered: N/A
	allowedValues: "Request/Response", "Subscribe/Notify".	isUnique: N/A defaultValue: None
		isNullable: False
sAP	This parameter specifies the service access point of the	type: SAP
	managed NF service instance.	multiplicity: 1
		isOrdered: N/A
	allowedValues: N/A	isUnique: N/A
		defaultValue: None isNullable: False
host	This parameter specifies the host address of the managed NF	type: String
	service instance. It can be FQDN (See TS 23.003 [5]) or an IPv4	multiplicity: 1
	address (See RFC 791 [24]) or an IPv6 address (See RFC 2373	isOrdered: N/A
	[25]).	isUnique: N/A
	allawad\/alvasyN/A	defaultValue: None
port	allowedValues: N/A This parameter specifies the transport port of the managed NF	isNullable: False type: Integer
μοιτ	service instance.	multiplicity: 1
	S. Hoo motarioo.	isOrdered: N/A
	allowedValues: 1 - 65535	isUnique: N/A
		defaultValue: None
21.1		isNullable: False
usageState	Usage state of a managed object instance. It describes whether	type: ENUM
	the resource is actively in use at a specific instant, and if so, whether or not it has spare capacity for additional users at that	multiplicity: 1 isOrdered: N/A
	instant.	isUnique: N/A
	modern.	defaultValue: None
	allowedValues: "IDLE", "ACTIVE", "BUSY".	isNullable: False
	The meaning of these values is as defined in 3GPP TS 28.625	
	[21] and ITU-T X.731 [19].	

Attribute Name	Documentation and Allowed Values	Properties
registrationState	This parameter defines the registration status of the managed	type: ENUM
	NF service instance.	multiplicity: 1
	allowed Volves, "Desistant d" "Devesistant d"	isOrdered: N/A
	allowedValues: "Registered", "Deregistered".	isUnique: N/A defaultValue:
		Deregistered
		isNullable: False
jobRef	Object instance of the "PerfMetricJob" or "TraceJob" that	Type: DN
	produced the file.	multiplicity: 0*
		isOrdered: False
	allowedValues: NA	isUnique: True
		defaultValue: None isNullable: False
jobld	Identifier of a PerfMetricJob, a TraceJob or a QMCJob.	type: String
Jee 14	identified of a refractive obs, a reaction of a greeton.	multiplicity: 01
		isOrdered: N/A
		isUnique: N/A
		defaultValue: None
		isNullable: False
granularityPeriod	Granularity period used to produce performance metrics. The	type: Integer
	period is defined in seconds.	multiplicity: 1 isOrdered: N/A
	See Note 4.	isUnique: N/A
	oce Note 4.	defaultValue: None
	allowedValues: Integer with a minimum value of 1	isNullable: False
granularityPeriods	Granularity periods supported for the production of associated	type: Integer
,	performance metrics. The period is defined in seconds.	multiplicity: *
		isOrdered: False
	allowedValues: Integer with a minimum value of 1	isUnique: True
		defaultValue: None
roportingCtrl	Selecting the reporting method and defining associated control	isNullable: False
reportingCtrl	parameters.	type: ReportingCtrl multiplicity: 1
	parameters.	isOrdered: N/A
		isUnique: N/A
		defaultValue: None
		isNullable: False
fileReportingPeriod	For the file-based reporting method this is the time window	type: Integer
	during which collected measurements are stored into the same	multiplicity: 1
	file before the file is closed and a new file is opened. The period is defined in minutes.	isOrdered: N/A isUnique: N/A
	is defined in minutes.	defaultValue: None
	allowedValues: Multiples of granularityPeriod	isNullable: False
_linkToFiles	Link to a "Files" object.	type: String
		multiplicity: 1
	allowedValues: N/A	isOrdered: N/A
		isUnique: N/A
		defaultValue: None
filal anation	The location of a file	isNullable: False
fileLocation	The location of a file.	type: String
	allowedValues: File URI [See RFC 8089 [49]).	multiplicity: 1 isOrdered: N/A
		isUnique: N/A
		defaultValue: None
		isNullable: True
streamTarget	The stream target for the stream-based reporting method.	type: String
		multiplicity: 1
	allowedValues: N/A	isOrdered: N/A
		isUnique: N/A
		defaultValue: None isNullable: True
administrativeState	Administrative state of a managed object instance. The	type: ENUM
aariiinsiialiveolale	administrative state describes the permission to use or	multiplicity: 1
	prohibition against using the object instance. The adminstrative	isOrdered: N/A
	state is set by the MnS consumer.	isUnique: N/A
		defaultValue: LOCKED
	allowedValues: LOCKED, UNLOCKED.	isNullable: False

Attribute Name	Documentation and Allowed Values	Properties
operationalState	Operational state of manged object instance. The operational state describes if an object instance is operable ("ENABLED") or inoperable ("DISABLED"). This state is set by the object instance or the MnS producer and is hence READ-ONLY.	type: ENUM multiplicity: 1 isOrdered: N/A isUnique: N/A defaultValue:
	allowedValues: ENABLED, DISABLED.	DISABLED isNullable: False
jobType	It specifies the MDT mode and it specifies also whether the TraceJob represents only MDT, Logged MBSFN MDT, Trace or a combined Trace and MDT job, or 5GC UE level measurements job. The attribute is applicable for Trace, MDT, RCEF and RLF reporting, and 5GC UE level measurements collection. See the clause 5.9a of TS 32.422 [30] for additional details on the allowed values.	type: ENUM multiplicity: 1 isOrdered: N/A isUnique: N/A defaultValue: TRACE_ONLY isNullable: False
traceConfig	The set of parameters specific for trace configuration.	type: TraceConfig multiplicity: 01 isOrdered: N/A isUnique: N/A defaultValue: None isNullable: False
mdtConfig	The set of parameters specific for MDT configuration.	type: MdtConfig multiplicity: 01 isOrdered: N/A isUnique: N/A defaultValue: None isNullable: False
immediateMdtConfig	The set of parameters specific for Immediate MDT configuration.	type: ImmediateMdtConfig multiplicity: 01 isOrdered: N/A isUnique: N/A defaultValue: None isNullable: False
loggedMdtConfig	The set of parameters specific for Logged MDT and Logged MBSFN MDT configuration.	type: LoggedMdtConfig multiplicity: 01 isOrdered: N/A isUnique: N/A defaultValue: None isNullable: False
listOfInterfaces	It specifies the interfaces that need to be traced. The attribute is applicable only for Trace. In case this attribute is not used, it carries a null semantic. See the clause 5.5 of TS 32.422 [30] for additional details on the allowed values.	type: ENUM multiplicity: 1* isOrdered: False isUnique: True defaultValue: None isNullable: True
listOfNETypes	It specifies the network element types where the trace should be activated. The attribute is applicable only for Trace with Signalling Based Trace activation. In case this attribute is not used, it carries a null semantic. See the clause 5.4 of TS 32.422 [30] for additional details on the allowed values.	type: ENUM multiplicity: 1* isOrdered: False isUnique: True defaultValue: None isNullable: True
pLMNTarget	It specifies which PLMN that the subscriber of the session to be recorded uses as selected PLMN.	type: PlmnId multiplicity: 1 isOrdered: N/A isUnique: N/A defaultValue: None isNullable: True
traceReportingConsumerUri	It specifies the Uniform Resource Identifier (URI) of the Streaming Trace data reporting MnS consumer (a.k.a. streaming target). See the clause 5.9 c of TS 32.422 [30] for additional details on the allowed values.	type: String multiplicity: 1 isOrdered: N/A isUnique: N/A defaultValue: None isNullable: True

Attribute Name	Documentation and Allowed Values	Properties
	It specifies the address of the Trace Collection Entity when the attribute traceReportingFormat is configured for the file-based reporting. The attribute is applicable for both Trace and MDT. See the clause 5.9 of TS 32.422 [30] for additional details on the allowed values.	type: IpAddress multiplicity: 1 isOrdered: N/A isUnique: N/A defaultValue: None isNullable: True
traceDepth	It specifies the trace depth. The attribute is applicable only for Trace. In case this attribute is not used, it carries a null semantic. See the clause 5.3 of 3GPP TS 32.422 [30] for additional details on the allowed values.	type: ENUM multiplicity: 1 isOrdered: N/A isUnique: N/A defaultValue: MAXIMUM isNullable: True
traceReference	A globally unique identifier, which uniquely identifies the Trace Session that is created by the TraceJob. In case of shared network, it is the MCC and MNC of the Participating Operator that request the trace session that shall be provided. The attribute is applicable for both Trace and MDT. See the clause 5.6 of 3GPP TS 32.422 [30] for additional details on the allowed values.	type: TraceReference multiplicity: 1 isOrdered: N/A isUnique: N/A defaultValue: None isNullable: False
traceRecordingSessionRefere nce	An identifier, which identifies the Trace Recording Session. The attribute is applicable for both Trace and MDT. See the clause 5.7 of 3GPP TS 32.422 [30] for additional details on the allowed values.	type: String multiplicity: 1 isOrdered: N/A isUnique: N/A defaultValue: None isNullable: False
traceReportingFormat	It specifies the trace reporting format - streaming trace reporting or file-based trace reporting. allowedValues: FILE-BASED, STREAMING	type: ENUM multiplicity: 1 isOrdered: N/A isUnique: N/A defaultValue: FILE- BASED isNullable: False

traceTarget

It specifies the target object of the Trace, MDT and 5GC UE level type: String measurements collection. The attribute is applicable for Trace, MDT, and 5GC UE level measurements collection. This attribute includes the ID type of the target as an enumeration and the ID value(s).

85

multiplicity: 1 isOrdered: N/A isUnique: N/A defaultValue: No isNullable: True

The traceTarget shall be "PUBLIC_ID" in case of a Management Based Activation is done to an SCSCFFunction (Serving Call Session Control Function) or PCSCFFunction (Proxy Call Session Control Function) (TS 28.705[44]). The traceTarget shall be "UTRAN_CELL" only in case of the UTRAN cell traffic trace function.

The traceTarget shall be "E-UTRAN_CELL" only in case of E-UTRAN cell traffic trace function.

The traceTarget shall be "NG-RAN_CELL" only in case of NR cell traffic trace function.

The traceTarget shall be either "IMSI", "IMEI" or "IMEISV" if the Trace Session is activated to any of the following ManagedEntity(ies):

- HSSFunction (Home Subscriber Server) (TS 28.705 [44])
- MscServerFunction (Mobile Switching Centre Server) (TS 28.702 [45])
- SgsnFunction (Serving GPRS Support Node) (TS 28.702[45])
- GgsnFunction (Gateway GPRS Support Node) (TS 28.702[45])
- BmscFunction (Broadcast Multicast Service Centre) (TS 28.702[45])
- RncFunction (Radio Network Controller) (TS 28.652[46])
- MmeFunction (Mobility Management Entity) (TS 28.708[47])
- ServingGWFunction (Serving Gateway) (TS 28.708[47])
- PGWFunction (PDN Gateway) (TS 28.708[47]).

The traceTarget shall be either "SUPI" or "IMEISV" if the Trace Session is activated to any of the following ManagedEntity(ies) (TS 28.541[48]):

- **AFFunction**
- **AMFFunction**
- **AUSFunction**
- **NEFFunction**
- **NRFFunction**
- **NSSFFunction**
- **PCFFunction**
- **SMFFunction**
- **UPFFunction**
- **UDMFunction**

In case of signalling based MDT, the traceTarget attribute shall be able to carry "PUBLIC_ID", "IMSI", "IMEI", "IMEISV)" or "SUPI".

In case of management based Immediate MDT, the traceTarget attribute shall be null value.

In case of management based Logged MDT, the traceTarget attribute shall carry an "eNB" or a "gNB" or an "RNC". The Logged MDT should be initiated on the specified eNB/gNB/RNC in traceTarget.

In case of RLF reporting, or RCEF reporting, the traceTarget attribute shall be null value.

In case of signalling based 5GC UE level measurements collection, the traceTarget attribute shall be able to carry "IMEISV" or "SUPI".

In case of management based 5GC UE level measurements collection, the traceTarget attribute shall be able to carry the corresponding Measured UE Identifier as defined by the bullet g) of the 5GC UE level measurements (see TS 28.558 [57]) when the TraceJob is created at the subject ManagedEntity.

Attribute Name	Documentation and Allowed Values	Properties
triggeringEvents	The attribute is applicable only for Trace. In case this attribute is not used, it carries a null semantic.	type: ENUM multiplicity: 1 isOrdered: N/A isUnique: N/A defaultValue: None isNullable: True
anonymizationOfMDTData		type: ENUM multiplicity: 1 isOrdered: N/A isUnique: N/A defaultValue: NO_IDENTITY isNullable: True
areaConfigurationForNeighCells	It specifies the area for which UE is requested to perform measurement logging for neighbour cells which have list of frequencies. If it is not configured, the UE shall perform measurement logging for all the neighbour cells. Applicable only to NR Logged MDT. See the clause 5.10.26 of 3GPP TS 32.422 [30] for additional details on the allowed values.	type: AreaConfig multiplicity: 132 isOrdered: False isUnique: True defaultValue: None isNullable: True
areaScope	It specifies the area where data shall be collected List of eNB/list of gNB/eNB/gNB for RLF or RCEF. List of cells/TA/LA/RA for signalling based or management based Logged MDT. List of cells for management based Immediate MDT.	type: AreaScope multiplicity: 1* isOrdered: False isUnique: True defaultValue: None isNullable: True
	List of cells or Tracking Area for QMC. List of NPN Identifies in NR for management based MDT. Cell, TA, LA, RA are mutually exclusive.	
collectionPeriodRRMLTE	only for Immediate MDT. In case this attribute is not used, it carries a null semantic. See the clause 5.10.20 of 3GPP TS 32.422 [30] for additional	type: ENUM multiplicity: 1 isOrdered: N/A isUnique: N/A defaultValue: None
collectionPeriodRRMUMTS	measurement samples for M3, M4, M5 in UMTS. The attribute is applicable only for Immediate MDT. In case this attribute is not	isNullable: True type: ENUM multiplicity: 1 isOrdered: N/A isUnique: N/A defaultValue: None isNullable: True
eventListForEventTriggeredMe asurement	It specifies event types for event triggered measurement in the case of logged NR MDT. Each trace session may configure at most one event. The UE shall perform logging of measurements only upon certain condition being fulfilled:	type: ENUM multiplicity: 1 isOrdered: N/A isUnique: N/A defaultValue: None isNullable: True
eventThreshold		type: Integer multiplicity: 1 isOrdered: N/A isUnique: N/A defaultValue: None isNullable: True
listOfMeasurements	It specifies the UE measurements that shall be collected in an Immediate MDT job. The attribute is applicable only for Immediate MDT. In case this attribute is not used, it carries a null	type: ENUM multiplicity: 1 isOrdered: N/A isUnique: N/A defaultValue: None isNullable: True

Attribute Name	Documentation and Allowed Values	Properties
loggingDuration	It specifies how long the MDT configuration is valid at the UE in	type: ENUM
	case of Logged MDT. The attribute is applicable only for Logged	multiplicity: 1
	MDT and Logged MBSFN MDT. In case this attribute is not	isOrdered: N/A
	used, it carries a null semantic.	isUnique: N/A
	See the clause 5.10.9 of 3GPP TS 32.422 [30] for additional details on the allowed values.	defaultValue: None
loggingInterval	It specifies the periodicity for Logged MDT. The attribute is	isNullable: True type: ENUM
logginginterval	applicable only for Logged MDT and Logged MBSFN MDT. In	multiplicity: 1
	case this attribute is not used, it carries a null semantic.	isOrdered: N/A
	See the clause 5.10.8 of 3GPP TS 32.422 [30] for additional	isUnique: N/A
	details on the allowed values.	defaultValue: None
		isNullable: True
eventThresholdL1	It specifies the threshold which should trigger	type: Integer
	the reporting in case of event based reporting of logged NR	multiplicity: 1
	MDT. The attribute is applicable only for Logged MDT and when	isOrdered: N/A
	reportType is configured for event triggered reporting and	isUnique: N/A
	when eventListEventForTriggeredMeasurement is	defaultValue: None
	configured for L1 event. In case this attribute is not used, it	isNullable: True
	carries a null semantic.	
	See the clause 5.10.36 of TS 32.422 [30] for additional details on the allowed values.	
hysteresisL1	It specifies the hysteresis used within the entry and leave	type: Integer
ITYSTETESISE I	condition of the L1 event based reporting of logged NR MDT.	multiplicity: 1
	The attribute is applicable only for Logged MDT, when	isOrdered: N/A
	reportType is configured for event triggered reporting and	isUnique: N/A
	when eventListForEventTriggeredMeasurement is	defaultValue: None
	configured for L1 event. In case this attribute is not used, it	isNullable: True
	carries a null semantic.	
	See the clause 5.10.37 of TS 32.422 [30] for additional details on	
	the allowed values.	
timeToTriggerL1	It specifies the threshold which should trigger	type: ENUM
	the reporting in case of event based reporting of logged NR	multiplicity: 1
	MDT. The attribute is applicable only for Logged MDT, when	isOrdered: N/A isUnique: N/A
	reportType is configured for event triggered reporting and when eventListForEventTriggeredMeasurement is	defaultValue: None
	configured for L1 event. In case this attribute is not used, it	isNullable: True
	carries a null semantic.	iortanabio. Trao
	See the clauses 5.10.38 of TS 32.422 [30] for additional details	
	on the allowed values.	
mbsfnAreaList	The MBSFN Area consists of a MBSFN Area ID and Carrier	type: MbsfnArea
	Frequency (EARFCN). The target MBSFN area list can have up	multiplicity: 18
	to 8 entries. This parameter is applicable only if the job type is	isOrdered: False
	Logged MBSFN MDT.	isUnique: True
	See the clause 5.10.25 of TS 32.422 [30] for additional details on	
and a surrous and Danie all TE	the allowed values.	isNullable: True
measurementPeriodLTE	It specifies the collection period for the Data Volume (M4) and Scheduled IP throughput measurements (M5) for LTE MDT	type: ENUM multiplicity: 1
	taken by the eNB. The attribute is applicable only for Immediate	isOrdered: N/A
	MDT. In case this attribute is not used, it carries a null semantic.	isUnique: N/A
	See the clause 5.10.23 of TS 32.422 [30] for additional details on	
	the allowed values.	isNullable: True
collectionPeriodM6LTE	It specifies the collection period for the Packet Delay	type: ENUM
	measurement (M6) for MDT taken by the eNB. The attribute is	multiplicity: 1
	applicable only for Immediate MDT. In case this attribute is not	isOrdered: N/A
	used, it carries a null semantic.	isUnique: N/A
	See the clause 5.10.32 of TS 32.422 [30] for additional details on	
collection Deric -1 M71 TF	the allowed values.	isNullable: True
collectionPeriodM7LTE		type: Integer
	measurement (M7) for LTE MDT taken by the eNB. The attribute is applicable only for Immediate MDT. In case this attribute is not	multiplicity: 1
	used, it carries a null semantic.	isUnique: N/A
	See the clause 5.10.33 of TS 32.422 [30] for additional details on	
	the allowed values.	isNullable: True
	1	

Attribute Name	Documentation and Allowed Values	Properties
measurementPeriodUMTS	It specifies the collection period for the Data Volume (M6) and Throughput measurements (M7) for UMTS MDT taken by RNC. The attribute is applicable only for Immediate MDT. In case this	type: ENUM multiplicity: 1 isOrdered: N/A
	the allowed values.	isUnique: N/A defaultValue: None isNullable: True
collectionPeriodRRMNR	It specifies the collection period for collecting RRM configured measurement samples for M4, M5 in NR. The attribute is applicable only for Immediate MDT. In case this attribute is not used, it carries a null semantic. See the clause 5.10.30 of TS 32.422 [30] for additional details on the allowed values.	isNullable: True
collectionPeriodM6NR	It specifies the collection period for the Packet Delay measurement (M6) for NR MDT taken by the gNB. The attribute is applicable only for Immediate MDT. In case this attribute is not used, it carries a null semantic. See the clause 5.10.34 of TS 32.422 [30] for additional details on the allowed values.	isUnique: N/A defaultValue: None isNullable: True
collectionPeriodM7NR	It specifies the collection period for the Packet Loss Rate measurement (M7) for NR MDT taken by the gNB. The attribute is applicable only for Immediate MDT. In case this attribute is not used, it carries a null semantic. See the clause 5.10.35 of TS 32.422 [30] for additional details on the allowed values.	type: Integer multiplicity: 1 isOrdered: N/A isUnique: N/A defaultValue: None isNullable: True
beamLevelMeasurement	This indicates whether the NR M1 beam level measurements shall be included or not. See the clause 5.10.40 of TS 32.422 [30] for additional details.	type: Boolean multiplicity: 1 isOrdered: N/A isUnique: N/A defaultValue: FALSE isNullable: False
eventThresholdUphUMTS	It specifies the threshold which should trigger the reporting in case of event-triggered periodic reporting for M4 (UE power headroom measurement) in UMTS. In case this attribute is not used, it carries a null semantic. See the clause 5.10.39 of TS 32.422 [30] for additional details on the allowed values.	type: Integer multiplicity: 1 isOrdered: N/A isUnique: N/A defaultValue: None isNullable: True
measurementQuantity	the allowed values.	type: ENUM multiplicity: 1 isOrdered: N/A isUnique: N/A defaultValue: None isNullable: True
pLMNList	It indicates the PLMNs where measurement collection, status indication and log reporting are allowed. See the clause 5.10.24 of TS 32.422 [30] for additional details on the allowed values.	type: PLMNId multiplicity: 116 isOrdered: False isUnique: True defaultValue: None isNullable: True
positioningMethod	It specifies what positioning method should be used in the MDT job. See the clause 5.10.19 of TS 32.422 [30] for additional details on the allowed values.	isUnique: N/A defaultValue: None isNullable: True
reportAmount	It specifies the number of measurement reports that shall be taken for periodic reporting while the UE is in connected mode. The attribute is applicable only for Immediate MDT and when reportingTrigger is configured for periodical measurements and applicable only for UMTS. In case this attribute is not used, it carries a null semantic. See the clause 5.10.6 of TS 32.422 [30] for additional details on the allowed values.	type: ENUM multiplicity: 1 isOrdered: N/A isUnique: N/A defaultValue: None isNullable: True

Attribute Name	Documentation and Allowed Values	Properties
reportAmountM1LTE	It specifies the number of measurement reports that shall be taken for periodic reporting while the UE is in connected mode. The attribute is applicable only for Immediate MDT and	type: ENUM multiplicity: 1 isOrdered: N/A
	combined Trace and Immediate MDT and when reportingTrigger is configured for periodical measurements and applicable only for LTE. In case this attribute is not used, it carries a null semantic. See the clause 5.10.6 of TS 32.422 [30] for additional details on	isUnique: N/A defaultValue: None isNullable: True
	the allowed values.	
reportAmountM4LTE	It specifies the number of measurement reports that shall be taken for periodic reporting while the UE is in connected mode. The attribute is applicable only for Immediate MDT and combined Trace and Immediate MDT and when reportingTrigger is configured for periodical measurements and applicable only for LTE. In case this attribute is not used, it carries a null semantic. See the clause 5.10.6 of TS 32.422 [30] for additional details on the allowed values.	type: ENUM multiplicity: 1 isOrdered: N/A isUnique: N/A defaultValue: None isNullable: True
reportAmountM5LTE	It specifies the number of measurement reports that shall be taken for periodic reporting while the UE is in connected mode. The attribute is applicable only for Immediate MDT and combined Trace and Immediate MDT and when reportingTrigger is configured for periodical measurements and applicable only for LTE. In case this attribute is not used, it carries a null semantic. See the clause 5.10.6 of TS 32.422 [30] for additional details on the allowed values.	type: ENUM multiplicity: 1 isOrdered: N/A isUnique: N/A defaultValue: None isNullable: True
reportAmountM6LTE	It specifies the number of measurement reports that shall be taken for periodic reporting while the UE is in connected mode. The attribute is applicable only for Immediate MDT and combined Trace and Immediate MDT and when reportingTrigger is configured for periodical measurements and applicable only for LTE. In case this attribute is not used, it carries a null semantic. See the clause 5.10.6 of TS 32.422 [30] for additional details on the allowed values.	type: ENUM multiplicity: 1 isOrdered: N/A isUnique: N/A defaultValue: None isNullable: True
reportAmountM7LTE	It specifies the number of measurement reports that shall be taken for periodic reporting while the UE is in connected mode. The attribute is applicable only for Immediate MDT and combined Trace and Immediate MDT and when reportingTrigger is configured for periodical measurements and applicable only for LTE. In case this attribute is not used, it carries a null semantic. See the clause 5.10.6 of TS 32.422 [30] for additional details on the allowed values.	type: ENUM multiplicity: 1 isOrdered: N/A isUnique: N/A defaultValue: None isNullable: True
reportAmountM1NR	It specifies the number of measurement reports that shall be taken for periodic reporting while the UE is in connected mode. The attribute is applicable only for Immediate MDT and combined Trace and Immediate MDT and when reportingTrigger is configured for periodical measurements and applicable only for NR. In case this attribute is not used, it carries a null semantic. See the clause 5.10.6 of TS 32.422 [30] for additional details on the allowed values.	type: ENUM multiplicity: 1 isOrdered: N/A isUnique: N/A defaultValue: None isNullable: True
reportAmountM4NR	It specifies the number of measurement reports that shall be taken for periodic reporting while the UE is in connected mode. The attribute is applicable only for Immediate MDT and combined Trace and Immediate MDT and when reportingTrigger is configured for periodical measurements and applicable only for NR. In case this attribute is not used, it carries a null semantic. See the clause 5.10.6 of TS 32.422 [30] for additional details on the allowed values.	type: ENUM multiplicity: 1 isOrdered: N/A isUnique: N/A defaultValue: None isNullable: True

Attribute Name	Documentation and Allowed Values	Properties
reportAmountM5NR	It specifies the number of measurement reports that shall be taken for periodic reporting while the UE is in connected mode. The attribute is applicable only for Immediate MDT and combined Trace and Immediate MDT and when reportingTrigger is configured for periodical measurements and applicable only for NR. In case this attribute is not used, it carries a null semantic. See the clause 5.10.6 of TS 32.422 [30] for additional details on	type: ENUM multiplicity: 1 isOrdered: N/A isUnique: N/A defaultValue: None isNullable: True
reportAmountM6NR	It specifies the number of measurement reports that shall be taken for periodic reporting while the UE is in connected mode. The attribute is applicable only for Immediate MDT and combined Trace and Immediate MDT and when reportingTrigger is configured for periodical measurements and applicable only for NR. In case this attribute is not used, it carries a null semantic. See the clause 5.10.6 of TS 32.422 [30] for additional details on the allowed values.	type: ENUM multiplicity: 1 isOrdered: N/A isUnique: N/A defaultValue: None isNullable: True
reportAmountM7NR	It specifies the number of measurement reports that shall be taken for periodic reporting while the UE is in connected mode. The attribute is applicable only for Immediate MDT and combined Trace and Immediate MDT and when reportingTrigger is configured for periodical measurements and applicable only for NR. In case this attribute is not used, it carries a null semantic. See the clause 5.10.6 of TS 32.422 [30] for additional details on the allowed values.	type: ENUM multiplicity: 1 isOrdered: N/A isUnique: N/A defaultValue: None isNullable: True
reportingTrigger	It specifies whether periodic or event based measurements should be collected. The attribute is applicable only for Immediate MDT and when the listOfMeasurements is configured for M1 (for UMTS, LTE and NR) or M2 (only for UMTS). In case this attribute is not used, it carries a null semantic. See the clause 5.10.4 of TS 32.422 [30] for additional details on the allowed values.	type: ENUM multiplicity: 1 isOrdered: N/A isUnique: N/A defaultValue: None isNullable: True
reportInterval	It specifies the interval between the periodical measurements that shall be taken when the UE is in connected mode. The attribute is applicable only for Immediate MDT and when reportingTrigger is configured for periodical measurements. In case this attribute is not used, it carries a null semantic. See the clause 5.10.5 of TS 32.422 [30] for additional details on the allowed values.	type: ENUM multiplicity: 1 isOrdered: N/A isUnique: N/A defaultValue: None isNullable: True
reportType	It specifies report type for logged NR MDT as: - periodical event triggered. See the clause 5.10.27 of TS 32.422 [30] for additional details on the allowed values.	type: ENUM multiplicity: 1 isOrdered: N/A isUnique: N/A defaultValue: None isNullable: True
sensorInformation	It specifies which sensor information shall be included in logged NR MDT and immediate NR MDT measurement if they are available. The following sensor measurement can be included or excluded for the UE: - BAROMETRIC_PRESSURE. - UE_SPEED. - UE_ORIENTATION. See the clause 5.10.29 of 3GPP TS 32.422 [30] for additional details.	type: ENUM multiplicity: 1* isOrdered: False isUnique: True defaultValue: None isNullable: True
traceCollectionEntityId	It specifies the TCE Id which is sent to the UE in Logged MDT. See the clause 5.10.11 of 3GPP TS 32.422 [30] for additional details on the allowed values.	type: Integer multiplicity: 1 isOrdered: N/A isUnique: N/A defaultValue: None isNullable: True

Attribute Name	Documentation and Allowed Values	Properties
mcc	Mobile Country Code	type: Mcc
		multiplicity: 1
	allowedValues: As defined by the data type	isOrdered: N/A
		isUnique: N/A
		defaultValue: None
		isNullable: False
mnc	Mobile Network	type: Mnc
	allowed / alway As defined by the data type	multiplicity: 1 isOrdered: N/A
	allowedValues: As defined by the data type	isUnique: N/A
		defaultValue: None
		isNullable: False
traceld	An identifier, which identifies the Trace (together with MCC and	type: String
doord	MNC). This is a 3 byte Octet String.	multiplicity: 1
	i, i i i i i i i i i i i i i i i i i i	isOrdered: N/A
	See the clause 5.6 of 3GPP TS 32.422 [30] for additional details	isUnique: N/A
	on the allowed values.	defaultValue: None
		isNullable: False
freqInfo	It specifies the carrier frequency and bands used in a cell.	type: FreqInfo
		multiplicity: 1
		isOrdered: N/A
		isUnique: N/A
		defaultValue: None
a who w	DE Defenses Francisco de final de TO 00 404 (05)	isNullable: False
arfcn	RF Reference Frequency as defined in TS 38.104 [35], clause	type: Integer
	5.4.2.1. The frequency provided identifies the absolute frequency	isOrdered: N/A
	position of the reference resource block (Common RB 0) of the carrier. Its lowest subcarrier is also known as Point A.	isUnique: N/A
	carrier. Its lowest subcarrier is also known as Folint A.	defaultValue: None
	allowedValues: 0, 1,,3279165	isNullable: False
fregBands	List of NR frequency operating bands. Primary NR Operating	type: Integer
n equando	Band as defined in TS 38.104 [35], clause 5.4.2.3.	multiplicity: 1*
	The value 1 corresponds to n1, value 2 corresponds to NR	isOrdered: False
	operating band n2, etc.	isUnique: True
		defaultValue: None
	allowedValues: 1, 2,,1024	isNullable: False
pciList	List of neighbour cells subject for MDT scope.	type: Integer
		multiplicity: 132
	allowedValues: 0, 1,,1007	isOrdered: False
		isUnique: True
		defaultValue: None
toc	Tracking Area Code	isNullable: False type: Tac
tac	Tracking Area Code	multiplicity: 1
	allowedValues: As defined by the data type	isOrdered: N/A
	anothed values. No defined by the data type	isUnique: N/A
		defaultValue: None
		isNullable: False
utraCellIdList	List of UTRAN cells identified by UTRAN CGI	type: UtraCellId
	,	multiplicity: 132
	allowedValues: As defined by the data type	isOrdered: False
		isUnique: True
		defaultValue: None
		isNullable: False
eutraCellIdList	List of E-UTRAN cells identified by E-UTRAN-CGI	type: EutraCellId
	allacona (N/alcona) Anada (* 11. d. 14. d.	multiplicity: 132
	allowedValues: As defined by the data type	isOrdered: False
		isUnique: True defaultValue: None
		isNullable: False
nrCellIdList	List of NR cells identified by NG-RAN CGI	type: NrCellId
TH OCHICLIST	List of 1411 soils identified by 140-11/14 OGI	multiplicity: 132
	allowedValues: As defined by the data type	isOrdered: False
	and the detailed of the data type	isUnique: True
		defaultValue: None
		isNullable: False
	• • • • • • • • • • • • • • • • • • •	•

Attribute Name	Documentation and Allowed Values	Properties
tacList	Tracking Area Code list	type: Tac
	, and the second	multiplicity: 18
	allowedValues: As defined by the data type	isOrdered: False
		isUnique: True
		defaultValue: None
40:11:04	Tracking Area Identity list	isNullable: False
taiList	Tracking Area Identity list	type: Tai multiplicity: 18
	allowedValues: As defined by the data type	isOrdered: False
	anowed values. As defined by the data type	isUnique: True
		defaultValue: None
		isNullable: False
mbsfnAreald	MBSFN Area Identifier	type: Integer
		multiplicity: 1
	AllowedValues: 1, 2,	isOrdered: N/A
		isUnique: N/A
		defaultValue: None
earfcn	Carrier Frequency	isNullable: False type: Integer
Callul	Carrier Frequency	multiplicity: 1
	AllowedValues: 1, 2,	isOrdered: N/A
	· ····································	isUnique: N/A
		defaultValue: None
		isNullable: False
mnsLabel	Human-readable name of management service.	type: String
		multiplicity: 1
		isOrdered: N/A
		isUnique: N/A
		defaultValue: None
mnsType	Type of management service.	isNullable: False type: ENUM
Inns rype	Type of management service.	multiplicity: 1
	allowedValues: ProvMnS, FaultSupervisionMnS,	isOrdered: N/A
	StreamingDataReportingMnS, FileDataReportingMnS	isUnique: N/A
	g a committee of the co	defaultValue: None
		isNullable: False
mnsVersion	Version of management service.	type: String
		multiplicity: 1
		isOrdered: N/A
		isUnique: N/A
		defaultValue: None isNullable: False
mnsAddress	Addressing information for Management Service operations.	type: String
Timor iddi ooo	, tactosomy information for management convice operations.	multiplicity: 1
		isOrdered: N/A
		isUnique: N/A
		defaultValue: None
		isNullable: False
ProcessMonitor.id	Id of the process. It is unique within a single multivalue attribute	Type: String
	of type ProcessMonitor.	multiplicity: 1
		isOrdered: N/A isUnique: N/A
		defaultValue: None
		isNullable: False
ProcessMonitor.status	This attribute represents the status of the associated process,	Type: ENUM
	whether it fails, succeeds etc. It does not represent the returned	multiplicity: 1
	values of a successfully finished process.	isOrdered: N/A
		isUnique: N/A
	allowedValues:	defaultValue: None
	- NOT_STARTED	isNullable: False
	- RUNNING	
	- CANCELLING	
	- FINISHED	
	- FAILED - PARTIALLY_FAILED	
	- PARTIALLY_FAILED - CANCELLED	
L	U, II TOLLLED	1

Attribute Name	Documentation and Allowed Values	Properties
ProcessMonitor.progressPerce ntage	Progress of the process as percentage.	Type: Integer multiplicity: 01
	Allowed values: integer between 0 and 100	isOrdered: N/A isUnique: N/A defaultValue: None isNullable: False
ProcessMonitor.progressStateInfo	Additional textual qualification of the states "NOT_STARTED", "CANCELLING" and "RUNNING".	Type: String multiplicity: 0* isOrdered: True
	For specific processes, specific well-defined strings (e.g. string patterns or enums) may be defined as a specialisation.	isUnique: False defaultValue: None isNullable: False
	allowedValues: N/A	
ProcessMonitor.resultStateInfo	Additional textual qualification of the states "FINISHED", "FAILED", "PARTIALLY_FAILED and "CANCELLED". For example, in the "FAILED" or "PARTIALLY_FAILED" state this attribute may be used to provide error reasons.	Type: String multiplicity: 01 isOrdered: N/A isUnique: N/A defaultValue: None
	This attribute shall not be used to make the outcome of the process available for retrieval, if any. For this purpose, dedicated attributes shall be specified when specifying the representation of a specific process.	isNullable: False
	For specific processes, specific well-defined strings (e.g. string patterns or enums) may be defined as a specialisation.	
	allowedValues: N/A	
ProcessMonitor.startTime	Start time of the associated process, i.e. the time when the status changed from "NOT_STARTED" to "RUNNING". allowedValues: N/A	Type: DateTime multiplicity: 01 isOrdered: N/A isUnique: N/A defaultValue: None
		isNullable: False
ProcessMonitor.endTime	Date and time when status changed to SUCCESS, CANCELLED, FAILED or PARTIALLY_FAILED. If the time is in the future, it is the estimated time the process will end.	Type: DateTime multiplicity: 01 isOrdered: N/A isUnique: N/A
	allowedValues: N/A	defaultValue: None isNullable: False
ProcessMonitor.timer	Time until the associated process is automatically cancelled.	Type: Integer
	If set, the system decreases the timer with time. When it reaches zero the cancellation of the associated process is initiated by the MnS_Producer.	multiplicity: 01 isOrdered: N/A isUnique: N/A
	If not set, there is no time limit for the process.	defaultValue: None isNullable: False
	Once the timer is set, the consumer can not change it anymore.	isivullable. False
	If the consumer has not set the timer the MnS Producer may set it.	
	Unit is minutes.	
	allowedValues: Positive integers	
mnsScope	This attribute list contains the DNs of the managed object instances that can be accessed using the Management Service. If a complete SubNetwork can be accessed using the Management Service, this attribute may contain the DN of the SubNetwork instead of the DNs of the individual managed entities within the SubNetwork.	type: DN multiplicity: 1* isOrdered: False isUnique: True defaultValue: None isNullable: False
	If a complete ManagedElement can be accessed using the Management Service, this attribute may contain the DN of the ManagedElement instead of the DNs of the individual managed entities within the ManagedElement.	

Attribute Name	Documentation and Allowed Values	Properties
managementData	This attribute defines the list of management data that are requested.	Type: ManagementData multiplicity: 1 isOrdered: N/A isUnique: N/A defaultValue: None isNullable: False
mgtDataCategory	This attributes defines the type of management data that are requested. Allowed values for data category are COVERAGE, CAPACITY, ENERGY_EFFICIENCY, MOBILITY, ACCESSIBILITY. The data categories will map to certain measurement families defined in TS 28.552 [2], see below. In addition to the below mappings, MnS producer may map the provided categories to any additional proprietary management data, as appropriate. The COVERAGE category will map to measurement families of MR (measurements related to Measurement Report) and L1M (measurements related to Layer 1 Measurement). The CAPACITY category will map to measurement family RRU (measurements related to Radio Resource Utilization). The ENERGY_EFFICIENCY category will map to measurement family PEE (measurements related to Power, Energy and Environment). The MOBILITY category will map to measurement family MM (measurements related to Mobility Management). The ACCESSIBILITY category will map to measurement family CE (measurements related to Connection Establishment). Allowed values: COVERAGE, CAPACITY, SERVICE EXPERIENCE, TRACE, ENERGY EFFICIENCY, MOBILITY, ACCESSIBILITY See NOTE 7.	type: ENUM multiplicity: 1* isOrdered: False isUnique: True defaultValue: None isNullable: True
mgtDataName	A list of management data identified by name. allowedValues: The list may include metrics or set of metrics defined in TS 28.552 [20], TS 28.554 [28] and TS 32.422 [30]. For performance measurements defined in TS 28.552 [20] the name is constructed as follows: - "family.measurementName.subcounter" for measurement types with subcounters - "family.measurementName" for measurement types without subcounters - "family" for measurement families For KPIs defined in TS 28.554 [28] the name is defined according to the KPI definitions template as the component designated with a). For trace metrics (including trace messages, MDT measurements (Immediate MDT, Logged MDT, Logged MBSFN MDT), RLF and RCEF reports) defined in TS 32.422 [30], the name (metric identifier) is defined in clause 10 of TS 32.422 [30]. For non-3GPP specified managment data the name is defined elsewhere.	type: String multiplicity: 1* isOrdered: False isUnique: True defaultValue: None isNullable: True

Attribute Name	Documentation and Allowed Values	Properties
targetNodeFilter	Set of information to target the Object Instance to collect the management data from.	type: NodeFilter multiplicity: 1* isOrdered: False isUnique: True defaultValue: No isNullable: True
areaOfInterest	It specifies a location(s) from where the management data shall be collected.	type: AreaOfInterest multiplicity: 1* isOrdered: False isUnique: True defaultValue: No isNullable: True
geoAreaToCellMapping	It specifies the geographical area from where the management data shall be collected and the mapping to cells. allowedValues: N/A	type: GeoAreaToCellMappin g multiplicity: 1* isOrdered: False
conveyCooPolygon	It apposition the goographical area with a convey polygon. The	isUnique: True defaultValue: None isNullable: True
convexGeoPolygon	It specifies the geographical area with a convex polygon. The convex polygon is specified by its corners. allowedValues: N/A	type: GeoCoordinate multiplicity: 3* isOrdered: True isUnique: True defaultValue: None isNullable: True
geoArea	It specifies the geographical area using the cordinates of the corners of a convex polygon. allowedValues: N/A	type: GeoArea multiplicity: 1 isOrdered: N/A isUnique: N/A defaultValue: None isNullable: True
latitude	Latitude based on World Geodetic System (1984 version) global reference frame (WGS 84). Positive values correspond to the northern hemisphere. allowedValues: -90.0000,+90.0000	type: Float multiplicity: 1 isOrdered: N/A isUnique: N/A defaultValue: None isNullable: False
longitude	Longitude based on World Geodetic System (1984 version) global reference frame (WGS 84). Positive values correspond to degrees east of 0 degrees longitude. allowedValues: -180.0000, +180.0000	type: Float multiplicity: 1 isOrdered: N/A isUnique: N/A defaultValue: None isNullable: False
altitude	It is the vertical distance between the point of interest from the mean sea level measured in metres.	type: Float multiplicity: 1 isOrdered: N/A isUnique: N/A defaultValue: None isNullable: False
associationThreshold	It specifies the threshold of coverage area in percentage whether a cell belongs to the geographical area or not. If this attribute is absent, the location of the base station antenna determines whether a cell belongs to the geographical area or not.	type: Integer multiplicity: 1
networkDomain	allowedValues: 1,,100 It specifies the network domain of the target node. This will also result in collecting appropriate management data from the nodes belonging to the specified domain.	type: ENUM multiplicity: 1 isOrdered: N/A isUnique: N/A
	allowedValues: CN, RAN	defaultValue: None isNullable: True

Attribute Name	Documentation and Allowed Values	Properties
срUрТуре	It specifies the traffic type of the target node. This will also result	type: ENUM
	in collecting appropriate management data from the nodes	multiplicity: 1
	handling the specified traffic (e.g AMF for CP and UPF for UP).	isOrdered: N/A
		isUnique: N/A
	allowedValues: CP, UP	defaultValue: None
	16 17 d 17 1 4 17 1 1 1 1 1 1 1 1 1 1 1 1 1 1 1	isNullable: True
sst	It specifies the slice service type (SST) of which the slice subnet	type: Integer multiplicity: 1
	should be targeted. Please refer to TS 23.501 [22].	isOrdered: N/A
		isUnique: N/A
		defaultValue: None
		isNullable: True
collectionTimeWindow	Collection time window for which the management data should	type: TimeWindow
	be reported.	multiplicity: 1
	be reported.	isOrdered: N/A
		isUnique: N/A
		defaultValue: None
		isNullable: True
startTime	It indicates the time (in "date-time" format) when the	type: DateTime
	management activity shall be started.	multiplicity: 1
		isOrdered: N/A
	allowedValues: N/A.	isUnique: N/A
		defaultValue: None
		isNullable: False
endTime	It indicates the time (in "date-time" format) when the	type: DateTime
	management activityshall be stopped.	multiplicity: 01
	allowed Value of NI/A	isOrdered: N/A
	allowedValues: N/A.	isUnique: N/A defaultValue: None
		isNullable: True
timeWindow	Time window for which the configured management activity shall	
linevindow	be active.	multiplicity: 1
	be delive.	isOrdered: N/A
		isUnique: N/A
		defaultValue: None
		isNullable: True
timeIntervals	List of intervals within one day for which the service shall be	type: TimeInterval
	active.	multiplicity: *
		isOrdered: False
		isUnique: True
		defaultValue: None
		isNullable: False
intervalStart	It indicates the time (in "full-time" format) when the service shall	type: FullTime
	be started.	multiplicity: 1 isOrdered: N/A
	Data type "FullTime" defines the time as specified by "full-time"	isUnique: N/A
	in RFC3339 [x].	defaultValue: None
		lisNullable: False
	Editor's Note: Data type "FullTime" will be specified in the	Isinullable. I alse
	separate TS on Definitions of Common Data Types.	
	allowedValues: N/A.	
inton/olEnd	It indicates the time (in "full-time" format) when the service shall	type: EullTime
intervalEnd	,	type: FullTime
	be stopped.	multiplicity: 1 isOrdered: N/A
	"FullTime" defines the time as specified by "full-time" in	isUnique: N/A
	RFC3339 [x].	defaultValue: None
		isNullable: False
	Editor's Note: Data type "FullTime" will be specified in the	
	separate TS on Definitions of Common Data Types.	
	allowedValues: N/A.	

Attribute Name	Documentation and Allowed Values	Properties
daysOfWeek	It indicates the days on which the service shall be scheduled in case of weekly repetition. The intervals per day are configured by attribute timeIntervals. allowedValues: - MONDAY - TUESDAY - WEDNESDAY - THURSDAY - FRIDAY	type: ENUM multiplicity: 17 isOrdered: False isUnique: True defaultValue: None isNullable: False
	- SATURDAY - SUNDAY	
daysOfMonth	It indicates the days in a month on which the service shall be scheduled in case of monthly repetition. Value 0 presents the last day of the month. The intervals per day are configured by attribute timeIntervals. allowedValues: 0, 1,31	type: Integer multiplicity: * isOrdered: False isUnique: True defaultValue: None isNullable: False
schedulingTimes	It defines the active scheduling times.	type: SchedulingTime multiplicity: 1* isOrdered: False isUnique: True defaultValue: None isNullable: False
schedulerStatus	Switches between TRUE and FALSE depending upon whether the configured time constraints are fulfilled or not.	type: Boolean multiplicity: 1 isOrdered: N/A isUnique: N/A defaultValue: None isNullable: False
conditionStatus	Switches between TRUE and FALSE depending upon whether the configured constraints are fulfilled or not.	type: Boolean multiplicity: 1 isOrdered: N/A isUnique: N/A defaultValue: None isNullable: False
schedulerRef	Pointer to a Scheduler object.	type: DN multiplicity: 01 isOrdered: N/A isUnique: N/A defaultValue: None isNullable: True
conditionMonitorRef	Pointer to a ConditionMonitor object.	type: DN multiplicity: 01 isOrdered: N/A isUnique: N/A defaultValue: None isNullable: True
condition	Logical expression of one or several condition(s). The actual syntax and capabilities of condition is SS specific. However, each SS should support condition consisting of one or several assertions that may be grouped using the logical operators AND, OR and NOT. Only if the whole expression of condition evaluates TRUE, the attribute conditionStatus will be TRUE.	type: String multiplicity: 1 isOrdered: N/A isUnique: N/A defaultValue: None isNullable: False
	Each assertion is a pointer to a Boolean parameter or a logical expression of attribute existence or attribute value comparison ("equal to X, less than Y" etc.).	
	An empty string is not allowed.	
	allowedValues: N/A	

Attribute Name	Documentation and Allowed Values	Properties
dataScope	It specifies whether the required data is reported per S-NSSAI or per 5QI or per PLMN.	
	allowedValues: SNSSAI, 5QI, PLMN	isUnique: N/A defaultValue: None isNullable: True
serviceType	Specifies an end user service type for QoE measurements.	type: ENUM multiplicity: 1
	allowedValues: DASH, MTSI, VR	isOrdered: N/A isUnique: N/A defaultValue: None isNullable: False
	Specifies the address to which the QMC records shall be transferred. Ipv4 or Ipv6 address(es) may be used.	type: IpAddress multiplicity: 1 isOrdered: N/A isUnique: N/A defaultValue: None isNullable: False
qoETarget	Specifies the target object of the QMC in case of signalling based QMC. The qoETarget attribute shall be able to carry "IMSI" or "SUPI".	type: String multiplicity: 1 isOrdered:N/A isUnique: N/A defaultValue: None isNullable: True
qoEReference	Identifies the QoE measurement collection job in the Managed Elements and in the measurement collection entity.	type: String multiplicity: 1 isOrdered: N/A
	The QoE reference shall be globally unique therefore it is composed as follows:	isUnique: N/A defaultValue: None isNullable: False
	MCC+MNC+QMC ID, where the MCC and MNC are coming with the QMC activation request from the management system to identify one PLMN containing the management system, and QMC ID is a 3 byte Octet String.	isivullable. I alse
	The QMC ID is generated by the management system or the operator.	
sliceScope	Contains a list of S-NSSAIs (Single Network Slice Selection Assistance Information). A Network Slice is identified by S-NSSAI.	type: S-NSSAI multiplicity: * isOrdered: False isUnique: True defaultValue: None isNullable: False
qMCConfigFile	Provides a reference to a file including the parameters for configuration of application layer measurements, known as Container for Application Layer Measurement Configuration	Type: String multiplicity: 1 isOrdered: N/A isUnique: N/A defaultValue: None isNullable: False
excessPacketDelayThresholds	Excess packet delay thresholds info for M6 UL measurement.	type: ExcessPacketDelayThr esholds multiplicity: 0255 isOrdered: False isUnique: True defaultValue: None isNullable: False
fiveQIValue	It indicates 5QI value. allowedValues: 0 - 255	type: Integer multiplicity: 1 isOrdered: N/A isUnique: N/A defaultValue: None isNullable: False

Attribute Name	Documentation and Allowed Values	Properties
excessPacketDelayThresholdValue	Value of excess packet delay threshold for M6 UL measurement.	multiplicity: 1
	allowedValues: 0.25ms, 0.5ms, 1ms, 2ms, 4ms, 5ms, 10ms, 20ms, 30ms, 40ms, 50ms, 60ms, 70ms, 80ms, 90ms, 100ms, 150ms, 300ms, 500ms,	isOrdered: N/A isUnique: N/A defaultValue: None isNullable: False
mDTAlignmentInformation	This parameter indicates the MDT measurements with which alignment of QoE measurement is required. This parameter is optional and is valid for NR only.	Type: TraceReference multiplicity: 1 isOrdered: N/A isUnique: N/A defaultValue: None isNullable: False
availableRANqoEMetrics	This parameter indicates available RAN visible QoE metrics to the gNB. This parameter is optional and is valid for NR only. allowedValues: appLayerBufferLevelList, playoutDelayForMedia Startup	Type: ENUM multiplicity: 02 isOrdered: False isUnique: True defaultValue: None isNullable: False
dnPrefix	It carries the DN Prefix information or no information. See Annex C of TS 32.300 [13] for one usage of this attribute. allowedValues: N/A	type: DN multiplicity: 01 isOrdered: N/A isUnique: N/A defaultValue: None isNullable: False
nPNIdentityList	It defines which NPNs that can be served by the NR cell, and which CAG IDs or NIDs can be supported by the NR cell for corresponding PNI-NPN or SNPN in case of the cell is NPN-only cell. (NPN-Identity referring to TS 38.331 [38]) allowedValues: N/A	type: NpnId multiplicity: 1* isOrdered: False isUnique: True defaultValue: None isNullable: False
cAGIdList	It identifies a CAG list containing up to 256 CAG-identifiers per UE or up to 12 CAG-identifiers per cell, see TS 38.331 [38]. CAG ID is used to combine with PLMN ID to identify a PNI-NPN. CAG ID is a hexadecimal range with size 32 bit. allowedValues: N/A	type: String multiplicity: 0256 isOrdered: False isUnique: True defaultValue: None isNullable: False
nIDList	It identifies a list of NIDs containing up to 16 NIDs, see TS 38.331 [38]. NID is used to combine with PLMN ID to identify an SNPN. NID is a hexadecimal range with size 44 bit.	type: String multiplicity: 016 isOrdered: False isUnique: True defaultValue: None isNullable: False
nPNTarget	It defines which NPN that the subscriber of the session to be recorded uses as selected NPN. There is maximum one CAG ID present in case of PNI-NPN or maximum one NID present in nIDList in case of SNPN	isUnique: N/A defaultValue: None isNullable: False
ueCoreMeasConfig	The set of parameters specific for 5GC UE level measurements configuration.	type: UECoreMeasConfig multiplicity: 01 isOrdered: N/A isUnique: N/A defaultValue: None isNullable: False

Attribute Name	Documentation and Allowed Values	Properties
ueCoreMeasurements	List of 5GC UE level measurements identified by name. allowedValues: The list may include 5GC UE level measurements defined in TS 28.558 [57], or vendor specific measurements. For 5GC UE level measurements defined in TS 28.558 [57], the name is constructed as follows: - "family.measurementName.subcounter" for measurement type with specified subcounter - "family.measurementName.ALL" for measurement type with all supported subcounters - "family.measurementName" for measurement type without subcounters - "family" for measurement family, including all measurement types and the associated subcounters under this family. For non-3GPP specified 5GC UE level measurements the name is defined elsewhere.	type: String multiplicity: 1* isOrdered: False isUnique: True defaultValue: None isNullable: False
ueCoreMeasGranularityPeriod nfTypeToMeasure	Granularity period used to produce 5GC UE level measurements. The period is defined in milliseconds (ms). See Note 8. allowedValues: Integer with a minimum value of 10 It indicates the type of NE to produce the 5GC UE level measurements. allowedValues: The NF types represented by the measured object classes as defined by f) of the 5GC UE level	type: Integer multiplicity: 1 isOrdered: N/A isUnique: N/A defaultValue: None isNullable: False type: String multiplicity: 1 isOrdered: N/A isUnique: N/A defaultValue: None
mNOnly	measurements specified in TS 28.558 [57]. This indicates whether the MDT configuration is for MN only or not. The default value is "FALSE" which means the MDT configuration is for both MN and SN. The value "TRUE" means the MDT configuration is for MN only.	isNullable: False type: Boolean multiplicity: 1 isOrdered: N/A isUnique: N/A defaultValue: FALSE isNullable: False

At	tribute Name	Documentation a	and Allowed Values	Properties
NOTE 1:	The value of this attri	oute is identical to that of the sa	me attribute in clause 9.4.2 of ETS	I GS NFV-IFA 008 [16].
NOTE 2:		oute is identical to that of the at erty in clause 9.4.2 of ETSI GS	tribute isAutoscaleEnabled included NFV-IFA 008 [16].	d in
NOTE 3:		attribute vnfParametersList, who the instantiation of the related \	ose vnfInstanceId with a string leng /NF/VNFC instances.	th of zero, in createMO
NOTE 4:	the producer involved involved etc) and the	(e.g. the processing power of	ite. The supported rates are dependented the producer, the complexity of the differ all producers involved. The suinvolved.	measurement type
NOTE 5:	periods are depended complexity of the mea	nt on the capacity of the produc asurement type involved etc) ar	rements monitoring period. The super involved (e.g. the processing pool therefore, it cannot be standardize the super end the standard	wer of the producer, the zed for all producers
NOTE 6:	power of the produce of the measurement	r, number of measurements be ype involved etc) and therefore	e capacity of the producer involved ing measured by the producer at th , it cannot be standardized for all p ement between producer and the c	e time, the complexity roducers involved. The
NOTE 7: NOTE 8:	The above values ca The ueCoreMeasG rates are dependent complexity of the mea	n be further extended by the im ranularityPeriod define on the capacity of the producer asurement type involved etc) ar		rate. The supported or of the producer, the zed for all producers

4.4.2 Constraints

involved.

None

4.5 Common notifications

4.5.1 Alarm notifications

This clause presents a list of notifications, defined in [58], that a MnS consumer can receive. The notification header attribute objectClass/objectInstance, defined in [3], captures the DN of an instance of an IOC defined in the present document.

Name	S	Notes
notifyNewAlarm	М	
notifyClearedAlarm	М	
notifyChangedAlarm	0	
notifyChangedAlarmGeneral	0	
notifyCorrelatedNotificationChanged	0	
notifyAckStateChanged	0	
notifyComments	0	
notifyPotentialFaultyAlarmList	0	
notifyAlarmListRebuilt	М	

4.5.2 Configuration notifications

This clause presents a list of notifications, defined in [27], that a MnS consumer can receive. The notification header attribute objectClass/objectInstance, defined in [3], captures the DN of an instance of an IOC defined in the present document.

Name	S	Notes
notifyMOICreation	0	
notifyMOIDeletion	0	
notifyMOIAttributeValueChanges	0	
notifyMOIChanges	0	
notifyEvent	0	

4.5.3 Threshold Crossing notifications

This clause presents a list of notifications, defined in [27], that a MnS consumer can receive. The notification header attribute objectClass/objectInstance, defined in [3], captures the DN of an instance of an IOC defined in the present document.

Name	S	Notes
notifyThresholdCrossing	CM	Mandatory if NRM based threshold monitoring is
		supported.

Annex A (informative): Alternate class diagram

This class diagram combines the Figure 4.2.1-1 of this document with Figure 1 of [9], the class diagram of UIM.

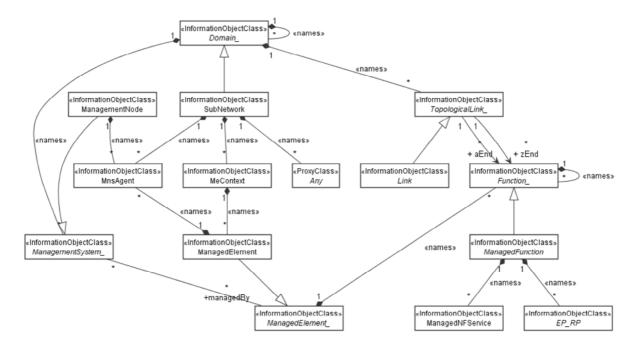


Figure A-1: Alternate class diagram

Annex B (informative): PlanUML for figures

Figure 4.2.1-1: NRM fragment

```
@startuml TS28.622 Figure 4.2.1-1
hide empty members
hide circle
skinparam class {
BackgroundColor White
ArrowColor Black
BorderColor Black
skinparam ClassStereotypeFontStyle normal
top to bottom direction
skinparam nodesep 40
abstract class ManagedFunction <<InformationObjectClass>>
abstract class EP_RP <<InformationObjectClass>>
class ManagedNFService <<InformationObjectClass>>
EP_RP "*" -u-* "1" ManagedFunction: <names>>
ManagedNFService "*" -u-* "1" ManagedFunction: <<names>>
class SubNetwork <<InformationObjectClass>>
class ManagementNode <<InformationObjectClass>>
abstract class Any
                       <<ProxyClass>>
class ManagedElement <<InformationObjectClass>>
ManagementNode "*" -u-* "1" SubNetwork: <<names>>
MnsAgent "*" -u-* "1" SubNetwork: <<names>>
               "*" -u-* "1" SubNetwork: <<names>>
MeContext
Any "*" -u-* "1" SubNetwork: <<names>>
'SubNetwork "*" --* "1" SubNetwork: <<names>>
MeContext -[hidden]1- MnsAgent
           "*" -l-* "1" ManagementNode: <<names>>
"*" -d-* "1" ManagedElement: <<names>>
MnsAgent
MnsAgent
ManagedElement "*" -u-* "1" MeContext: <<names>>
ManagedFunction -[hidden]u- ManagedElement
@enduml
```

Figure 4.2.1-13: SupportedNotifications NRM fragment

```
@startuml
skinparam monochrome true
class ManagedEntity <<ProxyClass>> {
}
class SupportedNotifications {
}
hide empty members
hide circle
ManagedEntity "1" *- "1" SupportedNotifications : <<names>>
note top of ManagedEntity
Represents the following IOCs:
SubNetwork, or
ManagedElement.
End note
@enduml
```

Figure 4.2.2-12: SupportedNotifications NRM fragment

```
@startuml
skinparam monochrome true
abstract class Top <<InformationObjectClass>> {
} class SupportedNotifications <<InformationObjectClass>> {
} hide empty members
```

hide circle

Top < | -- SupportedNotifications @endum

Annex C (informative): Change history

Change history									
Date	TSG #	TSG Doc.	CR	Rev	Subject/Comment	Old	New		
2012-12					New version after approval	2.0.0	11.0.0		
2012-02					MCC update of TOC	11.0.0	11.0.1		
2014-06	SA#64	SP-140332	001	-	Correction of reference 1				
		SP-140358	002	-	Remove the feature support statements	1			
2014-09	SA#65				Upgrade to Rel-12		12.0.0		
2015-12	SA#70	SP-150691	005	1	Add missing id attribute for 28.622		12.1.0		
2016-01					Upgrade to Rel-13 (MCC)	12.1.0	13.0.0		

_		1			1-	Change history	
Date	Meeting	TDoc	CR	Rev	Cat	Subject/Comment	New version
2016-12	SA#74	SP-160853	0010	-	Α	Clarification on the need to show VsDataContainer self-containing itself several times	13.1.0
2017-03	SA#75	SP-170139	0012	2	Α	Clarify notification triggered by VsDataContainer change	13.2.0
2017-03	SA#75	SP-170143	0015	1	В	Modify definitions of ME and MF to support virtualized network element	14.0.0
2017-03	SA#75	SP-170142	0016	3	В	Adding an attribute for ManagedFunction to support management of virtualized NE	14.0.0
2017-06	SA#76	SP-170510	0019	2	В	Add VNFInfo related attributes in IOC ManagedFunction	14.1.0
2018-01	SA#78	SP-170969	0021	-	F	Missing note in table of Attribute Properties	14.2.0
2018-03	SA#79	SP-180060	0022	-	В	Add new attribute peeParametersList to IOC ManagedFunction	15.0.0
2018-06	SA#80	SP-180421	0024	1	В	Remove references to Itf-N	15.1.0
2018-12	SA#82	SP-181156	0027	-	F	Add the missing NRM fragment supporting network performance management	15.2.0
2018-12	SA#82	SP-181042	0028	1	F	Replace MF with ManagedFunction	15.2.0
2018-12	SA#82	SP-181042	0029	1	F	Update NRM root IOCs to support slice priority	15.2.0
2019-06	SA#84	SP-190371	0031	2	В	Add IOCs for threshold monitoring control	16.0.0
2019-06	SA#84	SP-190373	0033	2	В	Update generic NRM Information Service to support Managed NF Service Object	16.0.0
2019-09	SA#85	SP-190744	0038	2	Α	Update class definition with inheritance information	16.1.0
2019-09	SA#85	SP-190744	0043	1	Α	Correct PMControl (Add report period attribute and disambiguate the delivery method attributes)	16.1.0
2019-09	SA#85	SP-190751	0044	-	Α	Correct NR definition to avoid misalignment with RAN2 and add NRM definition	16.1.0
2019-09	SA#85	SP-190744	0046	1	Α	Correct definitions of granularity period.	16.1.0
2019-09	SA#85					Correction in implementation of CR0043	16.1.1
2019-12	SA#86	SP-191158	0057	2	Α	Correct definition of network resource	16.2.0
2019-12	SA#86	SP-191173	0059	-	Α	Add measurementsList attribute into related IOCs	16.2.0
2019-12	SA#86	SP-191166	0062	2	В	Add heartbeat control NRM fragment	16.2.0
2019-12	SA#86	SP-191166	0063	2	В	Add notification subscription control fragment	16.2.0
2020-03	SA#87E	SP-200169	0066	-	В	Add configurable FM.	16.3.0
2020-03	SA#87E	SP-200163	0069	1	В	Add configurable KPI control NRM	16.3.0
2020-03	SA#87E	SP-200169	0071	1	F	Correct definition of HeartbeatControl and attribute NotificationType	16.3.0
2020-07	SA#88-e	SP-200489	0074	1	F	Add TOP_ as parent IOC	16.4.0
2020-07	SA#88-e	SP-200489	0075	1	F	Update concept of ME and MF	16.4.0
2020-07	SA#88-e	SP-200489	0076	-	F	Update the attribute priorityLabel for several IOCs	16.4.0
2020-07	SA#88-e	SP-200489	0077	-	F	Updated MF description with nested clarification	16.4.0
2020-07	SA#88-e	SP-200483	0078	1	В	Add trace control NRM fragment stage 2	16.4.0
2020-07	SA#88-e	SP-200484	0800	1	D	Fix inconsistent formatting	16.4.0
2020-07	SA#88-e	SP-200490	0083	1	F	Combine class diagrams of subscription and heartbeat NRM control fragments (stage 2)	16.4.0
2020-07	SA#88-e	SP-200490	0084	1	F	Update PM control fragment (stage 2)	16.4.0
2020-07	SA#88-e	SP-200490	0085	-	F	Clarify usage of the VsDataContainer (stage 2)	16.4.0
2020-07	SA#88-e	SP-200490	0086	1	F	Update FM control fragment (stage 2)	16.4.0
2020-09	SA#89e	SP-200729	0087	1	F	Correct ThresholdMonitor definition (stage 2)	16.5.0
2020-09	SA#89e	SP-200729	0088	-	F	Correct HeartbeatControl definition and some other smaller issues (stage 2)	16.5.0
2020-09	SA#90e	SP-201063	0089	1	F	Add new MDT specific parameter collection period for NR aligning with 32.422	16.6.0
2020-09	SA#90e	SP-201057	0090	1	F	Remove thresholdLevel attribute from ThresholdMonitor (stage 2)	16.6.0
2020-09	SA#90e	SP-201057	0091	1	F	Update the perfMetricJobGroupId attribute	16.6.0
2020-09 2020-09	SA#90e SA#90e	SP-201057 SP-201088	0092	-	F	Remove value handling from the granularityPeriod description. Correct the attributes description of the IOCs inherited from Top	16.6.0 16.6.0
2020-09	SA#90e	SP-201063	0094		F	and Top_ Correct 5G trace parameter for trace control	16.6.0
2020-09	SA#90e	SP-201089	0095	-	F	Update notifyThresholdCrossing to be a common notification.	16.6.0
2021-03	SA#91e	SP-210150	0097	_	F	Correct notification support table for ManagedElement and ManagementNode	16.7.0
2021-03	SA#91e	SP-210153	0099	1	F	Correction of attribute properties and IOC inheritance description	16.7.0
2021-04	SA#91e	00.046.155	0000	-	_	Editorial cleanup with the help of the Rapporteur	16.7.1
2021-06	SA#92e	SP-210406	0096	3	F	Replace legacy IRPAgent with MnsAgent (stage 2)	16.8.0
2021-06	SA#92e	SP-210397	0100	1	F	Addition, adaptation and cleanup of Trace/MDT related parameters (stage2)	16.8.0
2021-06	SA#92e	SP-210416	0102	<u> </u>	F	Align different (abbreviated) names for support qualifier to S	16.8.0
2021-06	SA#92e	SP-210406	0103	1	F	Clarify a subscription is required for notifyFileReady	16.8.0
2021-06	SA#92e	SP-210406	0104	1	F	Clarify definition of PerfMetricJob	16.8.0
2021-06	SA#92e	SP-210406	0105	-	F	Clarify the notification filter applies to all parameters of a notification	16.8.0
2021-06	SA#92e	SP-210406	0106	-	F	Correct common notifications table	16.8.0

2024 00	C A #00-		1	ı	1	Editorial five an Adelan and fants	40.04
2021-06 2021-09	SA#92e SA#93e	SP-210879	0110	1	۸	Editorial fix on tables and fonts Correction for vnfParametersList	16.8.1
2021-09	SA#93e SA#93e	SP-210879 SP-210885	0111	1	A F	Add missing MnsAgent to class and inheritance diagrams	16.9.0 16.9.0
2021-09	SA#93e SA#93e	SP-210865 SP-210871	0111	-	F	Add missing notification type "notifyClearedAlarm" to the attribute	16.9.0
						"notificationTypes"	
2021-09	SA#93e	SP-210871	0113	1	F	Fix the issue caused by the updated NetworkSliceSubnet	16.9.0
2224 22	0.4.400	00.01000				inheritence relationship	1000
2021-09	SA#93e	SP-210865	0115	-	F	Correction and clarification of reporting in TraceJob (stage2)	16.9.0
2021-09	SA#93e	SP-210865	0116	-	F	Adaptation and cleanup of Trace/MDT related parameters (stage2)	16.9.0 16.10.0
2021-12	SA#94e SA#94e	SP-211458 SP-211478	0121 0124	-	F A	Introduce missing references Update Scope to be applicable for SBMA	16.10.0
2021-12	SA#94e	SP-211475	0125	1	F	Clarify behavior of NtfSubscriptionControl	16.10.0
2021-12	SA#94e	SP-211467	0122	Ė	В.	Add support for MnS Discovery	17.0.0
2022-03	SA#95e	SP-220168	0126	1	С	Asynchronous operation NRM additions	17.1.0
2022-03	SA#95e	SP-220179	0127	1	Α	Alarm Record changes	17.1.0
2022-03	SA#95e	SP-220179	0128	1	Α	Notification Subscription changes	17.1.0
2022-03	SA#95e	SP-220177	0131	1	В	Enhance NRM with geographical information supporting MDA	17.1.0
2022-03	SA#95e	SP-220163	0133	1	В	Add support for discovery of managed entities	17.1.0
2022-03	SA#95e	SP-220183	0134	1	В	Add attribute to configure an identifier of a TraceJob	17.1.0
2022-03	SA#95e	SP-220171	0141	-	В	Add parameter to configure beam level measurements in NR MDT	17.1.0
2022-03	SA#95e	SP-220183	0147	-	В	Add stage2 definition for file management	17.1.0
2022-03	SA#95e					Adding a missing parenthesis in clause 4.4.1 (misimplemented CR)	17.1.1
2022-06	SA#96	SP-220510	0151	1	Α	Correct isOrdered-isUnique for multivalue attributes	17.2.0
2022-06	SA#96	SP-220516	0154	-	A	Alignment of attribute names of TraceJob IOC to TS 32.422 (stage	17.2.0
2022-00	J/\π30	J. 220010	0104		^	2)	11.2.0
2022-06	SA#96	SP-220510	0156	-	Α	Clean up of attribute properties	17.2.0
2022-06	SA#96	SP-220510	0158	1	Α	Alarm Handling Clarifications	17.2.0
2022-06	SA#96	SP-220505	0166	-	В	Add stage 2 for management data collection and discovery	17.2.0
2022-09	SA#97e	SP-220863	0170	1	F	Include already approved changes or enhancements of attribute	17.3.0
			1			properties for IOC ManagementDataCollectio	
2022-09	SA#97e	SP-220864	0172	-	Α	Correction of attribute names of IOC TraceJob in the attribute	17.3.0
0000 00	0.4.407	OD 000005	0470		_	property table	47.0.0
2022-09	SA#97e SA#97e	SP-220865 SP-220855	0176 0174	-	F B	Correcting Support Qualifier for jobId attribute Adding QMC job	17.3.0 18.0.0
2022-09	SA#97e SA#98e	SP-221186	0174	-	A	Correcting attribute definitions	18.1.0
2023-01	SA#98e	SP-221186	0181	1	A	Correct description for ManagementDataCollection IOC	18.1.0
2023-01	SA#98e	SP-221187	0183	2	Α	Adding a new data type to represent GeoArea via convex polygon	18.1.0
	0 7 tii 000	0	0.00	_	, ,	- Stage 2	
2023-01	SA#98e	SP-221167	0186	2	Α	Add missing notifyMOIChanges in Files and File IOC	18.1.0
2023-01	SA#98e	SP-221167	0189	1	Α	Correct inheritance diagram of the file download NRM fragment	18.1.0
2023-01	SA#98e	SP-221200	0192	-	Α	Removing reference to non-existing clause in 32.422	18.1.0
2023-01	SA#98e	SP-221170	0195	1	Α	Update MnsAgent Definition	18.1.0
2023-01	SA#98e	SP-221186	0197	3	A	Correct ManagementDataCollection definition	18.1.0
2023-01	SA#98e	SP-221176	0205	1	С	JobID for QMCJob	18.1.0
2023-01	SA#98e	SP-221176	0206	-	В	Definition of parameters MDT Alignment Information and Available	18.1.0
2023-01	SA#98e	SP-221197	0207		Α	RAN Visible QoE Metrics Correct M6 Delay Threshold to align with TS 38.314 and TS	18.1.0
2023-01	3A#306	31 -221191	0207		^	38.413	10.1.0
2023-03	SA#99	SP-230210	0212	1	Α	Correcting traceRecordingSessionReference property. Aligning	18.2.0
			<u>_</u>		<u> </u>	with 32.422.	
2023-03	SA#99	SP-230207	0217	-	Α	Adding altitude to GeoArea datatype	18.2.0
2023-03	SA#99	SP-230210	0218	-	Α	Correcting attribute constraints for Trace Job	18.2.0
2023-03	SA#99	SP-230207	0220	1	Α	Correct issues for generic NRM Fragment	18.2.0
2023-03	SA#99	SP-230204	0223	1	В	TS 28.622 add missing UML diagram for QoE Measurement	18.2.0
2022.02	6 7 400	CD 020044	0007	4	٨	Collection	10.00
2023-03	SA#99 SA#99	SP-230211 SP-230208	0227 0230	1	A	Remove unused create link subscription attribute definition. Clarify reporting and monitoring period usage in	18.2.0 18.2.0
2023-03	3A#33	3F-23U2U0	0230	'	_ ^	SupportedPerfMetricGroup datatype.	10.2.0
2023-03	SA#99	SP-230199	0233	-	Α	Correction of reference list	18.2.0
2023-03	SA#99	SP-230202	0241	1	Α	Correction of attribute dnPrefix	18.2.0
2023-03	SA#99	SP-230204	0242	-	F	Correction of attribute availableRANqoEMetrics properties	18.2.0
2023-06	SA#100	SP-230651	0249	-	F	Adding the missing definition of the attribute	18.3.0
			1			excessPacketDelayThreshold	
2023-06	SA#100	SP-230649	0250	-	Α	Correcting attributes properties for Excess Packet Delay Threshold	18.3.0
2023-06	SA#100	SP-230648	0254	-	Α	Clean up of incorrect use of multiplicity isOrdered isUnique and	18.3.0
1		00.00010	0057		_	isNullable in attribute properties table	40.00
2022 22	0 4 114 000		11176/		Α	Correction to missing Notification and Attribute constraints clauses	18.3.0
2023-06	SA#100	SP-230648	0257		۸		4000
2023-06 2023-06	SA#100 SA#100	SP-230648 SP-230647	0261	-	Α	Add clarification on TS version applicable for the IRP framework	18.3.0
2023-06	SA#100	SP-230647	0261			Add clarification on TS version applicable for the IRP framework (partially implemented, MCC)	
				1 -	A A A	Add clarification on TS version applicable for the IRP framework	18.3.0 18.3.0 18.3.0

2023-09 SA#101 SP-230944 Q244 4 A Clarify MnsRegistry handling	TE 18.4.0 18.4.0 18.4.0 18.4.0 18.4.0 18.4.0 18.5.0 18.5.0 18.5.0 18.5.0 18.5.0 18.5.0 18.5.0 18.5.0 18.5.0 18.5.0 18.5.0 18.5.0 18.5.0 18.5.0 18.5.0 18.5.0
2023-09	18.4.0 TE 18.4.0 18.4.0 18.4.0 18.4.0 18.4.0 18.4.0 18.5.0
activation	TE 18.4.0 18.4.0 18.4.0 18.4.0 18.4.0 18.4.0 18.5.0 18.5.0 18.5.0 18.5.0 18.5.0 18.5.0 18.5.0 18.5.0 18.5.0 18.5.0 18.5.0 18.5.0 18.5.0 18.5.0 18.5.0 18.5.0 18.5.0 18.5.0
2023-09 SA#101 SP-230938 0272 -	18.4.0 18.4.0 18.4.0 18.4.0 18.4.0 18.4.0 18.5.0 18.5.0 18.5.0 18.5.0 18.5.0 18.5.0 18.5.0 18.5.0 18.5.0 18.6.0 18.6.0 18.6.0 18.6.0 18.6.0 18.6.0 18.6.0 18.6.0
2023-09 SA#101 SP-230938 0273 - B Re-structuring Trace job	18.4.0 18.4.0 18.4.0 18.4.0 18.4.0 18.4.0 18.5.0 18.5.0 18.5.0 18.5.0 18.5.0 18.5.0 18.5.0 18.5.0 18.5.0 18.6.0 18.6.0 18.6.0 18.6.0 18.6.0 18.6.0 18.6.0 18.6.0
2023-09 SA#101 SP-230960 0276 - C Introduce MnS Producer Notification Capabilility	18.4.0 18.4.0 18.4.0 18.5.0 ters with 18.5.0 18.5.0 18.5.0 18.5.0 18.5.0 18.5.0 18.6.0 18.6.0 18.6.0 18.6.0 18.6.0 18.6.0 18.6.0 18.6.0 18.6.0 18.6.0
2023-09 SA#101 SP-230942 0279 1 A Clarify HeartbeatControl IOC definition	18.4.0 18.4.0 18.5.0 18.5.0 18.5.0 18.5.0 18.5.0 18.5.0 18.5.0 18.6.0 18.6.0 18.6.0 18.6.0 18.6.0 18.6.0 18.6.0 18.6.0 18.6.0
2023-09 SA#101 SP-230943 0283 - A Remove the IOCs which are not applicable for SBMA 2023-12 SA#102 SP-231453 0287 - F Rel-18 CR TS 28.622 Alginging ReportAmount LTE parameter immediateMDT datatype 2023-12 SA#102 SP-231452 0293 - A Rel-18 CR TS 28.622 Report Amount parameter in NR 2023-12 SA#102 SP-231458 0297 1 B Rel-18 CR 28.622 Clarify MnS scope value for Managed El 2023-12 SA#102 SP-231458 0297 1 B Rel-18 CR 28.622 Add NRM fragment for scheduler and commonitor (stage 2) 2023-12 SA#102 SP-231488 0300 - A Correction of IOC ManagedNFService attribute values 2023-12 SA#102 SP-231477 0308 1 B Rel-18 CR TS 28.622 Enhance the ManagementDataColles support request management data per PLMN 2023-12 SA#102 SP-231453 0309 1 B Rel-18 CR TS 28.622 Add measurement bin support to NRM 2024-03 SA#103 SP-240186 0320 1 F TS28.622 corrections to headings for Figure title 2024-03 SA#103 SP-240186 0325 - B Rel-18 CR 28.622 Add new method for specifying the scop subscriptions 2024-03 SA#103 SP-240180 0326 1 B Enhance TraceJob for UE level measurements collection 2024-03 SA#103 SP-240180 0324 1 B Rel-18 CR TS 28.622 Fix description of MdtConfig dataType 2024-06 SA#104 SP-240824 0352 1 F Rel-18 CR TS 28.622 Fix description of attributes 2024-06 SA#104 SP-240824 0353 1 F Rel-18 CR TS 28.622 Fix description of attributes in npnld dataType 2024-06 SA#104 SP-240813 0356 1 A TS28.622 Rel18 correction to using ENUM and Union as data 2024-06 SA#104 SP-240813 0356 1 A TS28.622 Trace Report Format Correction 2024-06 SA#104 SP-240813 0356 1 A Rel-18 CR 28.622 Trace Report Format Correction 2024-06 SA#104 SP-240813 0356 1 A Rel-18 CR 28.622 Trace Report Format Correction 2024-06 SA#104 SP-240813 0356 1 A R18 CR 28.622 Trace Report Format Correction 2024-06 SA#104 SP-240813 036	18.4.0 ters with 18.5.0 18.5.0 ements 18.5.0 18.5.0 18.5.0 18.5.0 18.5.0 18.6.0 18.6.0 18.6.0 18.6.0 18.6.0 18.6.0 18.6.0 18.6.0 18.6.0 18.6.0 18.6.0
SA#102	ters with 18.5.0 18.5.0 18.5.0 18.5.0 18.5.0 18.5.0 18.5.0 18.5.0 18.6.0 18.6.0 18.6.0 18.6.0 18.6.0 18.6.0 18.6.0 18.7.0
ImmediateMDT datatype	18.5.0 ements 18.5.0 ndition 18.5.0 18.5.0 ction to 18.5.0 18.5.0 18.5.0 18.6.0 18.6.0 18.6.0 18.6.0 18.6.0 18.6.0 18.6.0 18.6.0 18.6.0 18.6.0
2023-12 SA#102 SP-231453 0288 -	ements 18.5.0 18.5.0 18.5.0 18.5.0 18.5.0 18.5.0 18.6.0 18.6.0 18.6.0 18.6.0 18.6.0 18.6.0 18.7.0
2023-12 SA#102 SP-231452 0293 - A Rel-18 CR 28.622 Clarify MnS scope value for Managed El 2023-12 SA#102 SP-231458 0297 1 B Rel-18 CR 28.622 Add NRM fragment for scheduler and comonitor (stage 2) 2023-12 SA#102 SP-231488 0300 - A Correction of IOC ManagedNFService attribute values 2023-12 SA#102 SP-231477 0308 1 B Rel-18 CR TS 28.622 Enhance the ManagementDataColled support request management data per PLMN 2023-12 SA#102 SP-231453 0309 1 B Rel-18 CR TS 28.622 Add in NPN Area Scope of MDT 2023-12 SA#102 SP-231471 0318 1 A Rel-18 CR 28.622 Add measurement bin support to NRM 2024-03 SA#103 SP-240186 0320 1 F TS28.622 corrections to headings for Figure title 2024-03 SA#103 SP-240168 0325 - B Rel-18 CR 28.622 Add new method for specifying the scop subscriptions SP-240168 0324 1 B Rel-18 CR 28.622 Remove FM related parts 2024-06 SA#104 SP-240824 0353 1 F Rel-18 CR TS 28.622 Fix description of MdtConfig dataType 2024-06 SA#104 SP-240824 0353 1 F Rel-18 CR TS 28.622 Fix description of MdtConfig dataType 2024-06 SA#104 SP-240824 0353 1 F Rel-18 CR TS 28.622 Fix description of attributes in npnld dataType 2024-06 SA#104 SP-240813 0356 1 A TS28.622 Rel18 correction to using ENUM and Union as different parts SP-240806 0361 1 A Rel-18 CR 28.622 Trace Report Format Correction to the stage of th	ements 18.5.0 18.5.0 18.5.0 18.5.0 18.5.0 18.5.0 18.6.0 18.6.0 18.6.0 18.6.0 18.6.0 18.6.0 18.7.0
S023-12	18.5.0 18.5.0 18.5.0 18.5.0 18.5.0 18.5.0 18.6.0 18.6.0 18.6.0 18.6.0 18.6.0 18.7.0 18.7.0
monitor (stage 2)	18.5.0 totion to 18.5.0 18.5.0 18.5.0 18.6.0 18.6.0 18.6.0 18.6.0 18.6.0 18.7.0 18.7.0
2023-12 SA#102 SP-231488 0300 - A Correction of IOC ManagedNFService attribute values 2023-12 SA#102 SP-231477 0308 1 B Rel-18 CR TS 28.622 Enhance the ManagementDataColles support request management data per PLMN 2023-12 SA#102 SP-231453 0309 1 B Rel-18 CR TS28.622 Adding NPN Area Scope of MDT 2023-12 SA#102 SP-231471 0318 1 A Rel-18 CR 28.622 Add measurement bin support to NRM 2024-03 SA#103 SP-240186 0320 1 F TS28.622 Corrections to headings for Figure title 2024-03 SA#103 SP-240168 0325 - B Rel-18 CR 28.622 Add new method for specifying the scop subscriptions 2024-03 SA#103 SP-240180 0326 1 B Rel-18 CR 28.622 Remove FM related parts 2024-06 SA#104 SP-240821 0349 - F Rel-18 CR TS 28.622 Fix description of MdtConfig dataTyp attributes 2024-06 SA#104 SP-240824 0353 1 F Rel-18 CR TS 28.622 Fix description	18.5.0 18.5.0 18.5.0 18.6.0 18.6.0 18.6.0 18.6.0 18.6.0 18.6.0 18.7.0 18.7.0
SA#102	18.5.0 18.5.0 18.5.0 18.6.0 18.6.0 18.6.0 18.6.0 18.6.0 18.6.0 18.7.0 18.7.0
Support request management data per PLMN	18.5.0 18.5.0 18.6.0 e of 18.6.0 18.6.0 18.6.0 18.6.0 tes 18.7.0 e 18.7.0
2023-12 SA#102 SP-231453 0309 1 B Rel-18 CR TS28.622 Adding NPN Area Scope of MDT 2023-12 SA#102 SP-231471 0318 1 A Rel-18 CR 28.622 Add measurement bin support to NRM 2024-03 SA#103 SP-240186 0320 1 F TS28.622 corrections to headings for Figure title 2024-03 SA#103 SP-240168 0325 - B Rel-18 CR 28.622 Add new method for specifying the scop subscriptions 2024-03 SA#103 SP-240180 0326 1 B Enhance TraceJob for UE level measurements collection 2024-03 SA#103 SP-240168 0324 1 B Rel-18 CR 28.622 Remove FM related parts 2024-06 SA#104 SP-240821 0349 - F Rel-18 CR TS 28.622 Fix description of MdtConfig dataTyp attributes 2024-06 SA#104 SP-240824 0353 1 F Rel-18 CR TS 28.622 Fix description of attributes in npnld dataType 2024-06 SA#104 SP-240813 0356 1 A TS28.622 Rel18 correction to using ENUM and Union as dinated	18.5.0 18.6.0 e of 18.6.0 18.6.0 18.6.0 18.6.0 tes 18.7.0 e 18.7.0
2024-03	18.6.0 e of 18.6.0 18.6.0 18.6.0 18.6.0 18.7.0 e 18.7.0
2024-03	e of 18.6.0 18.6.0 18.6.0 18.7.0 18.7.0
Subscriptions Subscriptions	18.6.0 18.6.0 tes 18.7.0 te 18.7.0
2024-03 SA#103 SP-240180 0326 1 B Enhance TraceJob for UE level measurements collection 2024-03 SA#103 SP-240168 0324 1 B Rel-18 CR 28.622 Remove FM related parts 2024-06 SA#104 SP-240821 0349 - F Rel-18 CR TS 28.622 Fix references to non-existing attributes 2024-06 SA#104 SP-240824 0352 1 F Rel-18 CR TS 28.622 Fix description of MdtConfig dataTyp attributes 2024-06 SA#104 SP-240824 0353 1 F Rel-18 CR TS 28.622 Fix description of attributes in npnId dataType 2024-06 SA#104 SP-240824 0354 1 F Rel-18 CR TS 28.622 Update contraints descriptions for att of npnId dataType 2024-06 SA#104 SP-240813 0356 1 A TS28.622 Rel18 correction to using ENUM and Union as data (stage 2) 2024-06 SA#104 SP-240813 0365 1 A Rel-18 CR 28.622 Add missing trace message support to trace (stage 2) 2024-06 SA#104 SP-240813 0365 1 A R18	18.6.0 tes 18.7.0 e 18.7.0
2024-03 SA#103 SP-240168 0324 1 B Rel-18 CR 28.622 Remove FM related parts 2024-06 SA#104 SP-240821 0349 - F Rel-18 CR TS 28.622 Fix references to non-existing attribute 2024-06 SA#104 SP-240824 0352 1 F Rel-18 CR TS 28.622 Fix description of MdtConfig dataTyp attributes 2024-06 SA#104 SP-240824 0353 1 F Rel-18 CR TS 28.622 Fix description of attributes in npnId dataType 2024-06 SA#104 SP-240824 0354 1 F Rel-18 CR TS 28.622 Update contraints descriptions for att of npnId dataType 2024-06 SA#104 SP-240813 0356 1 A TS28.622 Rel18 correction to using ENUM and Union as data and Un	18.6.0 tes 18.7.0 e 18.7.0
2024-06 SA#104 SP-240821 0349 - F Rel-18 CR TS 28.622 Fix references to non-existing attributes 2024-06 SA#104 SP-240824 0352 1 F Rel-18 CR TS 28.622 Fix description of MdtConfig dataTyp attributes 2024-06 SA#104 SP-240824 0353 1 F Rel-18 CR TS 28.622 Fix description of attributes in npnId dataType 2024-06 SA#104 SP-240824 0354 1 F Rel-18 CR TS 28.622 Update contraints descriptions for att of npnId dataType 2024-06 SA#104 SP-240813 0356 1 A TS28.622 Rel18 correction to using ENUM and Union as data and the contraints description of npnId dataType 2024-06 SA#104 SP-240806 0361 1 A Rel-18 CR 28.622 Add missing trace message support to the contraints description of npnId dataType 2024-06 SA#104 SP-240813 0365 1 A Rel-18 CR 28.622 Add missing trace message support to the contraction 2024-06 SA#104 SP-240813 0365 1 A R18 CR 28.622 Trace Report Format Correction	tes 18.7.0 e 18.7.0
2024-06 SA#104 SP-240824 0352 1 F Rel-18 CR TS 28.622 Fix description of MdtConfig dataTyp attributes 2024-06 SA#104 SP-240824 0353 1 F Rel-18 CR TS 28.622 Fix description of attributes in npnId dataType 2024-06 SA#104 SP-240824 0354 1 F Rel-18 CR TS 28.622 Update contraints descriptions for att of npnId dataType 2024-06 SA#104 SP-240813 0356 1 A TS28.622 Rel18 correction to using ENUM and Union as data and the contraints description of attributes in npnId dataType 2024-06 SA#104 SP-240813 0356 1 A TS28.622 Rel18 correction to using ENUM and Union as data and the contraints description of attributes in npnId dataType 2024-06 SA#104 SP-240813 0356 1 A Rel-18 CR 28.622 Add missing trace message support to the contraints description of attributes in npnId dataType 2024-06 SA#104 SP-240813 0356 1 A Rel-18 CR 28.622 Add missing trace message support to the contraction of the c	e 18.7.0
attributes 2024-06 SA#104 SP-240824 0353 1 F Rel-18 CR TS 28.622 Fix description of attributes in npnld dataType 2024-06 SA#104 SP-240824 0354 1 F Rel-18 CR TS 28.622 Update contraints descriptions for att of npnld dataType 2024-06 SA#104 SP-240813 0356 1 A TS28.622 Rel18 correction to using ENUM and Union as data	
2024-06	18.7.0
dataType	
2024-06 SA#104 SP-240824 0354 1 F Rel-18 CR TS 28.622 Update contraints descriptions for att of npnld dataType 2024-06 SA#104 SP-240813 0356 1 A TS28.622 Rel18 correction to using ENUM and Union as data	10.7.0
Of npnld dataType	ributes 18.7.0
2024-06 SA#104 SP-240813 0356 1 A TS28.622 Rel18 correction to using ENUM and Union as day 2024-06 SA#104 SP-240806 0361 1 A Rel-18 CR 28.622 Add missing trace message support to trace (stage 2) 2024-06 SA#104 SP-240813 0365 1 A R18 CR 28.622 Trace Report Format Correction	
(stage 2) 2024-06 SA#104 SP-240813 0365 1 A R18 CR 28.622 Trace Report Format Correction	ataType 18.7.0
2024-06 SA#104 SP-240813 0365 1 A R18 CR 28.622 Trace Report Format Correction	ace job 18.7.0
2024-06 SA#104 SP-240809 0370 1 F Rel-18 CR TS 28.622 Change NpnId from dataType to cho	18.7.0
	ice to 18.7.0
align with TS 38.331 2024-06 SA#104 SP-240813 0373 - A Rel-18 CR TS 28.622 Correct definitions for granularityPeri	ada 10.7.0
2024-06 SA#104 SP-240813 0373 - A Rel-18 CR TS 28.622 Correct definitions for granularityPeri and monitorGranularityPeriod	ods 18.7.0
2024-06 SA#104 SP-240813 0376 - A Rel-18 CR TS 28.622 remove notifications which are not de	efined in 18.7.0
SBMA	7.1.00 111
2024-06 SA#104 SP-240822 0381 - A Rel-18 CR 28.622 Correct CR implementation error regardi	ng 18.7.0
applicable TS versions	
2024-06 SA#104 SP-240824 0382 1 F Rel-18 CR 28.622 Correction of attribute name according to	18.7.0
specified name style	
2024-06 SA#104 SP-240824 0383 1 F Rel-18 CR 28.622 Clarification on usage of reportAmount	18.7.0
attributes in ImmediateMdtConfig 2024-06 SA#104 SP-240837 0384 - A Rel-18 CR 28.622 Correct reference to specification of name	10.70
2024-06 SA#104 SP-240837 0384 - A Rel-18 CR 28.622 Correct reference to specification of name PMs and KPIs for attribute performanceMetrics	ne of 18.7.0
2024-06 SA#104 SP-240806 0388 - A Rel-18 CR TS 28.622 Remove notifyFileDeletion as notifical	ation 18.7.0
type (stage 2)	10.7.0
2024-06 SA#104 SP-240824 0392 1 F Rel-18 CR TS 28.622 Update Trace attributes	18.7.0
2024-06 SA#104 SP-240821 0394 - F Rel-18 CR TS 28.622 Add missing notification clause for	18.7.0
AreaOfInterest	
2024-06 SA#104 SP-240821 0396 - F Rel-18 CR 28.622 Correction of attribute name appearance	
2024-06 SA#104 SP-240806 0399 - A Rel-18 CR 28.622 Remove invalid clauses	18.7.0
2024-06 SA#104 SP-240806 0401 - A Rel-18 CR 28.622 Fix trace attribute definition (stage 2)	18.7.0
2024-06 SA#104 SP-240818 0402 - F Rel-18 CR 28.622 Clarification of attribute name for 5GC U	E 18.7.0
measurements	
2024-09 SA#105 SP-241172 0406 1 A Rel-18 CR 28.622 Correct the definition for Link and EP_RI	
2024-09 SA#105 SP-241179 0408 1 F Rel-18 CR TS 28.622 Update the wrong reference	18.8.0
2024-09 SA#105 SP-241175 0416 1 F Rel-18 CR 28.622 Correction on MDT configuration in MR- 2024-09 SA#105 SP-241175 0418 1 F Rel-18 CR 28.622 correction on reportAmount	
	18.8.0
	18.8.0
2024-09 SA#105 SP-241166 0425 2 A Rel-18 CR 28.622 Fix list of trace metrics attribute descripting 2024-09 SA#105 SP-241168 0429 1 A Rel-18 CR 28.622 Cleanup of TraceJob	on 18.8.0 18.8.0
2024-09 SA#105 SP-241168 0439 1 A Rel-18 CR 28.622 Cireating of TraceJob attributes MBSFI	
List and Area Configuration For Neighboring Cells (stage 2)	
2024-09 SA#105 SP-241175 0435 1 F Rel-18 CR TS 28.622 Rectifying the incorrect attribute name	•
areaConfigurationForNeighCell	

2024-09	SA#105	SP-241168	0441	1	Α	Rel18 CR TS 28.622 Removing unnecessary statement on	18.8.0
						MnsAgent usage in SBMA	
2024-09	SA#105	SP-241168	0444	-	Α	Rel-18 CR TS 28.622 Correction to using data types	18.8.0

History

Document history		
V18.6.0	May 2024	Publication
V18.7.0	August 2024	Publication
V18.8.0	October 2024	Publication