ETSI TS 129 543 V18.0.0 (2024-05)



5G; 5G System; Data Transfer Policy Control Services; Stage 3 (3GPP TS 29.543 version 18.0.0 Release 18)





Reference DTS/TSGC-0329543vi00 Keywords 5G

ETSI

650 Route des Lucioles F-06921 Sophia Antipolis Cedex - FRANCE

Tel.: +33 4 92 94 42 00 Fax: +33 4 93 65 47 16

Siret N° 348 623 562 00017 - APE 7112B Association à but non lucratif enregistrée à la Sous-Préfecture de Grasse (06) N° w061004871

Important notice

The present document can be downloaded from: https://www.etsi.org/standards-search

The present document may be made available in electronic versions and/or in print. The content of any electronic and/or print versions of the present document shall not be modified without the prior written authorization of ETSI. In case of any existing or perceived difference in contents between such versions and/or in print, the prevailing version of an ETSI deliverable is the one made publicly available in PDF format at www.etsi.org/deliver.

Users of the present document should be aware that the document may be subject to revision or change of status.

Information on the current status of this and other ETSI documents is available at https://portal.etsi.org/TB/ETSIDeliverableStatus.aspx

If you find errors in the present document, please send your comment to one of the following services: https://portal.etsi.org/People/CommiteeSupportStaff.aspx

If you find a security vulnerability in the present document, please report it through our Coordinated Vulnerability Disclosure Program:

https://www.etsi.org/standards/coordinated-vulnerability-disclosure

Notice of disclaimer & limitation of liability

The information provided in the present deliverable is directed solely to professionals who have the appropriate degree of experience to understand and interpret its content in accordance with generally accepted engineering or other professional standard and applicable regulations.

No recommendation as to products and services or vendors is made or should be implied.

No representation or warranty is made that this deliverable is technically accurate or sufficient or conforms to any law and/or governmental rule and/or regulation and further, no representation or warranty is made of merchantability or fitness for any particular purpose or against infringement of intellectual property rights.

In no event shall ETSI be held liable for loss of profits or any other incidental or consequential damages.

Any software contained in this deliverable is provided "AS IS" with no warranties, express or implied, including but not limited to, the warranties of merchantability, fitness for a particular purpose and non-infringement of intellectual property rights and ETSI shall not be held liable in any event for any damages whatsoever (including, without limitation, damages for loss of profits, business interruption, loss of information, or any other pecuniary loss) arising out of or related to the use of or inability to use the software.

Copyright Notification

No part may be reproduced or utilized in any form or by any means, electronic or mechanical, including photocopying and microfilm except as authorized by written permission of ETSI.

The content of the PDF version shall not be modified without the written authorization of ETSI.

The copyright and the foregoing restriction extend to reproduction in all media.

© ETSI 2024. All rights reserved.

Intellectual Property Rights

Essential patents

IPRs essential or potentially essential to normative deliverables may have been declared to ETSI. The declarations pertaining to these essential IPRs, if any, are publicly available for **ETSI members and non-members**, and can be found in ETSI SR 000 314: "Intellectual Property Rights (IPRs); Essential, or potentially Essential, IPRs notified to ETSI in respect of ETSI standards", which is available from the ETSI Secretariat. Latest updates are available on the ETSI Web server (https://ipr.etsi.org/).

Pursuant to the ETSI Directives including the ETSI IPR Policy, no investigation regarding the essentiality of IPRs, including IPR searches, has been carried out by ETSI. No guarantee can be given as to the existence of other IPRs not referenced in ETSI SR 000 314 (or the updates on the ETSI Web server) which are, or may be, or may become, essential to the present document.

Trademarks

The present document may include trademarks and/or tradenames which are asserted and/or registered by their owners. ETSI claims no ownership of these except for any which are indicated as being the property of ETSI, and conveys no right to use or reproduce any trademark and/or tradename. Mention of those trademarks in the present document does not constitute an endorsement by ETSI of products, services or organizations associated with those trademarks.

DECTTM, **PLUGTESTS**TM, **UMTS**TM and the ETSI logo are trademarks of ETSI registered for the benefit of its Members. **3GPP**TM and **LTE**TM are trademarks of ETSI registered for the benefit of its Members and of the 3GPP Organizational Partners. **oneM2M**TM logo is a trademark of ETSI registered for the benefit of its Members and of the oneM2M Partners. **GSM**[®] and the GSM logo are trademarks registered and owned by the GSM Association.

Legal Notice

This Technical Specification (TS) has been produced by ETSI 3rd Generation Partnership Project (3GPP).

The present document may refer to technical specifications or reports using their 3GPP identities. These shall be interpreted as being references to the corresponding ETSI deliverables.

The cross reference between 3GPP and ETSI identities can be found under https://webapp.etsi.org/key/queryform.asp.

Modal verbs terminology

In the present document "shall", "shall not", "should", "should not", "may", "need not", "will", "will not", "can" and "cannot" are to be interpreted as described in clause 3.2 of the <u>ETSI Drafting Rules</u> (Verbal forms for the expression of provisions).

"must" and "must not" are NOT allowed in ETSI deliverables except when used in direct citation.

Contents

Intelle	ectual Property Rights	2
Legal	Notice	2
Modal	l verbs terminology	2
Forew	vord	5
1	Scope	7
2	References	7
	Definitions, symbols and abbreviations	
3.1	Definitions	
3.2	Symbols	
3.3	Abbreviations	8
4	Overview	8
	Data Transfer Policy Control Services offered by the PCF	
5.1	Introduction	
5.2	Npcf_PDTQPolicyControl Service	
5.2.1	Service Description	
5.2.2	Service Operations	
5.2.2.1		
5.2.2.2		
5.2.2.2		
5.2.2.2		
5.2.2.3		
5.2.2.3		
5.2.2.3		
5.2.2.3		
5.2.2.4		
5.2.2.4		
5.2.2.4	Sending the PDTQ warning notification	14
6	API Definitions	15
6.1	Npcf_PDTQPolicyControl Service API	
6.1.1	Introduction.	
6.1.2	Usage of HTTP	
6.1.2.1	· · · · · · · · · · · · · · · · · · ·	
6.1.2.2		
6.1.2.2		
6.1.2.2		
6.1.2.3	V 1	
6.1.3	Resources	
6.1.3.1		
6.1.3.2		
6.1.3.2		
6.1.3.2		
6.1.3.2 6.1.3.2		
6.1.3.2 6.1.3.2		
6.1.3.2	1	
6.1.3.3		
6.1.3.3 6.1.3.3		
6.1.3.3 6.1.3.3		
6.1.3.3 6.1.4	Custom Operations without associated resources	
6.1.4	Notifications	
6.1.5 6.1.5.1		
6.1.5.2	· e	
6.1.5.2	2.1 Description	∠1

6.1.5.2.2	Target URI		21				
6.1.5.2.3	Standard Met	nods	21				
6.1.6	Data Model		22				
6.1.6.1	General		22				
6.1.6.2	Structured data ty	pes	23				
6.1.6.2.1	Introduction		23				
6.1.6.2.2	Type: PdtqPo	licyData	24				
6.1.6.2.3	Type: QosParameterSet						
6.1.6.2.4	Type: AltQos	ParamSet	26				
6.1.6.2.5	Type: PdtqPo	licy	26				
6.1.6.2.6	Type PdtqPol	icyPatchData	27				
6.1.6.2.7	Type Notifica	tion	27				
6.1.6.3	Simple data types	and enumerations	27				
6.1.6.3.1	Introduction		27				
6.1.6.3.2	Simple data ty	/pes	27				
6.1.6.4	Data types descri	bing alternative data types or combinations of data types	27				
6.1.6.5	Binary data		28				
6.1.6.5.1		Types					
6.1.7	Error Handling		28				
6.1.7.1	General		28				
6.1.7.2	Protocol Errors		28				
6.1.7.3	Application Error	'S	28				
6.1.8	Feature negotiation		28				
6.1.9	Security		28				
	· · · · · · · · ·	A TNT 109	20				
Annex A	(normative):	penAPI specification	30				
A.1 Ger	eral		30				
A.2 Npc	f_PDTQPolicyContro	ol API	30				
Annex B	informative): V	Vithdrawn API versions	36				
B.1 Ger	eral		36				
		ol API					
_	•						
Annex C	imormanve): C	Change history					
History			38				

Foreword

This Technical Specification has been produced by the 3rd Generation Partnership Project (3GPP).

The contents of the present document are subject to continuing work within the TSG and may change following formal TSG approval. Should the TSG modify the contents of the present document, it will be re-released by the TSG with an identifying change of release date and an increase in version number as follows:

Version x.y.z

where:

- x the first digit:
 - 1 presented to TSG for information;
 - 2 presented to TSG for approval;
 - 3 or greater indicates TSG approved document under change control.
- y the second digit is incremented for all changes of substance, i.e. technical enhancements, corrections, updates, etc.
- z the third digit is incremented when editorial only changes have been incorporated in the document.

In the present document, modal verbs have the following meanings:

shall indicates a mandatory requirement to do somethingshall not indicates an interdiction (prohibition) to do something

The constructions "shall" and "shall not" are confined to the context of normative provisions, and do not appear in Technical Reports.

The constructions "must" and "must not" are not used as substitutes for "shall" and "shall not". Their use is avoided insofar as possible, and they are not used in a normative context except in a direct citation from an external, referenced, non-3GPP document, or so as to maintain continuity of style when extending or modifying the provisions of such a referenced document.

should indicates a recommendation to do something

should not indicates a recommendation not to do something

may indicates permission to do something

need not indicates permission not to do something

The construction "may not" is ambiguous and is not used in normative elements. The unambiguous constructions "might not" or "shall not" are used instead, depending upon the meaning intended.

can indicates that something is possiblecannot indicates that something is impossible

The constructions "can" and "cannot" are not substitutes for "may" and "need not".

will indicates that something is certain or expected to happen as a result of action taken by an agency

the behaviour of which is outside the scope of the present document

will not indicates that something is certain or expected not to happen as a result of action taken by an

agency the behaviour of which is outside the scope of the present document

might indicates a likelihood that something will happen as a result of action taken by some agency the

behaviour of which is outside the scope of the present document

might not indicates a likelihood that something will not happen as a result of action taken by some agency

the behaviour of which is outside the scope of the present document

In addition:

is (or any other verb in the indicative mood) indicates a statement of fact

is not (or any other negative verb in the indicative mood) indicates a statement of fact

The constructions "is" and "is not" do not indicate requirements.

1 Scope

The present document specifies the stage 3 protocol and data model for the Service Based Interface (SBI) of the Data Transfer Policy Control Services. It provides stage 3 protocol definitions and message flows, and specifies the APIs of the Data Transfer Policy Control Services offered by the Policy Control Function (PCF).

The 5G System stage 2 architecture is specified in 3GPP TS 23.501 [2]. The stage 2 definition and related procedures for Data Transfer Policy Control Services are specified in 3GPP TS 23.502 [3] and 3GPP TS 23.503 [14].

The 5G System stage 3 call flows are provided in 3GPP TS 29.513 [15].

The Technical Realization of the Service Based Architecture and the Principles and Guidelines for Services Definition are specified in 3GPP TS 29.500 [4] and 3GPP TS 29.501 [5].

2 References

The following documents contain provisions which, through reference in this text, constitute provisions of the present document.

- References are either specific (identified by date of publication, edition number, version number, etc.) or non-specific.
- For a specific reference, subsequent revisions do not apply.
- For a non-specific reference, the latest version applies. In the case of a reference to a 3GPP document (including a GSM document), a non-specific reference implicitly refers to the latest version of that document *in the same Release as the present document*.

[1]	3GPP TR 21.905: "Vocabulary for 3GPP Specifications".
[2]	3GPP TS 23.501: "System Architecture for the 5G System; Stage 2".
[3]	3GPP TS 23.502: "Procedures for the 5G System; Stage 2".
[4]	3GPP TS 29.500: "5G System; Technical Realization of Service Based Architecture; Stage 3".
[5]	3GPP TS 29.501: "5G System; Principles and Guidelines for Services Definition; Stage 3".
[6]	OpenAPI: "OpenAPI Specification Version 3.0.0", https://spec.openapis.org/oas/v3.0.0 .
[7]	3GPP TR 21.900: "Technical Specification Group working methods".
[8]	3GPP TS 33.501: "Security architecture and procedures for 5G system".
[9]	IETF RFC 6749: "The OAuth 2.0 Authorization Framework".
[10]	3GPP TS 29.510: "5G System; Network Function Repository Services; Stage 3".
[11]	IETF RFC 9113: "HTTP/2".
[12]	IETF RFC 8259: "The JavaScript Object Notation (JSON) Data Interchange Format".
[13]	IETF RFC 9457: "Problem Details for HTTP APIs".
[14]	3GPP TS 23.503: "Policy and Charging Control Framework for the 5G System; Stage 2".
[15]	3GPP TS 29.513: "5G System; Policy and Charging Control signalling flows and QoS parameter mapping; Stage 3".
[16]	3GPP TS 29.504: "5G System; Unified Data Repository Services; Stage 3".
[17]	3GPP TS 29.519: "5G System; Usage of the Unified Data Repository service for Policy Data, Application Data and Structured Data for exposure; Stage 3".

[18]	3GPP TS 29.520: "5G System; Network Data Analytics Services; Stage 3".
[19]	IETF RFC 7396: "JSON Merge Patch".
[20]	IETF RFC 3986: "Uniform Resource Identifier (URI): Generic Syntax".
[21]	3GPP TS 29.571: "5G System; Common Data Types for Service Based Interfaces; Stage 3".
[22]	3GPP TS 29.554: "5G System; Background Data Transfer Policy Control Service; Stage 3".
[23]	3GPP TS 29.122: "T8 reference point for Northbound APIs".

3 Definitions, symbols and abbreviations

3.1 **Definitions**

For the purposes of the present document, the terms and definitions given in 3GPP TR 21.905 [1] and the following apply. A term defined in the present document takes precedence over the definition of the same term, if any, in 3GPP TR 21.905 [1].

For the purposes of the present document, the following terms and definitions given in 3GPP TS 23.501 [2], clause 3.1 apply:

5G System Network Function NF service Service based interface

3.2 **Symbols**

No symbol is defined in this Release of the present document.

3.3 **Abbreviations**

For the purposes of the present document, the abbreviations given in 3GPP TR 21.905 [1] and the following apply. An abbreviation defined in the present document takes precedence over the definition of the same abbreviation, if any, in 3GPP TR 21.905 [1].

5QI 5G QoS Identifier AF **Application Function ASP Application Service Provider DNN** Data Network Name **NEF Network Exposure Function NWDAF** Network Data Analytics Function **PCF** Policy Control Function **PDTQ** Planned Data Transfer with QoS QoS Quality of Service S-NSSAI

Single Network Slice Selection Assistance Information

SBI Service Based Interface Tracking Area Identity TAI **UDR** Unified Data Repository

4 Overview

The Data Transfer Policy Control Services, as defined in 3GPP TS 23.502 [3] and 3GPP TS 23.503 [14], are part of the Npcf service based interface exhibited by the Policy Control Function (PCF).

The Network Exposure Function (NEF) is the only NF service consumer of the Data Transfer Policy Control Services.

The NEF accesses the Data Transfer Policy Control Services at the PCF via the N30 Reference point. In the roaming scenario, the N30 reference point is located between the PCF and the NEF in the home network only.

Figures°4-1 and 4-2 depict the Data Transfer Policy Control Services related reference architecture of the PCF respectively in SBI representation and reference point representation.

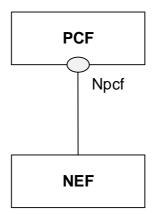


Figure 4-1: Reference Architecture for the Npcf Data Transfer Policy Control Services; SBI representation

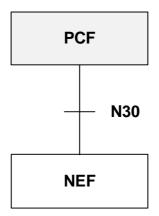


Figure 4-2: Reference Architecture for the Npcf Data Transfer Policy Control Services; reference point representation

5 Data Transfer Policy Control Services offered by the PCF

5.1 Introduction

Table 5.1-1 summarizes the corresponding APIs defined for this specification.

Table 5.1-1: API Descriptions

Service Name	Clause	Description	OpenAPI Specification File	apiName	Annex
Npcf_PDTQPolic Control	y 5.2	Planned Data Transfer with QoS (PDTQ) Policy Control service	TS29543_Npcf_PDT QPolicyControl.yaml	npcf-pdtq-policy- control	A.2

5.2 Npcf_PDTQPolicyControl Service

5.2.1 Service Description

The PDTQ Policy Control service, as defined in 3GPP TS 23.502 [3] and 3GPP TS 23.503 [14], provides negotiation for planned data transfer with QoS requirements (PDTQ) policies.

The PDTQ Policy Control service offers the following functionalities:

- provide PDTQ policies based on the request from the NF service consumer;
- update an existing PDTQ data based on the request from the NF service consumer; and
- provide a PDTQ warning notification to trigger renegotiation of a PDTQ policy.

5.2.2 Service Operations

5.2.2.1 Introduction

The service operations defined for the Npcf_PDTQPolicyControl service are shown in table 5.2.2.1-1.

Table 5.2.2.1-1: Operations of the Npcf_PDTQPolicyControl service

Service operation name	Description	Initiated by
Npcf_PDTQPolicyControl_Create	Provides the requested PDTQ policies to the NF service consumer.	NF service consumer (e.g. NEF)
Npcf_PDTQPolicyControl_Update	Updates the existing PDTQ data.	NF service consumer (e.g. NEF)
Npcf_PDTQPolicyControl_Notify	Sends a PDTQ warning notification to the NF service consumer.	PCF

5.2.2.2 Npcf PDTQPolicyControl Create service operation

5.2.2.2.1 General

The Npcf_PDTQPolicyControl_Create service operation is used by an NF service consumer to request the PCF to create an "Individual PDTQ policy" resource.

The following procedure using the Npcf_PDTQPolicyControl_Create service operation is supported:

- retrieval of PDTQ policies.

5.2.2.2 Retrieval of PDTQ policies

This procedure is used by the NF service consumer to request PDTQ policies from the PCF, as defined in 3GPP TS 23.501 [2], 3GPP TS 23.502 [3] and 3GPP TS 23.503 [14].

Figure 5.2.2.2-1 illustrates retrieval of PDTQ policies.




Figure 5.2.2.2.1: Retrieval of PDTQ policies

In order to get PDTQ policies, the NF service consumer shall invoke the Npcf_PDTQPolicyControl_Create service operation by sending an HTTP POST request to the URI representing a "PDTQ policies" collection resource of the PCF (as shown in figure 5.2.2.2.1, step 1). The NF service consumer shall include in a body of the HTTP POST request a PdtqPolicyData data type which shall contain:

- a) an ASP identifier in the "aspId" attribute;
- b) an expected number of UEs in the "numOfUes" attribute;
- c) a list of desired time windows in the "desTimeInts" attribute;
- d) requested QoS requirements provided as a QoS Reference in the "qosReference" attribute or as a QoS parameter set in the "qosParamSet" attribute that shall contain one or more of the following individual QoS parameters:
 - 1) Priority Level in the "priorLevel" attribute;
 - 2) Maximum Burst Size:
 - A) if the Maximum Burst Size value is greater than 4095 Bytes in the "extMaxBurstSize" attribute; or
 - B) if the Maximum Burst Size value is lower than or equal to 4095 Bytes in the "maxBurstSize" attribute;
 - 3) 5GS Delay in the "pdb" attribute;
 - 4) Maximum Bitrate in downlink and/or uplink directions in the "maxBitRateD1" and/or "maxBitRateU1" attributes;
 - 5) Guaranteed Flow Bitrate in downlink and/or uplink directions in the "gfbrDl" and/or "gfbrUl" attributes; and
 - 6) Packet Error Rate in the "per" attribute,

and may contain:

- a) a network area information (e.g. list of TAIs and/or list of NG-RAN nodes and/or list of cells identifiers) in the "nwAreaInfo" attribute;
- b) an application identifier in the "appId" attribute;
- c) a DNN corresponding to the ASP identifier, in the "dnn" attribute;
- d) an S-NSSAI corresponding to the ASP identifier, in the "snssai" attribute;
- e) alternative service requirements provided as:
 - 1) one or more alternative QoS References in a prioritized order in the "altQosRefs" attribute; or
 - 2) one or more alternative QoS Parameter Sets in a prioritized order in the "altQosParamSets" attribute which shall contain one or more of the following individual QoS parameters:
 - A) 5GS Delay in the "pdb" attribute;

- B) Guaranteed Flow Bitrate in downlink and/or uplink directions in the "gfbrDl" and/or "gfbrUl" attributes; and
- C) Packet Error Rate in the "per" attribute; and
- f) a notification URI in the "notifUri" attribute and a request to enable a PDTQ warning notification for the planned data transfer with QoS requirements in the "warnNotifReq" attribute.
- NOTE 1: The PCF can be configured to map the ASP identifier to a target DNN and S-NSSAI if the NF service consumer did not provide the DNN, S-NSSAI to the PCF.

Upon the reception of the HTTP POST request from the NF service consumer indicating a PDTQ policies request, the PCF:

- a) shall invoke the Nudr_DataRepository_Query service operation, as described in 3GPP TS 29.504 [16] and 3GPP TS 29.519 [17], to request from the UDR all existing PDTO policies;
- b) may invoke the Nnwdaf_EventsSubscription_Subscribe service operation and/or the Nnwdaf_AnalyticsInfo_Request service operation as described in 3GPP TS 29.520 [18], to get from the NWDAF the Network Performance analytics or the DN Performance analytics;
- NOTE 2: Whether the PCF subscribes to Network Performance analytics or DN Performance analytics is based on PCF configuration.
- c) shall determine one or more acceptable PDTQ policy based on:
 - 1) information provided by the NF service consumer; and
 - 2) other available information (e.g. the network analytics related to "Network Performance" or "DN Performance", the existing PDTQ policies, the network policy);
- d) shall create a PDTQ Reference ID;
- e) shall send to the NF service consumer a "201 Created" response to the HTTP POST request, as shown in figure 5.2.2.2.2-1, step 2. The PCF shall include in the "201 Created" response a Location header field containing the URI of the created "Individual PDTQ policy" resource, and the response body with a PdtqPolicyData data type which shall contain:
 - 1) acceptable PDTQ policy/ies in the "pdtqPolicies" attribute. For each included PDTQ policy, the PCF shall provide:
 - A) an identity of a PDTQ policy represented as an integer value greater than zero in the "pdtqPolicyId" attribute; and
 - B) recommended time window in the "recTimeInt" attribute; and
 - 2) the PDTQ Reference ID in the "pdtqRefId" attribute; or
- f) if the PCF cannot successfully fulfil the received HTTP POST request due to the internal PCF error or due to the error in the HTTP POST request, shall send the HTTP error response as specified in clause 6.1.7.

If the PCF included in the PdtqPolicyData data type:

- more than one PDTQ policy, the PCF shall wait for an indication about selected PDTQ policy from the NF service consumer as described in clause 5.2.2.3.2; or
- only one PDTQ policy, the PCF shall invoke the Nudr_DataRepository_Update service operation, as described in 3GPP TS 29.504 [16] and 3GPP TS 29.519 [17], to update the UDR with the selected PDTQ policy, the corresponding PDTQ Reference ID, the expected number of UEs, the list of desired time windows, the QoS Reference or individual QoS parameters, whether the AF accepts PDTQ policy renegotiation and, if available, the network area information and the alternative service requirements listed in a prioritized order for the provided ASP identifier.

5.2.2.3 Npcf_PDTQPolicyControl_Update service operation

5.2.2.3.1 General

The Npcf_PDTQPolicyControl_Update service operation is used by an NF service consumer to request the PCF to update an existing "Individual PDTQ policy" resource.

The following procedures using the Npcf_PDTQPolicyControl_Update service operation are supported:

- indication about selected PDTQ policy; and
- modification of a PDTQ warning notification request indication.

5.2.2.3.2 Indication about selected PDTQ policy

This procedure is used by the NF service consumer to inform the PCF about selected PDTQ policy, as defined in 3GPP TS 23.501 [2], 3GPP TS 23.502 [3] and 3GPP TS 23.503 [14], if the AF has selected the PDTQ policy from the received list of PDTQ policies after:

- retrieval of PDTO policies as described in clause 5.2.2.2.; or
- reception of a PDTQ warning notification as described in clause 5.2.2.4.2.

Figure 5.2.2.3.2-1 illustrates an indication about selected PDTQ policy.




Figure 5.2.2.3.2-1: Indication about selected PDTQ policy

In order to inform the PCF about selected PDTQ policy, the NF service consumer shall invoke the Npcf_PDTQPolicyControl_Update service operation by sending an HTTP PATCH targeting the URI of the corresponding "Individual PDTQ policy" resource (as shown in figure 5.2.2.3.2-1, step 1). The NF service consumer shall include in a body of the HTTP PATCH request a PdtqPolicyPatchData data type which shall contain:

- a) if the AF has selected the PDTQ policy, the identifier of the selected PDTQ policy in the "selPdtqPolicyId" attribute; or
- b) in case of a PDTQ policy renegotiation and if the AF has not selected any PDTQ policy, the "selPdtqPolicyId" attribute set to value "0" to indicate no PDTQ policy is selected.

Upon the reception of the HTTP PATCH request from the NF service consumer, if the PCF determines the received HTTP PATCH request needs to be redirected, the PCF shall send an HTTP redirect response as specified in clause 6.10.9 of 3GPP TS 29.500 [4]. Otherwise, the PCF:

a) in case of the initial PDTQ policy negotiation, may invoke the Nudr_DataRepository_Update service operation, as described in 3GPP TS 29.504 [16] and 3GPP TS 29.519 [17], with the selected PDTQ policy, the corresponding PDTQ Reference ID, the expected number of UEs, the list of desired time windows, the QoS Reference or individual QoS parameters, whether the AF accepts PDTQ policy renegotiation and, if available, the network area information and the alternative service requirements listed in a prioritized order for the provided ASP identifier;

b) in case of the PDTQ policy renegotiation if the PDTQ policy is selected and the PCF invoked the Nudr_DataRepository_Update service operation during the initial PDTQ policy negotiation the PCF shall invoke the Nudr_DataRepository_Update service operation, as described in 3GPP TS 29.504 [16] and 3GPP TS 29.519 [17], to update the UDR with the selected PDTQ policy; and

NOTE: If the AF has not selected any of the PDTQ policies included in the candidate list, the previously negotiated PDTQ policy shall be kept.

- c) shall acknowledge the received HTTP PATCH request by sending to the NF service consumer:
 - 1) a "204 No Content" response (as shown in figure 5.2.2.3.2-1, step 2a);
 - 2) a "200 OK" response (as shown in figure 5.2.2.3.2-1, step 2b) with a PdtqPolicyData data type in the response body; or
 - 3) if the PCF cannot successfully fulfil the received HTTP PATCH request due to the internal PCF error or due to the error in the HTTP PATCH request, an HTTP error response as specified in clause 6.1.7.

5.2.2.3.3 Modification of PDTQ warning notification request indication

This procedure is used by the NF service consumer to inform the PCF whether the AF has enabled or disabled the PDTQ warning notification.

In order to modify a PDTQ warning notification request indication, the NF service consumer shall invoke the Npcf_PDTQPolicyControl_Update service operation by sending an HTTP PATCH request to the PCF, as described in clause 5.2.2.3.2. The NF service consumer shall include in a PdtqPolicyPatchData data type a "warnNotifReq" attribute set to value:

- "false" if the PDTQ warning notification is no longer required; or
- "true" if the PDTQ warning notification is required.

If the PDTQ warning notification is required and a notification URI was not previously provided or has been changed, the NF service consumer shall include:

- the notification URI in the "notifUri" attribute.

Upon the reception of the HTTP PATCH request from the NF service consumer indicating a modification of the PDTQ warning notification request indication, the PCF shall:

- acknowledge that request by sending an HTTP response message as described in clause 5.2.2.3.2; and
- if the PCF invoked the Nudr_DataRepository_Update service operation during the initial PDTQ policy negotiation, invoke the Nudr_DataRepository_Update service operation, as described in 3GPP TS 29.504 [16] and 3GPP TS 29.519 [17], to update the UDR with the modified PDTQ warning notification request indication.

5.2.2.4 Npcf PDTQPolicyControl Notify service operation

5.2.2.4.1 General

The Npcf_PDTQPolicyControl_Notify service operation is used by the PCF to send a PDTQ notification to the NF service consumer.

The following procedure using the Npcf_PDTQPolicyControl_Notify service operation is supported:

- sending a PDTQ warning notification to the NF service consumer.

5.2.2.4.2 Sending the PDTQ warning notification

This procedure is used by the PCF to provide a list of new candidate PDTQ policies to the NF service consumer due to a network performance or DN performance degradation, as defined in clause 4.16.15.2.2 of 3GPP TS 23.502 [3] and clause 6.1.2.7 of 3GPP TS 23.503 [14].

Figure 5.2.2.4.2-1 illustrates a PDTQ warning notification from the PCF.

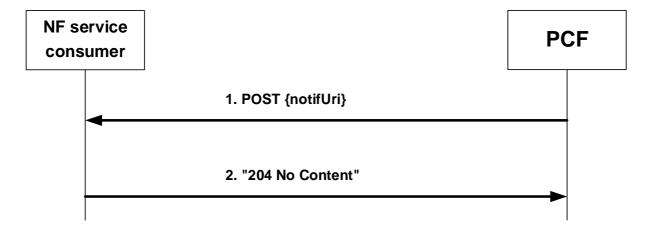


Figure 5.2.2.4.2-1: PDTQ warning notification

When the PCF gets the notification from the NWDAF, that the network performance or DN performance in the requested area of interest reaches the reporting threshold as described in 3GPP TS 29.520 [18] and if the PDTQ warning notification is enabled, the PCF may try to renegotiate the affected PDTQ policies with the affected AFs. To do this, the PCF retrieves all the PDTQ policies together with their additionally stored AF provided information for PDTQ policy decision (e.g. their corresponding list of desired time windows, the number of UEs, etc.) from the UDR, identifies the PDTQ policy(ies) that are not desirable anymore due to the degradation of the network performance or DN performance and tries to calculate one or more new candidate PDTQ policies based on the AF provided information, the PDTQ policies retrieved from the UDR and the current network performance or DN performance. If the PCF does not find any new candidate PDTQ policy, the previously negotiated PDTQ policy shall be kept and no interaction with the NF service consumer shall occur.

If one or more new candidate PDTQ policies are calculated, the PCF shall invoke the Npcf_PDTQPolicyControl_Notify service operation by sending the HTTP POST request with a PDTQ warning notification to the NF service consumer.

The PCF shall include in a body of the HTTP POST request a "Notification" data type which shall contain:

- the PDTQ Reference ID of the impacted PDTQ policy within the "pdtqRefId" attribute; and
- the list of candidate PDTQ policies in the "candPolicies" attribute.

NOTE: The AF might, or might not select a new PDTQ policy from the offered candidate list when receives the PDTQ warning notification.

Upon the reception of the HTTP POST request from the PCF, the NF service consumer shall acknowledge that request by sending an HTTP response message with the corresponding status code:

- if the NF service consumer determines the received HTTP POST request needs to be redirected, the NF service consumer shall send an HTTP redirect response as specified in clause 6.10.9 of 3GPP TS 29.500 [4];
- if the HTTP POST request from the PCF is accepted, the NF service consumer shall acknowledge the receipt of the notification with a "204 No Content" response to HTTP POST request, as shown in figure 5.2.2.4.2-1, step 2; or
- if the HTTP POST request from the PCF is not accepted, the NF service consumer shall send an HTTP error response as specified in clause 6.1.7.

6 API Definitions

6.1 Npcf_PDTQPolicyControl Service API

6.1.1 Introduction

The PDTQ Policy Control shall use the Npcf_PDTQPolicyControl API.

The API URI of the Npcf_PDTQPolicyControl API shall be:

{apiRoot}/<apiName>/<apiVersion>

The request URIs used in HTTP requests from the NF service consumer towards the NF service producer shall have the Resource URI structure defined in clause 4.4.1 of 3GPP TS 29.501 [5], i.e.:

{apiRoot}/<apiName>/<apiVersion>/<apiSpecificResourceUriPart>

with the following components:

- The {apiRoot} shall be set as described in 3GPP TS 29.501 [5].
- The <apiName> shall be "npcf-pdtq-policy-control".
- The <apiVersion> shall be "v1".
- The <apiSpecificResourceUriPart> shall be set as described in clause 6.1.3.

6.1.2 Usage of HTTP

6.1.2.1 General

HTTP/2, IETF RFC 9113 [11], shall be used as specified in clause 5 of 3GPP TS 29.500 [4].

HTTP/2 shall be transported as specified in clause 5.3 of 3GPP TS 29.500 [4].

The OpenAPI [6] specification of HTTP messages and content bodies for the Npcf_PDTQPolicyControl API is contained in clause A.2.

6.1.2.2 HTTP standard headers

6.1.2.2.1 General

See clause 5.2.2 of 3GPP TS 29.500 [4] for the usage of HTTP standard headers.

6.1.2.2.2 Content type

JSON, IETF RFC 8259 [12], shall be used as content type of the HTTP bodies specified in the present specification as specified in clause 5.4 of 3GPP TS 29.500 [4]. The use of the JSON format shall be signalled by the content type "application/json".

"Problem Details" JSON object shall be used to indicate additional details of the error in a HTTP response body and shall be signalled by the content type "application/problem+json", as defined in IETF RFC 9457 [13].

JSON object used in the HTTP PATCH request shall be encoded according to "JSON Merge Patch" and shall be signalled by the content type "application/merge-patch+json", as defined in IETF RFC 7396 [19].

6.1.2.3 HTTP custom headers

The mandatory HTTP custom header fields specified in clause 5.2.3.2 of 3GPP TS 29.500 [4] shall be supported, and the optional HTTP custom header fields specified in clause 5.2.3.3 of 3GPP TS 29.500 [4] may be supported.

6.1.3 Resources

6.1.3.1 Overview

This clause describes the structure for the Resource URIs and the resources and methods used for the service.

Figure 6.1.3.1-1 depicts the resource URIs structure for the Npcf_PDTQPolicyControl API.

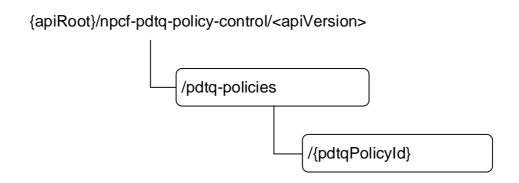


Figure 6.1.3.1-1: Resource URI structure of the Npcf_PDTQPolicyControl API

Table 6.1.3.1-1 provides an overview of the resources and applicable HTTP methods.

Table 6.1.3.1-1: Resources and methods overview

Resource purpose/name	Resource URI (relative path after API URI)	HTTP method or custom operation	Description (service operation)
PDTQ policies	/pdtq-policies	POST	Creates a new Individual PDTQ policy resource.
Individual PDTQ policy	/pdtq-policies/{pdtqPolicyId}	GET	Reads an Individual PDTQ policy resource.
		PATCH	Modifies an existing Individual PDTQ policy resource.

6.1.3.2 Resource: PDTQ policies (Collection)

6.1.3.2.1 Description

The PDTQ policies resource represents all PDTQ policies that exist in the PDTQ Policy Control service at a given PCF instance.

6.1.3.2.2 Resource Definition

Resource URI: {apiRoot}/npcf-pdtq-policy-control/<apiVersion>/pdtq-policies

This resource shall support the resource URI variables defined in table 6.1.3.2.2-1.

Table 6.1.3.2.2-1: Resource URI variables for this resource

Name	Data type	Definition		
apiRoot	string	See clause 6.1.1		

6.1.3.2.3 Resource Standard Methods

6.1.3.2.3.1 POST

This method shall support the URI query parameters specified in table 6.1.3.2.3.1-1.

Table 6.1.3.2.3.1-1: URI query parameters supported by the POST method on this resource

Name	Data type	Р	Cardinality	Description	Applicability
n/a					

This method shall support the request data structures specified in table 6.1.3.2.3.1-2 and the response data structures and response codes specified in table 6.1.3.2.3.1-3.

Table 6.1.3.2.3.1-2: Data structures supported by the POST Request Body on this resource

Data type	Р	Cardinality	Description	
PdtqPolicyData	М	1	Contains information for the creation of a new Individual PDTQ	
			policy resource.	

Table 6.1.3.2.3.1-3: Data structures supported by the POST Response Body on this resource

Data type	Р	Cardinality	Response codes	Description		
PdtqPolicyData	М	1	201 Created	Successful case.		
				An Individual PDTQ policy resource is created and a representation of that resource is returned.		
NOTE: The mandatory HTTP error status code for the POST method listed in table 5.2.7.1-1 of						
3GPP TS 29.500 [4] also apply.						

Table 6.1.3.2.3.1-4: Headers supported by the 201 response code on this resource

Name	Data type	Ρ	Cardinality	Description
Location	string	М	1	Contains the URI of the newly created resource,
				according to the structure:
				{apiRoot}/npcf-pdtq-policy-
				control/ <apiversion>/pdtq-policies/{pdtqPolicyId}</apiversion>

6.1.3.2.4 Resource Custom Operations

None.

6.1.3.3 Resource: Individual PDTQ policy (Document)

6.1.3.3.1 Description

The Individual PDTQ policy resource represents the planned data transfer with QoS requirements policy that exist in the PDTQ Policy Control service at a given PCF instance.

6.1.3.3.2 Resource Definition

Resource URI: {apiRoot}/npcf-pdtq-policy-control/<apiVersion>/pdtq-policies/{pdtqPolicyId}

This resource shall support the resource URI variables defined in table 6.1.3.3.2-1.

Table 6.1.3.3.2-1: Resource URI variables for this resource

Name	Data type	Definition
apiRoot	string	See clause 6.1.1.
pdtqPolicyId	string	Identifies the individual PDTQ policy resource in the PCF. To enable the value to be used as part of a URI, the string shall only contain allowed characters according to the "lower-with-hyphen" naming convention defined in clause 5.1.3 of 3GPP TS 29.501 [5] and rules for a path segment defined in IETF RFC 3986 [20].

6.1.3.3.3 Resource Standard Methods

6.1.3.3.3.1 GET

This method shall support the URI query parameters specified in table 6.1.3.3.3.1-1.

Table 6.1.3.3.3.1-1: URI query parameters supported by the GET method on this resource

Name	Data type	Р	Cardinality	Description	Applicability
n/a					

This method shall support the request data structures specified in table 6.1.3.3.3.1-2 and the response data structures and response codes specified in table 6.1.3.3.3.1-3.

Table 6.1.3.3.3.1-2: Data structures supported by the GET Request Body on this resource

Data type	Р	Cardinality	Description
n/a	, and the second		

Table 6.1.3.3.3.1-3: Data structures supported by the GET Response Body on this resource

Data type	Р	Cardinality	Response codes	Description
PdtqPolicyData	М	1	200 OK	A representation of an Individual PDTQ policy
				resource is returned.
RedirectResponse	0	01	307 Temporary	Temporary redirection.
			Redirect	(NOTE 2)
RedirectResponse	0	01	308 Permanent	Permanent redirection.
			Redirect	(NOTE 2)
ProblemDetails	0	01	404 Not Found	(NOTE 3)

NOTE 1: The mandatory HTTP error status code for the GET method listed in table 5.2.7.1-1 of 3GPP TS 29.500 [4] also apply.

NOTE 2: The RedirectResponse data structure may be provided by an SCP (refer to clause 6.10.9.1 of 3GPP TS 29.500 [4]).

NOTE 3: Failure cases are described in clause 6.1.7.

Table 6.1.3.3.3.1-4: Headers supported by the 307 Response Code on this resource

Name	Data type	Р	Cardinality	Description
Location	string	M		Contains an alternative URI of the resource located in an alternative PCF (service) instance towards which the request is redirected. For the case where the request is redirected to the same target via a different SCP, refer to clause 6.10.9.1 of 3GPP TS 29.500 [4].
3gpp-Sbi-Target-Nf-Id	string	0	01	Identifier of the target PCF (service) instance towards which the request is redirected.

Table 6.1.3.3.3.1-5: Headers supported by the 308 Response Code on this resource

Name	Data type	Р	Cardinality	Description
Location	string	M		Contains an alternative URI of the resource located in an alternative PCF (service) instance towards which the request is redirected. For the case where the request is redirected to the same target via a different SCP, refer to clause 6.10.9.1 of 3GPP TS 29.500 [4].
3gpp-Sbi-Target-Nf-Id	string	0	01	Identifier of the target PCF (service) instance towards which the request is redirected.

6.1.3.3.3.2 PATCH

This method shall support the URI query parameters specified in table 6.1.3.3.3.2-1.

Table 6.1.3.3.3.2-1: URI query parameters supported by the PATCH method on this resource

Name	Data type	Р	Cardinality	Description	Applicability
n/a					

This method shall support the request data structures specified in table 6.1.3.3.3.2-2 and the response data structures and response codes specified in table 6.1.3.3.3.2-3.

Table 6.1.3.3.3.2-2: Data structures supported by the PATCH Request Body on this resource

Data type	Р	Cardinality	Description
PdtqPolicyPatchData	М		Contains modifications that shall be applied on the existing
			Individual PDTQ policy resource.

Table 6.1.3.3.3.2-3: Data structures supported by the PATCH Response Body on this resource

Data type	Р	Cardinality	Response codes	Description
PdtqPolicyData	М	1	1 200 OK The Individual PDTQ policy resource is	
				a representation of that resource is returned.
n/a			204 No Content	The Individual PDTQ policy resource is modified.
RedirectResponse	0	01	307 Temporary	Temporary redirection.
			Redirect	(NOTE 2)
RedirectResponse	0	01	308 Permanent	Permanent redirection.
			Redirect	(NOTE 2)
ProblemDetails	0	01	404 Not Found	(NOTE 3)

NOTE 1: The mandatory HTTP error status code for the PATCH method listed in table 5.2.7.1-1 of

3GPP TS 29.500 [4] also apply.

NOTE 2: The RedirectResponse data structure may be provided by an SCP (refer to clause 6.10.9.1 of

3GPP TS 29.500 [4]).

NOTE 3: Failure cases are described in clause 6.1.7.

Table 6.1.3.3.3.2-4: Headers supported by the 307 Response Code on this resource

Name	Data type	Р	Cardinality	Description
Location	string	M	1	Contains an alternative URI of the resource located in an alternative PCF (service) instance towards which the request is redirected. For the case where the request is redirected to the same target via a different SCP, refer to clause 6.10.9.1 of 3GPP TS 29.500 [4].
3gpp-Sbi-Target-Nf-Id	string	0	01	Identifier of the target PCF (service) instance towards which the request is redirected.

Table 6.1.3.3.3.2-5: Headers supported by the 308 Response Code on this resource

Name	Data type	P	Cardinality	Description
Location	string	M	1	Contains an alternative URI of the resource located in an alternative PCF (service) instance towards which the request is redirected. For the case where the request is redirected to the same target via a different SCP, refer to clause 6.10.9.1 of 3GPP TS 29.500 [4].
3gpp-Sbi-Target-Nf-Id	string	0	01	Identifier of the target PCF (service) instance towards which the request is redirected.

6.1.4 Custom Operations without associated resources

No custom operation is defined in this Release of the specification.

6.1.5 Notifications

6.1.5.1 General

Notifications shall comply to clause 6.2 of 3GPP TS 29.500 [4] and clause 4.6.2.3 of 3GPP TS 29.501 [5].

Table 6.1.5.1-1: Notifications overview

Notification	Callback URI	HTTP method or custom operation	Description (service operation)
PDTQ warning notification	{notifUri}		Provides a PDTQ warning notification.

6.1.5.2 PDTQ warning notification

6.1.5.2.1 Description

The PDTQ warning notification is used by the PCF to notify the NF service consumer about changed conditions for a planned data transfer with QoS requirements e.g. that a network performance or DN performance in the area of interest goes below the criteria set by the operator.

6.1.5.2.2 Target URI

The Callback URI "{notifUri}" shall be used with the callback URI variables defined in table 6.1.5.2.2-1.

Table 6.1.5.2.2-1: Callback URI variables

Name	Definition
notifUri	String formatted as URI with the Callback Uri

6.1.5.2.3 Standard Methods

6.1.5.2.3.1 POST

This method shall support the request data structures specified in table 6.1.5.2.3.1-1 and the response data structures and response codes specified in table 6.1.5.2.3.1-2.

Table 6.1.5.2.3.1-1: Data structures supported by the POST Request Body

Data type	Р	Cardinality	Description
Notification	М	1	Provides a PDTQ warning notification.

Table 6.1.5.2.3.1-2: Data structures supported by the POST Response Body

Data type	Р	Cardinality	Response codes	Description			
n/a		204 No Content	The reception of a PDTQ warning notification is				
				acknowledged.			
RedirectResponse	RedirectResponse O 01		307 Temporary	Temporary redirection.			
	·		Redirect	(NOTE 2)			
RedirectResponse	RedirectResponse O 01		308 Permanent	Permanent redirection.			
·	·			(NOTE 2)			
NOTE 1: The mandat	ory HTT	P error status	codes for the POST m	ethod listed in table 5.2.7.1-1 of			
3GPP TS 29.500 [4] also apply.							
NOTE 2: The Redirect	tRespoi	nse data struc	ture may be provided b	y an SCP (refer to clause 6.10.9.1 of			
3GPP TS 29	9.500 [4]	1).	•	•			

Table 6.1.5.2.3.1-3: Headers supported by the 307 Response Code on this resource

Name	Data type	Р	Cardinality	Description
Location	string	M		Contains an alternative URI representing the end point of an alternative NF service consumer instance towards which the notification is redirected. For the case where the request is redirected to the same target via a different SCP, refer to clause 6.10.9.1 of 3GPP TS 29.500 [4].
3gpp-Sbi-Target-Nf-Id	string	0	01	Identifier of the target NF service consumer instance towards which the notification request is redirected.

Table 6.1.5.2.3.1-4: Headers supported by the 308 Response Code on this resource

Name	Data type	Р	Cardinality	Description
Location	string	M		Contains an alternative URI representing the end point of an alternative NF service consumer instance towards which the notification is redirected. For the case where the request is redirected to the same target via a different SCP, refer to clause 6.10.9.1 of 3GPP TS 29.500 [4].
3gpp-Sbi-Target-Nf-Id	string	0		Identifier of the target NF service consumer instance towards which the notification request is redirected.

6.1.6 Data Model

6.1.6.1 General

This clause specifies the application data model supported by the API.

Table 6.1.6.1-1 specifies the data types defined for the Npcf_PDTQPolicyControl service based interface protocol.

Table 6.1.6.1-1: Npcf_PDTQPolicyControl specific Data Types

Data type	Clause defined	Description	Applicability
AltQosParamSet	6.1.6.2.4	Contains the alternative QoS requirements expressed	
		as the list of individual QoS parameter sets.	
Notification	6.1.6.2.7	Contains the PDTQ notification information.	
PdtqPolicy	6.1.6.2.5	Describes a PDTQ policy.	
PdtqPolicyData	6.1.6.2.2	Describes an Individual PDTQ policy resource.	
PdtqPolicyPatchData	6.1.6.2.6	Represents modifications of an Individual PDTQ policy	
		resource.	
PdtqReferenceId	6.1.6.3.2	Represents a PTDQ Reference ID.	
QosParameterSet	6.1.6.2.3	Contains the QoS requirements expressed as one or more individual QoS parameters.	

Table 6.1.6.1-2 specifies data types re-used by the Npcf_PDTQPolicyControl service based interface protocol from other specifications, including a reference to their respective specifications and when needed, a short description of their use within the Npcf_PDTQPolicyControl service based interface.

Table 6.1.6.1-2: Npcf_PDTQPolicyControl re-used Data Types

Data type	Reference	Comments	Applicability
5QiPriorityLevel	3GPP TS 29.571 [21]	Represents the 5QI Priority Level (see	
		clauses 5.7.3.3 and 5.7.4 of 3GPP TS 23.501 [2])	
		within the range 1 to 127.	
ApplicationId	3GPP TS 29.571 [21]	Contains the application identifier.	
BitRate	3GPP TS 29.571 [21]	Represents the bitrate in kbits per second.	
Dnn	3GPP TS 29.571 [21]	Identifies a Data Network Name.	
ExtMaxDataBurstVol	3GPP TS 29.571 [21]	Represents the Maximum Data Burst Volume (see	
		clauses 5.7.3.7 and 5.7.4 of 3GPP TS 23.501 [2]),	
		expressed in Bytes.	
		Minimum = 4096. Maximum = 2000000.	
MaxDataBurstVol	3GPP TS 29.571 [21]	Represents the Maximum Data Burst Volume (see	
		clauses 5.7.3.7 and 5.7.4 of 3GPP TS 23.501 [2]),	
		expressed in Bytes.	
		Minimum = 1. Maximum = 4095.	
NetworkAreaInfo	3GPP TS 29.554 [22]	Describes a network area information in which the	
		NF service consumer requests the number of UEs.	
PacketDelBudget	3GPP TS 29.571 [21]	Represents the Packet Delay Budget (see	
		clauses 5.7.3.4 and 5.7.4 of 3GPP TS 23.501 [2]),	
		expressed in milliseconds.	
PacketErrRate	3GPP TS 29.571 [21]	Represents the Packet Error Rate (see	
		clause 5.7.3.5 and 5.7.4 of 3GPP TS 23.501 [2]),	
		expressed as a "scalar x 10-k" where the scalar	
		and the exponent k are each encoded as one	
		decimal digit.	
ProblemDetails	3GPP TS 29.571 [21]	Used in error responses to provide more detailed	
		information about an error.	
RedirectResponse	3GPP TS 29.571 [21]	Contains redirection related information.	
Snssai	3GPP TS 29.571 [21]	Identifies a Single Network Slice Selection	
		Assistance Information.	
SupportedFeatures	3GPP TS 29.571 [21]	Used to negotiate the applicability of the optional	
		features defined in table 6.1.8-1.	
TimeWindow	3GPP TS 29.122 [23]	Specifies a time interval.	
Uri	3GPP TS 29.571 [21]	String providing an URI.	

6.1.6.2 Structured data types

6.1.6.2.1 Introduction

This clause defines the structures to be used in resource representations.

6.1.6.2.2 Type: PdtqPolicyData

Table 6.1.6.2.2-1: Definition of type PdtqPolicyData

Attribute name	Data type	Р	Cardinality	Description	Applicability
altQosParamSets	array(AltQosParamS	0	1N	This IE contains the alternative QoS	
	et)			requirements expressed as the list of	
				individual QoS parameter sets in a	
				prioritized order.	
				The lower the index of the array for a	
				given entry, the higher the priority.	
				(NOTE 4)	
altQosRefs	array(string)	0	1N	This IE contains the alternative QoS	
				requirements expressed as the list of	
				QoS References in a prioritized order.	
				The lower the index of the array for a	
				given entry, the higher the priority.	
				(NOTE 3)	
appld	ApplicationId	0	01	This IE contains an application	
				identifier.	
aspld	string	М	1	This IE contains an identity of an	
				application service provider.	
desTimeInts	array(TimeWindow)	М	1N	This IE contains a list of desired time	
				windows for PDTQ.	
dnn	Dnn	0	01	This IE identifies a DNN. A full DNN	
				with both the Network Identifier and	
				Operator Identifier, or a DNN with the	
				Network Identifier only.	
				(NOTE 1)	
notifUri	Uri	0	01	This IE contains an URI of the recipient	
				of the PDTQ notification.	
nwAreaInfo	NetworkAreaInfo	0	01	This IE represents a network area	
				information in which the NF service	
0.01				consumer requests a number of UEs.	
numOfUes	integer	M	1	This IE indicates a number of UEs.	
pdtqPolicies	array(PdtqPolicy)	0	1N	This IE contains PDTQ policies.	
pdtqRefId	PdtqReferenceId	0	01	This IE identifies PDTQ policies of	
				planned data transfer with QoS	
D 0.1	0 0 1	_	0.4	requirements for provided ASP.	
qosParamSet	QosParameterSet	С	01	This IE contains the requested QoS	
				requirements expressed as one or	
				more individual QoS parameters.	
acaDeference	otrin a	С	01	(NOTE 2)	
qosReference	string		01	This IE contains the requested QoS	
				requirements expressed as the QoS Reference which represents a pre-	
				defined QoS information.	
				(NOTE 2)	
selPdtqPolicyId	integer	0	01	This IE contains the identity of the	
seli diqi olicyid	lineger		01	selected PDTQ policy.	
				(NOTE 5)	
snssai	Snssai	0	01	This IE identifies a slice.	
suppFeat	SupportedFeatures	0	01	This IE represents a list of Supported	
ouppi out	Supportour eatures		01	features used as described in	
				clause 6.1.8.	
warnNotifReq	boolean	0	01	This IE indicates whether the PDTQ	
warm tourited	Doolouii		01	warning notification is enabled or	
				disabled.	
				albabioa.	
	1	1	I		
				true: enabled;	

NOTE 1: The PCF uses the DNN as received from the NF service consumer without applying any transformation. To successfully perform DNN matching, in a specific deployment a DNN shall always be encoded either with the full DNN (e.g., because there are multiple Operator Identifiers for a Network Identifier) or the DNN Network Identifier only. The NF service consumer may include the DNN Operator Identifier based on local configuration.

NOTE 2: Either the "qosReference" attribute or the "qosParamSet" attribute shall be included.

NOTE 3: The "altQosRefs" attribute may be included only if the "qosReference" attribute is included.

NOTE 4: The "altQosParamSets" attribute may be included only if the "qosParamSet" attribute is included.

NOTE 5: The value "0" indicates that no PDTQ policy is selected.

Type: QosParameterSet 6.1.6.2.3

Table 6.1.6.2.3-1: Definition of type QosParameterSet

Attribute name	Data type	Р	Cardinality	Description	Applicability				
extMaxBurstSize	ExtMaxDataBurstVol	0	01	This IE represents the Maximum Burst Size value greater than 4095 Bytes. (NOTE 1)					
gfbrDl	BitRate	0	01	This IE represents the Guaranteed Flow Bitrate in downlink direction.					
gfbrUl	BitRate	0	01	This IE represents the Guaranteed Flow Bitrate in uplink direction.					
maxBitRateDI	BitRate	0	01	This IE represents the Maximum Bitrate in downlink direction.					
maxBitRateUI	BitRate	0	01	This IE represents the Maximum Bitrate in uplink direction.					
maxBurstSize	MaxDataBurstVol	0	01	This IE represents the Maximum Burst Size value lower than or equal to 4095 Bytes. (NOTE 1)					
pdb	PacketDelBudget	0	01	This IE represents the 5GS Packet Delay Budget.					
per	PacketErrRate	0	01	This IE represents the Packet Error Rate.					
priorLevel	5QiPriorityLevel	0	01	This represents the Priority Level.					

Type: AltQosParamSet 6.1.6.2.4

Table 6.1.6.2.4-1: Definition of type AltQosParamSet

Attribute name	Data type	P	Cardinality	Description	Applicability				
gfbrDl	BitRate	0	01	This IE represents the Guaranteed Flow Bitrate in downlink direction.					
gfbrUl	BitRate	0	01	This IE represents the Guaranteed Flow Bitrate in uplink direction.					
pdb	PacketDelBudget	0	01	This IE represents the 5GS Packet Delay Budget.					
per	PacketErrRate	0	01	This IE represents the Packet Error Rate.					
NOTE: At least									

Type: PdtqPolicy 6.1.6.2.5

Table 6.1.6.2.5-1: Definition of type PdtqPolicy

Attribute name	Data type	Р	Cardinality	Description	Applicability	
pdtqPolicyId	integer	M	1	This IE contains an identity of a PDTQ policy. (NOTE)		
recTimeInt TimeWindow M 1 This IE contains a recommended time window of a PDTQ policy.						
NOTE: The ide	entity of a PDTQ policy s	shall b	e greater than	n zero.		

6.1.6.2.6 Type PdtqPolicyPatchData

Table 6.1.6.2.6-1: Definition of type PdtqPolicyPatchData

Attribute name	Data type	Р	Cardinality	Description	Applicability
notifUri	Uri	0	01	This IE contains an URI of the recipient of the PDTQ notification.	
selPdtqPolicyId	integer	0	01	This IE contains an identity (i.e. the pdtqPolicyId value) of a selected PDTQ policy. (NOTE 2)	
warnNotifReq	boolean	0	01	This IE indicates whether the PDTQ warning notification is enabled or disabled.	
				true: enabled; false: disabled.	
NOTE 1: At leas	t one of the att	ribute	s shall be inclu	uded.	•

NOTE 2: The value "0" indicates that no PDTQ policy is selected.

6.1.6.2.7 Type Notification

Table 6.1.6.2.7-1: Definition of type Notification

Attribute name	Data type	P	Cardinality	Description	Applicability
pdtqRefld	PdtqReferenceId	M	1	This IE identifies the PDTQ policy to	
				which the notification corresponds.	
candPolicies	array(PdtqPolicy)	М		This IE contains a list of the candidate PDTQ policies from which the AF may	
				select a new PDTQ policy.	

6.1.6.3 Simple data types and enumerations

6.1.6.3.1 Introduction

This clause defines simple data types and enumerations that can be referenced from data structures defined in the previous clauses.

6.1.6.3.2 Simple data types

The simple data types defined in table 6.1.6.3.2-1 shall be supported.

Table 6.1.6.3.2-1: Simple data types

Type Name	Type Definition	Description	Applicability
PdtgReferenceId	string	Represents a PTDQ Reference ID.	

6.1.6.4 Data types describing alternative data types or combinations of data types

There are no data types describing alternative data types or combinations of data types defined for this API in this Release of the present document.

6.1.6.5 Binary data

6.1.6.5.1 Binary Data Types

Table 6.1.6.5.1-1: Binary Data Types

Name	Clause defined	Content type

6.1.7 Error Handling

6.1.7.1 General

For the Npcf_PDTQPolicyControl API, HTTP error responses shall be supported as specified in clause 4.8 of 3GPP TS 29.501 [5]. Protocol errors and application errors specified in table 5.2.7.2-1 of 3GPP TS 29.500 [4] shall be supported for an HTTP method if the corresponding HTTP status codes are specified as mandatory for that HTTP method in table 5.2.7.1-1 of 3GPP TS 29.500 [4].

In addition, the requirements in the following clauses are applicable for the Npcf_PDTQPolicyControl API.

6.1.7.2 Protocol Errors

No specific procedures for the Npcf_PDTQPolicyControl service are specified.

6.1.7.3 Application Errors

The application errors defined for the Npcf_PDTQPolicyControl service are listed in table 6.1.7.3-1.

Table 6.1.7.3-1: Application errors

Application Error	HTTP status code	Description			
PDTQ_POLICY_NOT_FOUND	404 Not Found	The HTTP request is rejected because the specified			
		Individual PDTQ policy resource does not exist.			
NOTE: Including a "ProblemDetails" data structure with the "cause" attribute in the HTTP response is optional unless explicitly mandated in the service operation clauses.					

6.1.8 Feature negotiation

The optional features in table 6.1.8-1 are defined for the Npcf_PDTQPolicyControl API. They shall be negotiated using the extensibility mechanism defined in clause 6.6 of 3GPP TS 29.500 [4].

Table 6.1.8-1: Supported Features

Feature number	Feature Name	Description		

6.1.9 Security

As indicated in 3GPP TS 33.501 [8] and 3GPP TS 29.500 [4], the access to the Npcf_PDTQPolicyControl API may be authorized by means of the OAuth2 protocol (see IETF RFC 6749 [9]), based on local configuration, using the "Client Credentials" authorization grant, where the NRF (see 3GPP TS 29.510 [10]) plays the role of the authorization server.

If OAuth2 is used, an NF service consumer, prior to consuming services offered by the Npcf_PDTQPolicyControl API, shall obtain a "token" from the authorization server, by invoking the Access Token Request service, as described in 3GPP TS 29.510 [10], clause 5.4.2.2.

NOTE: When multiple NRFs are deployed in a network, the NRF used as authorization server is the same NRF that the NF Service Consumer used for discovering the Npcf_PDTQPolicyControl service.

The Npcf_PDTQPolicyControl API defines a single scope "npcf-pdtq-policy-control" for the entire service, and it does not define any additional scopes at resource or operation level.

Annex A (normative): OpenAPI specification

A.1 General

This Annex specifies the formal definition of the API(s) defined in the present specification. It consists of OpenAPI specifications in YAML format.

This Annex takes precedence when being discrepant to other parts of the specification with respect to the encoding of information elements and methods within the API(s).

NOTE 1: The semantics and procedures, as well as conditions, e.g. for the applicability and allowed combinations of attributes or values, not expressed in the OpenAPI definitions but defined in other parts of the specification also apply.

Informative copies of the OpenAPI specification files contained in this 3GPP Technical Specification are available on a Git-based repository that uses the GitLab software version control system (see clause 5.3.1 of 3GPP TS 29.501 [5] and clause 5B of 3GPP TR 21.900 [7]).

A.2 Npcf_PDTQPolicyControl API

```
openapi: 3.0.0
  title: Npcf_PDTQPolicyControl API
  version: 1.0.0-alpha.6
  description:
    PCF PDTQ Policy Control service.
    © <2024>, 3GPP Organizational Partners (ARIB, ATIS, CCSA, ETSI, TSDSI, TTA, TTC).
    All rights reserved.
externalDocs:
  description: 3GPP TS 29.543 V18.0.0; 5G System; Data Transfer Policy Control Services; Stage 3.
  url: 'https://www.3gpp.org/ftp/Specs/archive/29_series/29.543/
servers:
  - url: '{apiRoot}/npcf-pdtq-policy-control/v1'
    variables:
      apiRoot:
        default: https://example.com
        description: apiRoot as defined in clause 4.4 of 3GPP TS 29.501.
security:
  - {}
  - oAuth2ClientCredentials:
    - npcf-pdtq-policy-control
paths:
  /pdtq-policies:
    post:
      summary: Creates a new Individual PDTQ policy resource.
      operationId: CreatePDTQPolicy
        - PDTQ policies (Collection)
      requestBodv:
        description: >
          Contains information for the creation of a new Individual PDTQ policy resource.
        required: true
        content:
          application/json:
            schema:
              $ref: '#/components/schemas/PdtqPolicyData'
      responses:
        '201':
          description: >
            Created, an Individual PDTQ policy resource is created and a representation of that
```

```
resource is returned.
   content:
     application/ison:
       schema:
          $ref: '#/components/schemas/PdtqPolicyData'
     Location:
       description: >
          Contains the URI of the created Individual PDTQ policy resource,
          according to the structure
         {apiRoot}/npcf-pdtq-policy-control/v1/pdtq-policies/{pdtqPolicyId}
       required: true
        schema:
         type: string
  '400':
   $ref: 'TS29571 CommonData.vaml#/components/responses/400'
  '401':
   $ref: 'TS29571_CommonData.yaml#/components/responses/401'
  '403':
   $ref: 'TS29571 CommonData.yaml#/components/responses/403'
  '404':
   $ref: 'TS29571_CommonData.yaml#/components/responses/404'
  '411':
   $ref: 'TS29571_CommonData.yaml#/components/responses/411'
  '413':
   $ref: 'TS29571_CommonData.yaml#/components/responses/413'
  '415':
   $ref: 'TS29571_CommonData.yaml#/components/responses/415'
  '429':
   $ref: 'TS29571 CommonData.yaml#/components/responses/429'
  '500':
   $ref: 'TS29571_CommonData.yaml#/components/responses/500'
  '502':
   $ref: 'TS29571 CommonData.yaml#/components/responses/502'
  '503':
    $ref: 'TS29571_CommonData.yaml#/components/responses/503'
 default:
   $ref: 'TS29571_CommonData.yaml#/components/responses/default'
callbacks:
 PDTQNotification:
    '{$request.body#/notifUri}':
     post:
       requestBody:
          required: true
         content:
           application/json:
             schema:
                $ref: '#/components/schemas/Notification'
        responses:
          '204':
           description: >
             No Content, the reception of a PDTQ warning notification is acknowledged.
          13071:
            $ref: 'TS29571_CommonData.yaml#/components/responses/307'
           $ref: 'TS29571_CommonData.yaml#/components/responses/308'
          '400':
            $ref: 'TS29571_CommonData.yaml#/components/responses/400'
          '401':
           $ref: 'TS29571_CommonData.yaml#/components/responses/401'
          '403':
            $ref: 'TS29571_CommonData.yaml#/components/responses/403'
            $ref: 'TS29571 CommonData.yaml#/components/responses/404'
          '411':
            $ref: 'TS29571_CommonData.yaml#/components/responses/411'
          '413':
            $ref: 'TS29571_CommonData.yaml#/components/responses/413'
          '415':
            $ref: 'TS29571_CommonData.yaml#/components/responses/415'
          '429':
            $ref: 'TS29571_CommonData.yaml#/components/responses/429'
          500:
            $ref: 'TS29571_CommonData.yaml#/components/responses/500'
          '502':
            $ref: 'TS29571_CommonData.yaml#/components/responses/502'
            $ref: 'TS29571_CommonData.yaml#/components/responses/503'
```

```
default:
                $ref: 'TS29571_CommonData.yaml#/components/responses/default'
/pdtq-policies/{pdtqPolicyId}:
    summary: Reads an Individual PDTQ policy resource.
    operationId: GetIndPDTQPolicy
    tags:
       - Individual PDTQ policy (Document)
    parameters:
      - name: pdtqPolicyId
        description: String identifying the individual PDTQ policy resource in the PCF.
        in: path
        required: true
        schema:
         type: string
    responses:
      '200':
        description: OK, a representation of an Individual PDTQ policy resource is returned.
        content:
          application/json:
            schema:
             $ref: '#/components/schemas/PdtqPolicyData'
      '307':
        $ref: 'TS29571_CommonData.yaml#/components/responses/307'
      '308':
        $ref: 'TS29571_CommonData.yaml#/components/responses/308'
        $ref: 'TS29571 CommonData.yaml#/components/responses/400'
      '401':
        $ref: 'TS29571_CommonData.yaml#/components/responses/401'
      '403':
        $ref: 'TS29571_CommonData.yaml#/components/responses/403'
      '404':
        $ref: 'TS29571_CommonData.yaml#/components/responses/404'
        $ref: 'TS29571_CommonData.yaml#/components/responses/406'
      '429':
        $ref: 'TS29571_CommonData.yaml#/components/responses/429'
      '500':
        $ref: 'TS29571_CommonData.yaml#/components/responses/500'
      '502':
        $ref: 'TS29571_CommonData.yaml#/components/responses/502'
      503:
        $ref: 'TS29571_CommonData.yaml#/components/responses/503'
      default:
        \verb| $ref: 'TS29571_CommonData.yaml#/components/responses/default'| \\
    summary: Modifies an existing Individual PDTQ policy resource.
    operationId: ModifyIndPDTQPolicy
      - Individual PDTQ policy (Document)
    parameters:
      - name: pdtqPolicyId
        description: String identifying the individual PDTQ policy resource in the PCF.
        in: path
        required: true
        schema:
         type: string
    requestBody:
     description: >
        Contains modifications that shall be applied on the existing Individual PDTQ
        policy resource.
      required: true
      content:
        application/merge-patch+json:
          schema:
            $ref: '#/components/schemas/PdtqPolicyPatchData'
    responses:
      '200':
        description: >
          {\tt OK}, the Individual PDTQ policy resource is modified and a representation of
          that resource is returned.
         application/json:
            schema:
```

```
$ref: '#/components/schemas/PdtqPolicyData'
        '204':
         description: No Content, the Individual PDTQ policy resource is modified.
        '307':
          $ref:
                'TS29571_CommonData.yaml#/components/responses/307'
          $ref: 'TS29571_CommonData.yaml#/components/responses/308'
        '400':
          $ref: 'TS29571_CommonData.yaml#/components/responses/400'
        '401':
          $ref: 'TS29571_CommonData.yaml#/components/responses/401'
        '403':
          $ref: 'TS29571_CommonData.yaml#/components/responses/403'
        '404':
          $ref: 'TS29571_CommonData.yaml#/components/responses/404'
        '411':
          $ref: 'TS29571_CommonData.yaml#/components/responses/411'
        '413':
          $ref: 'TS29571_CommonData.yaml#/components/responses/413'
        '415':
          $ref: 'TS29571_CommonData.yaml#/components/responses/415'
        '429':
          $ref: 'TS29571_CommonData.yaml#/components/responses/429'
          $ref: 'TS29571 CommonData.vaml#/components/responses/500'
        '502':
          $ref: 'TS29571_CommonData.yaml#/components/responses/502'
          $ref: 'TS29571_CommonData.yaml#/components/responses/503'
        default:
          $ref: 'TS29571_CommonData.yaml#/components/responses/default'
components:
  securitySchemes:
    oAuth2ClientCredentials:
     type: oauth2
      flows:
        clientCredentials:
          tokenUrl: '{nrfApiRoot}/oauth2/token'
           npcf-pdtq-policy-control: Access to the Npcf_PDTQPolicyControl API
  schemas:
# Structured data types
    PdtqPolicyData:
      description: Describes an Individual PDTQ policy resource.
      type: object
      required:
        - aspId
        - desTimeInts
        - numOfUes
        - required: [qosReference]
        - required: [qosParamSet]
      properties:
        altQosParamSets:
          description: >
           Contains the alternative QoS requirements expressed as the list of individual
            QoS parameter sets in a prioritized order. The lower the index of the array for
            a given entry, the higher the priority.
          type: array
          items:
            $ref: '#/components/schemas/AltQosParamSet'
          minItems: 1
        altOosRefs:
          description: >
            Contains the alternative QoS requirements expressed as the list of QoS References
            in a prioritized order. The lower the index of the array for a given entry, the
           higher the priority.
          type: array
          items:
            type: string
          minItems: 1
        appId:
          $ref: 'TS29571_CommonData.yaml#/components/schemas/ApplicationId'
```

```
aspId:
     description: Contains an identity of an application service provider.
     type: string
    desTimeInts:
     description: Contains a list of desired time windows for PDTQ.
      type: array
      items:
        $ref: 'TS29122_CommonData.yaml#/components/schemas/TimeWindow'
     minItems: 1
    dnn:
     $ref: 'TS29571_CommonData.yaml#/components/schemas/Dnn'
    not.ifUri:
     $ref: 'TS29571_CommonData.yaml#/components/schemas/Uri'
    nwAreaInfo:
     $ref: 'TS29554_Npcf_BDTPolicyControl.yaml#/components/schemas/NetworkAreaInfo'
    numOfUes:
     description: Indicates a number of UEs.
      type: integer
   pdtqPolicies:
     description: Contains PDTQ policies.
      type: array
      items:
        $ref: '#/components/schemas/PdtqPolicy'
     minItems: 1
   pdt.gRefId:
     $ref: '#/components/schemas/PdtqReferenceId'
    qosParamSet:
     $ref: '#/components/schemas/QosParameterSet'
    gosReference:
     description: >
       Contains the requested QoS requirements expressed as the QoS Reference which
       represents a pre-defined QoS information.
     type: string
    selPdtqPolicyId:
     description: Contains the identity of the selected PDTQ policy.
      type: integer
    snssai:
     $ref: 'TS29571 CommonData.vaml#/components/schemas/Snssai'
    suppFeat:
     $ref: 'TS29571_CommonData.yaml#/components/schemas/SupportedFeatures'
    warnNotifReg:
     description: >
        Indicates whether the PDTQ warning notification is enabled (true) or
       disabled (false). Default value is false.
      type: boolean
     default: false
OosParameterSet:
  description: >
   Contains the QoS requirements expressed as one or more individual QoS parameters.
  type: object
  properties:
   extMaxBurstSize:
      $ref: 'TS29571_CommonData.yaml#/components/schemas/ExtMaxDataBurstVol'
   gfbrDl:
     $ref: 'TS29571_CommonData.yaml#/components/schemas/BitRate'
    gfbrUl:
     $ref: 'TS29571_CommonData.yaml#/components/schemas/BitRate'
   maxBitRateDl:
     $ref: 'TS29571_CommonData.yaml#/components/schemas/BitRate'
   maxBitRateUl:
     $ref: 'TS29571_CommonData.yaml#/components/schemas/BitRate'
    maxBurstSize:
     $ref: 'TS29571 CommonData.vaml#/components/schemas/MaxDataBurstVol'
   pdb:
     $ref: 'TS29571_CommonData.yaml#/components/schemas/PacketDelBudget'
   per:
     $ref: 'TS29571_CommonData.yaml#/components/schemas/PacketErrRate'
   priorLevel:
      $ref: 'TS29571_CommonData.yaml#/components/schemas/5QiPriorityLevel'
AltQosParamSet:
  description: >
   Contains the alternative QoS requirements expressed as the list of individual QoS
   parameter sets.
  type: object
 properties:
   afbrDl:
```

```
$ref: 'TS29571_CommonData.yaml#/components/schemas/BitRate'
        gfbrUl:
         $ref: 'TS29571_CommonData.yaml#/components/schemas/BitRate'
       :dbq
         $ref: 'TS29571_CommonData.yaml#/components/schemas/PacketDelBudget'
         $ref: 'TS29571_CommonData.yaml#/components/schemas/PacketErrRate'
   PdtqPolicy:
     description: Describes a PDTQ policy.
      type: object
     required:
      - pdtqPolicyId
      - recTimeInt
     properties:
       pdtqPolicyId:
         description: Contains an identity of a PDTQ policy.
         type: integer
       recTimeInt:
         $ref: 'TS29122_CommonData.yaml#/components/schemas/TimeWindow'
   PdtqPolicyPatchData:
      description: Represents modifications of an Individual PDTQ policy resource.
      type: object
     properties:
       notifUri:
         $ref: 'TS29571_CommonData.yaml#/components/schemas/Uri'
       selPdtqPolicyId:
         description: Contains the identity of the selected PDTQ policy.
         type: integer
       warnNotifReq:
         description: >
           Indicates whether the PDTQ warning notification is enabled (true) or
           disabled (false).
         type: boolean
   Notification:
      description: Contains the PDTQ notification information.
      type: object
     required:
      - pdtqRefId
      - candPolicies
     properties:
       pdtqRefId:
         $ref: '#/components/schemas/PdtqReferenceId'
       candPolicies:
         description: >
            Contains a list of the candidate PDTQ policies from which the AF may select a new
           PDTQ policy.
          type: array
          items:
           $ref: '#/components/schemas/PdtqPolicy'
         minItems: 1
# Simple data types
   PdtqReferenceId:
      description: Represents a PTDQ Reference ID.
      type: string
```

Annex B (informative): Withdrawn API versions

B.1 General

This Annex lists withdrawn API versions of the APIs defined in the present specification. 3GPP TS 29.501 [5] clause 4.3.1.6 describes the withdrawal of API versions.

B.2 Npcf_PDTQPolicyControl API

The API versions listed in table B.2-1 are withdrawn for the Npcf_PDTQPolicyControl API.

Table B.2-1: Withdrawn API versions of the Npcf_PDTQPolicyControl service

API version number	Remarks

Annex C (informative): Change history

Change history							
Date	Meeting	TDoc	CR	Rev	Cat	Subject/Comment	New version
2023-03						TS template for 5G System; Data Transfer Policy Control Services	0.0.0
2023-04	CT3#127e	C3-231510				Inclusion of: C3-231477, C3-231478, C3-231479 and C3-231480.	0.1.0
2023-06	CT3#128	C3-232460				Inclusion of: C3-232059 and C3-232435.	0.2.0
2023-09	CT3#129	C3-233738				Inclusion of: C3-233070 and C3-233533.	0.3.0
2023-10	CT3#130	C3-234661				Inclusion of: C3-234444.	0.4.0
2023-11	CT3#131	C3-235464				Inclusion of: C3-235220 and C3-235477.	0.5.0
2023-12	CT#102	CP-233290				Presentation to TSG CT for information.	1.0.0
2024-03	CT#103	CP-240215				Presentation to TSG CT for approval.	2.0.0
2024-03	CT#103	CP-240215				Approved by TSG CT.	18.0.0

History

Document history					
V18.0.0	May 2024	Publication			